

## STATEMENT OF FEDERAL FUNDS

**FISCAL YEARS 2019-2021** 



**DOUGLAS A. DUCEY**GOVERNOR OF ARIZONA

#### **Provisions for Individuals with Disabilities**

### Statement of Federal Funds

## **Table of Contents**

Summary	
Assumptions and Methodology	5
Summary of Federal Revenue by Area of Government .	
Summary of Federal Revenue by Agency	8
Summary of Federal Expenditures by Area of Governm	
Summary of Federal Expenditures by Agency	12
Summary of Revenues by Federal Function	15
Summary of Expenditures by Federal Function	16
Summary of Expenditure "Stimulus" Dollars by Grant	18
Federal Operating Budget Detail	
Administration, Arizona Department of	20
Agriculture, Department of	27
Arizona Health Care Cost Containment System	50
Arts, Commission on the	61
Attorney General – Department of Law	
Child Safety, Department of	79
Commerce Authority	91
Corporation Commission	100
Corrections, Department of	102
Criminal Justice Commission, Arizona	120
Deaf and the Blind, Arizona State Schools for the	150
Early Childhood Development Health Board	
Economic Security, Department of	
Education, Department of	197
Emergency and Military Affairs, Department of	445
Environmental Quality, Department of	519
Economic Opportunity, Office of	
Forestry and Fire Management, Department of	574
Game and Fish Department, Arizona	592
Governor, Office of the	659

Health Services, Department of6	76
Highway Safety, Governor's Office of7	79
Homeland Security, Department of78	83
Housing, Arizona Department of80	03
Industrial Commission of Arizona8	13
Department of Insurance8	18
Judiciary82	20
Juvenile Corrections, Department of83	32
Land, Department of8	37
Liquor, Department of8	38
Mine Inspector, State84	40
Nursing, State Board of84	44
Parks Board, State85	52
Pharmacy, Board of8	73
Postsecondary Education, Commission for8	74
Public Safety, Department of8	76
Department of State - Secretary of State104	40
Transportation, Department of104	47
Department of Veterans' Services106	62
Water Resources, Department of107	70
Appendix	
Footnotes A	1
Index of AcronymsA	-2



Douglas A. Ducey Governor

#### GOVERNOR'S OFFICE OF STRATEGIC PLANNING AND BUDGETING

Matthew Gress Director

1700 West Washington, Suite 600, Phoenix, Arizona 85007 (602) 542-5381 • FAX: (602) 542-0868

August 5, 2020

The Honorable Douglas A. Ducey, Governor of Arizona, and Honorable Members of the Arizona State Legislature:

#### FEDERAL FUNDS TRENDS

The revenue and expenditure data and estimates of state agencies indicate that federal funding increased in fiscal year 2019, despite decreases the past two fiscal years. Additionally, state agencies expect increases for both fiscal years 2020 and 2021, partly due to the ongoing response to the COVID-19 Global Health Pandemic.

The True impact of the federal CARES Act and additional stimulus bills will not be known for several years but will surely produce short term spikes in both federal revenue and expenditures during fiscal years 2020 and 2021. What is yet to be determined is the duration of both the response and recovery which will prolong this period of increased federal funding and if the impacted federal programs will reset to pre-COVID baseline levels.

Figure 1
Federal Funding Trend Including Estimates for FY 2020 and FY 2021

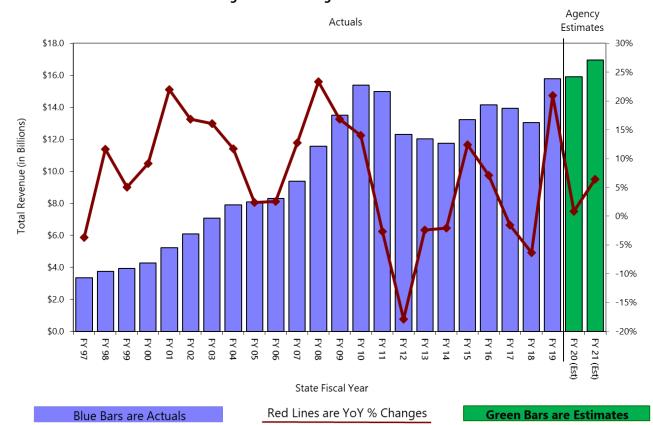


Figure 1 displays the trend in federal funds received by state agencies since fiscal year 1997 and the percentage change in receipts from year to year.

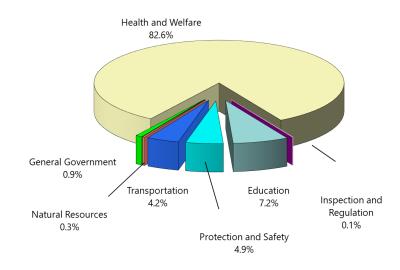
#### **FEDERAL FUNDS OUTLOOK**

The \$15.8 billion reported for FY 2019 represents a 21.0% increase from the \$13.1 billion reported in FY 2018.

Health and Welfare grants continue to represent the majority of federal revenues to the State. As Figure 2 demonstrates, Health and Welfare comprised 82.6%, or \$13.1 billion, of the total amount received by the State from the Federal Government in fiscal year 2019. The next primary component of federal funds, Education, is expected to grow at 5% in fiscal year 2020. The smaller components of General Government and Natural Resources are expected to grow by 13%. Please note, these estimates do not include the impact of supplemental appropriations or new grant programs in response to the coronavirus pandemic.

The information contained in this document is compiled from data provided by state agencies through the normal budget process. Forty state agencies reported federal revenue or expenditures for fiscal year 2019 and estimates for fiscal years 2020 and 2021. The information was submitted to OSPB in September 2019. Specific questions on the reported information or requests for updated forecasts should be directed to the reporting agency. Specific grant information is available for

Figure 2
FY 2019 Federal Revenues by Area of Government



review at individual state agencies and at the Governor's Office of Strategic Planning and Budgeting.

Sincerely, Matthew Gress Director

## Introduction to the Statement of Federal Funds

The Statement of Federal Funds is required by A.R.S. §41-723. The Director of the Governor's Office of Strategic Planning and Budgeting (OSPB) is designated as the Federal-state Fiscal Research Officer and is required to provide to the legislature the Statement of Federal Funds each year.

Federal funds information is collected from State agencies as part of the budget data collected each year by September 1. The information is categorized by revenues and expenditures, area of government, and agency.

The Statement of Federal Funds publication is organized into three primary areas.

#### SUMMARY

Summary of Federal Revenue by Area of Government - provides federal revenue received for fiscal year 2019 by area of government (e.g., General Government, Health and Welfare, Inspection and Regulation, Education, Protection and Safety, Transportation, and Natural Resources).

Summary of Federal Revenue by Agency - provides federal revenue actually received for FY 2019 and estimates for fiscal years 2020 and 2021 by area of government and agency.

Summary of Federal Expenditures by Area of Government - provides federal expenditures for fiscal year 2019 by area of government (e.g., General Government, Health and Welfare, Inspection and Regulation, Education, Protection and Safety, Transportation, and Natural Resources).

Summary of Federal Expenditures by Agency - provides federal actual expenditures for FY 2019 and estimated expenditures for fiscal years 2020 and 2021 by area of government and by agency.

Federal Funds Revenue by Function - provides federal revenue received for fiscal year 2019 and estimates for fiscal years 2020 and 2021 by function of government (e.g., Emergency Management and National Defense, Agriculture – Extension Services, Community and Regional Development, Health – Medicaid).

Federal Funds Expenditures by Function - provides federal expenditures for fiscal year 2019 and estimated expenditures for fiscal years 2020 and 2021 by function of government (e.g., Emergency Management and National Defense, Agriculture – Extension Services, Community and Regional Development, Health – Medicaid).

#### STATE AGENCY OPERATING DETAIL OF FEDERAL FUNDS

Each agency section is sorted by Grant or Project in alphabetical order. The detail contains the amount of funds available and received in fiscal year 2019 plus an estimate of revenues for fiscal years 2020 and 2021. Furthermore, this section contains select object level detail for FY 2019 expenditures. Please note, fiscal year 2019 expenditures may exceed fiscal year 2019 revenues as carry-forward balances may have been available.

Estimates for future years provide an idea of whether a grant will increase or decrease in ensuing years. However, state agencies often do not know from one year to the next whether federal funds will be available. Therefore, some of the estimates for future years provided by agencies may be speculative due to the lack of reliable information.

Some of the details in the Operating Detail section include:


Grant/Project - name of the federal grant

Catalog of Federal Domestic Assistance (CFDA) - the CFDA number is a five-digit number, which identifies the federal grant; the CFDA numbers help identify the area of the federal government awarding the grant and the purpose of the grant

Grantor - The acronym or name of the federal agency that awards the grant

Description - provides information on the proposed use of the grant

The Appendix includes all of the footnotes used in the operating detail section of the publication and a list of acronyms that are used throughout the publication.



### Summary of Federal Revenue by Area of Government 2019 Through 2021 (Dollars in Thousands)

	Actual 2019	Estimate 2020	Estimate 2021
General Government	135,829.9	153,409.4	148,204.7
Health and Welfare	13,048,471.5	13,096,124.4	14,236,652.0
Inspection and Regulation	11,868.1	11,081.0	10,410.6
Education	1,133,190.0	1,186,808.8	1,109,902.0
Protection and Safety	766,378.8	771,122.2	778,236.4
Transportation	656,593.6	656,593.6	656,593.6
Natural Resources	45,729.2	51,521.2	5,749.7
Subtotal	15,798,061.1	15,926,660.6	16,945,749.0
Less Pass-Through Funds from Other State Agencies	(221,258.7)	(223,590.6)	(218,178.8)
Total Received	15,576,802.4	15,703,070.0	16,727,570.2

Note: Pass-through funds from other State Agencies are deducted from subtotals to avoid double counting.

## Summary of Federal Revenue by Agency 2019 Through 2021 (Dollars in Thousands)

	Actual 2019	Estimate 2020	Estimate 2021
General Government			
Department of Administration	1,178.4	2,130.3	1,497.2
Attorney General - Department of Law	6,183.7	7,330.0	6,975.4
Commerce Authority	1,659.0	1,591.9	1,087.0
Office of Economic Opportunity	16,955.7	23,300.4	23,523.4
Office of the Governor	21,197.6	28,439.8	27,187.9
Department of Housing	82,732.8	85,085.2	85,805.3
Judiciary	2,472.7	2,549.4	2,128.5
Department of State - Secretary of State	3,450.0	2,982.4	0.0
Subtotal	135,829.9	153,409.4	148,204.7
Health and Welfare			
Arizona Health Care Cost Containment System	10,926,634.2	10,997,749.3	12,134,998.0
Early Childhood Development and Health Board	3,253.7	3,693.8	1,381.3
Department of Economic Security	1,900,205.5	1,855,606.8	1,856,170.5
Department of Environmental Quality	14,618.0	17,512.2	17,512.2
Department of Health Services	202,894.9	202,894.9	202,894.9
Department of Veterans' Services	865.2	18,667.4	23,695.1
Subtotal	13,048,471.5	13,096,124.4	14,236,652.0
Inspection and Regulation			
Department of Agriculture	6,604.6	5,338.8	5,087.5

Summary of Federal Revenue by Agency
Page 8

#### Continued

## Summary of Federal Revenue by Agency 2019 Through 2021 (Dollars in Thousands)

	Actual 2019	Estimate 2020	Estimate 2021
Corporation Commission	1,441.5	1,535.0	1,535.0
Industrial Commission of Arizona	2,577.7	3,182.9	3,182.9
Department of Insurance	215.5	0.0	0.0
Department of Liquor Licenses and Control	229.0	0.0	0.0
Mine Inspector	245.1	559.5	190.5
Board of Nursing	414.7	414.7	414.7
Board of Pharmacy	140.0	50.1	0.0
Subtotal	11,868.1	11,081.0	10,410.6
Education			
Commission on the Arts	830.8	841.4	841.4
Schools for the Deaf and the Blind	2,048.6	2,481.4	1,918.2
Department of Education	1,130,168.3	1,183,301.2	1,106,957.6
Commission for Postsecondary Education	142.3	184.8	184.8
Subtotal	1,133,190.0	1,186,808.8	1,109,902.0
Protection and Safety			
Department of Child Safety	621,950.9	596,655.0	613,231.2
Department of Corrections	7,954.4	9,203.0	8,482.9
Criminal Justice Commission	0.0	0.0	6,213.8
Department of Emergency and Military Affairs	45,521.3	63,744.1	49,837.0
Governor's Office of Highway Safety	9,761.4	9,821.5	9,575.0

Summary of Federal Revenue by Agency
Page 9

#### Continued

## Summary of Federal Revenue by Agency 2019 Through 2021 (Dollars in Thousands)

	Actual 2019	Estimate 2020	Estimate 2021
Department of Homeland Security	20,136.4	19,634.4	25,281.8
Department of Juvenile Corrections	918.2	951.9	954.8
Department of Public Safety	60,136.2	71,112.3	64,659.9
Subtotal	766,378.8	771,122.2	778,236.4
Transportation			
Department of Transportation	656,593.6	656,593.6	656,593.6
Subtotal	656,593.6	656,593.6	656,593.6
Natural Resources			
Arizona State Parks	2,670.8	6,996.6	4,479.9
Game and Fish Department	42,419.1	43,537.2	1,269.8
Land Department	125.9	20.0	0.0
Department of Water Resources	513.4	967.4	0.0
Subtotal	45,729.2	51,521.2	5,749.7
Subtotal - All Agencies	15,798,061.1	15,926,660.6	16,945,749.0
Less Pass-Through Funds from Other State Agencies	(221,258.7)	(223,590.6)	(218,178.8)
Total Received	15,576,802.4	15,703,070.0	16,727,570.2

Note: Pass-through funds from other State Agencies are deducted from subtotals to avoid double counting.

## Summary of Federal Expenditures by Area of Government 2019 Through 2021 (Dollars in Thousands)

	Actual <b>2019</b>	Estimate 2020	Estimate 2021
General Government	139,191.5	155,959.7	150,186.5
Health and Welfare	13,134,836.8	12,997,817.3	14,290,863.8
Inspection and Regulation	11,039.9	11,525.3	10,764.7
Education	1,131,936.7	1,185,305.0	1,108,167.8
Protection and Safety	772,631.7	777,535.5	786,937.0
Transportation	541,874.2	541,874.2	541,874.2
Natural Resources	50,710.5	56,982.9	6,194.7
Subtotal	15,782,221.3	15,726,999.9	16,894,988.7
Less Pass-Through Funds to Other State Agencies	(2,435,670.2)	(1,445,836.1)	(1,393,671.5)
Less Pass-Through to Non- State Agencies	(407,562.8)	(359,265.3)	(348,745.4)
Total Expended	12,938,988.2	13,921,898.5	15,152,571.8

Note: Pass-through funds from other State Agencies are deducted from subtotals to avoid double counting.

## Summary of Federal Expenditures by Agency 2019 Through 2021 (Dollars in Thousands)

	Actual 2019	Estimate 2020	Estimate 2021
General Government			
Department of Administration	1,136.1	2,296.1	1,497.2
Attorney General - Department of Law	6,092.6	6,975.5	6,975.4
Commerce Authority	1,484.4	1,327.6	1,087.0
Office of Economic Opportunity	16,934.8	23,957.3	23,523.4
Office of the Governor	21,197.0	28,443.3	27,188.0
Department of Housing	81,488.4	86,489.9	87,137.5
Judiciary	2,347.0	2,787.9	2,439.2
Department of State - Secretary of State	8,511.2	3,682.1	338.8
Subtotal	139,191.5	155,959.7	150,186.5
Health and Welfare			
Arizona Health Care Cost Containment System	11,051,077.3	10,900,741.7	12,168,443.4
Early Childhood Development and Health Board	8,265.5	5,378.7	1,381.3
Department of Economic Security	1,858,580.4	1,853,987.3	1,878,301.8
Department of Environmental Quality	14,618.0	17,512.2	17,512.2
Department of Health Services	201,530.0	201,530.0	201,530.0
Department of Veterans' Services	765.6	18,667.4	23,695.1
Subtotal	13,134,836.8	12,997,817.3	14,290,863.8
Inspection and Regulation			
Department of Agriculture	6,497.2	5,426.2	5,087.5

Summary of Federal Expenditures by Agency
Page 12

#### Continued

## Summary of Federal Expenditures by Agency 2019 Through 2021 (Dollars in Thousands)

	Actual 2019	Estimate 2020	Estimate 2021
Corporation Commission	588.5	1,889.1	1,889.1
Industrial Commission of Arizona	2,662.9	3,182.9	3,182.9
Department of Insurance	215.5	0.0	0.0
Department of Liquor Licenses and Control	278.8	0.0	0.0
Mine Inspector	242.3	562.3	190.5
Board of Nursing	414.7	414.7	414.7
Board of Pharmacy	140.0	50.1	0.0
Subtotal	11,039.9	11,525.3	10,764.7
Education			
Commission on the Arts	830.8	841.4	841.4
Schools for the Deaf and the Blind	2,013.9	1,855.4	1,427.5
Department of Education	1,128,825.2	1,182,440.2	1,105,730.9
Commission for Postsecondary Education	266.8	168.0	168.0
Subtotal	1,131,936.7	1,185,305.0	1,108,167.8
Protection and Safety			
Department of Child Safety	618,494.0	594,159.0	619,625.4
Department of Corrections	8,638.7	8,999.4	8,482.9
Criminal Justice Commission	8,054.2	10,421.1	9,026.1
Department of Emergency and Military Affairs	48,814.4	60,740.3	49,837.0
Governor's Office of Highway Safety	9,014.5	9,283.0	9,072.0

Summary of Federal Expenditures by Agency

#### Continued

## Summary of Federal Expenditures by Agency 2019 Through 2021 (Dollars in Thousands)

	Actual 2019	Estimate 2020	Estimate 2021
Department of Homeland Security	20,136.4	19,634.4	25,281.8
Department of Juvenile Corrections	1,024.8	954.8	951.9
Department of Public Safety	58,454.7	73,343.5	64,659.9
Subtotal	772,631.7	777,535.5	786,937.0
Transportation			
Department of Transportation	541,874.2	541,874.2	541,874.2
Subtotal	541,874.2	541,874.2	541,874.2
Natural Resources			
Arizona State Parks	2,515.7	7,197.3	4,484.9
Department of Forestry and Fire Management	5,234.4	5,580.7	199.9
Game and Fish Department	42,419.1	43,537.2	1,269.8
Land Department	125.9	20.0	0.0
Department of Water Resources	415.4	647.7	240.1
Subtotal	50,710.5	56,982.9	6,194.7
Subtotal - All Agencies	15,782,221.3	15,726,999.9	16,894,988.7
Less Pass-Through Funds to Other State Agencies	(2,435,670.2)	(1,445,836.1)	(1,393,671.5)
Less Pass-Through to Non- State Agencies	(407,562.8)	(359,265.3)	(348,745.4)
Total Expended	12,938,988.2	12,833,766.9	14,051,755.7

Note: Pass-through funds from other State Agencies are deducted from subtotals to avoid double counting.

## Summary of Revenues by Federal Function 2019 Through 2021 (Dollars in Thousands)

	Actual 2019	Estimate 2020	Estimate 2021
Not Available	35,801.2	23,867.7	14,515.5
NATIONAL DEFENSE	39,224.5	51,425.7	38,962.1
ENERGY	1,939.3	2,729.9	2,411.5
NATURAL RESOURCES AND ENVIRONMENT	69,854.6	84,371.9	43,215.8
AGRICULTURE	4,774.2	3,854.6	2,991.4
COMMERCE AND HOUSING CREDIT	2,256.0	2,229.3	1,409.7
TRANSPORTATION	684,068.2	690,222.4	684,608.5
COMMUNITY AND REGIONAL DEVELOPMENT	11,055.3	13,316.1	12,812.8
EDUCATION, EMPLOYMENT, AND SOCIAL SERIVCES	951,835.6	1,014,974.6	944,354.6
HEALTH	11,082,888.8	11,164,941.7	12,299,524.8
INCOME SECURITY	2,726,437.8	2,657,121.8	2,675,538.1
SOCIAL SECURITY	37,886.7	37,880.9	37,880.9
VETERANS BENEFITS AND SERVICES	4,516.5	22,250.3	27,228.0
ADMINISTRATION OF JUSTICE	63,344.5	72,175.8	75,298.0
GENERAL GOVERNMENT	173.7	0.0	0.0
MULTIPLE FUNCTIONS	82,004.3	85,297.9	84,997.3
Total	15,798,061.1	15,926,660.6	16,945,749.0
Less Pass-Through Funds from Other State Agencies	(221,258.7)	(223,590.6)	(218,178.8)
Total Received	15,576,802.4	15,703,070.0	16,727,570.2

Note: Pass-through funds from other State Agencies are deducted from subtotals to avoid double counting.

## Summary of Expenditures by Federal Function 2019 Through 2021 (Dollars in Thousands)

	Actual 2019	Estimate 2020	Estimate 2021
Not Available	40,686.2	25,670.0	14,648.6
NATIONAL DEFENSE	41,858.1	48,488.3	38,962.1
ENERGY	1,917.1	2,708.5	2,404.4
NATURAL RESOURCES AND ENVIRONMENT	74,920.9	89,742.3	43,413.7
AGRICULTURE	4,939.5	3,712.3	2,991.4
COMMERCE AND HOUSING CREDIT	1,990.7	1,909.0	1,355.6
TRANSPORTATION	566,932.7	576,234.5	569,742.8
COMMUNITY AND REGIONAL DEVELOPMENT	10,695.9	12,978.2	13,477.6
EDUCATION, EMPLOYMENT, AND SOCIAL SERIVCES	940,689.9	994,219.7	930,966.9
HEALTH	11,205,984.1	11,066,228.2	12,331,024.1
INCOME SECURITY	2,690,831.3	2,675,107.5	2,717,704.8
SOCIAL SECURITY	37,886.7	37,880.9	37,880.9
VETERANS BENEFITS AND SERVICES	4,843.9	22,250.3	27,228.0
ADMINISTRATION OF JUSTICE	70,082.6	83,704.0	78,107.5
GENERAL GOVERNMENT	4,685.1	163.1	0.0
MULTIPLE FUNCTIONS	83,276.7	86,003.1	85,080.3

#### Continued

## Summary of Expenditures by Federal Function 2019 Through 2021 (Dollars in Thousands)


	Actual 2019	Estimate 2020	Estimate 2021
Total	15,782,221.3	15,726,999.9	16,894,988.7
Less Pass-Through Funds to Other State Agencies	(2,435,670.2)	(1,445,836.1)	(1,393,671.5)
Less Pass-Through to Non- State Agencies	(407,562.8)	(359,265.3)	(348,745.4)
Total Expended	12,938,988.2	12,883,766.9	14,051,755.7

Note: Pass-through funds from other State Agencies are deducted from subtotals to avoid double counting.

## Summary of Expenditure of "Stimulus" Dollars by Grant 2019 Through 2021

(Dollars in Thousands)

(= 0 = =)	Actual 2019	Estimate 2020	Estimate 2021
Department of Administration			
State Energy Program	594.9	1,079.1	761.5
Arizona Health Care Cost Containment System			
ARRA - State Grants to Promote Health Information Technology	18,205.4	7,000.0	0.0
Office of the Governor			
Substance Abuse and Mental Health Services_Projects of Regional and National Significance	812.0	2,017.3	2,017.3
Department of Housing			
Tax Credit Assistance Program (TCAP)	0.0	216.7	219.0
<b>Department of Transportation</b>			
Formula Grants for Rural Areas	16,409.8	16,409.8	16,409.8
Statewide Total	36,022.1	10,313.1	2,997.8



**Agency:** Department of Administration

		_		2019	2020	2021
Grant/Project and Description	CFDA	Grantor	AFIS ID	Received	Est. Rev.	Est. Rev. Footnote(s)
National Guard Military Operations and Maintenance (O&M) Projects	12.401	Department of Defense	200007	139.8	0.0	0.0 1,6

Provide funding for the States through cooperative agreements to support the operations and maintenance of Army National Guard (ARNG) and Air National Guard (ANG) facilities and provide authorized service support activities to National Guard units and personnel through assistance awards listed below.a. ARNG Real Property O&M Projects (RPOMA) provide support for authorized facilities for leases, real property services, real property maintenance, and O & M minor construction projects. b. ARNG Environmental Programs Resources Management - for services provided to accomplish environmental actions such as Environmental Compliance/Corrective Projects, Environmental and Program Management, c. ARNG Security Guard Activities – for security services provided at authorized facilities. d. ARNG Electronic Security System Installation - services to maintain Joint Services Interior Intrusion Detection Systems (J-SIIDS), Commercial Intrusion Detection Systems (CIDS), Exterior Instruction Detection Systems and Closed Circuit Television (CCTV) used for security surveillance and associated on site and off site remote monitoring equipment at authorized facilities, e. ARNG Telecommunications - services provided for installation telecommunication activities. f. ARNG Aviation Training Base Operation – services provided for Air Traffic Control (ATC), Airport Agreements management and Aircraft Rescue Fire Fighting (AFF), g. ARNG Sustainable Range Program - services provided for range operations, range maintenance, leases, rentals and equipment at authorized ranges and training lands. h. ARNG Full Time Dining Facility Operations - services provided for Food Service Operations at authorized ARNG training sites, i. Office of the Chief - Administrative Services Activities - services provided for printing and duplication, mail distribution and records management services. j. ARNG Surface Petroleum – support services provided for ARNG surface vehicle and equipment fuel. k. ARNG Aviation Reimbursable Maintenance Operations - support provided for aviation reimbursable maintenance operations to include the maintenance, fabrication, and/or repair of aircraft, aircraft subassemblies, and systems.

l. ARNG Distributed Learning Program- services provided for the operation and management of linked Distance Learning centers using information technology (audio/video telecommunications) to train National Guard personnel. m. ARNG Anti-Terrorism Program Manager Activities- services provided in support of security and anti-terrorism prevention measures in State ARNG facilities. n. ANG Facilities Operations & Maintenance (FOMA) Activities - services provided at authorized facilities for leases, real property operations, real property maintenance and repair, and O & M minor construction costs. o, ANG Environmental Program Management- services provided to accomplish environmental compliance/corrective projects, environmental services, program management, hazardous waste management, environmental planning activities and natural resources actions. p. ANG Security Guard - services in rendering security guard activities at authorized facilities. q. ANG Fire Protection Activities - services provided for authorized fire protection activities. r. ANG Natural and Cultural Resources Management - for Natural and Cultural resource Management projects to comply with environmental laws,

Federal Operating Budget Detail Page 20

**Department of Administration** Agency:

Grant/Project and Description	CFDA	Grantor	AFIS ID	2019 Received	2020 Est. Rev.	2021 Est. Rev.	Footnote(s)
National Guard Military Operations and Maintenance (O&M) Projects	12.401	Department of Defense	200007	139.8	0.0	0.0	1, 6
conserve and restore the environment.s. ANG Air Traffic Control Acticontrol air traffic control and aviation weather observing/reporting.t. painting NG aircraft and related administrative support. u. ANG Servemployees for training, lodging and food service activities (cooks, cuauthorized locations. v. ANG Combat Readiness Training Center (CRTC operations at authorized ANG centers. w. State Family Program Activities- services provided to ARNG and deployment and upon return from deployment to include orientation volume from the program and assistance.	ANG Log- ices Resou stodial sup RTC) Base	istics Facilities - services process Management – services port and food service account operating Support- services lies preparing for deployment.	ovided for s provided by nting) at s provided for nt, during				
Performance Measures		<u>2019</u>	2020	2021			

#### **State Energy Program**

81.041 **Department of Energy**  200009

589.1

1,079.9

761.5 6

The program provides financial and technical assistance to State governments to create and implement a variety of energy efficiency and conservation projects in order to provide leadership to maximize the benefits of energy efficiency and renewable energy through communications and outreach activities, technology deployment, and accessing new partnerships and resources across the geographic panorama of the United States and its territories. The program's objectives are:

- \* To reduce fossil fuel emissions created as a result of activities within the jurisdictions of eligible entities;
- \* To reduce the total energy use of the eligible entities; and

There are no performance measures for this grant

\* To improve energy efficiency in the transportation, building, and other sectors.

Performance Measures	<u>2019</u>	<u>2020</u>	<u>2021</u>
No performance measures			

**Agency:** Department of Administration

				2019	2020	2021
Grant/Project and Description	CFDA	Grantor	AFIS ID	Received	Est. Rev.	Est. Rev. Footnote(s)
Project Safe Neighborhoods	16.609	Department of Justice	200010	7.3	600.7	600.7 6
D : (C C M : 11 1 1 (DOM) : 1 : 1 1	1	1 . 1 .				

Project Safe Neighborhoods (PSN) is a comprehensive, evidence-based strategic approach to reducing gun and gang crime in America by networking existing local programs that target gun and gang crime and providing those programs with additional tools and/or resources needed to reduce gun and gang violence.

Performance Measures	<u>2019</u>	2020	<u>2021</u>
There are no performance measures for this grant			

**Agency:** Department of Administration

				2019	2020	2021
Grant/Project and Description	CFDA	Grantor	AFIS ID	Received	Est. Rev.	Est. Rev. Footnote(s)
Highway Planning and Construction	20.205	Department of Transportation	630000	140.6	135.0	135.0 6

Federal-aid Highway Program: To assist State transportation agencies in the planning and development of an integrated, interconnected transportation system important to interstate commerce and travel by constructing and rehabilitating the National Highway System (NHS), including the Eisenhower Interstate System; for transportation improvements to many other public roads; to provide aid for the repair of Federal-aid highways following disasters; to foster safe highway design; to replace or rehabilitate deficient or obsolete bridges; and to provide for other special purposes. This program also provides for the improvement of roads in Puerto Rico, Guam, the U.S. Virgin Islands, American Samoa, and the Commonwealth of the Northern Mariana Islands. The Federal Lands Transportation Program (FLTP) provides assistance to the Federal Land Management Agencies (FLMAs) for Federally-owned roads and trails. It provides transportation engineering services and funding for planning, design, construction, and rehabilitation of the highways and bridges providing access to and on federally owned lands. The Federal Lands Highway organization also provides training, technology, deployment, engineering services, and products to other customers.

Agency: Department of Administration

	CEDA		A EIG ID	2019	2020 F. 4. P.	2021	<b>I</b>
Grant/Project and Description	CFDA	Grantor	AFIS ID	Received	Est. Rev.	Est. Rev.	Footnote(s)
Highway Planning and Construction	20.205	Department of Transportation	630000	140.6	135.0	135.0	6
Performance Measures		<u>2019</u>	<u>2020</u>	<u>2021</u>			
Number of state employees in Maricopa County who are telework	orking	1983	2166	0			
Response rate on annual travel reduction survey		80%	80%	80%			
Number of employees spoken to at agency meetings and inform	nation tables	4000	2177	2000			
Number of Commuter Club members		3071	1741	0			
Percent increase/decrease in bus riders		-5.8%	-2.5%	1%			
Percent increase in bus riders							
Performance Measures		<u>2019</u>	<u>2020</u>	<u>2021</u>			
Overtime Details							
Funding will pay for personnel services (overtime) to provide r in drug and smuggling organizations in Northern Arizona and b Related Expenses (ERE) will be reimbursed.	• •	-					

**Agency:** Department of Administration

				2019	2020	2021
Grant/Project and Description	CFDA	Grantor	AFIS ID	Received	Est. Rev.	Est. Rev. Footnote(s)
State and Local Implementation Grant Program	11.549	Department of Commerce	AD86000	301.6	314.7	0.0

To assist State, regional, tribal, and local jurisdictions to identify, plan, and implement the most efficient and effective way for such jurisdictions to utilize and integrate the infrastructure, equipment, and other architecture associated with the nationwide public safety broadband network to satisfy the wireless communications and data services needs of that jurisdiction, including with regards to coverage, siting, and other needs.

Performance Measures	<u>2019</u>	2020	<u>2021</u>
Establish an emergency communications governance body to coordinate public safety communications in the state to increase efficiencies through industry standards; procurement and strategic planning.	0	0	1
Provide education and outreach to public safety agencies in the state to inform stakeholders of the capabilities and availability of the FirstNet network.	39	36	35

Agency: Department of Administration

Grant/Project and Description	CFDA Grantor	AFIS ID	2019 Received	2020 Est. Rev.	2021 Est. Rev. Footnote(s)
	Total (Available/Received)	_	1,178.4 2,130.3	1,497.2	
	2019 Uses of Funds				
	FTE		3.1	•	
	Personal Services		244.1		
	Employee-Related Expenditures		74.1		
	All Other Operating Expenditures		817.9		
	Subtotal		1,136.1		
	Land Acquisition and Capital Projects		0.0		
	Pass-Through Funds		0.0		
	<b>Total Uses of Funds</b>		1,136.1		

**Agency:** Department of Agriculture

	CEDA	G	A FIG ID	2019	2020 F. ( D	2021	E ( ( ( )
Grant/Project and Description	CFDA	Grantor	AFIS ID	Received	Est. Rev.	Est. Rev.	Footnote(s)
Specialty Crop Block Grant Program - Farm Bill	10.170	Department of Agriculture	AHA15005	13.4	0.0	0.0	2, 6, 8
To solely enhance the competitiveness of specialty crops defined and nursery crops (including floriculture).	as fruits and veg	etables, dried fruit, tree	e nuts, horticultur	e,			
Performance Measures		<u>2019</u>	<u>2020</u>	<u>2021</u>			
Achieve assigned work plan for awarded grant (percent)		100	100	NA			
Annual, semiannual and quarterly reporting							
Specialty Crop Block Grant Program - Farm Bill	10.170	Department of Agriculture	AHA16011	254.3	0.0	0.0	2, 6

To solely enhance the competitiveness of specialty crops defined as fruits and vegetables, dried fruit, tree nuts, horticulture, and nursery crops (including floriculture).

Performance Measures	<u>2019</u>	2020	<u>2021</u>
Achieve assigned work plan for awarded grant (percent)	100	100	100
Annual, semiannual and quarterly reporting			

**Agency:** Department of Agriculture

				2019	2020	2021
Grant/Project and Description	CFDA	Grantor	AFIS ID	Received	Est. Rev.	Est. Rev. Footnote(s)
Food and Drug Administration_Research	93.103	Department of Health	AHA16020	854.2	850.3	770.0 6

To assist institutions and organizations, to establish, expand, and improve research, demonstration, education and information dissemination activities; acquired immunodeficiency syndrome (AIDS), biologics, blood and blood products, therapeutics, vaccines and allergenic projects; drug hazards, human and veterinary drugs, clinical trials on drugs and devices for orphan products development; nutrition, sanitation and microbiological hazards; medical devices and diagnostic products, radiation emitting devices and materials; food safety and food additives. These programs are supported directly or indirectly by the following Centers and Offices: Center for Biologics Evaluation and Research (CBER); Center for Drug Evaluation and Research (CDER); Center for Devices and Radiological Health (CDRH); Center for Veterinary Medicine (CVM), Center for Food Safety and Applied Nutrition (CFSAN), National Center for Toxicological Research (NCTR), the Office of Orphan Products Development (OPD), the Center for Tobacco Products (CTP), and Office of Regulatory Affairs (ORA), and the Office of the Commissioner (OC). Small Business Innovation Research (SBIR) Programs: to stimulate technological innovation; to encourage the role of small business to meet Federal research and development needs; to increase private sector commercialization of innovations derived from Federal research and development; and to foster and encourage participation by minority and disadvantaged persons in technological innovation. Funding support for scientific conferences that are relevant to the FDA scientific mission and public health are also available.

Performance Measures	<u>2019</u>	2020	<u>2021</u>
Achieve assigned work plan for awarded grant (percent)	100	100	100
Annual, semiannual and quarterly reporting			

**Agency:** Department of Agriculture

				2019	2020	2021
Grant/Project and Description	CFDA	Grantor	AFIS ID	Received	Est. Rev.	Est. Rev. Footnote(s)
Market Protection and Promotion	10.163	Department of Agriculture	AHA16021	45.4	28.1	46.9 2,6

The Federal Seed Program prevents mislabeled seed from moving in interstate commerce by providing for random sampling of seeds to insure accurate labeling of seed characteristics. The Plant Variety Protection Program offers legal protection to developers of new varieties of plants which reproduce by providing the equivalent of a patent to the plant's developer. The Research and Promotion Programs provide for the collection of an assessment for each commodity covered by statutes to enable the commodity industries to carry out research and promotion activities. It is the responsibility of the Agricultural Marketing Service to assure responsible use of these assessments in meeting the research and promotion objective. The Dairy and Tobacco Adjustment Act authorized the establishment of a National dairy promotion research and nutrition education program. To eliminate deceptive, unfair and fraudulent trade practices in the processing and marketing of food and agricultural products; provide assistance to those striving to achieve this objective. The Pesticide Data Program works with participating States to collect and analyze data on pesticide use and residue levels for selected commodities in the nation's food supply. This program provides statistically based data to Federal agencies for use in making policy decisions for regulatory and educational purposes.

Performance Measures	<u>2019</u>	2020	<u>2021</u>
Achieve assigned work plan for awarded grant (percent)	100	100	100
Annual, semiannual and quarterly reporting			

**Agency:** Department of Agriculture

				2019	2020	2021	
Grant/Project and Description	CFDA	Grantor	AFIS ID	Received	Est. Rev.	Est. Rev. Foo	tnote(s)
<b>Emergency Management Performance Grants</b>	97.042	Department of Homeland Security	AHA17001	0.0	0.0	0.0 2, 4,	6, 8

The EMPG Program provides resources to assist state, local, tribal and territorial governments in preparing for all hazards, as authorized by the Robert T. Stafford Disaster Relief and Emergency Assistance Act, as amended (42 U.S.C. 5121 et seq.). Title VI of the Stafford Act authorizes FEMA to make grants for the purpose of providing a system of emergency preparedness for the protection of life and property in the United States from hazards and to vest responsibility for emergency preparedness jointly in the federal government and the states and their political subdivisions. The intent of the FY 2012 EMPG is to provide grant funding to assist state emergency management agencies in obtaining the resources required to support the National Preparedness Goal's (NPG's) associated mission areas and core capabilities. The federal government, through the EMPG Program, provides necessary direction, coordination, and guidance, and provides necessary assistance, as authorized in this title so that a comprehensive emergency preparedness system exists for all hazards.

The FY 2013 EMPG Program plays an important role in the implementation of the National Preparedness System (NPS) by supporting the building, sustainment, and delivery of core capabilities essential to achieving the National Preparedness Goal (NPG) of a secure and resilient Nation. Delivering core capabilities requires the combined effort of the whole community, rather than the exclusive effort of any single organization or level of government. The FY 2013 EMPG Program's allowable costs support efforts to build and sustain core capabilities across the Prevention, Protection, Mitigation, Response, and Recovery mission areas.

Examples of tangible outcomes from the EMPG Program include building and sustaining core capabilities through:

- •Building and sustaining core capabilities
- •Completion of the Threat and Hazard Identification and Risk Assessment (THIRA) process
- •Strengthening governance integration
- •Approved emergency plans
- •Development and maintenance of multi-year Training and Exercise Plans (TEPs)
- •Targeted training and verification of personnel capability
- •Whole community approach to security and emergency management.

Agency: Department of Agriculture

Grant/Project and Description	CFDA	Grantor	AFIS II	D Rece		2020 Est. Rev.	2021 Est. Rev.	Footnote(s)
<b>Emergency Management Performance Grants</b>	97.042	Department of Homeland Security	AHA170	001	0.0	0.0	0.0	2, 4, 6, 8
Performance Measures		<u>2019</u>	<u>2020</u>	<u>2021</u>				
Achieve assigned work plan for awarded grant (percent)		100	100	NA				
Annual, semiannual and quarterly reporting								

**Agency:** Department of Agriculture

				2019	2020	2021
Grant/Project and Description	CFDA	Grantor	AFIS ID	Received	Est. Rev.	Est. Rev. Footnote(s)
Performance Partnership Grants	66.605	Environmental Protection Agency	AHA17003	495.0	523.3	474.1 6

Improving EPA's partnership with the States and Tribes is critical to accelerating environmental outcomes. Performance Partnership Grants (PPGs) are the cornerstone of the National Environmental Performance Partnership System (NEPPS) -- EPA's strategy to strengthen partnerships and build a results-based management system. PPGs are innovative grant delivery tools that allow States and Tribes to combine up to 18 eligible State and Tribal Assistance Grants (STAG) grants into a single grant with a single budget. PPGs can reduce administrative transaction costs, provide the flexibility to direct resources toward the highest priority environmental problems, and support cross-media approaches and initiatives. EPA's overarching goal is to optimize the leveraging power of PPGs to focus strategically on the joint priorities of EPA, States and Tribes. PPGs do not include any funding in addition to the state and tribal assistance grants provided under other statutory authorities.

Funding Priority - Fiscal Year 2013: Many state environmental agencies are experiencing severe budget cuts and will be challenged to maintain core programs. In this climate, EPA's regional offices will give priority to flexibility and opportunities to work collaboratively with States and Tribes. The Agency will continue to focus on our ongoing goals for the PPG program, which are: (1) strengthen partnerships between EPA, the States, Tribes, and interstate agencies through joint planning and priority setting to deploy resources more effectively; (2) provide States, Tribes, and interstate agencies with the flexibility to direct resources where they are needed most to address environmental and public health priorities; (3) link program activities more effectively with environmental and public health goals and environmental outcomes; (4) foster implementation of innovative approaches such as pollution prevention, ecosystem management, and community-based environmental protection strategies; and (5) provide savings by streamlining administrative requirements.

Performance Measures	<u>2019</u>	<u>2020</u>	<u>2021</u>
Achieve assigned work plan for awarded grant (percent)	100	100	100
Annual, semiannual and quarterly reporting			

Agency: Department of Agriculture

Grant/Project and Description	CFDA	Grantor	AFIS ID	2019 Receive		2020 Est. Rev.	2021 Est. Rev.	Footnote(s)
Cooperative Endangered Species Conservation Fund	15.615	Department of the Interior	AHA17004	. 5	54.1	0.0	0.0	2, 6, 8
To provide Federal financial assistance to any State or Territory (territorial agency, to assist in the development of programs for the								
Performance Measures		<u>2019</u>	<u>2020</u>	<u>2021</u>				
Achieve assigned work plan for awarded grant (percent)		100	100	NA				
Annual, semiannual and quarterly reporting								
Plant and Animal Disease, Pest Control, and Animal Care	10.025	Department of Agriculture	AHA17006	i	0.0	0.0	0.0	2, 4, 6, 8
To protect U.S. agriculture from economically injurious plant and of veterinary biologic, and ensure the humane treatment of animal		s and pests, ensure the sa	afety and potency	<i>i</i>				
Performance Measures		<u>2019</u>	<u>2020</u>	<u>2021</u>				
Achieve assigned work plan for awarded grant (percent)		100	100	NA				
Annual, semiannual and quarterly reporting								
Plant and Animal Disease, Pest Control, and Animal Care	10.025	Department of Agriculture	AHA17010		0.0	6.1	0.0	6
	l animal disease	s and pests, ensure the sa	afety and potency	I				
To protect U.S. agriculture from economically injurious plant and of veterinary biologic, and ensure the humane treatment of animal	ls.							
	ls.	<u>2019</u>	<u>2020</u>	<u>2021</u>				
of veterinary biologic, and ensure the humane treatment of animal	ls.	<u>2019</u> NA	2020 NA	2021 NA				

Federal Operating Budget Detail

Page 33

**Agency:** Department of Agriculture

Grant/Project and Description	CFDA	Grantor	AFIS ID		019 eived	2020 Est. Rev.	2021 Est. Rev.	Footnote(s)
Plant and Animal Disease, Pest Control, and Animal Care	10.025	Department of Agriculture	AHA1701	1	67.7	0.0	0.0	2, 6, 7
To protect U.S. agriculture from economically injurious plant and of veterinary biologic, and ensure the humane treatment of animal		es and pests, ensure the sa	fety and poteno	су				
Performance Measures		<u>2019</u>	<u>2020</u>	<u>2021</u>				
Achieve assigned work plan for awarded grant (percent)		100	NA	NA				
Annual, semiannual and quarterly reporting								
Specialty Crop Block Grant Program - Farm Bill	10.170	Department of Agriculture	AHA1701	3	763.5	121.6	0.0	2, 6
To solely enhance the competitiveness of specialty crops defined and nursery crops (including floriculture).	as fruits and vo	egetables, dried fruit, tree	nuts, horticultu	re,				
Performance Measures		<u>2019</u>	2020	2021				
Achieve assigned work plan for awarded grant (percent)		100	100	100				
Annual, semiannual and quarterly reporting								
Ruminant Feed Ban Support Project	93.449	Department of Health and Human Services	AHA1701	4	16.3	4.2	0.0	2, 6, 8
To assist in an increased surveillance presence throughout the con amplification of Bovine Spongiform Encephalopathy (BSE) in the		*	roduction or					
Performance Measures		<u>2019</u>	2020	2021				
Achieve assigned work plan for awarded grant (percent)		100	100	NA				
Annual, semiannual and quarterly reporting								

Agency: Department of Agriculture

CFDA	Grantor	AFIS I			2020 Est. Rev.	2021 Est. Rev.	Footnote(s)
10.025	Department of Agriculture	AHA170	015	25.0	0.0	0.0	2, 6, 7
l animal diseases ls.	and pests, ensure the s	safety and pote	ency				
	<u>2019</u>	2020	2021				
	100	100	NA				
10.025	Department of Agriculture	AHA17016		31.3	4.1	0.0	2, 6
l animal diseases ls.	and pests, ensure the s	safety and pote	ency				
	<u>2019</u>	<u>2020</u>	<u>2021</u>				
	100	NA	NA				
10.025	Department of Agriculture	AHA17017		25.0	0.0	0.0	2, 6, 7
l animal diseases ls.	and pests, ensure the s	safety and pote	ency				
	<u>2019</u>	2020	<u>2021</u>				
	100	NA	NA				
	10.025 I animal diseases Is.  10.025 I animal diseases Is.  10.025 I animal diseases	10.025 Department of Agriculture I animal diseases and pests, ensure the sels.  2019 100  10.025 Department of Agriculture I animal diseases and pests, ensure the sels.  2019 100  10.025 Department of Agriculture I animal diseases and pests, ensure the sels.  2019 100	10.025 Department of AHA17 Agriculture  1 animal diseases and pests, ensure the safety and potents.  2019 2020 100 100  10.025 Department of AHA17 Agriculture  1 animal diseases and pests, ensure the safety and potents.  2019 2020 100 NA  10.025 Department of AHA17 Agriculture  1 animal diseases and pests, ensure the safety and potents.  2019 Agriculture  1 animal diseases and pests, ensure the safety and potents.	10.025 Department of Agriculture  animal diseases and pests, ensure the safety and potency is.  2019 2020 2021 100 100 NA  10.025 Department of Agriculture  animal diseases and pests, ensure the safety and potency is.  2019 2020 2021 NA  10.025 Department of Agriculture  animal diseases and pests, ensure the safety and potency is.  2019 2020 2021 NA  10.025 Department of AHA17017 Agriculture  animal diseases and pests, ensure the safety and potency is.	10.025   Department of Agriculture   AHA17015   25.0   Agriculture   2019   2020   2021   100   100   NA	CFDA         Grantor         AFIS ID         Received         Est. Rev.           10.025         Department of Agriculture         AHA17015         25.0         0.0           I animal diseases and pests, ensure the safety and potency is.         2019 2020 2021 NA         2021 NA           I animal diseases and pests, ensure the safety and potency is.         2019 2020 2021 NA         2021 NA           I 0.025         Department of Agriculture         AHA17017 Agriculture         25.0         0.0           I animal diseases and pests, ensure the safety and potency is.         2019 2020 2021         2021         0.0	CFDA   Grantor   AFIS ID   Received   Est. Rev.   Est. Rev.

Federal Operating Budget Detail

Page 35

**Agency:** Department of Agriculture

				2019	2020	2021
Grant/Project and Description	CFDA	Grantor	AFIS ID	Received	Est. Rev.	Est. Rev. Footnote(s)
<b>Emergency Management Performance Grants</b>	97.042	Department of Homeland Security	AHA18003	134.9	4.9	0.0 2, 6

The EMPG Program provides resources to assist state, local, tribal and territorial governments in preparing for all hazards, as authorized by the Robert T. Stafford Disaster Relief and Emergency Assistance Act, as amended (42 U.S.C. 5121 et seq.). Title VI of the Stafford Act authorizes FEMA to make grants for the purpose of providing a system of emergency preparedness for the protection of life and property in the United States from hazards and to vest responsibility for emergency preparedness jointly in the federal government and the states and their political subdivisions. The intent of the FY 2012 EMPG is to provide grant funding to assist state emergency management agencies in obtaining the resources required to support the National Preparedness Goal's (NPG's) associated mission areas and core capabilities. The federal government, through the EMPG Program, provides necessary direction, coordination, and guidance, and provides necessary assistance, as authorized in this title so that a comprehensive emergency preparedness system exists for all hazards.

The FY 2013 EMPG Program plays an important role in the implementation of the National Preparedness System (NPS) by supporting the building, sustainment, and delivery of core capabilities essential to achieving the National Preparedness Goal (NPG) of a secure and resilient Nation. Delivering core capabilities requires the combined effort of the whole community, rather than the exclusive effort of any single organization or level of government. The FY 2013 EMPG Program's allowable costs support efforts to build and sustain core capabilities across the Prevention, Protection, Mitigation, Response, and Recovery mission areas.

Examples of tangible outcomes from the EMPG Program include building and sustaining core capabilities through:

- •Building and sustaining core capabilities
- •Completion of the Threat and Hazard Identification and Risk Assessment (THIRA) process
- •Strengthening governance integration
- •Approved emergency plans
- •Development and maintenance of multi-year Training and Exercise Plans (TEPs)
- •Targeted training and verification of personnel capability
- •Whole community approach to security and emergency management.

**Agency:** Department of Agriculture

Annual, semiannual and quarterly reporting

Grant/Project and Description	CFDA	Grantor	AFIS ID	2019 Received	2020 Est. Rev.	2021 Est. Rev.	Footnote(s)
<b>Emergency Management Performance Grants</b>	97.042	Department of Homeland Security	AHA18003	134.9	4.9	0.0	2, 6
Performance Measures		<u>2019</u>	<u>2020</u>	<u>2021</u>			
Achieve assigned work plan for awarded grant (percent)		100	NA	NA			
Annual, semiannual and quarterly reporting							
<b>Cooperative Endangered Species Conservation Fund</b>	15.615	Department of the Interior	AHA18004	38.9	86.4	86.4	2, 6
To provide Federal financial assistance to any State or Territory territorial agency, to assist in the development of programs for t							
Performance Measures		<u>2019</u>	2020	<u>2021</u>			
Achieve assigned work plan for awarded grant (percent)		100	100	100			
Annual, semiannual and quarterly reporting							
Cooperative Endangered Species Conservation Fund	15.615	Department of the Interior	AHA18005	30.1	17.8	17.8	2, 6
To provide Federal financial assistance to any State or Territory territorial agency, to assist in the development of programs for t							
Performance Measures		<u>2019</u>	2020	<u>2021</u>			
Achieve assigned work plan for awarded grant (percent)		100	100	100			

Agency: Department of Agriculture

Grant/Project and Description	CFDA	Grantor	AFIS I		019 eived	2020 Est. Rev.	2021 Est. Rev.	Footnote(s)
Cooperative Agreements with States for Intrastate Meat and Poultry Inspection	10.475	Department of Agriculture	AHA180	006	311.5	0.0	0.0	2, 6, 8
To supply Federal assistance to States desiring to operate a meat an consumer an adequate supply of safe, wholesome, and properly laborate and properly la			r to assure the					
Performance Measures		<u>2019</u>	<u>2020</u>	<u>2021</u>				
Achieve assigned work plan for awarded grant (percent)		100	100	NA				
Annual, semiannual and quarterly reporting								
Plant and Animal Disease, Pest Control, and Animal Care	10.025	Department of Agriculture	AHA180	007	51.5	0.0	0.0	2, 6, 8
To protect U.S. agriculture from economically injurious plant and a of veterinary biologic, and ensure the humane treatment of animals.		and pests, ensure the s	safety and pote	ency				
Performance Measures		<u>2019</u>	2020	2021				
Achieve assigned work plan for awarded grant (percent)		100	100	NA				
Annual, semiannual and quarterly reporting								
Plant and Animal Disease, Pest Control, and Animal Care	10.025	Department of Agriculture	AHA180	008	31.0	0.0	0.0	2, 6, 8
To protect U.S. agriculture from economically injurious plant and a of veterinary biologic, and ensure the humane treatment of animals.		and pests, ensure the s	safety and pote	ency				
Performance Measures		<u>2019</u>	2020	<u>2021</u>				
Achieve assigned work plan for awarded grant (percent)		100	100	NA				
Annual, semiannual and quarterly reporting								

**Agency:** Department of Agriculture

Grant/Project and Description	CFDA	Grantor	AFIS ID	2019 Received	2020 Est. Rev.	2021 Est. Rev.	Footnote(s)
Plant and Animal Disease, Pest Control, and Animal Care	10.025	Department of Agriculture	AHA18009	282.8	0.0	0.0	6, 8
To protect U.S. agriculture from economically injurious plant and of veterinary biologic, and ensure the humane treatment of animal		and pests, ensure the s	safety and potency				
Performance Measures		<u>2019</u>	2020	2021			
Achieve assigned work plan for awarded grant (percent)		100	100	NA			
Annual, semiannual and quarterly reporting							
Plant and Animal Disease, Pest Control, and Animal Care	10.025	Department of Agriculture	AHA18010	780.6	0.0	0.0	6, 8
To protect U.S. agriculture from economically injurious plant and of veterinary biologic, and ensure the humane treatment of animal		and pests, ensure the s	safety and potency				
Performance Measures		<u>2019</u>	2020	2021			
Achieve assigned work plan for awarded grant (percent)		100	100	NA			
Annual, semiannual and quarterly reporting							
Specialty Crop Block Grant Program - Farm Bill	10.170	Department of Agriculture	AHA18011	310.3	880.5	310.4	6
To solely enhance the competitiveness of specialty crops defined and nursery crops (including floriculture).	as fruits and veg	etables, dried fruit, tred	e nuts, horticulture	·,			
Performance Measures		<u>2019</u>	2020	2021			
Achieve assigned work plan for awarded grant (percent)		NA	100	100			
Annual, semiannual and quarterly reporting							

Agency: Department of Agriculture

Grant/Project and Description	CFDA	Grantor	AFIS ID	2019 Received	2020 Est. Rev.	2021 Est. Rev.	Footnote(s)
Plant and Animal Disease, Pest Control, and Animal Care	10.025	Department of Agriculture	AHA1801	3 133.4	0.0	0.0	6, 8
To protect U.S. agriculture from economically injurious plant and of veterinary biologic, and ensure the humane treatment of animals		and pests, ensure the s	safety and potenc	у			
Performance Measures		<u>2019</u>	<u>2020</u>	<u>2021</u>			
Achieve assigned work plan for awarded grant (percent)		100	100	NA			
Annual, semiannual and quarterly reporting							
Plant and Animal Disease, Pest Control, and Animal Care	10.025	Department of Agriculture	AHA1801	4 71.3	18.5	0.0	6, 8
To protect U.S. agriculture from economically injurious plant and of veterinary biologic, and ensure the humane treatment of animals		and pests, ensure the s	safety and potenc	у			
Performance Measures		<u>2019</u>	<u>2020</u>	<u>2021</u>			
Achieve assigned work plan for awarded grant (percent)		NA	100	NA			
Annual, semiannual and quarterly reporting							
Plant and Animal Disease, Pest Control, and Animal Care	10.025	Department of Agriculture	AHA1801	5 100.0	0.0	0.0	2, 6, 8
To protect U.S. agriculture from economically injurious plant and of veterinary biologic, and ensure the humane treatment of animals		and pests, ensure the s	safety and potence	у			
Performance Measures		<u>2019</u>	2020	<u>2021</u>			
Achieve assigned work plan for awarded grant (percent)		NA	100	NA			
Annual, semiannual and quarterly reporting							

**Agency:** Department of Agriculture

Grant/Project and Description	CFDA	Grantor	AFIS ID		019 ceived	2020 Est. Rev.	2021 Est. Rev.	Footnote(s
Plant and Animal Disease, Pest Control, and Animal Care	10.025	Department of Agriculture	AHA18016	Ď	100.0	0.0	0.0	2, 6, 8
To protect U.S. agriculture from economically injurious plant and a of veterinary biologic, and ensure the humane treatment of animals.		and pests, ensure the s	safety and potency	y				
Performance Measures		<u>2019</u>	2020	2021				
Achieve assigned work plan for awarded grant (percent)		NA	100	NA				
Annual, semiannual and quarterly reporting								
Organic Certification Cost Share Programs	10.171	Department of Agriculture	AHA18018	3	74.2	73.6	75.0	2, 6
The objective of this program is to provide financial assistance to c	ertified organic	c producers and handle	rs.					
Performance Measures		<u>2019</u>	<u>2020</u>	<u>2021</u>				
Achieve assigned work plan for awarded grant (percent)		100	100	100				
Annual, semiannual and quarterly reporting								
Cooperative Agreements with States for Intrastate Meat and Poultry Inspection	10.475	Department of Agriculture	AHA19001	-	444.0	173.7	587.6	2, 6
To supply Federal assistance to States desiring to operate a meat an consumer an adequate supply of safe, wholesome, and properly lab			r to assure the					
Performance Measures		2019	2020	2021				
Achieve assigned work plan for awarded grant (percent)		NA	100	100				
Annual, semiannual and quarterly reporting								

**Agency:** Department of Agriculture

				2019	2020	2021	
Grant/Project and Description	CFDA	Grantor	AFIS ID	Received	Est. Rev.	Est. Rev. Footnote	(s)
<b>Emergency Management Performance Grants</b>	97.042	Department of Homeland Security	AHA19002	114.8	45.6	0.0 6,8	_

The EMPG Program provides resources to assist state, local, tribal and territorial governments in preparing for all hazards, as authorized by the Robert T. Stafford Disaster Relief and Emergency Assistance Act, as amended (42 U.S.C. 5121 et seq.). Title VI of the Stafford Act authorizes FEMA to make grants for the purpose of providing a system of emergency preparedness for the protection of life and property in the United States from hazards and to vest responsibility for emergency preparedness jointly in the federal government and the states and their political subdivisions. The intent of the FY 2012 EMPG is to provide grant funding to assist state emergency management agencies in obtaining the resources required to support the National Preparedness Goal's (NPG's) associated mission areas and core capabilities. The federal government, through the EMPG Program, provides necessary direction, coordination, and guidance, and provides necessary assistance, as authorized in this title so that a comprehensive emergency preparedness system exists for all hazards.

The FY 2013 EMPG Program plays an important role in the implementation of the National Preparedness System (NPS) by supporting the building, sustainment, and delivery of core capabilities essential to achieving the National Preparedness Goal (NPG) of a secure and resilient Nation. Delivering core capabilities requires the combined effort of the whole community, rather than the exclusive effort of any single organization or level of government. The FY 2013 EMPG Program's allowable costs support efforts to build and sustain core capabilities across the Prevention, Protection, Mitigation, Response, and Recovery mission areas.

Examples of tangible outcomes from the EMPG Program include building and sustaining core capabilities through:

- •Building and sustaining core capabilities
- •Completion of the Threat and Hazard Identification and Risk Assessment (THIRA) process
- •Strengthening governance integration
- •Approved emergency plans
- •Development and maintenance of multi-year Training and Exercise Plans (TEPs)
- •Targeted training and verification of personnel capability
- •Whole community approach to security and emergency management.

**Agency:** Department of Agriculture

Grant/Project and Description	CFDA	Grantor	AFIS ID		019 eived	2020 Est. Rev.	2021 Est. Rev.	Footnote(s
<b>Emergency Management Performance Grants</b>	97.042	Department of Homeland Security	AHA1900	2	114.8	45.6	0.0	6, 8
Performance Measures		<u>2019</u>	2020	2021				
Achieve assigned work plan for awarded grant (percent)		NA	100	NA				
Annual, semiannual and quarterly reporting								
Plant and Animal Disease, Pest Control, and Animal Care	10.025	Department of Agriculture	AHA1900	)3	85.0	815.0	644.4	6
To protect U.S. agriculture from economically injurious plant and of veterinary biologic, and ensure the humane treatment of animals		s and pests, ensure the sa	afety and poten	су				
Performance Measures		<u>2019</u>	<u>2020</u>	<u>2021</u>				
Achieve assigned work plan for awarded grant (percent)		NA	100	100				
Annual, semiannual and quarterly reporting								
Plant and Animal Disease, Pest Control, and Animal Care	10.025	Department of Agriculture	AHA1900	14	37.6	360.1	349.3	6
Plant and Animal Disease, Pest Control, and Animal Care  To protect U.S. agriculture from economically injurious plant and of veterinary biologic, and ensure the humane treatment of animals.	animal disease	Agriculture			37.6	360.1	349.3	6
To protect U.S. agriculture from economically injurious plant and	animal disease	Agriculture			37.6	360.1	349.3	6
To protect U.S. agriculture from economically injurious plant and of veterinary biologic, and ensure the humane treatment of animals	animal disease	Agriculture sand pests, ensure the sa	afety and poten	су	37.6	360.1	349.3	6

Agency: Department of Agriculture

CFDA	Grantor	AFIS I			2020 Est. Rev.	2021 Est. Rev.	Footnote(s)
10.025	Department of Agriculture	AHA190	005	1.4	29.6	31.0	2, 6
	and pests, ensure the s	afety and pote	ency				
	<u>2019</u>	2020	<u>2021</u>				
	NA	100	100				
10.025	Department of Agriculture	AHA190	006	3.2	65.4	68.6	2, 6
	and pests, ensure the s	afety and pote	ency				
	2019	<u>2020</u>	<u>2021</u>				
	NA	100	100				
10.025	Department of Agriculture	AHA19	009	0.0	168.3	133.4	4, 6, 11
	and pests, ensure the s	afety and pote	ency				
	<u>2019</u>	2020	<u>2021</u>				
	NA	100	100				
	10.025 animal diseases is.  10.025 animal diseases is.  10.025	10.025 Department of Agriculture animal diseases and pests, ensure the sis.  2019 NA  10.025 Department of Agriculture animal diseases and pests, ensure the sis.  2019 NA  10.025 Department of Agriculture animal diseases and pests, ensure the sis.  2019 NA	10.025 Department of AHA196 Agriculture animal diseases and pests, ensure the safety and potests.  2019 2020 NA 100  10.025 Department of AHA196 Agriculture animal diseases and pests, ensure the safety and potests.  2019 2020 NA 100  10.025 Department of AHA196 Agriculture animal diseases and pests, ensure the safety and potests.  2019 Agriculture animal diseases and pests, ensure the safety and potests.	CFDAGrantorAFIS IDReconstruction10.025Department of AgricultureAHA19005animal diseases and pests, ensure the safety and potency s. $\frac{2019}{NA} \frac{2020}{100} \frac{2021}{100}$ 10.025Department of AgricultureAHA19006animal diseases and pests, ensure the safety and potency s. $\frac{2019}{NA} \frac{2020}{100} \frac{2021}{100}$ 10.025Department of AHA19009AgricultureAHA19009animal diseases and pests, ensure the safety and potency s.201920202021	10.025   Department of Agriculture   AHA19005   1.4	CFDA         Grantor         AFIS ID         Received         Est. Rev.           10.025         Department of Agriculture         AHA19005         1.4         29.6           animal diseases and pests, ensure the safety and potency is.         2019         2020         2021           NA         100         100         3.2         65.4           Agriculture         AHA19006         3.2         65.4           animal diseases and pests, ensure the safety and potency is.         2019         2020         2021           NA         100         100         168.3           Agriculture         AHA19009         0.0         168.3           animal diseases and pests, ensure the safety and potency is.         2019         2020         2021	CFDA         Grantor         AFIS ID         Received         Est. Rev.         Est. Rev.           10.025         Department of Agriculture         AHA19005         1.4         29.6         31.0           animal diseases and pests, ensure the safety and potency s.         2019         2020         2021           NA         100         100         3.2         65.4         68.6           Agriculture         AHA19006         3.2         65.4         68.6           animal diseases and pests, ensure the safety and potency s.         2019         2020         2021           NA         100         100         168.3         133.4           animal diseases and pests, ensure the safety and potency s.         2019         2020         2021           animal diseases and pests, ensure the safety and potency s.         2019         2020         2021

**Agency:** Department of Agriculture

			20	19	2020	2021	
CFDA	Grantor	AFIS I	D Rece	eived	Est. Rev.	Est. Rev.	Footnote(s
10.025	Department of Agriculture	AHA190	011	0.0	100.0	100.0	2, 3, 6
	and pests, ensure the s	safety and pote	ncy				
	<u>2019</u>	<u>2020</u>	<u>2021</u>				
	NA	NA	100				
10.170	Department of Agriculture	AHA190	012	0.0	403.7	834.6	3, 6
as fruits and veg	etables, dried fruit, tred	e nuts, horticul	ture,				
	<u>2019</u>	<u>2020</u>	<u>2021</u>				
	NA	NA	100				
10.025	Department of Agriculture	AHA190	013	0.0	75.0	75.0	3, 6
	and pests, ensure the s	safety and pote	ncy				
	<u>2019</u>	<u>2020</u>	<u>2021</u>				
	NA	NA	100				
]	10.025 If animal diseases ls.  10.170 as fruits and veg	10.025 Department of Agriculture d animal diseases and pests, ensure the sels.  2019 NA  10.170 Department of Agriculture as fruits and vegetables, dried fruit, tree  2019 NA  10.025 Department of Agriculture d animal diseases and pests, ensure the sels.  2019	10.025 Department of AHA196 Agriculture d animal diseases and pests, ensure the safety and pote lls.  2019 2020 NA NA  10.170 Department of AHA196 Agriculture as fruits and vegetables, dried fruit, tree nuts, horticul  2019 2020 NA NA  10.025 Department of AHA196 Agriculture d animal diseases and pests, ensure the safety and pote lls.  2019 2020	10.025 Department of AHA19011 Agriculture  d animal diseases and pests, ensure the safety and potency lis.  2019 2020 2021 NA NA NA 100  10.170 Department of AHA19012 Agriculture as fruits and vegetables, dried fruit, tree nuts, horticulture,  2019 2020 2021 NA NA NA 100  10.025 Department of AHA19013 Agriculture d animal diseases and pests, ensure the safety and potency lis.  2019 2020 2021 Animal diseases and pests, ensure the safety and potency lis.	10.025 Department of AHA19011 0.0 Agriculture  I animal diseases and pests, ensure the safety and potency ls.  2019 2020 2021 NA NA 100  10.170 Department of AHA19012 0.0 Agriculture as fruits and vegetables, dried fruit, tree nuts, horticulture,  2019 2020 2021 NA NA 100  10.025 Department of AHA19013 0.0 Agriculture I animal diseases and pests, ensure the safety and potency ls.  2019 2020 2021	CFDA     Grantor     AFIS ID     Received     Est. Rev.       10.025     Department of Agriculture     AHA19011     0.0     100.0       1 animal diseases and pests, ensure the safety and potency ls. $         \frac{2019}{NA}  \frac{2020}{NA}  \frac{2021}{100}         $ NA     0.0     403.7       10.170     Department of Agriculture     AHA19012     0.0     403.7       as fruits and vegetables, dried fruit, tree nuts, horticulture, $         \frac{2019}{NA}  \frac{2020}{NA}  \frac{2021}{100}         $ NA     0.0     75.0       10.025     Department of Agriculture     AHA19013     0.0     75.0       d animal diseases and pests, ensure the safety and potency ls. $         \frac{2019}{2020}  \frac{2020}{2021}         $	CFDA   Grantor   AFIS ID   Received   Est. Rev.   Est. Rev.

**Agency:** Department of Agriculture

				2019	2020	2021
Grant/Project and Description	CFDA	Grantor	AFIS ID	Received	Est. Rev.	Est. Rev. Footnote(s)
Plant and Animal Disease, Pest Control, and Animal Care	10.025	Department of Agriculture	AHA19014	0.0	50.0	50.0 2, 3, 6

To protect U.S. agriculture from economically injurious plant and animal diseases and pests, ensure the safety and potency of veterinary biologic, and ensure the humane treatment of animals.

Performance Measures	<u>2019</u>	<u>2020</u>	<u>2021</u>
Achieve assigned work plan for awarded grant (percent)	NA	NA	100
Annual, semiannual and quarterly reporting			

**Agency:** Department of Agriculture

				2019	2020	2021
Grant/Project and Description	CFDA	Grantor	AFIS ID	Received	Est. Rev.	Est. Rev. Footnote(s)
<b>Emergency Management Performance Grants</b>	97.042	Department of Homeland Security	AHA20001	0.0	160.2	160.2 3,6

The EMPG Program provides resources to assist state, local, tribal and territorial governments in preparing for all hazards, as authorized by the Robert T. Stafford Disaster Relief and Emergency Assistance Act, as amended (42 U.S.C. 5121 et seq.). Title VI of the Stafford Act authorizes FEMA to make grants for the purpose of providing a system of emergency preparedness for the protection of life and property in the United States from hazards and to vest responsibility for emergency preparedness jointly in the federal government and the states and their political subdivisions. The intent of the FY 2012 EMPG is to provide grant funding to assist state emergency management agencies in obtaining the resources required to support the National Preparedness Goal's (NPG's) associated mission areas and core capabilities. The federal government, through the EMPG Program, provides necessary direction, coordination, and guidance, and provides necessary assistance, as authorized in this title so that a comprehensive emergency preparedness system exists for all hazards.

The FY 2013 EMPG Program plays an important role in the implementation of the National Preparedness System (NPS) by supporting the building, sustainment, and delivery of core capabilities essential to achieving the National Preparedness Goal (NPG) of a secure and resilient Nation. Delivering core capabilities requires the combined effort of the whole community, rather than the exclusive effort of any single organization or level of government. The FY 2013 EMPG Program's allowable costs support efforts to build and sustain core capabilities across the Prevention, Protection, Mitigation, Response, and Recovery mission areas.

Examples of tangible outcomes from the EMPG Program include building and sustaining core capabilities through:

- •Building and sustaining core capabilities
- •Completion of the Threat and Hazard Identification and Risk Assessment (THIRA) process
- •Strengthening governance integration
- •Approved emergency plans
- •Development and maintenance of multi-year Training and Exercise Plans (TEPs)
- •Targeted training and verification of personnel capability
- •Whole community approach to security and emergency management.

Agency: Department of Agriculture

Grant/Project and Description	CFDA	Grantor	AFIS ID	2019 Received	2020 Est. Rev.	Est. Rev. Footnote(s)
<b>Emergency Management Performance Grants</b>	97.042	Department of Homeland Security	AHA20001	0.0	160.2	160.2 3,6
Performance Measures		<u>2019</u>	<u>2020</u>	<u>2021</u>		
Achieve assigned work plan for awarded grant (percent)		NA	NA	100		
Annual, semiannual and quarterly reporting						
Plant and Animal Disease, Pest Control, and Animal Care	10.025	Department of Agriculture	CRA19001	822.9	272.8	272.8 6

To protect U.S. agriculture from economically injurious plant and animal diseases and pests, ensure the safety and potency of veterinary biologic, and ensure the humane treatment of animals.

Performance Measures	<u>2019</u>	<u>2020</u>	<u>2021</u>
----------------------	-------------	-------------	-------------

Funds development of new technology in control and eradication of pink bollworm

To compare low cost, non-aircraft means of release of mass-reared pink bollworms, to assemble and distribute scientific documents pertaining to pink bollworm and to investigate methods to detect levels of dye in captured moths in order to determine wild  $\boldsymbol{v}$ 

Agency: Department of Agriculture

Grant/Project and Description	CFDA Grantor	AFIS ID	2019 Received	2020 Est. Rev.	2021 Est. Rev. Footnote(s)
	Total (Available/Received)	_	6,604.6	5,338.8	5,087.5
	2019 Uses of Funds				
	FTE		42.1	•	
	Personal Services		2,119.3		
	Employee-Related Expenditures		819.7		
	All Other Operating Expenditures		3,558.2		
	Subtotal		6,497.2		
	Land Acquisition and Capital Projects		0.0		
	Pass-Through Funds		0.0		
	<b>Total Uses of Funds</b>		<b>6,497.2</b> 16		

Agency: Arizona Health Care Cost Containment System

				2019	2020	2021
Grant/Project and Description	CFDA	Grantor	AFIS ID	Received	Est. Rev.	Est. Rev. Footnote(s)
ACA - State Innovation Models: Funding for Model Design and Model Testing Assistance	93.624	Department of Health and Human Services	1G1CMS33138 5-01-02	0.0	0.0	0.0 2, 6, 15

The Center for Medicare and Medicaid Innovation (Innovation Center) announces the second round of funding for the State Innovation Models (SIM) program. SIM is based on the premise that state innovation with broad stakeholder input and engagement, including multi-payer models, will accelerate delivery system transformation to provide better care at lower costs. SIM is focused on public and private sector collaboration to transform the state's delivery system. SIM provides financial and technical support to states to test the ability of state governments to use their regulatory and policy levers to accelerate health transformation. In Round 1, CMS partnered with 6 Model Test states to implement state-wide health transformation strategies and 19 Model Design states to develop and refine State Healthcare Innovation Plans to guide future implementation efforts.

Drawing on lessons from the funding opportunity released in Round 1, State Innovation Models: Funding for Model Design and Testing Assistance (CMS-1G1-12-001) (Round 1 FOA), Round 2 of SIM specifies additional parameters that CMS believes correlate with successful state-wide health transformation. These parameters are described in this Funding Announcement in the form of requirements for Round 2 applications. CMS will fund up to 12 Model Test states with approximately \$20-100 million grants per state, with funding based in part on the size of the state population and the scope of the transformation proposal. Additionally, CMS will provide up to \$3 million per state for up to 15 Model Design cooperative agreements to design new State Health System Innovation Plans or enhance existing plans developed in Round 1. All Round 1 Model Design states must apply for Round 2 of SIM. The Round 1 FOA indicated that states receiving Round 1 Model Design awards must submit a Model Testing proposal for the Round 2 FOA. CMS is amending that requirement to submit a testing proposal in Round 2, so that a Model Design state may either apply for a Model Test award or may apply for a second Model Design award in order to enhance their State Health System Innovation Plan for future testing.

Performance Measures	<u>2019</u>	<u>2020</u>	<u>2021</u>
----------------------	-------------	-------------	-------------

Submit a State Innovation Plan by the conclusion of this grant.

The State of Arizona will have completed and submitted a State Innovation Plan at the conclusion of this Grant.

Agency: Arizona Health Care Cost Containment System

				2019	2020	2021	
Grant/Project and Description	CFDA	Grantor	AFIS ID	Received	Est. Rev.	Est. Rev.	Footnote(s)
Affordable Care Act: Testing Experience and Functional Assessment Tools	93.627	Department of Health and Human Services	1H1CMS33130 5-01-00	679.1	0.0	0.0	2, 6, 8, 15
To support State Medicaid agencies in testing, collecting, and report Measures for Adults Enrolled in Medicaid to CMS. Additionally, that this these data for improving the quality of care for adults covered by	ne grant fund						
Performance Measures		<u>2019</u>	<u>2020</u> <u>2</u>	021			
Experience of Care Survey for Members Receiving HCBS							
Due to the grant being in the early planning stages a definitive per established. The Experience of Care Survey will be conducted an determined at that time.							
Developmental Disabilities Basic Support and Advocacy Grant	s 93.630	Department of Health and Human Services	93.630	0.0	0.0	0.0	2, 6, 15

Developmental Disabilities Basic Support and Advocacy Grants: To enable individuals with developmental disabilities to become independent, productive, integrated and included into their communities. Funding under these programs is to assist States in the development of a plan for a comprehensive and coordinated system of services and other activities to enhance the lives of individuals with developmental disabilities and their families to their maximum potential, and to support a system which protects the legal and human rights of individuals with developmental disabilities.

Performance Measures	2019	2020	<u>2021</u>
The number of individuals with developmental and other disabilities employed			
It is the hope of WIIN and UAZ to help as many as 625 individuals with disabilities temployment. WIIN ends September 30, 2015.	o secure		

**Agency:** Arizona Health Care Cost Containment System

				2019	2020	2021
Grant/Project and Description	CFDA	Grantor	AFIS ID	Received	Est. Rev.	Est. Rev. Footnote(s)
ARRA - State Grants to Promote Health Information Technology	93.719	Department of Health and Human Services	93.719	18,205.4	7,000.0	0.0 6, 15

Promote the electronic movement and use of health information among organizations using nationally recognized interoperability standards. Enable providers to qualify for Medicare and Medicaid financial incentives, authorized by ARRA, by providing health information exchange that meets meaningful use requirements. Improve health care quality and efficiency. A subset of grantees received additional funding to focus on breakthrough innovations for health information exchange that can be leveraged widely to support nationwide health information exchange and interoperability.

Performance Measures	2019	2020	2021

Electronic Health Record Adoption

Number of Eligible Professional's and Eligible Hospitals in Arizona expected to apply and qualify for the Electronic Health Record Program. Numbers are based on payments received.

Agency: Arizona Health Care Cost Containment System

				2019	2020	2021	
Grant/Project and Description	CFDA	Grantor	AFIS ID	Received	Est. Rev.	Est. Rev.	Footnote(s)
Centers for Medicare and Medicaid Services (CMS) Research,	93.779	Department of Health	93.779	3,036,685.4	3,036,685.4	3,036,685.4	2, 6, 15
Demonstrations and Evaluations		and Human Services					

The Centers for Medicare & Medicaid Services (CMS) conducts research, demonstrations, and evaluations in support of CMS' key role as a beneficiary-centered purchaser of high-quality health care at a reasonable cost. These grants are awarded are in the form of research grants and cooperative agreements; Hispanic health services grants; historically black colleges and university grants. For fiscal years 2010 and 2011, CMS research, demonstrations and evaluations will focus on expanding agency efforts to improve the efficiency of payment, delivery, access and quality of our health care programs that serve millions of beneficiaries.

Performance Measures	<u>2019</u>	<u>2020</u>	<u>2021</u>		
Percent of well child visits in the first 15 months of life (EPSDT)					
Based on Healthcare Effectiveness Data and Information Set (HEDIS) measures.					
Performance Measures	<u>2019</u>	<u>2020</u>	<u>2021</u>		
Administrative invoices paid within 30 days					
Measure of the percentage of administrative invoices which are paid within 30 days					
Performance Measures	<u>2019</u>	<u>2020</u>	<u>2021</u>		
Percentage of members utilizing Home and Community Based Services (HCBS)					
In order to prevent premature institutionalization, AHCCCS encourages clients to utilize HCBS services as a cost effective alternative to nursing facilities.					

Agency: Arizona Health Care Cost Containment System

				2019	2020	2021
Grant/Project and Description	CFDA	Grantor	AFIS ID	Received	Est. Rev.	Est. Rev. Footnote(s)
Medical Assistance Program	93.778	Department of Health and Human Services	937219	0.0	0.0	0.0 2, 6, 15

To provide financial assistance to States for payments of medical assistance on behalf of cash assistance recipients, children, pregnant women, and the aged who meet income and resource requirements, and other categorically-eligible groups. In certain States that elect to provide such coverage, medically-needy persons, who, except for income and resources, would be eligible for cash assistance, may be eligible for medical assistance payments under this program. Financial assistance is provided to States to pay for Medicare premiums, copayments and deductibles of qualified Medicare beneficiaries meeting certain income requirements. More limited financial assistance is available for certain Medicare beneficiaries with higher incomes.

Performance Measures	<u>2019</u>	2020	<u>2021</u>
Overall percentage of providers who report into the ASIIS registry timely			
This is no longer a performance improvement project of AHCCCS.			

### Centers for Medicare and Medicaid Services (CMS) Research, 93.779 Demonstrations and Evaluations Department of Health 937794 And Human Services 937794 77,020.9 104,650.2 91,903.0 119

The Centers for Medicare & Medicaid Services (CMS) conducts research, demonstrations, and evaluations in support of CMS' key role as a beneficiary-centered purchaser of high-quality health care at a reasonable cost. These grants are awarded are in the form of research grants and cooperative agreements; Hispanic health services grants; historically black colleges and university grants. For fiscal years 2010 and 2011, CMS research, demonstrations and evaluations will focus on expanding agency efforts to improve the efficiency of payment, delivery, access and quality of our health care programs that serve millions of beneficiaries.

Performance Measures	<u>2019</u>	<u>2020</u>	<u>2021</u>		
Percent of AHCCCS children's access to primary care provider					
Due to the small KidsCare population size, this performance measure is no longer being generated.					

Agency: Arizona Health Care Cost Containment System

Grant/Project and Description	CFDA	Grantor	AFIS ID	2019 Received	2020 Est. Rev.	2021 Est. Rev.	Footnote(s)
Centers for Medicare and Medicaid Services (CMS) Research, Demonstrations and Evaluations	93.779	Department of Health and Human Services	937807	4,993,503.4	5,154,278.9	5,777,394.7	6, 15
The Centers for Medicare & Medicaid Services (CMS) conducts rese CMS' key role as a beneficiary-centered purchaser of high-quality her are in the form of research grants and cooperative agreements; Hispar and university grants. For fiscal years 2010 and 2011, CMS research, expanding agency efforts to improve the efficiency of payment, delive serve millions of beneficiaries.	alth care at nic health s demonstra	a reasonable cost. These g ervices grants; historically tions and evaluations will t	rants are awarde black colleges focus on				
Performance Measures		<u>2019</u>	<u>2020</u>	<u>2021</u>			
Percent of people under age 65 that are uninsured							
One goal of Proposition 204 is to reduce the number of uninsured ci Census Current Population Survey, 2014 Social and Economic Supp		rizonaBased on US					
<b>Block Grants for Prevention and Treatment of Substance Abuse</b>	93.959	Department of Health and Human Services	HC20510	39,989.0	40,432.9	40,421.8	2, 6, 15
To provide financial assistance to States and Territories to support pr prevention, treatment and rehabilitation activities directed to the disea			mentation of				
Performance Measures		<u>2019</u>	2020	<u>2021</u>			
Under Development							

Agency: Arizona Health Care Cost Containment System

Grant/Project and Description	CFDA	Grantor	AFIS ID	2019 Received	2020 Est. Rev.	2021 Est. Rev.	Footnote(s)
<b>Block Grants for Community Mental Health Services</b>	93.958	Department of Health and Human Services	HC20520	17,377.1	18,373.1	18,491.0	2, 6, 15
To provide financial assistance to States and Territories to enable comprehensive community mental health services to adults with a emotional disturbance; monitor the progress in implementing a coprovide technical assistance to States and the Mental Health Plan implementing a comprehensive community based mental health s	a serious menta omprehensive c ning Council th	al illness and to children wi community based mental he	th a serious ealth system;				
Performance Measures		<u>2019</u>	2020	2021			
Under Development							
Projects for Assistance in Transition from Homelessness	93.150	Department of Health	HC20530	1,275.5	1,349.4	1,349.4	6, 15
(PATH)		and Human Services		,	,	,	

To provide financial assistance to States to support services for individuals who are suffering from serious mental illness or serious mental illness and substance abuse; and are homeless or at imminent risk of becoming homeless. Programs and activities include: (1) Outreach services; (2) screening and diagnostic treatment services; (3) habilitation and rehabilitation services; (4) community mental health services; (5) alcohol or drug treatment services; (6) staff training; (7) case management services; (8) supportive and supervisory services in residential settings; (9) referrals for primary health services, job training, educational services, and relevant housing services; and (10) prescribed set of housing services.

Performance Measures	<u>2019</u>	<u>2020</u>	<u>2021</u>
Under development			

Agency: Arizona Health Care Cost Containment System

				2019	2020	2021
Grant/Project and Description	CFDA	Grantor	AFIS ID	Received	Est. Rev.	Est. Rev. Footnote(s)
Substance Abuse and Mental Health Services_Projects of Regional and National Significance	93.243	Department of Health and Human Services	HC20540	35.2	0.0	0.0 2, 6, 8, 15

Substance Abuse and Mental Health Service Administration (SAMHSA) was reauthorized by the Children's Health Action of 2000, Public law 106-310. Under this reauthorization, SAMHSA was given the authority to address priority substance abuse treatment, prevention and mental health needs of regional and national significance through assistance (grants and cooperative agreements) to States, political subdivisions of States, Indian tribes and tribal organizations, and other public or nonprofit private entities. Under these sections, CSAT, CMHS and CSAP seek to expand the availability of effective substance abuse treatment and recovery services available to Americans to improve the lives of those affected by alcohol and drug additions, and to reduce the impact of alcohol and drug abuse on individuals, families, communities and societies and to address priority mental health needs of regional and national significance and assist children in dealing with violence and traumatic events through by funding grant and cooperative agreement projects. Grants and cooperative agreements may be for (1) knowledge and development and application projects for treatment and rehabilitation and the conduct or support of evaluations of such projects; (2) training and technical assistance; (3) targeted capacity response programs (4) systems change grants including statewide family network grants and client-oriented and consumer run self-help activities and (5) programs to foster health and development of children; (6) coordination and integration of primary care services into publicly-funded community mental health centers and other community-based behavioral health settings funded under Affordable Care Act (ACA).

Performance Measures	<u>2019</u>	<u>2020</u>	<u>2021</u>
Grant Closed as of 8/31/2018			

Agency: Arizona Health Care Cost Containment System

				2019	2020	2021
Grant/Project and Description	CFDA	Grantor	AFIS ID	Received	Est. Rev.	Est. Rev. Footnote(s)
Substance Abuse and Mental Health Services_Projects of Regional and National Significance	93.243	Department of Health and Human Services	HC20550	1,461.5	0.0	0.0 6, 8, 15

Substance Abuse and Mental Health Service Administration (SAMHSA) was reauthorized by the Children's Health Action of 2000, Public law 106-310. Under this reauthorization, SAMHSA was given the authority to address priority substance abuse treatment, prevention and mental health needs of regional and national significance through assistance (grants and cooperative agreements) to States, political subdivisions of States, Indian tribes and tribal organizations, and other public or nonprofit private entities. Under these sections, CSAT, CMHS and CSAP seek to expand the availability of effective substance abuse treatment and recovery services available to Americans to improve the lives of those affected by alcohol and drug additions, and to reduce the impact of alcohol and drug abuse on individuals, families, communities and societies and to address priority mental health needs of regional and national significance and assist children in dealing with violence and traumatic events through by funding grant and cooperative agreement projects. Grants and cooperative agreements may be for (1) knowledge and development and application projects for treatment and rehabilitation and the conduct or support of evaluations of such projects; (2) training and technical assistance; (3) targeted capacity response programs (4) systems change grants including statewide family network grants and client-oriented and consumer run self-help activities and (5) programs to foster health and development of children; (6) coordination and integration of primary care services into publicly-funded community mental health centers and other community-based behavioral health settings funded under Affordable Care Act (ACA).

Performance Measures	<u>2019</u>	2020	<u>2021</u>
Grant Closed 3/29/2019			

Agency: Arizona Health Care Cost Containment System

				2019	2020	2021
Grant/Project and Description	CFDA	Grantor	AFIS ID	Received	Est. Rev.	Est. Rev. Footnote(s)
Substance Abuse and Mental Health Services_Projects of Regional and National Significance	93.243	Department of Health and Human Services	HC20580	927.1	899.9	0.0 6, 15

Substance Abuse and Mental Health Service Administration (SAMHSA) was reauthorized by the Children's Health Action of 2000, Public law 106-310. Under this reauthorization, SAMHSA was given the authority to address priority substance abuse treatment, prevention and mental health needs of regional and national significance through assistance (grants and cooperative agreements) to States, political subdivisions of States, Indian tribes and tribal organizations, and other public or nonprofit private entities. Under these sections, CSAT, CMHS and CSAP seek to expand the availability of effective substance abuse treatment and recovery services available to Americans to improve the lives of those affected by alcohol and drug additions, and to reduce the impact of alcohol and drug abuse on individuals, families, communities and societies and to address priority mental health needs of regional and national significance and assist children in dealing with violence and traumatic events through by funding grant and cooperative agreement projects. Grants and cooperative agreements may be for (1) knowledge and development and application projects for treatment and rehabilitation and the conduct or support of evaluations of such projects; (2) training and technical assistance; (3) targeted capacity response programs (4) systems change grants including statewide family network grants and client-oriented and consumer run self-help activities and (5) programs to foster health and development of children; (6) coordination and integration of primary care services into publicly-funded community mental health centers and other community-based behavioral health settings funded under Affordable Care Act (ACA).

Performance Measures	<u>2019</u>	<u>2020</u>	<u>2021</u>
Grant Specific Measure	80	80	80
Targeted Goals: 1. Improve access to comprehensive MAT services for 80 unduplical participating in drug courts, probation, parole, and/or who are within 4 months of release detention facilities in Maricopa and Pima Counties. 2			

Agency: Arizona Health Care Cost Containment System

Grant/Project and Description	CFDA Grantor	AFIS ID	2019 Received	2020 Est. Rev.	2021 Est. Rev. Footnote(s)		
	Total (Available/Received)		10,926,634.2	10,997,749.3	12,134,998.0		
	2019 Uses of Funds	2019 Uses of Funds					
	FTE		1,142.4	_			
	Personal Services		34,246.4				
	Employee-Related Expenditures		14,206.3				
	All Other Operating Expenditures		9,692,756.9				
	Subtotal	_	9,741,209.6				
	Land Acquisition and Capital Projects		0.0				
	Pass-Through Funds		1,309,867.7				
	<b>Total Uses of Funds</b>	_	11,051,077.3	6			

**Agency:** Commission on the Arts

				2019	2020	2021
Grant/Project and Description	CFDA	Grantor	AFIS ID	Received	Est. Rev.	Est. Rev. Footnote(s)
Promotion of the Arts_Partnership Agreements	45.025	National Endowment for the Arts	110110	0.0	0.0	0.0 2,6

To develop and maintain partnerships with the state and jurisdictional arts agencies (SAAs) and their regional arts organizations (RAOs) to advance the mission of the National Endowment for the Arts.

Performance Measures 2019 2020 2021

Grant Dollars Awarded to Eligible Non-Profits

The ACA has developed a criteria for eligible organizations and provided an on-line application process. Those applications have been received and will be reviewed and the successful applicants will be

referred to a panel process. At the conclusion of the

**Agency:** Commission on the Arts

				2019	2020	2021	
Grant/Project and Description	CFDA	Grantor	AFIS ID	Received	Est. Rev.	Est. Rev. Footnote	<b>(s)</b>
Promotion of the Arts_Partnership Agreements	45.025	National Endowment for the Arts	HUA16001	0.0	0.0	0.0 2, 6	

To develop and maintain partnerships with the state and jurisdictional arts agencies (SAAs) and their regional arts organizations (RAOs) to advance the mission of the National Endowment for the Arts.

<u>Performance Measures</u> 2019 2020 2021

Poetry Out Loud State & National Competition

Use of grant monies to fund Poetry Out Loud in Arizona schools, includes salaries for HUA staff dedicated to POL, printing and other production costs, contest venues and travel.

Arts Education Workshops and Grants-School and Community

Grants to Arizona schools to assist in providing special arts programs for students and communities (i.e. Artist in Residence, special concert performances, special community arts programs). Provides monies for HUA staff to present workshops for teaching

Grants for Arizona community 501c3 arts organizations and arts festivals

Provides grant monies for Arizona arts organizations (music, dance, theatre, museums). Provides monies for HUA staff to present workshops for organization stabilization, and monies for grants panels expenses (honoraria, venue, etc.).

Grants for individual Arizona artists

Provides grant monies for individual Arizona artists (i.e. professional development workshops, special art projects created for Arizona communities). Provides monies for HUA staff salaries and expenses incurred during the grant award selection process.

Administrative support for the Arizona state arts agency

Provides support for staff salaries and costs of all facets of agency operations.

**Agency:** Commission on the Arts

				2019	2020	2021	
Grant/Project and Description	CFDA	Grantor	AFIS ID	Received	Est. Rev.	Est. Rev.	Footnote(s)
Promotion of the Arts_Partnership Agreements	45.025	National Endowment for the Arts	HUA16002	0.0	0.0	0.0	2, 6

To develop and maintain partnerships with the state and jurisdictional arts agencies (SAAs) and their regional arts organizations (RAOs) to advance the mission of the National Endowment for the Arts.

**Agency:** Commission on the Arts

Grant/Project and Description	CFDA	Grantor	AFIS ID	2019 Received	2020 Est. Rev.	2021 Est. Rev. Footnote(s)
Promotion of the Arts_Partnership Agreements	45.025	National Endowment for the Arts	HUA16002	0.0	0.0	0.0 2, 6
Performance Measures		2019	2020	2021		

Poetry Out Loud State & National Competition

Use of grant monies to fund Poetry Out Loud in Arizona schools, includes salaries for HUA staff dedicated to POL, printing and other production costs, contest venues and travel.

Support of Arts Education Program & Grants

Provides Arizona schools and communities with special arts programs for students and community members (i.e. Artist in Residence, special concert performances, special community arts programs). Makes monies available for workshops for teaching artists. Co

Support for General and Underserved Communities Programming & Grants

Provides support for artistic community investment by Arizona arts organizations (music, dance, theatre, museums). Makes monies available for HUA staff to present workshops for organization stabilization and program enhancement. Covers costs of grants, HU

Support for General Partnership Activities-includes Administrative costs and salaries

Provides support for staff salaries and costs of all facets of agency operations.

Arizona Creativity Connects Roundtable Discussion Groups (non-matching funds)

Provides support for HUA to host roundtable discussions around the state for the NEA's Creativity Connects program. This leadership initiative, geared towards local civic and arts community leaders, shows how the arts contribute to the local and nation cr

**Agency:** Commission on the Arts

Grant/Project and Description	CFDA	Grantor	AFIS ID	2019 Received	2020 Est. Rev.	2021 Est. Rev. Footnote(s)
Promotion of the Arts_Partnership Agreements	45.025	National Endowment for the Arts	HUA17001	0.0	0.0	0.0 2,6

To develop and maintain partnerships with the state and jurisdictional arts agencies (SAAs) and their regional arts organizations (RAOs) to advance the mission of the National Endowment for the Arts.

Performance Measures	<u>2019</u>	<u>2020</u>	<u>2021</u>
Arts Education for Arizona Schools and Communities	66.500		65.900
This component of our federal grant is measured by the following criteria:1) Various Ar programs the Commission delivers to the field: how many events are provided, how may event, geographic diversity per event, feedback from		ा	
Poetry Out Loud Events and Competition	17.500		17.500
The Poetry Out Loud component of our federal grant is measured in several ways:1) Quantitative: how many Arizona schools p			
Arts Programming and Education for Underserved and General Arizona Communities	150.500		153.00
This component of our federal grant is measured in the following ways:1) The number of and awards granted in the fiscal year.2) How the funds used by each organization. We in grantees to use the funds to serve underserved and g			
Overall State Arts ProgramIncludes Administrative Costs and Salaries	589.100		594.400
Performance of this federal grant component is measured in these ways:1) Evaluating the questions: a) have the other grant components been accomplished and, b) have the over grant applications remained consistent or grown.2) Appropriate			

**Agency:** Commission on the Arts

				2019	2020	2021
Grant/Project and Description	CFDA	Grantor	AFIS ID	Received	Est. Rev.	Est. Rev. Footnote(s)
Promotion of the Arts_Partnership Agreements	45.025	National Endowment for the Arts	HUA19001	830.8	841.4	841.4 6

To develop and maintain partnerships with the state and jurisdictional arts agencies (SAAs) and their regional arts organizations (RAOs) to advance the mission of the National Endowment for the Arts.

Performance Measures	<u>2019</u>	<u>2020</u>	<u>2021</u>
Arts Education for Arizona Schools and Communities	66.5	65.9	
This component of our federal grant is measured by the following criteria:1) Various As programs the Commission delivers to the field: how many events are provided, how many event, geographic diversity per event, feedback from		r	
Poetry Out Loud Events and Competition	17.5	17.5	
The Poetry Out Loud component of our federal grant is measured in several ways:1) Quantitative: how many Arizona schools p			
Arts Programming and Education for Underserved and General Arizona Communities	150.5	153.	
This component of our federal grant is measured in the following ways:1) The number and awards granted in the fiscal year.2) How the funds used by each organization. We is grantees to use the funds to serve underserved and g			
Overall State Arts ProgramIncludes Administrative Costs and PS/ERE Expenses	587.1	594.4	
Performance of this federal grant component is measured in these ways:1) Evaluating to questions: a) have the other grant components been accomplished and, b) have the overgrant applications remained consistent or grown.2) Appropriate			

**Agency:** Commission on the Arts

Grant/Project and Description	CFDA Grantor	AFIS ID	2019 Received	2020 Est. Rev.	2021 Est. Rev. Footnote(s)
	Total (Available/Received)	_	830.8	841.4	841.4
	2019 Uses of Funds				
	FTE		11.0	-	
	Personal Services		451.2		
	Employee-Related Expenditures		198.6		
	All Other Operating Expenditures		181.0		
	Subtotal		830.8		
	Land Acquisition and Capital Projects		0.0		
	Pass-Through Funds		0.0		
	<b>Total Uses of Funds</b>		830.8		

Agency: Attorney General - Department of Law

Grant/Project and Description	CFDA	Grantor	AFIS ID	2019 Received	2020 Est. Rev.	2021 Est. Rev.	Footnote(s)
Edward Byrne Memorial Justice Assistance Grant Program	16.738	Department of Justice	FAB3004	8 498.	7 668.2	637.4	1, 6
JAG funds support all components of the criminal justice system from prevention and domestic violence programs, courts, corrections, treas funded projects may address crime through the provision of services improving the effectiveness and efficiency of criminal justice systems.	tment, and j directly to	justice information sharing individuals and/or commu	initiatives. JA				
Performance Measures		<u>2019</u>	2020	<u>2021</u>			
To deprive Arizona drug/money laundering criminals of their profi	ts.	2,472	2,754	2,300			
This is measured by the number of cases "incidents" reported in his criminal enterprises have been interrupted. These numbers are calculated Legal Files by the number of discrete defendants identifi	- 1	•					
Edward Byrne Memorial Justice Assistance Grant Program	16.738	Department of Justice	FAB3004	9 71.	8 71.9	71.9	2, 6
JAG funds support all components of the criminal justice system from							

JAG funds support all components of the criminal justice system from multijurisdictional drug and gang task forces to crime prevention and domestic violence programs, courts, corrections, treatment, and justice information sharing initiatives. JAG funded projects may address crime through the provision of services directly to individuals and/or communities and by improving the effectiveness and efficiency of criminal justice systems, processes, and procedures.

Performance Measures	<u>2019</u>	<u>2020</u>	<u>2021</u>
To deprive Arizona drug/money laundering criminals of their profits.	2,472	2,754	2,300
This is measured by the number of cases "incidents" reported in high impact areas for we criminal enterprises have been interrupted. These numbers are calculated from reports Legal Files by the number of discrete defendants identifi	•		

Agency: Attorney General - Department of Law

Grant/Project and Description	CFDA	Grantor	AFIS ID	2019 Received	2020 Est. Rev.	2021 Est. Rev.	Footnote(s)
Crime Victim Assistance	16.575	Department of Justice	FAB30056	790.1	585.9	518.3	1, 6
Enacted in 1984, the Victims of Crime Act (VOCA) is the central so victim of crime. VOCA is administered at the federal level through the Crime which annually awards a grant to each state, the District of Colassistance services for victims and survivors of domestic violence, so other crimes. Each state has a designated VOCA assistance agency to subgrant to organizations that provide direct services to victims of creach state is given great discretion in awarding specific subgrants.	he U.S. Depolumbia and exual assaul o administer	partment of Justice, Office for U.S. Territories to support t, child abuse, drunk driving tr VOCA grants. Those state	or Victims of victim g, homicide, and agencies in turn.				

Performance Measures	<u>2019</u>	<u>2020</u>	<u>2021</u>		
To assist victims of crime to understand and participate in the criminal justice system.	8,458	10,127	10,000		
This is measured by the number of victims served in cases being prosecuted by the Attorney General's Office, as well as victims in the appellate cases being argued by the Attorney General's Office.					

#### Crime Victim Assistance 16.575 Department of Justice FAB31016 116.8 108.1 93.1 1,6

Enacted in 1984, the Victims of Crime Act (VOCA) is the central source of federal financial support for direct services to victim of crime. VOCA is administered at the federal level through the U.S. Department of Justice, Office for Victims of Crime which annually awards a grant to each state, the District of Columbia and U.S. Territories to support victim assistance services for victims and survivors of domestic violence, sexual assault, child abuse, drunk driving, homicide, and other crimes. Each state has a designated VOCA assistance agency to administer VOCA grants. Those state agencies in turn, subgrant to organizations that provide direct services to victims of crime. While minimal federal requirements must be met, each state is given great discretion in awarding specific subgrants.

Performance Measures	<u>2019</u>	<u>2020</u>	<u>2021</u>
To assist training attendees to help victims understand and participate in the criminal justice system.	1,842	1,887	1,800
Number of attendees receiving training.			
Number of attendees receiving training.			

Agency: Attorney General - Department of Law

				2019	2020	2021
Grant/Project and Description	CFDA	Grantor	AFIS ID	Received	Est. Rev.	Est. Rev. Footnote(s)
				· '-		
Crime Victim Assistance	16.575	<b>Department of Justice</b>	FAB31171	295.5	237.3	211.9 1,6

Enacted in 1984, the Victims of Crime Act (VOCA) is the central source of federal financial support for direct services to victim of crime. VOCA is administered at the federal level through the U.S. Department of Justice, Office for Victims of Crime which annually awards a grant to each state, the District of Columbia and U.S. Territories to support victim assistance services for victims and survivors of domestic violence, sexual assault, child abuse, drunk driving, homicide, and other crimes. Each state has a designated VOCA assistance agency to administer VOCA grants. Those state agencies in turn, subgrant to organizations that provide direct services to victims of crime. While minimal federal requirements must be met, each state is given great discretion in awarding specific subgrants.

Performance Measures	<u>2019</u>	<u>2020</u>	<u>2021</u>
To assist victims of crime to understand and participate in the criminal justice	504	1,026	500
system.			

This is measured by the number of victims served in cases being investigated by the Attorney General's Office, Special Investigations Section. FY2019 actuals were higher than normal due to an increase in the number of cases opened and several of them havi

**Agency:** Attorney General - Department of Law

Grant/Project and Description	CFDA	Grantor	AFIS ID	2019 Received	2020 Est. Rev.	2021 Est. Rev.	Footnote(s)
High Intensity Drug Trafficking Areas Program	95.001	Executive Office of the President	FAB31178	456.	9 648.4	598.1	6
To reduce drug trafficking and drug production in the United States local, and tribal law enforcement agencies to share information and it enhancing law enforcement intelligence sharing among Feder (C) providing reliable law enforcement intelligence to law enforcement strategies and operations; and (D) supporting coordinated law enforcements to reduce the supply of illegal drugs in designated areas and	mplement oral, State, lo ent agencies ement strat	coordinated enforcement ocal, and tribal law enforces needed to design effect egies which maximize use	activities; (B) ment agencies; ive enforcement				
Performance Measures		<u>2019</u>	<u>2020</u>	<u>2021</u>			
Aggressively investigate and prosecute suspects/defendants suspect related crimes and/or money laundering.	ted of drug	91	121	100			
This is measured by the number of defendants indicted. The decreas result of the decrease of law enforcement personnel assigned to this		ewer submittals as a					
State Medicaid Fraud Control Units	93.775	Department of Health and Human Services	FAB31183	45.	1 (3.5)	30.0	2, 6
To eliminate fraud and patient abuse in the State Medicaid Programs	3.						
Performance Measures		<u>2019</u>	<u>2020</u>	<u>2021</u>			
N/A							

**Agency:** Attorney General - Department of Law

Grant/Project and Description	CFDA	Grantor	AFIS ID	2019 Received	2020 Est. Rev.	2021 Est. Rev.	Footnote(s)
State Medicaid Fraud Control Units	93.775	Department of Health and Human Services	FAB31184	2,877.7	3,738.5	3,588.6	6
To eliminate fraud and patient abuse in the State Medicaid Programs							
Performance Measures		<u>2019</u>	<u>2020</u>	2021			
Opened Investigations – By Provider Types		98	129	130			
This is measured by the number of particular cases that are opened Abuse/Neglect and Patient Funds). These numbers are calculated fr	• •	• •	s.				
State Medicaid Fraud Control Units	93.775	Department of Health and Human Services	FAB31185	(186.4)	0.0	0.0	2, 6, 8
To eliminate fraud and patient abuse in the State Medicaid Programs							
Performance Measures		<u>2019</u>	2020	<u>2021</u>			
N/A							

Agency: Attorney General - Department of Law

				201	9	2020	2021	
Grant/Project and Description	CFDA	Grantor	AFIS ID	Receiv	ved	Est. Rev.	Est. Rev.	Footnote(s)
High Intensity Drug Trafficking Areas Program	95.001	Executive Office of the President	FAB3119	1 1	31.7	165.7	142.2	6
To reduce drug trafficking and drug production in the United States by local, and tribal law enforcement agencies to share information and im enhancing law enforcement intelligence sharing among Federal (C) providing reliable law enforcement intelligence to law enforcemen strategies and operations; and (D) supporting coordinated law enforcer resources to reduce the supply of illegal drugs in designated areas and	plement on l, State, lost at agencies ment strat	coordinated enforcement ocal, and tribal law enforcers needed to design effective egies which maximize use of	activities; (E ment agencies; ive enforceme	3) ;				
Performance Measures		<u>2019</u>	<u>2020</u>	<u>2021</u>				
Aggressively investigate and prosecute suspects/defendants suspected related crimes and/or money laundering.	d of drug	31	36	35				
This is measured by the number of defendants indicted and investigat	tions oper	ned.						
Crime Victim Assistance	16.575	Department of Justice	FAB3123	6	54.4	65.0	54.4	1, 6

Enacted in 1984, the Victims of Crime Act (VOCA) is the central source of federal financial support for direct services to victim of crime. VOCA is administered at the federal level through the U.S. Department of Justice, Office for Victims of Crime which annually awards a grant to each state, the District of Columbia and U.S. Territories to support victim assistance services for victims and survivors of domestic violence, sexual assault, child abuse, drunk driving, homicide, and other crimes. Each state has a designated VOCA assistance agency to administer VOCA grants. Those state agencies in turn, subgrant to organizations that provide direct services to victims of crime. While minimal federal requirements must be met, each state is given great discretion in awarding specific subgrants.

Performance Measures	<u>2019</u>	<u>2020</u>	<u>2021</u>
To assist victims of crime to understand and assert their rights in the criminal justice system.	37	40	42
This is measured by the number of victims/complaints reviewed as alleged victims' rig	ghts violations.		

Federal Operating Budget Detail Page 73

Agency: Attorney General - Department of Law

				2019	2020	2021	
Grant/Project and Description	CFDA	Grantor	AFIS ID	Received	Est. Rev.	Est. Rev.	Footnote(s)
Missing Children's Assistance	16.543	Department of Justice	FAB40045	0.0	30.0	15.0	2, 4, 6, 11

To coordinate Federal missing and exploited children activities and to support research, training, technical assistance, and demonstration programs to enhance the overall response to missing children and their families. Establish and maintain a national resource center and clearinghouse dedicated to missing and exploited children issues that: (1) provides a toll-free hotline where citizens can report investigative leads and parents and other interested individuals can receive information concerning missing children; (2) provides technical assistance to parents, law enforcement, and other professionals working on missing and exploited children cases; (3) promotes information sharing and provides technical assistance by networking with regional nonprofit organizations, State missing children clearinghouses, and law enforcement agencies; (4) develops publications that contain practical, timely information; and (5) provides information regarding programs offering free or low-cost transportation services that assist in reuniting children with their families. On a periodic basis, as funding is designated by Congress for this purpose, conduct national incidence studies to determine the type and extent of missing children in America. Support law enforcement demonstration programs (e.g., the Internet Crimes Against Children Task Force Program) to enhance the investigative response to missing and exploited children cases. Support research to broaden understanding of a wide range of missing and exploited children issues (e.g., abduction homicide investigation solvability factors), to inform training and technical assistance efforts and to identify promising practices and programs for replication. Develop training programs for law enforcement, child protective services, medical personnel, and prosecutors to enhance coordination and effectiveness of missing and exploited children investigations and to enhance the overall system response. Identify service gaps and develop programs to meet specialized needs of parents or guardians of children who are reported missing.

**Agency:** Attorney General - Department of Law

Grant/Project and Description	CFDA	Grantor	AFIS ID	2019 Received	2020 Est. Rev.	2021 Est. Rev.	Footnote(s)
Missing Children's Assistance	16.543	Department of Justice	FAB40045	0.0	30.0	15.0	2, 4, 6, 11
Performance Measures		<u>2019</u>	<u>2020</u>	2021			
To educate parents and students about the dangers of online predate	ors.						
This is measured by the number of people where were present to rec	ceive inforn	nation about internet					
To educate parents and students about the dangers of online predate educational materials.	ors through						
This is measured by the number of material distributed.							
Performance Measures		<u>2019</u>	<u>2020</u>	<u>2021</u>			
N/A		N/A		N/A			

Agency: Attorney General - Department of Law

Grant/Project and Description	CFDA	Grantor	AFIS ID	2019 Received	2020 Est. Rev.	2021 Est. Rev. Footnote(s)
Employment Discrimination_Title VII of the Civil Rights Act of 1964	30.001	Equal Employment Opportunity Commission	FAB60042	459.5	456.5	456.5

Title VII prohibits employment discrimination against applicants or employees based on race, color, religion, sex (including pregnancy), and national origin. Title VII also prohibits retaliation against applicants or employees who oppose employment practices that discriminate based on race, color, religion, sex or national origin or for filing a discrimination charge, testifying, or participating in any way in an investigation, proceeding, or litigation under Title VII.

Performance Measures	<u>2019</u>	<u>2020</u>	<u>2021</u>
Performance Measure for the Civil Rights Division - Equal Employment Opportunity Commission - Resolved Cases	696	675	625
Success for this grant is measured by the number of case resolutions completed by the O Division and submitted to the EEOC for credit and compensation.	Civil Rights		
Performance Measure for the Civil Rights Division - Equal Employment Opportunity Commission - Intake of Cases	43	40	35
Success is also measured by the number of intakes taken by the Division and forwarded credit and compensation.	to the EEOC f	or	
Performance Measure for the Civil Rights Division - Equal Employment Opportunity Commission - Number of outreach programs with an employment component.	24	14	15
Success for this grant is measured by the number of outreach and education activities re employment laws that the Division performs during the measurement period.	lated to equal		

Federal Operating Budget Detail Page 76

Agency: Attorney General - Department of Law

				2019	2020	2021
Grant/Project and Description	CFDA	Grantor	AFIS ID	Received	Est. Rev.	Est. Rev. Footnote(s)
Fair Housing Assistance Program_State and Local	14.401	Department of Housing and Urban Development	FAB60043	571.9	558.0	558.0

To provide assistance to State and local fair housing enforcement agencies for complaint processing, training, technical assistance, education and outreach, data and information systems and other activities that will further fair housing within the agency's jurisdiction. The intent of the Fair Housing Assistance Program (FHAP) is to build a coordinated intergovernmental enforcement of fair housing laws and provide incentives for States and localities to assume a greater share of responsibility for administering fair housing laws.

Performance Measures	2019	<u>2020</u>	<u>2021</u>
Performance Measure for the Civil Rights Division - Department of Housing and Urban Development - Fair Housing Investigations	162	158	155
Success for this grant is measured by the number of fair housing investigations complet Rights Division and submitted to HUD for credit and compensation.	ed by the Civil		
Performance Measure for the Civil Rights Division - Department of Housing and Urban Development - Number of outreach programs with a fair housing component.	17	10	12
Success is measured by the approximate number of education and outreach activities re housing that the Division performs during the measurement period.	lated to fair		

**Agency:** Attorney General - Department of Law

Grant/Project and Description	CFDA Grantor	AFIS ID	2019 Received	2020 Est. Rev.	2021 Est. Rev. Footnote(s)
	Total (Available/Received)	_	6,183.7	7,330.0	6,975.4
	2019 Uses of Funds				
	FTE		61.7	•	
	Personal Services		3,474.9		
	Employee-Related Expenditures		1,435.5		
	All Other Operating Expenditures		1,182.2		
	Subtotal		6,092.6		
	Land Acquisition and Capital Projects		0.0		
	Pass-Through Funds		0.0		
	<b>Total Uses of Funds</b>		<b>6,092.6</b> 16		

**Agency:** Department of Child Safety

				2019	2020	2021
Grant/Project and Description	CFDA	Grantor	AFIS ID	Received	Est. Rev.	Est. Rev. Footnote(s)
				_		
Crime Victim Assistance	16.575	<b>Department of Justice</b>	16575	696.5	696.5	$0.0^{-1, 6}$

Enacted in 1984, the Victims of Crime Act (VOCA) is the central source of federal financial support for direct services to victim of crime. VOCA is administered at the federal level through the U.S. Department of Justice, Office for Victims of Crime which annually awards a grant to each state, the District of Columbia and U.S. Territories to support victim assistance services for victims and survivors of domestic violence, sexual assault, child abuse, drunk driving, homicide, and other crimes. Each state has a designated VOCA assistance agency to administer VOCA grants. Those state agencies in turn, subgrant to organizations that provide direct services to victims of crime. While minimal federal requirements must be met, each state is given great discretion in awarding specific subgrants.

Performance Measures	<u>2019</u>	2020	<u>2021</u>
Number of victims receiving liaison services	1084	1098	1000

**Agency:** Department of Child Safety

				2019	2020	2021
Grant/Project and Description	CFDA	Grantor	AFIS ID	Received	Est. Rev.	Est. Rev. Footnote(s)
Promoting Safe and Stable Families	93.556	Department of Health	93556	385.2	0.0	0.0 2, 6, 8

To prevent the unnecessary separation of children from their families, improve the quality of care and services to children and their families, and ensure permanency for children by reuniting them with their parents, by adoption or by another permanent living arrangement. This is accomplished through issuance of grants to State child welfare agencies and eligible Indian Tribes to serve families at risk or in crisis, including provision of the following services: reunification and adoption services, preplacement/preventive services, follow-up services after return of a child from foster care, respite care, services designed to improve parenting skills; and infant safe haven programs; to fund community-based family support services that promote the safety and well-being of children and families, to afford children a safe, stable and supportive family environment, to strengthen parental relationships and promote healthy marriages, and otherwise to enhance child development; time-limited family reunification services to facilitate the reunification of the child safely and appropriately within a timely fashion; and adoption promotion and support services designed to encourage more adoptions out of the foster care system, when adoption, promotes the best interests of the child. In addition, a portion of funds also is reserved for a separate formula grant for States and territories to support monthly caseworker visits with children who are in foster care. A small proportion of appropriated funds are reserved for research, evaluation and technical assistance, which may be awarded competitively through contracts or discretionary grants.

Performance Measures	2019	<u>2020</u>	<u>2021</u>
The departments implementation of a Kinship Navigator Program	N/A	Yes	N/A
The goal is to create a program that implements Kinship Navigator.			

**Agency:** Department of Child Safety

				2019	2020	2021
Grant/Project and Description	CFDA	Grantor	AFIS ID	Received	Est. Rev.	Est. Rev. Footnote(s)
Promoting Safe and Stable Families	93.556	Department of Health	935560	426.1	468.8	515.6 2,6

To prevent the unnecessary separation of children from their families, improve the quality of care and services to children and their families, and ensure permanency for children by reuniting them with their parents, by adoption or by another permanent living arrangement. This is accomplished through issuance of grants to State child welfare agencies and eligible Indian Tribes to serve families at risk or in crisis, including provision of the following services: reunification and adoption services, preplacement/preventive services, follow-up services after return of a child from foster care, respite care, services designed to improve parenting skills; and infant safe haven programs; to fund community-based family support services that promote the safety and well-being of children and families, to afford children a safe, stable and supportive family environment, to strengthen parental relationships and promote healthy marriages, and otherwise to enhance child development; time-limited family reunification services to facilitate the reunification of the child safely and appropriately within a timely fashion; and adoption promotion and support services designed to encourage more adoptions out of the foster care system, when adoption, promotes the best interests of the child. In addition, a portion of funds also is reserved for a separate formula grant for States and territories to support monthly caseworker visits with children who are in foster care. A small proportion of appropriated funds are reserved for research, evaluation and technical assistance, which may be awarded competitively through contracts or discretionary grants.

Performance Measures	<u>2019</u>	<u>2020</u>	<u>2021</u>				
Number of In-Home program participants	4330	3870	4444				
The grant is used to provide in-home services to families in the child welfare sy	stem.						
Performance Measures	<u>2019</u>	<u>2020</u>	<u>2021</u>				
Percent of children visited each month while in out-of-home care	95%	95%	95%				
The grant is used to support the Department of Child Safety specialist visits with children in out-of-home							
care							

Agency: Department of Child Safety

				2019	2020	2021
Grant/Project and Description	CFDA	Grantor	AFIS ID	Received	Est. Rev.	Est. Rev. Footnote(s)
Temporary Assistance for Needy Families	93.558	Department of Health and Human Services	93558	137,338.6	137,488.1	137,488.1 1,6

To provide grants to States, Territories, the District of Columbia, and Federally-recognized Indian Tribes operating their own Tribal TANF programs to assist needy families with children so that children can be cared for in their own homes; to reduce dependency by promoting job preparation, work, and marriage; to reduce and prevent out-of-wedlock pregnancies; and to encourage the formation and maintenance of two-parent families.

Performance Measures	<u>2019</u>	<u>2020</u>	<u>2021</u>
Average number of children in Out-of-Home Care	15227	14088	14203
This grant is used to support placements and services to children in the child welfare sys	stem.		
Average monthly number of children in Adoption Subsidy  The grant is used to support the adoption of children from the child welfare system	28608	30583	32253
Performance Measures  Average number of children in out-of home care	2019 15227	2020 14088	2021 14203
This grant is used to support placements and services to children in the child welfare sys	stem		
Average monthly number of children in adoption subsidy  The grant is used to support the adoption of children from the child welfare system	28608	30583	32253

**Agency:** Department of Child Safety

				2019	2020	2021
Grant/Project and Description	CFDA	Grantor	AFIS ID	Received	Est. Rev.	Est. Rev. Footnote(s)
Child Care and Development Block Grant	93.575	Department of Health and Human Services	93575	34,400.0	34,400.0	34,400.0 1, 2, 6

The Child Care and Development Block Grant (CCDBG or Discretionary Funds) is a part of the Child Care and Development Fund (CCDF) program, along with the Child Care Mandatory and Matching Funds (see CFDA 93.596). The CCDBG provides grants to States, Territories, Tribes, and tribal organizations serving federally-recognized tribes (public institutions of higher education and hospitals are not eligible applicants) for child care assistance for low-income families. The goals are to: (1) allow each State maximum flexibility in developing child care programs and policies that best suit the needs of children and parents within such State; (2) promote parental choice to empower working parents to make their own decisions on the child care that best suits their family's needs; (3) encourage States to provide consumer education information to help parents make informed choices about child care; (4) assist States to provide child care to parents trying to achieve independence from public assistance; and (5) assist States in implementing the health, safety, licensing, and registration standards established in State regulations. Current priorities include: making systemic investments in quality child care to promote child development and health and safety; and creating a system that is child focused, family friendly, and fair to providers.

Performance Measures	<u>2019</u>	<u>2020</u>	<u>2021</u>
Number of children receiving services	7700	9200	9200
This grant is to provide assistance in child care			

Agency: Department of Child Safety

Grant/Project and Description	CFDA	Grantor	AFIS ID	2019 Received	2020 Est. Rev.	2021 Est. Rev. Footnote(
Community-Based Child Abuse Prevention Grants	93.590	Department of Health and Human Services	935900	690.4	536.9	486.7 6
(1) to support community-based efforts to develop, operate, expand activities to prevent child abuse and neglect and to support the coor and support families to reduce the likelihood of child abuse and neg knowledge of diverse populations in order to effectively prevent and	rdination of reglect; and (2)	esources and activities to be to foster understanding, a	etter strengther	1		
Performance Measures		<u>2019</u>	2020	2021		
Number of Healthy Families program participants		4330	4590	4590		
The grant is used to support the Healthy Families program for at-r	risk families.					
Chafee Education and Training Vouchers Program (ETV)	93.599	Department of Health	935990	1,069.6	1,177.0	1,294.7 <sup>2, 6</sup>

and Human Services

To provide resources to States and eligible Indian Tribes to make available vouchers for postsecondary training and education, to youths who have aged out of foster care or who have been adopted or left for kinship guardianship from the public foster care system after age 16.

Performance Measures	<u>2019</u>	2020	<u>2021</u>		
Number of participants in the Education and Training Vouchers program	535	470	470		
The grant is used to provide education and training vouchers for youth aging out of foster care.					

Agency: Department of Child Safety

and its programs.

Grant/Project and Description	CFDA	Grantor	AFIS ID	2019 Received	2020 Est. Rev.	2021 Est. Rev. Footnote(s)
Adoption Incentive Payments	93.603	Department of Health and Human Services	936300	6,582.0	3,100.0	3,100.0 2
To provide incentives to States to increase annually the number of child adoptions.	of foster child a	doptions, special needs add	options, and old	er		
Performance Measures		<u>2019</u>	2020	<u>2021</u>		
Number of Finalized Adoptions		4007	3539	3539		
The grant is awarded based on States' success in increasing ado	ptions.					
Performance Measures		<u>2019</u>	<u>2020</u>	<u>2021</u>		
No data to report		N/A	N/A	N/A		

Stephanie Tubbs Jones Child Welfare Services Program 93.645 Department of Health 936450 5,915.3 6,430.0 7,073.0 <sup>2,6</sup>

and Human Services

The purpose of the Stephanie Tubbs Jones Child Welfare Services program is to promote State and Tribal flexibility in the development and expansion of a coordinated child and family services program that utilizes community-based agencies and ensures all children are raised in safe, loving families.

This funding is passed through to the Developmental Disabilities Planning Council. The goals and performance of this program are reflected in the measures for the Division of Developmental Disabilities

Performance Measures	<u>2019</u>	<u>2020</u>	<u>2021</u>
Number of Child Protective Services reports received	47185	53868	55000
The grant is used to support the operations of Child Protective Services.			

Agency: Department of Child Safety

				2019	2020	2021
Grant/Project and Description	CFDA	Grantor	AFIS ID	Received	Est. Rev.	Est. Rev. Footnote(s)
Foster Care_Title IV-E	93.658	Department of Health	936580	12,958.6	12,958.6	12,958.6 6

The Title IV-E Foster Care program helps States, Indian Tribes, Tribal organizations and Tribal consortia (Tribes) to provide safe and stable out-of-home care for children under the jurisdiction of the State or Tribal child welfare agency until the children are returned home safely, placed with adoptive families, or placed in other planned arrangements for permanency. The program provides funds to assist with the costs of foster care maintenance for eligible children; administrative costs to manage the program; and training for public agency staff, foster parents and certain private agency staff. In addition, \$3 million is reserved for technical assistance and plan development/implementation grants to eligible Tribes, beginning in fiscal year 09.

Performance Measures	<u>2019</u>	2020	<u>2021</u>
Number of children in out-of-home care	15227	14088	14203
The grant is used to support the foster care program.			
Performance Measures	<u>2019</u>	<u>2020</u>	<u>2021</u>
Percent of newly hired Child Protective Services specialists completing training within seven months of hire	99%	100%	100%
The grant is used to provide training to Child Protective Services specialists.			
Performance Measures	<u>2019</u>	<u>2020</u>	<u>2021</u>
Number of children in out-of-home care	15227	14088	14203
The grant is used to support the foster care program.			

**Agency:** Department of Child Safety

				2019	2020	2021
Grant/Project and Description	CFDA	Grantor	AFIS ID	Received	Est. Rev.	Est. Rev. Footnote(s)
Adoption Assistance	93.659	Department of Health and Human Services	936590	144,174.7	155,500.3	165,422.6 2,6

To provide Federal Financial Participation (FFP) to States, Indian Tribes, Tribal organizations and Tribal consortia (Tribes) in adoption subsidy costs for the adoption of children with special needs who cannot be reunited with their families and who meet certain eligibility tests. This assistance is intended to prevent inappropriately long stays in foster care and to promote the helathy development of children through increased safety, permanency and well-being.

Performance Measures	<u>2019</u>	<u>2020</u>	<u>2021</u>
Average monthly number of children receiving adoption subsidy	28,608	30583	32253
The grant is used to support the adoption of children from the child welfare system.			
Performance Measures	<u>2019</u>	<u>2020</u>	<u>2021</u>
Average monthly number of children receiving adoption subsidy.	28,608	30583	32253
The grant is used to support the adoption of children from the child welfare system.			

Social Services Block Grant	93.667	<b>Department of Health</b>	93667	15,433.5	15,433.5	15,433.5 1,6
		and Human Services				

To enable each State to furnish social services best suited to the needs of the individuals residing in the State. Federal block grant funds may be used to provide services directed toward one of the following five goals specified in the law: (1) To prevent, reduce, or eliminate dependency; (2) to achieve or maintain self-sufficiency; (3) to prevent neglect, abuse, or exploitation of children and adults; (4) to prevent or reduce inappropriate institutional care; and (5) to secure admission or referral for institutional care when other forms of care are not appropriate.

Performance Measures	<u>2019</u>	<u>2020</u>	<u>2021</u>
Number of Children in Out-of-Home Care	15227	14088	14203
This grant is used to support the foster care program.			

Agency: Department of Child Safety

Grant/Project and Description CFD	A Grantor	AFIS ID	2019 Received	2020 Est. Rev.	2021 Est. Rev.	Footnote(s)
Child Abuse and Neglect State Grants 93.669	Department of Health and Human Services	936690	1,834.5	2,018.0	2,219.8	2, 6
To assist States in the support and improvement of their child protective service	ces systems.					
Performance Measures	<u>2019</u>	<u>2020</u>	<u>2021</u>			
Percent of Office of Administrative Hearings where Child Protective Service case findings are affirmed	es 91.32	81.32	81.32			
The grant is used to improve the intake, assessment, screening, and investigated neglect.	tion of reports of abuse and					
Chafee Foster Care Independence Program 93.674	Department of Health and Human Services	936740	4,323.6	4,756.0	5,231.6	6

To assist States and eligible Indian Tribes in establishing and carrying out programs designed to assist foster youth likely to remain in foster care until 18 years of age, youth who leave foster care for adoption or kinship guardianship after attaining age 16, and youth who have left foster care because they attained 18 years of age and have not yet attained 21 years of age, to make the transition from foster care to self-sufficiency.

Performance Measures	<u>2019</u>	2020	<u>2021</u>
Number of independent living maintenance program participants	499	479	516
The grant is used to provide assistance to children aging out of foster care.			

Agency: Department of Child Safety

				2019	2020	2021
Grant/Project and Description	CFDA	Grantor	AFIS ID	Received	Est. Rev.	Est. Rev. Footnote(s)
Medical Assistance Program	93.778	Department of Health	93778	48,279.2	52,411.9	52,411.9 6

To provide financial assistance to States for payments of medical assistance on behalf of cash assistance recipients, children, pregnant women, and the aged who meet income and resource requirements, and other categorically-eligible groups. In certain States that elect to provide such coverage, medically-needy persons, who, except for income and resources, would be eligible for cash assistance, may be eligible for medical assistance payments under this program. Financial assistance is provided to States to pay for Medicare premiums, copayments and deductibles of qualified Medicare beneficiaries meeting certain income requirements. More limited financial assistance is available for certain Medicare beneficiaries with higher incomes.

Performance Measures	<u>2019</u>	<u>2020</u>	<u>2021</u>					
Average number of children in Out-of-Home care	15227	14088	14203					
This grant is used to support placements and services to children in the child welfare system.								
Performance Measures	<u>2019</u>	<u>2020</u>	<u>2021</u>					
Average number of children In -Out-of Home Care	15227	14088	14203					
This grant is used to support placements and services to children in the child welfare system								

**Agency:** Department of Child Safety

Grant/Project and Description	CFDA Grantor	AFIS ID	2019 Received	2020 Est. Rev.	2021 Est. Rev. Footnote(s)
	Total (Available/Received)	-	621,950.9	596,655.0	613,231.2
	2019 Uses of Funds				
	FTE		1,948.0		
	Personal Services		80,721.0		
	Employee-Related Expenditures		33,353.5		
	All Other Operating Expenditures		504,418.1		
	Subtotal	_	618,492.6		
	Land Acquisition and Capital Projects		1.4		
	Pass-Through Funds		0.0		
	<b>Total Uses of Funds</b>		618,494.0		

**Agency:** Commerce Authority

				2019	2020	2021
Grant/Project and Description	CFDA	Grantor	AFIS ID	Received	Est. Rev.	Est. Rev. Footnote(s)
Manufacturing Extension Partnership	11.611	Department of Commerce	N/A	1,485.5	1,101.9	1,000.0 2,6

To establish, maintain, and support manufacturing extension centers and services, the functions of which are to improve the competitiveness of firms accelerating the usage of appropriate manufacturing technology by smaller U.S. based manufacturing firms, and partner with the States in developing such technical assistance programs and services for their manufacturing base.

Grant/Project and Description	CFDA	Grantor	AFIS II	2019 Received	2020 Est. Rev.	2021 Est. Rev.	Footnote(s)
Manufacturing Extension Partnership	11.611	Department of Commerce	N/A	1,485.5	1,101.9	1,000.0	2, 6
Performance Measures		<u>2019</u>	<u>2020</u>	<u>2021</u>			
Outreach to New firms				6			
Actual & Projected/Planned Sales				1,312,000			
Collected Sales information from new firms that participated in AC projected/planned sales figures	CA STEP prog	gram - actual and					
Firm Participated in Market Expansion				48			
Number of firms that ACA provided assistance working on expand	ling export sal	es					
Sales generated by Firms participating in market expansion			1	3,942,648			
Actual and projected/planned sales generated by firms working in participating in ACA STEP program.	expanding the	ir export sales that are					
Performance Measures		<u>2019</u>	<u>2020</u>	<u>2021</u>			
# of Hosted multi-company workshops		23	21	6			
Workshops offered topics such as Lean Inventory, Principles of Opetc.	peration Mana	gement, Supply Chain,					
Client Engagements		156	108	75			
Outreach to provide support to companies that manufacture goods	in Arizona						

Grant/Project and Description	CFDA	Grantor	AFIS	S ID 2019 Received	2020 Est. Rev.	2021 Est. Rev.	Footnote(s)
Manufacturing Extension Partnership	11.611	Department of Commerce	N/	'A 1,485.5	1,101.9	1,000.0	2, 6
ExporTech Session		2	2	3			
Sessions provide companies information on exporting goods to	countries outside	of the United States	1				
Performance Measures		<u>2019</u>	<u>2020</u>	<u>2021</u>			
New to Export Firms		0	64	40			
Total companies new to exporting goods and services							
Sales- Actual		0	100,000	100,000			
New to export firms sales due to export market expansion.							
market expansion firms participation		0	34	20			
Films participating and reporting export sales as a result of mar	ket expansion.						
Market Export Sales			2,117,598	1,000,000			
Companies market export sales reported as a result of STEP.							
Performance Measures		<u>2019</u>	<u>2020</u>	<u>2021</u>			
Outreach to new firms		0	29	0			
Outreach to firms new to STEP program							
Actual Sales		0	1,246,500	1,312,603			
Collected sales information from new firms participating in ST	EP.						

Grant/Project and Description	CFDA	Grantor	AFIS	S ID 2019 Received	2020 Est. Rev.	2021 Est. Rev.	Footnote(s)
Manufacturing Extension Partnership	11.611	Department of Commerce	N	/A 1,485.5	1,101.9	1,000.0	2, 6
Firms participating in market expansion		0	52	48			
New firms working on expanding export sales							
Sales generated by firms participating in market expansion		0	15,816,526	13,942,648			
Actual sales generated by firms expanding their export sales							
Performance Measures		<u>2019</u>	<u>2020</u>	<u>2021</u>			
Percentage of completion of all LSTA Projects and award distribution	ons	N/A	N/A	TBD			

**Agency:** Commerce Authority

				2019	2020	2021
Grant/Project and Description	CFDA	Grantor	AFIS ID	Received	Est. Rev.	Est. Rev. Footnote(s)
State Trade and Export Promotion Pilot Grant Program	59.061	Small Business Administration	n/a	23.0	226.8	0.0 2,6

To increase the number of small businesses that are exporting and increase the value of exports for those small businesses that are currently exporting.

Grant/Project and Description	CFDA	Grantor	AFIS I	2019 Received	2020 Est. Rev.	2021 Est. Rev.	Footnote(s)
State Trade and Export Promotion Pilot Grant Program	59.061	Small Business Administration	n/a	23.0	226.8	0.0	2, 6
Performance Measures		<u>2019</u>	<u>2020</u>	<u>2021</u>			
Outreach to New firms				6			
Actual & Projected/Planned Sales				1,312,000			
Collected Sales information from new firms that participated in projected/planned sales figures	ACA STEP prog	gram - actual and					
Firm Participated in Market Expansion				48			
Number of firms that ACA provided assistance working on expa	anding export sal	es					
Sales generated by Firms participating in market expansion			1	3,942,648			
Actual and projected/planned sales generated by firms working participating in ACA STEP program.	in expanding the	ir export sales that are					
Performance Measures		<u>2019</u>	<u>2020</u>	<u>2021</u>			
# of Hosted multi-company workshops		23	21	6			
Workshops offered topics such as Lean Inventory, Principles of etc.	Operation Mana	gement, Supply Chain,					
Client Engagements		156	108	75			
Outreach to provide support to companies that manufacture good	ds in Arizona						

Grant/Project and Description	CFDA	Grantor	AFIS	2019 S ID Receive		020 c. Rev.	2021 Est. Rev.	Footnote(s)
State Trade and Export Promotion Pilot Grant Program	59.061	Small Business Administration	n/	ía 2	23.0	226.8	0.0	2, 6
ExporTech Session		2	2	3				
Sessions provide companies information on exporting goods to	countries outside	e of the United States						
Performance Measures		<u>2019</u>	<u>2020</u>	<u>2021</u>				
New to Export Firms		0	64	40				
Total companies new to exporting goods and services								
Sales- Actual		0	100,000	100,000				
New to export firms sales due to export market expansion.								
market expansion firms participation		0	34	20				
Films participating and reporting export sales as a result of mark	ket expansion.							
Market Export Sales			2,117,598	1,000,000				
Companies market export sales reported as a result of STEP.								
Performance Measures		<u>2019</u>	<u>2020</u>	<u>2021</u>				
Outreach to new firms		0	29	0				
Outreach to firms new to STEP program								
Actual Sales		0	1,246,500	1,312,603				
Collected sales information from new firms participating in STE	EP.							

Grant/Project and Description	CFDA	Grantor	AFI		019 ceived	2020 Est. Rev.	2021 Est. Rev.	Footnote(s)
State Trade and Export Promotion Pilot Grant Program	59.061	Small Business Administration		/a	23.0	226.8	0.0	2, 6
Firms participating in market expansion		0	52	48				
New firms working on expanding export sales								
Sales generated by firms participating in market expansion		0	15,816,526	13,942,648				
Actual sales generated by firms expanding their export sales								
Performance Measures		<u>2019</u>	<u>2020</u>	<u>2021</u>				
Percentage of completion of all LSTA Projects and award distrib	utions	N/A	N/A	TBD				

Grant/Project and Description	CFDA Grantor	AFIS ID	2019 Received	2020 Est. Rev.	2021 Est. Rev. Footnote(s)
	Total (Available/Received)	_	1,659.0	1,591.9	1,087.0
	2019 Uses of Funds				
	FTE		0.0	•	
	Personal Services		761.9		
	Employee-Related Expenditures		149.8		
	All Other Operating Expenditures		572.7		
	Subtotal		1,484.4		
	Land Acquisition and Capital Projects		0.0		
	Pass-Through Funds		0.0		
	<b>Total Uses of Funds</b>		1,484.4		

**Agency:** Corporation Commission

Grant/Project and Description	CFDA	Grantor	AFIS II	2019 Received	2020 Est. Rev.	2021 Est. Rev.	Footnote(s)
Pipeline Safety Program State Base Grant	20.700	Department of Transportation	000003	1,441.5	1,535.0	1,535.0	
To develop, support and maintain State gas and hazardous liquid pi	peline safety p	rograms.					
Performance Measures		<u>2019</u>	<u>2020</u>	<u>2021</u>			
Total intrastate inspections		160	253	250			
The number of pipeline inspections conducted within Arizona.							
Total master meter inspections		1427	1790	1600			
The number of inspections of master meters.							
Investigated incidents		314	358	250			
The number of pipeline safety incidents investigated.							
Master meter training classes held/persons attending		22/209	14/181	15/200			
The number of master meter training classes held and the number classes.	of persons atte	nding those training					

**Agency:** Corporation Commission

Grant/Project and Description	CFDA Grantor	AFIS ID	2019 Received	2020 Est. Rev.	2021 Est. Rev. Footnote(s)
	Total (Available/Received)	_	1,441.5	1,535.0	1,535.0
	2019 Uses of Funds				
	FTE		15.0	-	
	Personal Services		72.4		
	Employee-Related Expenditures		27.9		
	All Other Operating Expenditures		488.2		
	Subtotal		588.5		
	Land Acquisition and Capital Projects		0.0		
	Pass-Through Funds		0.0		
	<b>Total Uses of Funds</b>		588.5		

**Agency:** Department of Corrections

				2019	2020	2021	
Grant/Project and Description	CFDA	Grantor	AFIS ID	Received	Est. Rev.	Est. Rev. Fo	otnote(s)
	_						
Second Chance Act Prisoner Reentry Initiative	16.812	<b>Department of Justice</b>	DCA16011	119.0	294.6	30.9 6	

The Second Chance Act Programs are designed to help communities develop and implement comprehensive and collaborative strategies that address the challenges posed by offender reentry and recidivism reduction.

The Second Chance Act is a commonsense response to the increasing number of people who are released from prison and jail and returning to communities. There are currently 2.5 million people serving time in our federal and state prisons, and millions of people cycling through local jails every year. Ninety-five percent of all prisoners incarcerated today will eventually be released and will return to communities. Of those serving a sentence in state or federal prisons, approximately 750,000 will be released each year. The Second Chance Act will help ensure the transition people make from prison or jail to the community is safe and successful.

Performance Measures	<u>2019</u>	<u>2020</u>	<u>2021</u>
Number of inmates completing a certificate.	26	56	68
Total number of inmates who completed a stackable certificate in AutoCAD, GIS, or collected and reported by grant program manager.	CompTIA A+. D	<b>D</b> ata	

**Agency:** Department of Corrections

				2019	2020	2021	
Grant/Project and Description	CFDA	Grantor	AFIS ID	Received	Est. Rev.	Est. Rev. Footnot	te(s)
Second Chance Act Prisoner Reentry Initiative	16.812	<b>Department of Justice</b>	DCA17001	223.8	384.1	384.1 6	

The Second Chance Act Programs are designed to help communities develop and implement comprehensive and collaborative strategies that address the challenges posed by offender reentry and recidivism reduction.

The Second Chance Act is a commonsense response to the increasing number of people who are released from prison and jail and returning to communities. There are currently 2.5 million people serving time in our federal and state prisons, and millions of people cycling through local jails every year. Ninety-five percent of all prisoners incarcerated today will eventually be released and will return to communities. Of those serving a sentence in state or federal prisons, approximately 750,000 will be released each year. The Second Chance Act will help ensure the transition people make from prison or jail to the community is safe and successful.

Performance Measures	<u>2019</u>	2020	<u>2021</u>
Number of Correctional Officers III and IV completing Motivational Interviewing training.	275	61	250
Total number of Correctional Officers III and IV who participate in Motivational Into by certified trainers. Data will be collected and reported by the grant program.	terviewing training	5	
Number of Correctional Officers III and IV completing EPICS II training	0	0	60

**Agency:** Department of Corrections

				2019	2020	2021	
Grant/Project and Description	CFDA	Grantor	AFIS ID	Received	Est. Rev.	Est. Rev.	Footnote(s)
Edward Byrne Memorial Justice Assistance Grant Program	16.738	Department of Justice	DCA17012	37.9	0.0	0.0	1, 2, 6, 8
JAG funds support all components of the criminal justice system from prevention and domestic violence programs, courts, corrections, treat funded projects may address crime through the provision of services improving the effectiveness and efficiency of criminal justice systems.	tment, and j directly to i	justice information sharing individuals and/or commun	initiatives. JAG	2			
Performance Measures		<u>2019</u>	<u>2020</u>	2021			
Number of inmates identified as gang members participating in MoReconation Therapy.	oral	16	25				
Total number of inmates identified as gang members who have bee receiving Moral Reconation Therapy through this grant. Data colle and Reentry staff.		· ·					
WIA Adult Program	17.258	Department of Labor	DCA17013	(3.2)	0.0	0.0	1, 2, 6, 7

To prepare workers -- particularly disadvantaged, low-skilled, and underemployed adults -- for good jobs by providing job search assistance and training. Program performance is measured by entry into unsubsidized employment, retention in unsubsidized employment, and earnings. The program serves individuals and helps employers meet their workforce needs. The employment goals will be measured using the Unemployment Insurance Wage Records Information System and customer satisfaction goals will be measured by sampling.

Performance Measures	<u>2019</u>	<u>2020</u>	<u>2021</u>
Number of students who exited custody with a completed ECAP-A.	0	120	0
Total number of GED students who exited custody with a completed Education and Ca (ECAP-A). Data collected and reported by grant program manager.	reer Action Pla	n	

Federal Operating Budget Detail
Page 104

**Agency:** Department of Corrections

				2019	2020	2021
Grant/Project and Description	CFDA	Grantor	AFIS ID	Received	Est. Rev.	Est. Rev. Footnote(s)
Edward Byrne Memorial Justice Assistance Grant Program	16.738	<b>Department of Justice</b>	DCA18005	4.3	79.1	75.0 1, 2, 6

JAG funds support all components of the criminal justice system from multijurisdictional drug and gang task forces to crime prevention and domestic violence programs, courts, corrections, treatment, and justice information sharing initiatives. JAG funded projects may address crime through the provision of services directly to individuals and/or communities and by improving the effectiveness and efficiency of criminal justice systems, processes, and procedures.

Performance Measures	<u>2019</u>	<u>2020</u>	<u>2021</u>
Number of inmates identified as gang members participating in Moral Reconation Therapy.	16	25	100
Total number of inmates identified as gang members who have been convicted of drug receiving Moral Reconation Therapy through this grant. Data collected and reported by			
and Reentry staff.	C		

**Agency:** Department of Corrections

				2019	2020	2021
Grant/Project and Description	CFDA	Grantor	AFIS ID	Received	Est. Rev.	Est. Rev. Footnote(s)
AmeriCorps	94.006	Corporation for National and Community Service	DCA18006	3.9	253.5	242.7 1,6

For more than fifteen years, the Corporation for National and Community Service—through its Senior Corps, AmeriCorps, and Learn and Serve America programs—has mobilized a new generation of engaged citizens. This year, more than 1.8 million individuals of all ages and backgrounds will serve through these programs. They will help thousands of national and community non-profit organizations, faith-based groups, schools, and local agencies meet local needs in education, the environment, health, veterans, economic opportunity, and other critical areas.

AmeriCorps grants are awarded to eligible organizations that identify an unmet need in their community that will be addressed by AmeriCorps members that the organization recruits, trains, and manages. An AmeriCorps member is an individual who is enrolled in an approved national service position and engages in community service. Members may receive a living allowance and other benefits while serving. Upon successful completion of their service, members receive an education award from the National Service Trust.

AmeriCorps grant funding is distributed to Governor-appointed State Commissions and multi-state grantees. State Commissions award subgrants to organizations in their states, and the multi-state grantees work through operating sites in more than one state. These organizations recruit AmeriCorps members to respond to local needs.

Additional funding opportunities are available to existing AmeriCorps Programs under the American Recovery and Reinvestment Act (Recovery Act) funds to utilize service and volunteerism to stimulate the economy and meet the needs of those negatively impacted by the current economic crisis. Through AmeriCorps Recovery grants, individuals currently unemployed will gain work experience and valuable skills, and nonprofit organizations and communities negatively affected by the economic crisis will gain critical human resources. Eligible activities include providing job counseling and skills training to the unemployed, constructing or rehabilitating housing, assisting nonprofits facing increased need and decreased resources, recruiting volunteers, making housing resource referrals for and providing legal services to those experiencing eviction or foreclosure, connecting children and families to health care, and allowing after-school centers that have lost funding to stay open.

**Agency:** Department of Corrections

Grant/Project and Description	CFDA	Grantor	AFIS I	2019 Received	2020 Est. Rev.	2021 Est. Rev.	Footnote(s)
AmeriCorps	94.006	Corporation for National and Community Service	DCA18	006 3.	9 253.5	242.7	1, 6
Performance Measures		<u>2019</u>	<u>2020</u>	<u>2021</u>			
Number of inmates completing the RSAT Gemini Substance Abus Program.	se Treatment	21	42				
Total number of inmates with co-occurring substance abuse and m the RSAT Gemini Substance Abuse Treatment Program. Data coll Programs and Reentry staff.		-					
Performance Measures		<u>2019</u>	<u>2020</u>	<u>2021</u>			
Number of AmeriCorps Members who complete training.		0	2	50			
Total number of AmeriCorps Members who complete training to t collected and reported by AmeriCorps Program Manager.	each inmates i	reentry classes. Data					
Number of inmates who received reentry education from AmeriCo	orps members	0	38	500			
Total number of inmates who received reentry education from Am reported by AmeriCorps Program Manager.	neriCorps mem	ibers. Data collected and	1				

**Agency:** Department of Corrections

				2019	2020	2021	
Grant/Project and Description	CFDA	Grantor	AFIS ID	Received	Est. Rev.	Est. Rev. F	Tootnote(s)
Residential Substance Abuse Treatment for State Prisoners	16.593	<b>Department of Justice</b>	DCA18006	29.9	0.0	$0.0^{-1}$	1, 6, 8
The Residential Substance Abuse Treatment (RSAT) for State Prison	ners Progran	n helps states and local gove	ernments to				
develop and implement substance abuse treatment programs in state	and local co	rrectional and detention fac	ilities and to				
create and maintain community-based aftercare services for offender	·s.						

Performance Measures	2019	2020	2021
Number of inmates completing the RSAT Gemini Substance Abuse Treatment Program.	21	42	
Total number of inmates with co-occurring substance abuse and mental health disorder the RSAT Gemini Substance Abuse Treatment Program. Data collected and reported Programs and Reentry staff.		d	
Performance Measures	<u>2019</u>	<u>2020</u>	<u>2021</u>
Number of AmeriCorps Members who complete training.	0	2	50
Total number of AmeriCorps Members who complete training to teach inmates reentr collected and reported by AmeriCorps Program Manager.	ry classes. Data		
Number of inmates who received reentry education from AmeriCorps members	0	38	500
Total number of inmates who received reentry education from AmeriCorps members. reported by AmeriCorps Program Manager.	Data collected as	nd	

**Agency:** Department of Corrections

Grant/Project and Description	CFDA	Grantor	AFIS ID	2019 Received	2020 Est. Rev.	2021 Est. Rev.	Footnote(s)
State Criminal Alien Assistance Program	16.606	Department of Justice	DCA18007	6,357.8	6,357.8	6,357.8	2, 6
The State Criminal Alien Assistance Program (SCAAP) is a payment particle and localities that incur costs for incarcerating undocumented crand/or local convictions. The Bureau of Justice Assistance (BJA) adm Department of Homeland Security's (DHS) Immigration and Customs Immigration Services branches.	riminal ali inisters th	ens who are being held as a is program in conjunction v	result of state with the				
Performance Measures		2019	<u>2020</u>	<u>2021</u>			
Number of criminal aliens reported for reimbursement of incarceration	on expens	es. 6002	5600	5000			
Total number of criminal aliens that met eligibility requirements and incarceration expenses. Data compiled and reported by Planning, Bu	-						
Special Education_Grants to States	84.027	Department of	DCA18008	21.2	0.0	0.0	1, 2, 6

Education

To provide grants to States to assist them in providing special education and related services to all children with disabilities.

Performance Measures	<u>2019</u>	<u>2020</u>	<u>2021</u>
Number of Special Education inmate students provided educational services or materials.	300	278	0
Total number of Special Education inmate students provided educational services or this grant. Data collected and reported by Education Bureau staff.	materials through	1	

**Agency:** Department of Corrections

Grant/Project and Description	CFDA	Grantor	AFIS ID	2019 Received	2020 Est. Rev.	2021 Est. Rev.	Footnote(s)
Special Education_Grants to States	84.027	Department of Education	DCA18009	0.0	0.0	0.0	2, 4, 6, 8
To provide grants to States to assist them in providing special ed	ucation and relate	ed services to all childs	ren with disabilities				
Performance Measures		<u>2019</u>	<u>2020</u> 2	2021			
Number of Special Education inmate students who were provid services or materials.	ed educational	300	278	0			
Total number of eligible Special Education inmate students who materials through this grant. Data collected and reported by Education							
Improving Teacher Quality State Grants	84.367	Department of Education	DCA18010	76.1	0.0	0.0	1, 2, 6

To provide grants to State educational agencies (SEAs), local educational agencies (LEAs), State agencies for higher education (SAHEs) and, though SAHEs, to eligible partnerships in order to increase student academic achievement through such strategies as improving teacher and principal quality and increasing the number of highly qualified teachers in the classroom.

Performance Measures	<u>2019</u>	2020	<u>2021</u>
Number of eligible inmate students who benefitted from the professional development of Correctional Education staff.	1520	8691	0
Total number of inmate students who benefitted from the professional development of Education staff provided through this grant. Data collected and reported by Education			
Number of Correctional Education staff who received professional development materials or services.	134	128	0
Total number of Correctional Education staff who received professional development services through this grant. Data collected and reported by Education Bureau staff.	materials or		

**Agency:** Department of Corrections

				2019	2020	2021
Grant/Project and Description	CFDA	Grantor	AFIS ID	Received	Est. Rev.	Est. Rev. Footnote(s)
Crime Victim Assistance	16.575	<b>Department of Justice</b>	DCA18093	193.5	0.0	$0.0^{-1, 2, 6, 8}$

Enacted in 1984, the Victims of Crime Act (VOCA) is the central source of federal financial support for direct services to victim of crime. VOCA is administered at the federal level through the U.S. Department of Justice, Office for Victims of Crime which annually awards a grant to each state, the District of Columbia and U.S. Territories to support victim assistance services for victims and survivors of domestic violence, sexual assault, child abuse, drunk driving, homicide, and other crimes. Each state has a designated VOCA assistance agency to administer VOCA grants. Those state agencies in turn, subgrant to organizations that provide direct services to victims of crime. While minimal federal requirements must be met, each state is given great discretion in awarding specific subgrants.

**Agency:** Department of Corrections

Grant/Project and Description	CFDA	Grantor	AFIS ID	2019 Received	2020 Est. Rev.	2021 Est. Rev.	Footnote(s)
Crime Victim Assistance	16.575	Department of Justice	DCA18093	193.5	0.0	0.0	1, 2, 6, 8
Performance Measures		<u>2019</u>	<u>2020</u>	2021			
Number of crime victims who received direct services or service ref	ferrals.	918	2304				
Total number of crime victims who received direct services or servicellected and reported by Office of Victim Services staff.	ce referrals	s through this grant. Data					
Number of services provided addressing restitution needs.		173	195				
Total number of crime victims who received services addressing restrestitution payment process and civil judgment/lien info) with the as Services. Data collected and reported by the Offi							
Number of Orders of Protection served to inmates.		50	30				
Total number of Orders of Protection served to inmates of the Depa crime victims through the Office of Victim Services. Data collected Services staff.			ı				
Performance Measures		<u>2019</u>	<u>2020</u>	<u>2021</u>			
Number of crime victims who received direct services or service ref	ferrals.	918	2304	2000			
Total number of crime victims who received direct services or servicellected and reported by Office of Victim Services staff.	ce referrals	s through this grant. Data					
Number of services provided addressing restitution needs.		173	195	200			
Number of crime victims who received services addressing restitution restitution payment process and civil judgment/lien info) with the as Services. Data collected and reported by the Office of		0					

**Agency:** Department of Corrections

Grant/Project and Description	CFDA	Grantor	AFIS ID	2019 Received	2020 Est. Rev.	2021 Est. Rev.	Footnote(s)
Crime Victim Assistance	16.575	Department of Justice	DCA18093	193.5	0.0	0.0	1, 2, 6, 8
Number of Orders of Protection served to inmates.		50	30	50			
Number of Orders of Protection served to inmates of the Departm victims through the Office of Victim Services. Data collected and Services staff.							
Title I State Agency Program for Neglected and Delinquent Children and Youth	84.013	Department of Education	DCA18199	114.9	0.0	0.0	1, 2, 6

To help provide educational continuity for neglected and delinquent children and youth in State-run institutions for juveniles and in adult correctional institutions, so that these youth can make successful transitions to school or employment once they are released.

Performance Measures	<u>2019</u>	<u>2020</u>	<u>2021</u>
Number of inmate students provided educational services or materials.	1520	8691	8691
Total number of eligible inmate students provided educational services or materials the Data collected and reported by Education Bureau staff.	nrough this grant.		

**Agency:** Department of Corrections

Grant/Project and Description	CFDA	Grantor	AFIS ID	2019 Receive		2020 Est. Rev.	2021 Est. Rev.	Footnote(s)
Residential Substance Abuse Treatment for State Prisoners	16.593	Department of Justice	DCA19001		6.2	64.2	56.6	1, 6
The Residential Substance Abuse Treatment (RSAT) for State Prison develop and implement substance abuse treatment programs in state create and maintain community-based aftercare services for offender	and local co							
Performance Measures		<u>2019</u>	<u>2020</u>	<u>2021</u>				
Number of inmates completing the RSAT Gemini Substance Abuse Program.	e Treatment	21	42	72				
Total number of inmates with co-occuring substance abuse and me the RSAT Gemini Substance Abuse Treatment Program. Data collection Treatment Services staff.		-						
School Breakfast Program	10.553	Department of Agriculture	DCA19006	2	6.6	26.6	26.6	1, 2
To assist States in providing a nutritious nonprofit breakfast service donations.	for school c	hildren, through cash gran	nts and food					

Performance Measures	<u>2019</u>	2020	<u>2021</u>
Number of (reimbursable) breakfast meals served under this federal program.	13747	12386	12400
Total number of (reimbursable) breakfast meals served to minor age male inmates at <i>A</i> under this federal program.	ASPC-Tucson		

**Agency:** Department of Corrections

Grant/Project and Description	CFDA	Grantor	AFIS ID	2019 Received	2020 Est. Rev.	2021 Est. Rev.	Footnote(s)
National School Lunch Program	10.555	Department of Agriculture	DCA1900	7 42.9	42.9	42.9	1, 2
To assist States, through cash grants and food donations, in provi- children and to encourage the domestic consumption of nutritious	-	-	for school				
Performance Measures		<u>2019</u>	2020	<u>2021</u>			
Number of (reimbursable) lunch meals served under this federal	l program.	13737	12430	12400			
Total number of (reimbursable) lunch meals served to minor age this federal program.	e male inmates at	ASPC-Tucson under					
Title I State Agency Program for Neglected and Delinquent Children and Youth	84.013	Department of Education	DCA1900	8 314.4	386.1	314.4	1, 2, 6

To help provide educational continuity for neglected and delinquent children and youth in State-run institutions for juveniles and in adult correctional institutions, so that these youth can make successful transitions to school or employment once they are released.

Performance Measures	<u>2019</u>	2020	<u>2021</u>
Number of inmate students provided educational services or materials.	1520	8691	8691
Total number of eligible inmate students provided educational services or materials th Data collected and reported by Education Bureau staff.	rough this grant.		

**Agency:** Department of Corrections

Grant/Project and Description	CFDA	Grantor	AFIS ID	2019 Received	2020 Est. Rev.	2021 Est. Rev. Fo	ootnote(s)
Special Education_Grants to States	84.027	Department of Education	DCA19009	67.4	67.4	67.4	2, 6
To provide grants to States to assist them in providing special educa	tion and rela	ated services to all childre	en with disabilities	S.			
Performance Measures		<u>2019</u>	<u>2020</u>	2021			
Number of Special Education inmate students who were provided e services or materials.	educational	300	278	300			
Total number of Special Education inmate students provided educathis grant. Data collected and reported by Education Bureau staff.	ational servi	ces or materials through					
WIA Adult Program	17.258	Department of Labor	DCA19011	60.5	232.4	0.0	6

To prepare workers -- particularly disadvantaged, low-skilled, and underemployed adults -- for good jobs by providing job search assistance and training. Program performance is measured by entry into unsubsidized employment, retention in unsubsidized employment, and earnings. The program serves individuals and helps employers meet their workforce needs. The employment goals will be measured using the Unemployment Insurance Wage Records Information System and customer satisfaction goals will be measured by sampling.

Performance Measures	2019	2020	<u>2021</u>
Number of GED students who exited custody with a completed ECAP-A.	0	120	120
Total number of GED students who exited custody with a completed Education and Ca (ECAP-A). Data collected and reported by grant program manager.	reer Action Pla	n	

**Agency:** Department of Corrections

				2019	2020	2021
Grant/Project and Description	CFDA	Grantor	AFIS ID	Received	Est. Rev.	Est. Rev. Footnote(s)
Improving Teacher Quality State Grants	84.367	Department of Education	DCA19014	0.0	41.2	0.0 1, 2, 4, 6, 8, 11

To provide grants to State educational agencies (SEAs), local educational agencies (LEAs), State agencies for higher education (SAHEs) and, though SAHEs, to eligible partnerships in order to increase student academic achievement through such strategies as improving teacher and principal quality and increasing the number of highly qualified teachers in the classroom.

Performance Measures	<u>2019</u>	<u>2020</u>	<u>2021</u>
Number of eligible inmate students who benefitted from the professional development of Correctional Education staff.	1520	8691	0
Total number of inmate students who benefitted from the professional development of Education staff provided through this grant. Data collected and reported by Education			
Number of Correctional Education staff who received professional development materials or services.	134	128	0
Total number of Correctional Education staff who received professional development reservices through this grant. Data collected and reported by Education Bureau staff.	materials or		

**Agency:** Department of Corrections

				2019	2020	2021	
Grant/Project and Description	CFDA	Grantor	AFIS ID	Received	Est. Rev.	Est. Rev. Footno	ote(s)
WIA Adult Program	17.258	Department of Labor	DCA20001	0.0	361.0	361.0 1, 2, 3, 6	

To prepare workers -- particularly disadvantaged, low-skilled, and underemployed adults -- for good jobs by providing job search assistance and training. Program performance is measured by entry into unsubsidized employment, retention in unsubsidized employment, and earnings. The program serves individuals and helps employers meet their workforce needs. The employment goals will be measured using the Unemployment Insurance Wage Records Information System and customer satisfaction goals will be measured by sampling.

Performance Measures	<u>2019</u>	<u>2020</u>	<u>2021</u>
Number of inmate students who completed a coding programming certificate.	0	0	120
Total number of inmate students who completed a coding programming certificate. Day by Inmate Programs and Reentry staff.	ta to be provide	d	

**Agency:** Department of Corrections

Grant/Project and Description	CFDA Grantor	AFIS ID	2019 Received	2020 Est. Rev.	2021 Est. Rev. Footnote(s)
	Total (Available/Received)	_	7,954.4	9,203.0	8,482.9
	2019 Uses of Funds				
	FTE		12.0	•	
	Personal Services		526.3		
	Employee-Related Expenditures		191.0		
	All Other Operating Expenditures		7,921.4		
	Subtotal		8,638.7		
	Land Acquisition and Capital Projects		0.0		
	Pass-Through Funds		0.0		
	<b>Total Uses of Funds</b>		<b>8,638.7</b> 16		

**Agency:** Criminal Justice Commission

Grant/Project and Description	CFDA	Grantor	AFIS ID	2019 Received	2020 Est. Rev.	2021 Est. Rev.	. Footnote(s)
Edward Byrne Memorial Justice Assistance Grant Program	16.738	Department of Justice	JC15005CJ	***	0.0	0.0	2, 4, 6, 8
JAG funds support all components of the criminal justice system from prevention and domestic violence programs, courts, corrections, treat funded projects may address crime through the provision of services improving the effectiveness and efficiency of criminal justice systems.	tment, and directly to	justice information sharing individuals and/or commun	initiatives. JAG				
Performance Measures		<u>2019</u>	2020	<u>2021</u>			
Increase the support of design, development and implementation of justice record systems in Arizona through sub-awards to criminal juagencies. (# of grants)		1	1	0			
Criminal Justice Record System projects are critical to move Arizo current, complete, accurate and reliable record information. Perfort through sub-grantee progress reports, demonstration		•					
Edward Byrne Memorial Justice Assistance Grant Program  LAG funds support all components of the criminal justice system from	16.738	Department of Justice	JC15019CJ	***	0.0	0.0	2, 6

JAG funds support all components of the criminal justice system from multijurisdictional drug and gang task forces to crime prevention and domestic violence programs, courts, corrections, treatment, and justice information sharing initiatives. JAG funded projects may address crime through the provision of services directly to individuals and/or communities and by improving the effectiveness and efficiency of criminal justice systems, processes, and procedures.

Performance Measures	<u>2019</u>	<u>2020</u>	<u>2021</u>
Increase the support of design, development and implementation of criminal justice record systems in Arizona through sub-awards to criminal justice agencies. (# of grants)	1	1	1
Criminal Justice Record System projects are critical to move Arizona forward in its abscurrent, complete, accurate and reliable record information. Performance measures will through sub-grantee progress reports, demonstration		2	

**Agency:** Criminal Justice Commission

				2019	2020	2021
Grant/Project and Description	CFDA	Grantor	AFIS ID	Received	Est. Rev.	Est. Rev. Footnote(s)
			_			
Edward Byrne Memorial Justice Assistance Grant Program	16.738	<b>Department of Justice</b>	JC18001CJ	0.0	0.0	$0.0^{-2,6}$

JAG funds support all components of the criminal justice system from multijurisdictional drug and gang task forces to crime prevention and domestic violence programs, courts, corrections, treatment, and justice information sharing initiatives. JAG funded projects may address crime through the provision of services directly to individuals and/or communities and by improving the effectiveness and efficiency of criminal justice systems, processes, and procedures.

Performance Measures	<u>2019</u>	<u>2020</u>	<u>2021</u>
Increase the support of design, development and implementation of criminal justice record systems in Arizona through sub-awards to criminal justice agencies. (# of grants).	1		3
Criminal Justice Record System projects are critical to move Arizona forward in its a current, complete, accurate and reliable record information. Performance measures withrough sub-grantee progress reports, demonstration		e	

**Agency:** Criminal Justice Commission

				2019	2020	2021
Grant/Project and Description	CFDA	Grantor	AFIS ID	Received	Est. Rev.	Est. Rev. Footnote(s)
National Criminal History Improvement Program (NCHIP)	16.554	Department of Justice	JCA14001	0.0	0.0	$0.0^{-2, 4, 6, 8}$

To enhance the quality and completeness of the nation's criminal history record systems; to provide financial and technical assistance to states and tribes for the establishment or improvement of computerized criminal history record systems and in their efforts to collect data on stalking and domestic violence; to improve data accessibility and support data transmissions to national systems will permit the immediate identification of persons who are prohibited from purchasing firearms, are subject to domestic violence protective orders, or are ineligible to hold positions of responsibility involving children, the elderly, or the disabled; to develop and improve the processes for identifying, classifying, collecting, and entering data regarding stalking and domestic violence into local, state, and national crime information databases; to ensure that criminal justice systems are designed, implemented, or upgraded to be compliant where applicable, with the FBI operated National Instant Criminal Background Check System and Interstate Automated Fingerprint Identification System, meet other applicable statewide or regional criminal justice information sharing standards and plans; and, build upon ongoing efforts so as to support the wide range of technology based, criminal justice information, identification, and communications needs.

Performance Measures	<u>2019</u>	<u>2020</u>	<u>2021</u>
To improve criminal history record systems in Arizona to support background checks to identify ineligible persons to hold positions with children, the elderly, or the disabled as well as firearm purchasers (# of Inquiries).	420000	420000	N/A
State will provide number of National Instant Criminal Background Check System (N made during the Federal Fiscal Year in Arizona.	TICS) inquiries		

**Agency: Criminal Justice Commission** 

				2019	2020	2021
Grant/Project and Description	CFDA	Grantor	AFIS ID	Received	Est. Rev.	Est. Rev. Footnote(s)
NICS Act Record Improvement Program	16.813	<b>Department of Justice</b>	JCA14002	0.0	0.0	$0.0^{-2, 4, 6, 8}$

To improve the FBI's National Instant Criminal Background Check System (NICS) by providing assistance to states to improve the completeness, automation and transmittal to state and federal systems the records utilized by the NICS. Such records include criminal history records, records of felony convictions, warrants, records of protective orders, convictions for misdemeanor involving domestic violence and stalking, records of mental health adjudications, and others, which may disqualify an individual from possessing or receiving a firearm under federal law. Helping states to automate these records will also reduce delays for law-abiding gun purchasers.

The NICS Improvement Act amends the Brady Handgun Violence Prevention Act of 1993 ("the Brady Act") (Public Law 103-159), under which the Attorney General established NICS. The Brady Act requires Federal Firearms Licensees (FFLs) to contact the NICS before transferring a firearm to an unlicensed person for information on whether the proposed transferee is prohibited from receiving or possessing a firearm under state or federal law. The NICS Improvement Act was enacted in the wake of the April 2007 shooting tragedy at Virginia Tech. The Virginia Tech shooter was able to purchase firearms from an FFL because information about his prohibiting mental health history was not available to the NICS and the system was therefore unable to deny the transfer of the firearms used in the shootings.

The Act seeks to address the gap in information available to NICS about such prohibiting mental health adjudications and commitments and other prohibiting backgrounds. Filling these information gaps will better enable the system to operate as intended to keep guns out of the hands of persons prohibited by federal or state law from receiving or possessing firearms.

The Act authorized two grant programs to assist states in providing certain information to the NICS, and prescribes grant penalties for non-compliance with the Act's record completeness goals. Pursuant to the Act, there are certain conditions, described below, that a state must satisfy in advance of receiving grants under the Act. The NICS Improvement Act has provisions that require states to meet specified goals for completeness of the records submitted to the Attorney General on individuals prohibited by federal law from possessing firearms. The records covered include automated information needed by the NICS to identify felony convictions, felony indictments, fugitives from justice, drug arrests and convictions, prohibiting mental health adjudications and commitments, domestic violence protection orders, and misdemeanor crimes of domestic violence.

The Act provides for a number of incentives for states to meet the goals it sets for greater record completeness. First, the Act allows states to obtain a waiver, beginning in 2011, of the state matching requirement under the National Criminal

Agency: **Criminal Justice Commission** 

backlog in DNA evidence eating analysis, (# of cases waiting DNA analysis /

Grantees will report the number of backlogged DNA cases at the beginning and end of grant period.

backlogged)

Grant/Project and Description	CFDA	Grantor	AFIS ID	2019 Received	2020 Est. Rev.	2021 Est. Rev.	Footnote(s)
NICS Act Record Improvement Program History Improvement Program (NCHIP) grant program, if a state p	16.813	Department of Justice		0.0	0.0	0.0	2, 4, 6, 8
persons in specified prohibited categories. Second, the Act authorize the Act, are being administered consistent with NCHIP, for state exinformation automation and identification technologies for timely second information relevant to NICS checks. Finally, the Act provides for Grant (JAG) program grant penalties, beginning 3 years after enact completeness requirements within certain timeframes: after 3 years percent completeness; after 5 years, 4 percent may be withheld in the years, 5 percent shall be withheld in the case of less than 90 percent waived if there is substantial evidence of the state making a reasonal	tees grant progression of discretionary ment, for non, 3 percent ments case of less tompleteness.	grams described herein, what described herein, what described herein, what described agencies to establish final criminal record disposand mandatory Byrne Just accompliance with specified ay be withheld in the case as than 70 percent complete se (although the mandatory)	ich, pursuant to th and upgrade ositions and other ice Assistance d record of less than 50 oness; and after	er 10			
Performance Measures  Number of criminal justice FDR documents rejected by DPS.		<u>2019</u>	<u>2020</u>	2021			
Number of criminal justice FDR documents rejected by DPS. Im Background Checks in AZ	proving Com	pleteness of Firearm					
DNA Backlog Reduction Program	16.741	Department of Justice	JCA14003	0.0	0.0	0.0	2, 4, 6, 8
To assist eligible States and units of local government to process, redatabase samples, and to increase the capacity of public forensic D DNA samples, thereby helping to reduce the number of forensic D.	NA and DNA	A database laboratories to p	process more				
Performance Measures		<u>2019</u>	2020	2021			
To increase the laboratory's capacity to process DNA evidence an	d to reduce the	he 0		N/A			

Federal Operating Budget Detail Page 124

**Agency: Criminal Justice Commission** 

				2019	2020	2021
Grant/Project and Description	CFDA	Grantor	AFIS ID	Received	Est. Rev.	Est. Rev. Footnote(s)
NICS Act Record Improvement Program	16.813	<b>Department of Justice</b>	JCA15009	0.0	0.0	$0.0^{-2, 4, 6}$

To improve the FBI's National Instant Criminal Background Check System (NICS) by providing assistance to states to improve the completeness, automation and transmittal to state and federal systems the records utilized by the NICS. Such records include criminal history records, records of felony convictions, warrants, records of protective orders, convictions for misdemeanor involving domestic violence and stalking, records of mental health adjudications, and others, which may disqualify an individual from possessing or receiving a firearm under federal law. Helping states to automate these records will also reduce delays for law-abiding gun purchasers.

The NICS Improvement Act amends the Brady Handgun Violence Prevention Act of 1993 ("the Brady Act") (Public Law 103-159), under which the Attorney General established NICS. The Brady Act requires Federal Firearms Licensees (FFLs) to contact the NICS before transferring a firearm to an unlicensed person for information on whether the proposed transferee is prohibited from receiving or possessing a firearm under state or federal law. The NICS Improvement Act was enacted in the wake of the April 2007 shooting tragedy at Virginia Tech. The Virginia Tech shooter was able to purchase firearms from an FFL because information about his prohibiting mental health history was not available to the NICS and the system was therefore unable to deny the transfer of the firearms used in the shootings.

The Act seeks to address the gap in information available to NICS about such prohibiting mental health adjudications and commitments and other prohibiting backgrounds. Filling these information gaps will better enable the system to operate as intended to keep guns out of the hands of persons prohibited by federal or state law from receiving or possessing firearms.

The Act authorized two grant programs to assist states in providing certain information to the NICS, and prescribes grant penalties for non-compliance with the Act's record completeness goals. Pursuant to the Act, there are certain conditions, described below, that a state must satisfy in advance of receiving grants under the Act. The NICS Improvement Act has provisions that require states to meet specified goals for completeness of the records submitted to the Attorney General on individuals prohibited by federal law from possessing firearms. The records covered include automated information needed by the NICS to identify felony convictions, felony indictments, fugitives from justice, drug arrests and convictions, prohibiting mental health adjudications and commitments, domestic violence protection orders, and misdemeanor crimes of domestic violence.

The Act provides for a number of incentives for states to meet the goals it sets for greater record completeness. First, the Act allows states to obtain a waiver, beginning in 2011, of the state matching requirement under the National Criminal

**Agency: Criminal Justice Commission** 

				2019	2020	2021
Grant/Project and Description	CFDA	Grantor	AFIS ID	Received	Est. Rev.	Est. Rev. Footnote(s)
NICS Act Record Improvement Program	16.813	<b>Department of Justice</b>	JCA15009	0.0	0.0	$0.0^{-2, 4, 6}$

History Improvement Program (NCHIP) grant program, if a state provides at least 90 percent of its records identifying persons in specified prohibited categories. Second, the Act authorizes grant programs described herein, which, pursuant to the Act, are being administered consistent with NCHIP, for state executive and judicial agencies to establish and upgrade information automation and identification technologies for timely submission of final criminal record dispositions and other information relevant to NICS checks. Finally, the Act provides for discretionary and mandatory Byrne Justice Assistance Grant (JAG) program grant penalties, beginning 3 years after enactment, for non-compliance with specified record completeness requirements within certain timeframes: after 3 years, 3 percent may be withheld in the case of less than 50 percent completeness; after 5 years, 4 percent may be withheld in the case of less than 70 percent completeness; and after 10 years, 5 percent shall be withheld in the case of less than 90 percent completeness (although the mandatory reduction can be waived if there is substantial evidence of the state making a reasonable effort to comply).

Performance Measures	<u>2019</u>	2020	<u>2021</u>
Fingerprint cards sorted for NICS charges.	10,929	10875	5874
Fingerprint cards sorted for NICS charges. Improving Completeness of Firear AZ	rm Background Checks i	n	

**Agency: Criminal Justice Commission** 

				2019	2020	2021
Grant/Project and Description	CFDA	Grantor	AFIS ID	Received	Est. Rev.	Est. Rev. Footnote(s)
NICS Act Record Improvement Program	16.813	<b>Department of Justice</b>	JCA15010	0.0	0.0	$0.0^{-2, 4, 6, 8}$

To improve the FBI's National Instant Criminal Background Check System (NICS) by providing assistance to states to improve the completeness, automation and transmittal to state and federal systems the records utilized by the NICS. Such records include criminal history records, records of felony convictions, warrants, records of protective orders, convictions for misdemeanor involving domestic violence and stalking, records of mental health adjudications, and others, which may disqualify an individual from possessing or receiving a firearm under federal law. Helping states to automate these records will also reduce delays for law-abiding gun purchasers.

The NICS Improvement Act amends the Brady Handgun Violence Prevention Act of 1993 ("the Brady Act") (Public Law 103-159), under which the Attorney General established NICS. The Brady Act requires Federal Firearms Licensees (FFLs) to contact the NICS before transferring a firearm to an unlicensed person for information on whether the proposed transferee is prohibited from receiving or possessing a firearm under state or federal law. The NICS Improvement Act was enacted in the wake of the April 2007 shooting tragedy at Virginia Tech. The Virginia Tech shooter was able to purchase firearms from an FFL because information about his prohibiting mental health history was not available to the NICS and the system was therefore unable to deny the transfer of the firearms used in the shootings.

The Act seeks to address the gap in information available to NICS about such prohibiting mental health adjudications and commitments and other prohibiting backgrounds. Filling these information gaps will better enable the system to operate as intended to keep guns out of the hands of persons prohibited by federal or state law from receiving or possessing firearms.

The Act authorized two grant programs to assist states in providing certain information to the NICS, and prescribes grant penalties for non-compliance with the Act's record completeness goals. Pursuant to the Act, there are certain conditions, described below, that a state must satisfy in advance of receiving grants under the Act. The NICS Improvement Act has provisions that require states to meet specified goals for completeness of the records submitted to the Attorney General on individuals prohibited by federal law from possessing firearms. The records covered include automated information needed by the NICS to identify felony convictions, felony indictments, fugitives from justice, drug arrests and convictions, prohibiting mental health adjudications and commitments, domestic violence protection orders, and misdemeanor crimes of domestic violence.

The Act provides for a number of incentives for states to meet the goals it sets for greater record completeness. First, the Act allows states to obtain a waiver, beginning in 2011, of the state matching requirement under the National Criminal

**Agency: Criminal Justice Commission** 

Grant/Project and Description	CFDA	Grantor	AFIS ID	2019 Received	2020 Est. Rev.	2021 Est. Rev.	Footnote(s)
NICS Act Record Improvement Program  History Improvement Program (NCHIP) grant program, if a state propersons in specified prohibited categories. Second, the Act authorize the Act, are being administered consistent with NCHIP, for state exe information automation and identification technologies for timely sul information relevant to NICS checks. Finally, the Act provides for digrant (JAG) program grant penalties, beginning 3 years after enacting completeness requirements within certain timeframes: after 3 years, 3 percent completeness; after 5 years, 4 percent may be withheld in the years, 5 percent shall be withheld in the case of less than 90 percent waived if there is substantial evidence of the state making a reasonable	s grant prog cutive and j bmission of scretionary tent, for nor 3 percent m e case of les completene	grams described herein, which indicial agencies to establish final criminal record disposand mandatory Byrne Justa-compliance with specifical ay be withheld in the case as than 70 percent completes (although the mandatory).	s identifying nich, pursuant t sh and upgrade ositions and ott tice Assistance d record of less than 50 eness; and after	o ner	0.0	0.0	2, 4, 6, 8
Performance Measures Felony convictions rejected by ACCH and sent to NICS Improving Completeness of Firearm Background Checks in AZ		<u>2019</u> 0	<u>2020</u> 50	2021			
State Justice Statistics Program for Statistical Analysis Centers To provide financial and technical assistance to state governments for Centers (SACs) to collect, analyze, and disseminate justice statistics.  Performance Measures Number of research reports produced (# of reports). The number of research reports produced is a measure of how the finish policymakers, practitioners, and the public.	or the establ	2 <u>019</u> 0			0.0	0.0	2, 4, 6, 8

**Agency:** Criminal Justice Commission

Grant/Project and Description	CFDA	Grantor	AFIS II	2019 Received	2020 Est. Rev.	2021 Est. Rev.	Footnote(s)
Crime Victim Compensation	16.576	Department of Justice	JCA1501	0.0	0.0	0.0	2, 4, 6, 8
The Office for Victims of Crime (OVC), Department of Justice, addrogram. OVC annually awards a grant to each state, the District of Commonwealth of Puerto Rico to support state crime victim comper the expenses resulting from crimes involving violence or abuse.	Columbia, ti	he U.S. Virgin Islands, and	the				
Performance Measures		2019	<u>2020</u>	<u>2021</u>			
Length of time to process victim compensation claims (in weeks).		8	8	0			
The length of time to process a claim is used to determine the effic county programs. This measure is calculated by the number of wee county program and determination by the compensat	•						
Edward Byrne Memorial Justice Assistance Grant Program  JAG funds support all components of the criminal justice system fro	16.738 m multijuris	Department of Justice		•	0.0	0.0	2, 4, 6

JAG funds support all components of the criminal justice system from multijurisdictional drug and gang task forces to crime prevention and domestic violence programs, courts, corrections, treatment, and justice information sharing initiatives. JAG funded projects may address crime through the provision of services directly to individuals and/or communities and by improving the effectiveness and efficiency of criminal justice systems, processes, and procedures.

Performance Measures	2019	<u>2020</u>	<u>2021</u>
Number of local initiatives implemented (# of Initiatives)	34	34	N/A
The purpose of the outcome indicator is to measure accountability. Appropriate for graareas that use JAG funds for system improvement. Report the number of local initiativ such as programs or task force operations.		e	

**Agency: Criminal Justice Commission** 

				201	9	2020	2021	
Grant/Project and Description	CFDA	Grantor	AFIS ID	Receiv	ved	Est. Rev.	Est. Rev.	Footnote(s)
Vision 21	6.826	Department of Justice	JCA16001	l	0.0	0.0	0.0	2, 4, 6, 8
There are several objectives related to Vision 21. These include: (1) Trib and enhancing the provision of direct victim services; and (3) Providing legal issues through a broad and coordinated community network of "wra jurisdictions build their technological infrastructure in order to improve providing the services."	funding aparoun	to the States to address vid d" pro bono legal services	etims' multiple and to help	_				
Performance Measures		<u>2019</u>	<u>2020</u>	<u>2021</u>				
Design and implement a crime victim compensation program data ware improve reporting of program activity data.	ehouse to	0	1	N/A				
National Criminal History Improvement Program (NCHIP) 16	6.554	Department of Justice	JCA16002	2	0.0	0.0	0.0	2, 4, 6

To enhance the quality and completeness of the nation's criminal history record systems; to provide financial and technical assistance to states and tribes for the establishment or improvement of computerized criminal history record systems and in their efforts to collect data on stalking and domestic violence; to improve data accessibility and support data transmissions to national systems will permit the immediate identification of persons who are prohibited from purchasing firearms, are subject to domestic violence protective orders, or are ineligible to hold positions of responsibility involving children, the elderly, or the disabled; to develop and improve the processes for identifying, classifying, collecting, and entering data regarding stalking and domestic violence into local, state, and national crime information databases; to ensure that criminal justice systems are designed, implemented, or upgraded to be compliant where applicable, with the FBI operated National Instant Criminal Background Check System and Interstate Automated Fingerprint Identification System, meet other applicable statewide or regional criminal justice information sharing standards and plans; and, build upon ongoing efforts so as to support the wide range of technology based, criminal justice information, identification, and communications needs.

Performance Measures	<u>2019</u>	<u>2020</u>	<u>2021</u>
To improve criminal history record systems in Arizona to support background checks to identify ineligible persons to hold positions with children, the elderly, or the disabled as well as firearm purchasers (# of Inquiries).	420000	40000	20000
State will provide number of National Instant Criminal Background Check System (National Grande during the Federal Fiscal Year in Arizona.	VICS) inquiries		

**Agency:** Criminal Justice Commission

				2019	2020	2021
Grant/Project and Description	CFDA	Grantor	AFIS ID	Received	Est. Rev.	Est. Rev. Footnote(s)
National Criminal History Improvement Program (NCHIP)	16.554	<b>Department of Justice</b>	JCA16003	0.0	0.0	$0.0^{-2, 4, 6, 8}$

To enhance the quality and completeness of the nation's criminal history record systems; to provide financial and technical assistance to states and tribes for the establishment or improvement of computerized criminal history record systems and in their efforts to collect data on stalking and domestic violence; to improve data accessibility and support data transmissions to national systems will permit the immediate identification of persons who are prohibited from purchasing firearms, are subject to domestic violence protective orders, or are ineligible to hold positions of responsibility involving children, the elderly, or the disabled; to develop and improve the processes for identifying, classifying, collecting, and entering data regarding stalking and domestic violence into local, state, and national crime information databases; to ensure that criminal justice systems are designed, implemented, or upgraded to be compliant where applicable, with the FBI operated National Instant Criminal Background Check System and Interstate Automated Fingerprint Identification System, meet other applicable statewide or regional criminal justice information sharing standards and plans; and, build upon ongoing efforts so as to support the wide range of technology based, criminal justice information, identification, and communications needs.

Performance Measures	<u>2019</u>	<u>2020</u>	<u>2021</u>
To improve criminal history record systems in Arizona to support background checks to identify ineligible persons to hold positions with children, the elderly, or the disabled as well as firearm purchasers (# of Inquiries).	336,042	334000	N/A
State will provide number of National Instant Criminal Background Check System (National during the Federal Fiscal Year in Arizona.	IICS) inquiries		

**Agency: Criminal Justice Commission** 

				2019	2020	2021
Grant/Project and Description	CFDA	Grantor	AFIS ID	Received	Est. Rev.	Est. Rev. Footnote(s)
NICS Act Record Improvement Program	16.813	<b>Department of Justice</b>	JCA16004	0.0	0.0	$0.0^{-2, 4, 6}$

To improve the FBI's National Instant Criminal Background Check System (NICS) by providing assistance to states to improve the completeness, automation and transmittal to state and federal systems the records utilized by the NICS. Such records include criminal history records, records of felony convictions, warrants, records of protective orders, convictions for misdemeanor involving domestic violence and stalking, records of mental health adjudications, and others, which may disqualify an individual from possessing or receiving a firearm under federal law. Helping states to automate these records will also reduce delays for law-abiding gun purchasers.

The NICS Improvement Act amends the Brady Handgun Violence Prevention Act of 1993 ("the Brady Act") (Public Law 103-159), under which the Attorney General established NICS. The Brady Act requires Federal Firearms Licensees (FFLs) to contact the NICS before transferring a firearm to an unlicensed person for information on whether the proposed transferee is prohibited from receiving or possessing a firearm under state or federal law. The NICS Improvement Act was enacted in the wake of the April 2007 shooting tragedy at Virginia Tech. The Virginia Tech shooter was able to purchase firearms from an FFL because information about his prohibiting mental health history was not available to the NICS and the system was therefore unable to deny the transfer of the firearms used in the shootings.

The Act seeks to address the gap in information available to NICS about such prohibiting mental health adjudications and commitments and other prohibiting backgrounds. Filling these information gaps will better enable the system to operate as intended to keep guns out of the hands of persons prohibited by federal or state law from receiving or possessing firearms.

The Act authorized two grant programs to assist states in providing certain information to the NICS, and prescribes grant penalties for non-compliance with the Act's record completeness goals. Pursuant to the Act, there are certain conditions, described below, that a state must satisfy in advance of receiving grants under the Act. The NICS Improvement Act has provisions that require states to meet specified goals for completeness of the records submitted to the Attorney General on individuals prohibited by federal law from possessing firearms. The records covered include automated information needed by the NICS to identify felony convictions, felony indictments, fugitives from justice, drug arrests and convictions, prohibiting mental health adjudications and commitments, domestic violence protection orders, and misdemeanor crimes of domestic violence.

The Act provides for a number of incentives for states to meet the goals it sets for greater record completeness. First, the Act allows states to obtain a waiver, beginning in 2011, of the state matching requirement under the National Criminal

**Agency: Criminal Justice Commission** 

Grant/Project and Description	CFDA	Grantor	AFIS ID	201 Recei		2020 Est. Rev.	2021 Est. Rev.	Footnote(s)
NICS Act Record Improvement Program	16.813	Department of Justice	JCA1600	4	0.0	0.0	0.0	2, 4, 6
History Improvement Program (NCHIP) grant program, if a state propersons in specified prohibited categories. Second, the Act authorize the Act, are being administered consistent with NCHIP, for state exe information automation and identification technologies for timely sulinformation relevant to NICS checks. Finally, the Act provides for discont (JAG) program grant penalties, beginning 3 years after enacting completeness requirements within certain timeframes: after 3 years, 3 percent completeness; after 5 years, 4 percent may be withheld in the years, 5 percent shall be withheld in the case of less than 90 percent waived if there is substantial evidence of the state making a reasonable	es grant prog cutive and j bmission of iscretionary nent, for non 3 percent made case of les completenes	grams described herein, wh udicial agencies to establic final criminal record disp- and mandatory Byrne Just a-compliance with specifie ay be withheld in the case is than 70 percent complete ss (although the mandatory	nich, pursuant is and upgrade ositions and ot tice Assistance d record of less than 50 eness; and afte	her 10				
Performance Measures		2019	2020	2021				
Number of fingerprint cards imaged into criminal history records		109,489	107895	72589				
Goal is to image 283,410 fingerprint cards into criminal history recavailable to NCIC	ords to mak	te records immediately						
Residential Substance Abuse Treatment for State Prisoners  The Residential Substance Abuse Treatment (RSAT) for State Prison develop and implement substance abuse treatment programs in state.	_		vernments to		0.0	0.0	0.0	2, 4, 6, 8

The Residential Substance Abuse Treatment (RSAT) for State Prisoners Program helps states and local governments to develop and implement substance abuse treatment programs in state and local correctional and detention facilities and to create and maintain community-based aftercare services for offenders.

Performance Measures	<u>2019</u>	2020	<u>2021</u>
The percent of offenders who completed the RSAT program and have passed drug testing (as a percentage)	80	82	N/A
Total number of offenders completing the program and passing drug testing/total num completing the program and drug tested.	nber of offenders		

**Agency:** Criminal Justice Commission

Grant/Project and Description	CFDA	Grantor	AFIS ID	2019 Received	2020 Est. Rev.	2021 Est. Rev.	Footnote(s)
State Justice Statistics Program for Statistical Analysis Centers	16.550	Department of Justice	JCA16006	0.0	0.0	0.0	2, 4, 6, 8
To provide financial and technical assistance to state governments for Centers (SACs) to collect, analyze, and disseminate justice statistics.	r the establ	ishment and operation of S	Statistical Analy	sis			
Performance Measures		<u>2019</u>	2020	2021			
Number of research reports produced (# of reports)		0	1				
The number of research reports produced is a measure of how the fi with policymakers, practitioners, and the public.	ndings fror	m this research is shared					
Edward Byrne Memorial Justice Assistance Grant Program	16.738	Department of Justice	JCA16008	0.0	0.0	0.0	2, 4

JAG funds support all components of the criminal justice system from multijurisdictional drug and gang task forces to crime prevention and domestic violence programs, courts, corrections, treatment, and justice information sharing initiatives. JAG funded projects may address crime through the provision of services directly to individuals and/or communities and by improving the effectiveness and efficiency of criminal justice systems, processes, and procedures.

Performance Measures	<u>2019</u>	<u>2020</u>	<u>2021</u>
Number of local initiatives implemented (# of Initiatives)	N/A	33	30
The purpose of the outcome indicator is to measure accountability. Appropriate for granareas that use JAG funds for system improvement. Report the number of local initiative such as programs or task force operations.		e	

**Agency:** Criminal Justice Commission

Grant/Project and Description	CFDA	Grantor	AFIS ID	2019 Received	2020 Est. Rev.	2021 Est. Rev.	Footnote(s)
Edward Byrne Memorial Justice Assistance Grant Program	16.738	Department of Justice	JCA16008CJ	0.0	0.0	0.0	2, 6
JAG funds support all components of the criminal justice system fro prevention and domestic violence programs, courts, corrections, trea funded projects may address crime through the provision of services improving the effectiveness and efficiency of criminal justice system	tment, and j directly to	justice information sharing individuals and/or community	initiatives. JAG				
Performance Measures		<u>2019</u>	2020 2	2021			
Increase the support of design, development and implementation of justice record systems in Arizona through sub-awards to criminal juagencies. (# of grants)				1			
Criminal Justice Record System projects are critical to move Arizo current, complete, accurate and reliable record information. Perfort through sub-grantee progress reports, demonstration		•					
Crime Victim Compensation  The Office for Victims of Crime (OVC) Department of Justice, addr.	16.576	Department of Justice	JCA16009	0.0	0.0	0.0	2, 4, 6

The Office for Victims of Crime (OVC), Department of Justice, administers the Crime Victim Compensation formula grant program. OVC annually awards a grant to each state, the District of Columbia, the U.S. Virgin Islands, and the Commonwealth of Puerto Rico to support state crime victim compensation programs. These programs help pay for some of the expenses resulting from crimes involving violence or abuse.

Performance Measures	<u>2019</u>	<u>2020</u>	<u>2021</u>
Length of time to process victim compensation claims (in weeks).	8	8	8
The length of time to process a claim is used to determine the efficiency of the claims process. This measure is calculated by the number of weeks between applicat county program and determination by the compensat			

**Agency:** Criminal Justice Commission

				2019	2020	2021
Grant/Project and Description	CFDA	Grantor	AFIS ID	Received	Est. Rev.	Est. Rev. Footnote(s)
Paul Coverdell Forensic Sciences Improvement Grant Program	16.742	<b>Department of Justice</b>	JCA17001	0.0	0.0	$0.0^{-2, 4, 6, 8}$

To improve the quality and timeliness of forensic science and medical examiner services and/or to eliminate backlogs in the analysis of forensic evidence, including controlled substances, firearms examination, forensic pathology, latent prints, questioned documents, toxicology, and trace evidence for criminal justice purposes.

Performance Measures	<u>2019</u>	<u>2020</u>	<u>2021</u>
To improve the efficiency in processing evidence and to increase the level of professional standards for laboratory and medical examiner personnel. (# of cases waiting analysis/backlogged)	15,942	16052	
Grantees will report the number of backlogged cases at the beginning and end of grant of cases reported will reflect the number of backlogged cases at the end of the fiscal ye	*	er	

**Agency: Criminal Justice Commission** 

Grant/Project and Description	CFDA	Grantor	AFIS I	D Receive		2020 Est. Rev.	2021 Est. Rev.	Footnote(s)
National Criminal History Improvement Program (NCHIP)	16.554	Department of Justice	JCA170	004	0.0	0.0	0.0	2, 4, 6
To enhance the quality and completeness of the nation's criminal his assistance to states and tribes for the establishment or improvement their efforts to collect data on stalking and domestic violence; to improve to national systems will permit the immediate identification of person subject to domestic violence protective orders, or are ineligible to he elderly, or the disabled; to develop and improve the processes for id regarding stalking and domestic violence into local, state, and nation justice systems are designed, implemented, or upgraded to be complementant Criminal Background Check System and Interstate Automate applicable statewide or regional criminal justice information sharing as to support the wide range of technology based, criminal justice in	of computer prove data acons who are pold positions lentifying, clanal crime infiliant where a ged Fingerpring standards a	ized criminal history record coessibility and support date or	d systems ar ta transmissi g firearms, ar g children, the ntering data ure that crimerated Nation teet other congoing effo	nd in ons e ne ninal nal				
Performance Measures		2019	2020	2021				
To improve criminal history record systems in Arizona to support checks to identify ineligible persons to hold positions with children or the disabled as well as firearm purchasers (# of Inquiries).	_	7,						
State will provide number of National Instant Criminal Backgroun made during the Federal Fiscal Year in Arizona.	d Check Sys	tem (NICS) inquiries						
State Justice Statistics Program for Statistical Analysis Centers	16.550	Department of Justice	JCA170	005	0.0	0.0	0.0	2, 4, 6
To provide financial and technical assistance to state governments for Centers (SACs) to collect, analyze, and disseminate justice statistics		ishment and operation of S	tatistical An	alysis				
Performance Measures		<u>2019</u>	2020	<u>2021</u>				
Number of research reports produced. (# of reports).		0	1	1				
The number of research reports produced is a measure of how the with policymakers, practitioners, and the public.	findings fror	m this research is shared						

**Agency: Criminal Justice Commission** 

				2019	2020	2021
Grant/Project and Description	<b>CFDA</b>	Grantor	AFIS ID	Received	Est. Rev.	Est. Rev. Footnote(s)
Postconviction Testing of DNA Evidence to Exonerate the Innocent	16.820	Department of Justice	JCA17007	0.0	0.0	0.0 2, 4, 6

This program offers assistance to States to help defray the costs associated with postconviction DNA testing of cases of violent felony offenses where actual innocence might be demonstrated. Specifically, funding may be used to review postconviction cases of violent felony offenses (as defined by State law), and to locate and analyze biological evidence samples associated with these cases. Where a strong justification is provided, a small percentage of Federal award funds (not to exceed 15 percent) may be used for permissible case identification activities. For the purposes of this program — • Case identification means performing outreach and/or initial screening activities, other than "case review" as defined below. designed to identify postconviction cases of violent felony offenses (as defined by State law) where DNA analysis might demonstrate actual innocence. Permissible outreach and initial screening mechanisms are face-to-face meetings, closedcircuit television meetings, eligibility letters/questionnaires/applications, telephone calls, and computerized searches of state court records. • Case review means review of files or documentation of postconviction cases of violent felony offenses (as defined by State law) by appropriate persons (e.g., prosecutors, public defenders, law enforcement personnel, and medical examiners) to determine whether biological evidence exists that might, through DNA analysis, demonstrate the actual innocence of the person previously convicted. • Locate evidence means seeking to locate, following a case review, biological evidence that, through DNA analysis, might demonstrate actual innocence, through activities such as the searching of files, storage facilities, and evidence rooms. • DNA analysis of biological evidence includes the handling, screening, and DNA analysis of biological evidence located in connection with a case review. States receiving Postconviction DNA Testing Assistance funds are expected to--1. Review appropriate postconviction cases to identify those in which DNA testing could prove the actual innocence of a person convicted of a violent felony offense(s) as defined by State law. 2. Locate biological evidence associated with such postconviction cases. 3. Perform DNA analysis of appropriate biological evidence.

Performance Measures	2019	<u>2020</u>	<u>2021</u>
Number of Cases reviewed	50	48	50
The goal of this program is to identify the wrongfully convicted in Arizona whose corresulted from erroneous hair analysis testimony. The objectives include: (1) identify a suspect was identified through hair microscopy analy		e	

**Agency:** Criminal Justice Commission

Grant/Project and Description	CFDA	Grantor	AFIS ID	2019 Received	2020 Est. Rev.	2021 Est. Rev.	Footnote(s)
Residential Substance Abuse Treatment for State Prisoners  The Residential Substance Abuse Treatment (RSAT) for State Prisodevelop and implement substance abuse treatment programs in state	e and local co	1	vernments to	0.0	0.0	0.0	2, 4, 6
Performance Measures  The percent of offenders who completed the RSAT program and I drug testing (as a percentage).		2019 80	2020 82	<u>2021</u> 80			
Total number of offenders completing the program and passing dr completing the program and drug tested.	rug testing/to	tal number of offenders					
Crime Victim Compensation	16.576	Department of Justice	JCA17009	0.0	0.0	0.0	2, 4, 6

The Office for Victims of Crime (OVC), Department of Justice, administers the Crime Victim Compensation formula grant program. OVC annually awards a grant to each state, the District of Columbia, the U.S. Virgin Islands, and the Commonwealth of Puerto Rico to support state crime victim compensation programs. These programs help pay for some of the expenses resulting from crimes involving violence or abuse.

Performance Measures	<u>2019</u>	<u>2020</u>	<u>2021</u>
Length of time to process victim compensation claims (in weeks).	8	8	8
The length of time to process a claim is used to determine the efficiency of the claims procounty programs. This measure is calculated by the number of weeks between application county program and determination by the compensa	•	ne	

**Agency: Criminal Justice Commission** 

Grant/Project and Description	CFDA	Grantor	AFIS ID	2019 Received	2020 Est. Rev.	2021 Est. Rev.	Footnote(s)
Edward Byrne Memorial Justice Assistance Grant Program	16.738	Department of Justice	JCA1800	0.0	0.0	0.0	2, 4
JAG funds support all components of the criminal justice system from prevention and domestic violence programs, courts, corrections, treat funded projects may address crime through the provision of services improving the effectiveness and efficiency of criminal justice system.	tment, and j directly to i	ustice information sharing individuals and/or commun	initiatives. JA				
Performance Measures		<u>2019</u>	<u>2020</u>	<u>2021</u>			
Number of local initiatives implemented (# of initiatives).		N/A	30	30			
The purpose of the outcome indicator is to measure accountability. areas that use JAG funds for system improvement. Report the num such as programs or task force operations.							
Paul Coverdell Forensic Sciences Improvement Grant Program	16.742	Department of Justice	JCA1800	0.0	0.0	0.0	2, 4, 6

To improve the quality and timeliness of forensic science and medical examiner services and/or to eliminate backlogs in the analysis of forensic evidence, including controlled substances, firearms examination, forensic pathology, latent prints, questioned documents, toxicology, and trace evidence for criminal justice purposes.

Performance Measures	<u>2019</u>	<u>2020</u>	<u>2021</u>
Number of backlogged cases reported at beginning and end of grant period to reflect the number of backlogged cases at the end of the year.	0	0	17500
Grantees will report the number of backlogged cases at the beginning and end of gran of cases reported will reflect the number of backlogged cases at the end of the fiscal y		r	

**Agency: Criminal Justice Commission** 

				2019	2020	2021
Grant/Project and Description	CFDA	Grantor	AFIS ID	Received	Est. Rev.	Est. Rev. Footnote(s)
NICS Act Record Improvement Program	16.813	<b>Department of Justice</b>	JCA18004	0.0	0.0	$0.0^{-2,4}$

To improve the FBI's National Instant Criminal Background Check System (NICS) by providing assistance to states to improve the completeness, automation and transmittal to state and federal systems the records utilized by the NICS. Such records include criminal history records, records of felony convictions, warrants, records of protective orders, convictions for misdemeanor involving domestic violence and stalking, records of mental health adjudications, and others, which may disqualify an individual from possessing or receiving a firearm under federal law. Helping states to automate these records will also reduce delays for law-abiding gun purchasers.

The NICS Improvement Act amends the Brady Handgun Violence Prevention Act of 1993 ("the Brady Act") (Public Law 103-159), under which the Attorney General established NICS. The Brady Act requires Federal Firearms Licensees (FFLs) to contact the NICS before transferring a firearm to an unlicensed person for information on whether the proposed transferee is prohibited from receiving or possessing a firearm under state or federal law. The NICS Improvement Act was enacted in the wake of the April 2007 shooting tragedy at Virginia Tech. The Virginia Tech shooter was able to purchase firearms from an FFL because information about his prohibiting mental health history was not available to the NICS and the system was therefore unable to deny the transfer of the firearms used in the shootings.

The Act seeks to address the gap in information available to NICS about such prohibiting mental health adjudications and commitments and other prohibiting backgrounds. Filling these information gaps will better enable the system to operate as intended to keep guns out of the hands of persons prohibited by federal or state law from receiving or possessing firearms.

The Act authorized two grant programs to assist states in providing certain information to the NICS, and prescribes grant penalties for non-compliance with the Act's record completeness goals. Pursuant to the Act, there are certain conditions, described below, that a state must satisfy in advance of receiving grants under the Act. The NICS Improvement Act has provisions that require states to meet specified goals for completeness of the records submitted to the Attorney General on individuals prohibited by federal law from possessing firearms. The records covered include automated information needed by the NICS to identify felony convictions, felony indictments, fugitives from justice, drug arrests and convictions, prohibiting mental health adjudications and commitments, domestic violence protection orders, and misdemeanor crimes of domestic violence.

The Act provides for a number of incentives for states to meet the goals it sets for greater record completeness. First, the Act allows states to obtain a waiver, beginning in 2011, of the state matching requirement under the National Criminal

**Agency: Criminal Justice Commission** 

				2019	2020	2021
Grant/Project and Description	CFDA	Grantor	AFIS ID	Received	Est. Rev.	Est. Rev. Footnote(s)
NICS Act Record Improvement Program	16.813	<b>Department of Justice</b>	JCA18004	0.0	0.0	$0.0^{-2,4}$

History Improvement Program (NCHIP) grant program, if a state provides at least 90 percent of its records identifying persons in specified prohibited categories. Second, the Act authorizes grant programs described herein, which, pursuant to the Act, are being administered consistent with NCHIP, for state executive and judicial agencies to establish and upgrade information automation and identification technologies for timely submission of final criminal record dispositions and other information relevant to NICS checks. Finally, the Act provides for discretionary and mandatory Byrne Justice Assistance Grant (JAG) program grant penalties, beginning 3 years after enactment, for non-compliance with specified record completeness requirements within certain timeframes: after 3 years, 3 percent may be withheld in the case of less than 50 percent completeness; after 5 years, 4 percent may be withheld in the case of less than 70 percent completeness; and after 10 years, 5 percent shall be withheld in the case of less than 90 percent completeness (although the mandatory reduction can be waived if there is substantial evidence of the state making a reasonable effort to comply).

Performance Measures	<u>2019</u>	<u>2020</u>	<u>2021</u>
Image Fingerprint Cards into Criminal History Records	0	0	85685
Image fingerprint cards into criminal history records to make records immediately ava-	ilable to NCJC		

**Agency: Criminal Justice Commission** 

Grant/Project and Description	CFDA	Grantor	AFIS II	2019 Receiv		2020 Est. Rev.	2021 Est. Rev.	Footnote(s)
National Criminal History Improvement Program (NCHIP)	16.554	Department of Justice	JCA1800	05	0.0	0.0	0.0	2, 4
To enhance the quality and completeness of the nation's criminal his assistance to states and tribes for the establishment or improvement their efforts to collect data on stalking and domestic violence; to im to national systems will permit the immediate identification of person subject to domestic violence protective orders, or are ineligible to helderly, or the disabled; to develop and improve the processes for it regarding stalking and domestic violence into local, state, and nation justice systems are designed, implemented, or upgraded to be computant Criminal Background Check System and Interstate Automat applicable statewide or regional criminal justice information sharing as to support the wide range of technology based, criminal justice in	of computer prove data a ons who are p old positions dentifying, cl nal crime inf liant where a ed Fingerpring g standards a	rized criminal history reco- ccessibility and support da- prohibited from purchasings of responsibility involving assifying, collecting, and cormation databases; to en- applicable, with the FBI of the Identification System, indeplans; and, build upon	rd systems and ata transmission g firearms, are ag children, the entering data sure that crimi perated Nation neet other ongoing effor	d in ons e e e nal tal				
Performance Measures	irormation, r	2019	2020	2021				
National Instant Criminal Background Checks System inquiries		0	0	545				
State will provide number of National Criminal Background Chec the Federal Fiscal Year in Arizona	k System (N	ICS) inquiries made durin	g					
State Justice Statistics Program for Statistical Analysis Centers	16.550	Department of Justice	JCA1800	06	0.0	0.0	0.0	2, 6
To provide financial and technical assistance to state governments f Centers (SACs) to collect, analyze, and disseminate justice statistics		ishment and operation of S	Statistical Ana	lysis				
Performance Measures		<u>2019</u>	<u>2020</u>	<u>2021</u>				
Number of research reports produced (# of reports)		0	0	5				
The number of research reports produced is a measure of how the with policymakers, practitioners, and the public.	findings from	m this research is shared						

**Agency:** Criminal Justice Commission

Grant/Project and Description	CFDA	Grantor	AFIS ID	2019 Received	2020 Est. Rev.	2021 Est. Rev. 1	Footnote(s)
Grand Froject and Description	СТВП	Gruntor	71113 112				r outhore(s)
Residential Substance Abuse Treatment for State Prisoners	16.593	Department of Justice	JCA18008	0.0	0.0	0.0	2
The Residential Substance Abuse Treatment (RSAT) for State Priso develop and implement substance abuse treatment programs in state create and maintain community-based aftercare services for offender	and local co	1					
Performance Measures		<u>2019</u>	<u>2020</u>	<u>2021</u>			
The percent of offenders who completed the RSAT program and hadrug testing (as a percentage)	nave passed	0	0	80			
Total numbers of offenders completing the program and passing d completing the program and drug tested.	rug testing/to	otal number of offenders					
Edward Byrne Memorial Justice Assistance Grant Program  IAG funds support all components of the criminal justice system from	16.738	Department of Justice		0.0	0.0	0.0	2

JAG funds support all components of the criminal justice system from multijurisdictional drug and gang task forces to crime prevention and domestic violence programs, courts, corrections, treatment, and justice information sharing initiatives. JAG funded projects may address crime through the provision of services directly to individuals and/or communities and by improving the effectiveness and efficiency of criminal justice systems, processes, and procedures.

Performance Measures	<u>2019</u>	2020	2021
Number of local initiatives implemented		N/A	30
Number of local initiatives implemented (# of initiatives)			

**Agency:** Criminal Justice Commission

Grant/Project and Description	CFDA	Grantor	AFIS ID	2019 Received	2020 Est. Rev.	2021 Est. Rev.	. Footnote(s)
Residential Substance Abuse Treatment for State Prisoners	16.593	Department of Justice	JCA19002	0.0	0.0	704.9	2, 5, 6
The Residential Substance Abuse Treatment (RSAT) for State Prise develop and implement substance abuse treatment programs in state create and maintain community-based aftercare services for offender	e and local co	1					
Performance Measures		<u>2019</u>	2020	<u>2021</u>			
The percent of offenders who completed the RSAT program and l during drug testings (as a percentage)	have passed						
Total number of offenders completing the program and passing dr completing the program and drug tested.	rug testing/to	tal number of offenders					
Crime Victim Compensation	16.576	Department of Justice	JCA19004	0.0	0.0	0.0	2, 4, 6
The Office for Victims of Crime (OVC), Department of Justice, ad	lministers the	e Crime Victim Compensat	ion formula gra	nt			

The Office for Victims of Crime (OVC), Department of Justice, administers the Crime Victim Compensation formula grant program. OVC annually awards a grant to each state, the District of Columbia, the U.S. Virgin Islands, and the Commonwealth of Puerto Rico to support state crime victim compensation programs. These programs help pay for some of the expenses resulting from crimes involving violence or abuse.

Performance Measures	<u>2019</u>	2020	<u>2021</u>
Length of time to process victim compensation claims		8	8
Length of time to process victim compensation claims (in weeks)			

**Agency: Criminal Justice Commission** 

				2019	2020	2021
Grant/Project and Description	CFDA	Grantor	AFIS ID	Received	Est. Rev.	Est. Rev. Footnote(s)
Crime Victim Compensation	16.576	<b>Department of Justice</b>	JCA19005	0.0	0.0	$1,278.0^{-2,5,6}$

The Office for Victims of Crime (OVC), Department of Justice, administers the Crime Victim Compensation formula grant program. OVC annually awards a grant to each state, the District of Columbia, the U.S. Virgin Islands, and the Commonwealth of Puerto Rico to support state crime victim compensation programs. These programs help pay for some of the expenses resulting from crimes involving violence or abuse.

Performance Measures 2019 2020 2021

Length of time to process victim compensation claims (in weeks)

The length of time to process a claim is used to determine the efficiency of the claims process used only by county programs. This measure is calculated by the number of weeks between application receipt by the county program and determination by the com

**Agency: Criminal Justice Commission** 

				2019	2020	2021
Grant/Project and Description	CFDA	Grantor	AFIS ID	Received	Est. Rev.	Est. Rev. Footnote(s)
NICS Act Record Improvement Program	16.813	<b>Department of Justice</b>	JCA19009	0.0	0.0	$1,144.0$ $^{2,5,6}$

To improve the FBI's National Instant Criminal Background Check System (NICS) by providing assistance to states to improve the completeness, automation and transmittal to state and federal systems the records utilized by the NICS. Such records include criminal history records, records of felony convictions, warrants, records of protective orders, convictions for misdemeanor involving domestic violence and stalking, records of mental health adjudications, and others, which may disqualify an individual from possessing or receiving a firearm under federal law. Helping states to automate these records will also reduce delays for law-abiding gun purchasers.

The NICS Improvement Act amends the Brady Handgun Violence Prevention Act of 1993 ("the Brady Act") (Public Law 103-159), under which the Attorney General established NICS. The Brady Act requires Federal Firearms Licensees (FFLs) to contact the NICS before transferring a firearm to an unlicensed person for information on whether the proposed transferee is prohibited from receiving or possessing a firearm under state or federal law. The NICS Improvement Act was enacted in the wake of the April 2007 shooting tragedy at Virginia Tech. The Virginia Tech shooter was able to purchase firearms from an FFL because information about his prohibiting mental health history was not available to the NICS and the system was therefore unable to deny the transfer of the firearms used in the shootings.

The Act seeks to address the gap in information available to NICS about such prohibiting mental health adjudications and commitments and other prohibiting backgrounds. Filling these information gaps will better enable the system to operate as intended to keep guns out of the hands of persons prohibited by federal or state law from receiving or possessing firearms.

The Act authorized two grant programs to assist states in providing certain information to the NICS, and prescribes grant penalties for non-compliance with the Act's record completeness goals. Pursuant to the Act, there are certain conditions, described below, that a state must satisfy in advance of receiving grants under the Act. The NICS Improvement Act has provisions that require states to meet specified goals for completeness of the records submitted to the Attorney General on individuals prohibited by federal law from possessing firearms. The records covered include automated information needed by the NICS to identify felony convictions, felony indictments, fugitives from justice, drug arrests and convictions, prohibiting mental health adjudications and commitments, domestic violence protection orders, and misdemeanor crimes of domestic violence.

The Act provides for a number of incentives for states to meet the goals it sets for greater record completeness. First, the Act allows states to obtain a waiver, beginning in 2011, of the state matching requirement under the National Criminal

**Agency: Criminal Justice Commission** 

				2019	2020	2021	
Grant/Project and Description	CFDA	Grantor	AFIS ID	Received	Est. Rev.	Est. Rev.	Footnote(s)
NICS Act Record Improvement Program	16.813	Department of Justice	JCA19009	0.0	0.0	1,144.0	2, 5, 6
History Improvement Program (NCHIP) grant program, if a state program is specified prohibited categories. Second, the Act authorize the Act, are being administered consistent with NCHIP, for state exinformation automation and identification technologies for timely sinformation relevant to NICS checks. Finally, the Act provides for Grant (JAG) program grant penalties, beginning 3 years after enact completeness requirements within certain timeframes: after 3 years percent completeness; after 5 years, 4 percent may be withheld in the years, 5 percent shall be withheld in the case of less than 90 percent waived if there is substantial evidence of the state making a reasonal percent waived.	zes grant progression of discretionary ment, for nor, 3 percent ment case of less to completene	grams described herein, which judicial agencies to establish final criminal record disposity and mandatory Byrne Justic in-compliance with specified hay be withheld in the case of the second to be set than 70 percent completer is a second to the second t	ch, pursuant to a and upgrade sitions and other ce Assistance record f less than 50 ness; and after 10	0			
Performance Measures		<u>2019</u>	2020	2021			
Fingerprint cards sorted for NICS charges.							
Fingerprint cards sorted for NICS charges. Improving completen Arizona.	ess of Fireari	m Background Checks in					
Edward Byrne Memorial Justice Assistance Grant Program	16.738	Department of Justice	JCA19010	0.0	0.0	3,086.9	2, 5, 6
JAG funds support all components of the criminal justice system fr prevention and domestic violence programs, courts, corrections, tre funded projects may address crime through the provision of service improving the effectiveness and efficiency of criminal justice syste	eatment, and eatment to	justice information sharing i individuals and/or communi	nitiatives. JAG	2			
Performance Measures		<u>2019</u>	2020	2021			
Number of local initiatives implemented (# of initiatives)							
The purpose of the outcome indicator is to measure accountability areas that use JAG funds for system improvements. Report the number of such as programs or task force operations.	, ,,						

**Agency: Criminal Justice Commission** 

Grant/Project and Description	CFDA	Grantor	AFIS ID	2019 Received	2020 Est. Rev.	2021 Est. Rev.	Footnote(s)
Edward Byrne Memorial Justice Assistance Grant Program	16.738	Department of Justice	JCA20003	0.0	0.0	0.0	2, 4, 6
JAG funds support all components of the criminal justice system from prevention and domestic violence programs, courts, corrections, treatfunded projects may address crime through the provision of services improving the effectiveness and efficiency of criminal justice systems.	atment, and so	justice information sharing individuals and/or commun	initiatives. JAC				
Performance Measures		<u>2019</u>	<u>2020</u>	<u>2021</u>			
Yuma Police Department for National Integrated Ballistics Inform (NIBIN) Implementation Program	nation Netwo	ork 0	1	0			
Yuma Police Department National Integrated Ballistics Information	on Network l	Implementation Plan.					
	Total (Av	ailable/Received)	_	0.0	0.0	6,2	13.8
201	9 Uses of Fu	unds					
FTE	Ξ			0.0			
Pers	sonal Service	es		312.1			
Emp	ployee-Relat	ed Expenditures		111.0			
All	All Other Operating Expenditures						
	Subtotal			1,241.2			
Lan	d Acquisitio	n and Capital Projects		0.0			
Pass	s-Through F	unds		6,813.0			
	Total Uses	s of Funds		8,054.2			

Agency: Schools for the Deaf and the Blind

Grant/Project and Description	CFDA	Grantor	AFIS ID	2019 Received	2020 Est. Rev.	2021 Est. Rev.	Footnote(s)
Federal Reimbursement of Emergency Health Services Furnished to Undocumented Aliens	93.784	Department of Health and Human Services	308000	563.7	501.9	475.0	2
To reimburse eligible providers for their otherwise un-reimbursed conservices to undocumented and certain other aliens.	osts associat	ted with furnishing emerge	ncy health				
Performance Measures		<u>2019</u>	2020	<u>2021</u>			
Recovery of Allowable Costs for Services Eligible for Medicaid R	eimburseme	ent					
Medicaid reimbursement will be accurately identified and collected difference between the billed amount and the collected amount sho							
Career and Technical Education Basic Grants to States	84.048	Department of Education	313003	36.6	43.0	66.5	2, 6
To develop more fully the academic, career, and technical skills of senroll in career and technical education programs.	secondary ar	nd postsecondary students	who elect to				
Performance Measures		<u>2019</u>	<u>2020</u>	2021			
Enhance the Arizona State Schools For the Deaf and the Blind Car Technical Education Programs	eer and						
Number of Students Participating in CTE Exploration Program or	in JTEDs						

Agency: Schools for the Deaf and the Blind

Grant/Project and Description	CFDA	Grantor	AFIS ID	2019 Received	2020 Est. Rev.	2021 Est. Rev.	Footnote(s)
Special Education_Grants to States	84.027	Department of Education	314128	388.3	589.5	408.3	
To provide grants to States to assist them in providing special ed	lucation and relate	ed services to all child	ren with disabilitie	es.			
Performance Measures		<u>2019</u>	<u>2020</u>	<u>2021</u>			
Qualified and Selected Teachers will complete the required con	ırses						
Students under the grant will present, to the Principal, an overa certification. Before each semester, students will also provide completion of each course, students will			he				
Special Education_Preschool Grants	84.173	Department of Education	315027	2.2	20.8	16.4	2, 6, 7

To provide grants to States to assist them in providing special education and related services to children with disabilities ages 3 through 5 years, and at a State's discretion, to 2- year- old children with disabilities who will reach age three during the school year.

Performance Measures 2019 2020 2021

To provide grants to States to assist them in providing special education and related services to children with disabilities ages 3 through 5 years, and at a State's discretion, to 2 year old children with disabilities who will reach age three.

Provide quality preschool programs to prepare sensory impaired children to successfully enter kindergartenThe funds are used to support preschool programs serving sensory impaired children on public school campuses and at site based preschool programs.

Schools for the Deaf and the Blind Agency:

				2019	2020	2021	
Grant/Project and Description	CFDA	Grantor	AFIS ID	Received	Est. Rev.	Est. Rev.	Footnote(s)
Postsecondary Education Scholarships for Veteran's Dependents	84.408	Department of Education	315723	273.9	362.0	228.6	2
To provide eligible veteran's dependent undergraduate postsecondary meet educational expenses.	students with	h non-need based grant	assistance to hel	p			
Performance Measures		<u>2019</u>	2020	<u>2021</u>			
To provide assessment, case management and parent educational ser infant and toddlers throughout the State of Arizona. (Birth to Three C)		Γ					
The funds are used to provide early intervention to support care provand competence to help the child learn. The outcomes of using the fithe disabled child ready to successfully ente		1 0					
National School Lunch Program	10.555	Department of Agriculture	340007	153.4	176.2	175.0	2
To assist States, through cash grants and food donations, in providing children and to encourage the domestic consumption of nutritious agri-		-	e for school				

Performance Measures	<u>2019</u>	<u>2020</u>	<u>2021</u>

To provide nutritionally balanced low cost or free meals to children each day

To meet USDA nutrition meal requirements and provide free school lunched and breakfast to ASDB students each day students are on campus.

Agency: Schools for the Deaf and the Blind

Grant/Project and Description	CFDA	Grantor	AFIS ID	2019 Received	2020 Est. Rev.	2021 Est. Rev.	Footnote(s)
Title I Grants to Local Educational Agencies	84.010	Department of Education	350615	387.7	470.5	286.8	2, 6
To help local educational agencies (LEAs) improve teaching at failing, or most at-risk of failing, to meet challenging State academic states are the states of the states			ticular for childrer	1			
Performance Measures		<u>2019</u>	<u>2020</u>	<u>2021</u>			
Improving the academic achievement of the disadvantaged.							
The purpose of these funds is to ensure that all children have obtain a high-quality education and reach, at a minimum, prostandards and academic assessments. Students wh			o				
Improving Teacher Quality State Grants	84.367	Department of Education	350715	19.2	32.2	34.4	2, 6

To provide grants to State educational agencies (SEAs), local educational agencies (LEAs), State agencies for higher education (SAHEs) and, though SAHEs, to eligible partnerships in order to increase student academic achievement through such strategies as improving teacher and principal quality and increasing the number of highly qualified teachers in the classroom.

Performance Measures 2019 2020 2021

Increasing student academic achievement through strategies such as improving teacher and principal quality, and holding local educational agencies and schools accountable for improvements in student academic achievement.

The purpose of these funds is to increase student academic achievement through strategies such as improving teacher and principal quality and increasing the number of highly qualified teachers in the classroom and highly qualified principals and assistant

Agency: Schools for the Deaf and the Blind

Nutrition Programs within the fiscal year for w

Grant/Project and Description	CFDA	Grantor	AFIS ID	2019 Received	2020 Est. Rev.	2021 Est. Rev.	Footnote(s)
Special Education_Technical Assistance and Dissemination to Improve Services and Results for Children with Disabilities	84.326	Department of Education	681014	151.0	209.6	152.2	
The purpose of the Technical Assistance and Dissemination to Improprogram is to promote academic achievement and to improve results assistance, supporting model demonstration projects, disseminating supported by scientifically based research.	for children v	with disabilities by pro	viding technical				
Performance Measures		<u>2019</u>	<u>2020</u>	<u>2021</u>			
Information training and technical assistance to service providers a children who are deaf/blind	nd families of						
These funds							
School Breakfast Program	10.553	Department of Agriculture	SDA19008	72.6	75.7	75.0	2
To assist States in providing a nutritious nonprofit breakfast service donations.	for school chi	ldren, through cash gra	ants and food				
Performance Measures		2019	<u>2020</u>	<u>2021</u>			
Utilize 100% of federal funds within allotted timeframe							
ASDB will ensure that all federal reimbursement, received for the School Breakfast Program, will be fully liquidated on federal expe		_	1				

Agency: Schools for the Deaf and the Blind

Grant/Project and Description	CFDA Grantor	AFIS ID	2019 Received	2020 Est. Rev.	Est. Rev. Footnote(s)
	Total (Available/Received)	_	2,048.6	2,481.4	1,918.2
	2019 Uses of Funds				
	FTE		8.5	•	
	Personal Services		444.2		
	Employee-Related Expenditures		249.7		
	All Other Operating Expenditures		1,320.0		
	Subtotal		2,013.9		
	Land Acquisition and Capital Projects		0.0		
	Pass-Through Funds		0.0		
	<b>Total Uses of Funds</b>		<b>2,013.9</b> 16		

Agency: Early Childhood Development and Health Board

				2019	2020	2021	
Grant/Project and Description	CFDA	Grantor	AFIS ID	Received	Est. Rev.	Est. Rev. F	Footnote(s)
Maternal and Child Health Federal Consolidated Programs	93.110	Department of Health	000008	0.0	0.0	0.0	2, 6

To carry out special maternal and child health (MCH) projects of regional and national significance; to conduct training and research; to conduct genetic disease testing, counseling, and information development and dissemination programs; for grants relating to hemophilia without regard to age; and for the screening of newborns for sickle cell anemia, and other genetic disorders. and to support comprehensive hemophilia diagnostic and treatment centers. These grants are funded with a set-aside from the MCH Block grant program. SPRANS grants are funded with 15 percent of the Block Grant appropriation of up to \$600 million. When the appropriation exceeds \$600 million, 12.75 percent of the amount over \$600 million is set aside for the Community Integrated Service Systems grants. 15 percent of the balance remaining over \$600 million is also for SPRANS. The CISS program is to develop and expand the following: (1) Home visitation; (2) increased participation of obstetricians and pediatricians; (3) integrated service delivery systems; (4) maternal and child health centers for women and infants, under the direction of a not-for-profit hospital; (5) services for rural populations; and (6) community-based services for children with special health care needs in order to enhance or develop an integrated services system. In FY 2008 Congress first funded the Combating Autism Act program, which is for early detection, education and intervention activities on autism and other developmental disorders.

First funded in 2004, the Heritable Disorders Program is established to improve the ability of States to provide newborn and child screening for heritable disorders and affect the lives of all of the nation's infants and children. Newborn and child screening occur at intervals across the life span of every child. Newborn screening universally provides early identification and follow-up for treatment of infants affected by certain genetic, metabolic, hormonal and/or functional conditions. It is expected that newborn and child screening will expand as the capacity to screen for genetic and congenital conditions expands.

First funded in 2009, the Congenital Conditions program is established to provide information and support services to women and their families that have received a diagnosis for Down Syndrome, Spina Bifida, Dwarfism and other prenatally or postnatally diagnosed conditions.

Performance Measures	<u>2019</u>	<u>2020</u>	<u>2021</u>
For children zero to age five continue to promote/improve/increase health and access to a medical home, early childhood education, mental health, family support and parent education.  Deliver on scope of work outlined in agreement.			

Agency: Early Childhood Development and Health Board

Grant/Project and Description	CFDA	Grantor	AFIS ID	2019 Received	2020 Est. Rev.	2021 Est. Rev.	Footnote(s)
Affordable Care Act (ACA) Maternal, Infant, and Early Childhood Home Visiting Program	93.505	Department of Health and Human Services		1,312.4	1,801.3	1,381.3	1, 2, 6
The Maternal, Infant, and Early Childhood Home Visiting Program programs and activities carried out under Title V; (2) to improve co identify and provide comprehensive services to improve outcomes f Voluntary evidence-based home visiting is the primary strategy to d or other paraprofessional regularly visits an expectant mother or fat from birth to kindergarten entry to support and strengthen the paren and well-being for the child and family.	ordination of or families veliver service her, new pare	f services for at risk common vho reside in at risk common es. A nurse, social worke ent, or primary caregiver of	nunities; and (3) to nunities. r, parent educator of a young child	r,			
Performance Measures		<u>2019</u>	<u>2020</u>	2021			
Deliver on scope of work outlined in agreement							
Deliver on scope of work outlined in agreement.							
Preschool Development Grants	84.419	Department of Education	CDA16002	1,543.5	1,588.5	0.0	1, 2, 6
To support efforts to build, develop, and expand voluntary, high-qu	ality prescho	ool programs.					
Performance Measures		<u>2019</u>	2020	2021			
Deliver on scope of work outlined in agreement							
Deliver on scope of work outlined in agreement.							

Agency: Early Childhood Development and Health Board

				2019	2020	2021
Grant/Project and Description	CFDA	Grantor	AFIS ID	Received	Est. Rev.	Est. Rev. Footnote(s)
Child Care and Development Block Grant	93.575	Department of Health	CDA18001	397.8	300.0	0.0 1, 2, 6

The Child Care and Development Block Grant (CCDBG or Discretionary Funds) is a part of the Child Care and Development Fund (CCDF) program, along with the Child Care Mandatory and Matching Funds (see CFDA 93.596). The CCDBG provides grants to States, Territories, Tribes, and tribal organizations serving federally-recognized tribes (public institutions of higher education and hospitals are not eligible applicants) for child care assistance for low-income families. The goals are to: (1) allow each State maximum flexibility in developing child care programs and policies that best suit the needs of children and parents within such State; (2) promote parental choice to empower working parents to make their own decisions on the child care that best suits their family's needs; (3) encourage States to provide consumer education information to help parents make informed choices about child care; (4) assist States to provide child care to parents trying to achieve independence from public assistance; and (5) assist States in implementing the health, safety, licensing, and registration standards established in State regulations. Current priorities include: making systemic investments in quality child care to promote child development and health and safety; and creating a system that is child focused, family friendly, and fair to providers.

Performance Measures	<u>2019</u>	<u>2020</u>	<u>2021</u>
To Support the building of a comprehensive, high quality early childhood development system	134.6	137.7	129.5
Provide funding for/to the early childhood development and health system			

Agency: Early Childhood Development and Health Board

				2019	2020	2021
Grant/Project and Description	CFDA	Grantor	AFIS ID	Received	Est. Rev.	Est. Rev. Footnote(s)
Substance Abuse and Mental Health Services_Projects of Regional and National Significance	93.243	Department of Health and Human Services	CDA20002	0.0	4.0	0.0 2, 3, 6

Substance Abuse and Mental Health Service Administration (SAMHSA) was reauthorized by the Children's Health Action of 2000, Public law 106-310. Under this reauthorization, SAMHSA was given the authority to address priority substance abuse treatment, prevention and mental health needs of regional and national significance through assistance (grants and cooperative agreements) to States, political subdivisions of States, Indian tribes and tribal organizations, and other public or nonprofit private entities. Under these sections, CSAT, CMHS and CSAP seek to expand the availability of effective substance abuse treatment and recovery services available to Americans to improve the lives of those affected by alcohol and drug additions, and to reduce the impact of alcohol and drug abuse on individuals, families, communities and societies and to address priority mental health needs of regional and national significance and assist children in dealing with violence and traumatic events through by funding grant and cooperative agreement projects. Grants and cooperative agreements may be for (1) knowledge and development and application projects for treatment and rehabilitation and the conduct or support of evaluations of such projects; (2) training and technical assistance; (3) targeted capacity response programs (4) systems change grants including statewide family network grants and client-oriented and consumer run self-help activities and (5) programs to foster health and development of children; (6) coordination and integration of primary care services into publicly-funded community mental health centers and other community-based behavioral health settings funded under Affordable Care Act (ACA).

Performance Measures	<u>2019</u>	<u>2020</u>	2021
Deliver on scope of work outlined in agreement.			

Agency: Early Childhood Development and Health Board

Grant/Project and Description	CFDA Grantor	AFIS ID	2019 Received	2020 Est. Rev.	2021 Est. Rev. Footnote(s)
	Total (Available/Received)	_	3,253.7	3,693.8	1,381.3
	2019 Uses of Funds				
	FTE		0.0		
	Personal Services		0.0		
	Employee-Related Expenditures		0.0		
	All Other Operating Expenditures		0.0		
	Subtotal		0.0		
	Land Acquisition and Capital Projects		0.0		
	Pass-Through Funds		8,265.5		
	<b>Total Uses of Funds</b>		<b>8,265.5</b> 16		

**Agency:** Department of Economic Security

				2019	2020	2021	
Grant/Project and Description	CFDA	Grantor	AFIS ID	Received	Est. Rev.	Est. Rev.	Footnote(s)
State Administrative Matching Grants for the Supplemental Nutrition Assistance Program	10.561	Department of Agriculture	105611	1,235,436.7	1,179,558.3	1,179,558.3	6

To provide Federal financial aid to State agencies for costs incurred to operate the Supplemental Nutrition Assistance Program (SNAP).

SNAP Nutrition Education Grant Program funds support the Nutrition Education and Obesity Prevention Grant Program, which was established by Section 241 of the Healthy, Hunger-Free Kids Act of 2010.

SNAP Employment and Training (E&T) funds provide grants to States to provide E&T education to assist SNAP participants in finding work. An E&T program may consist of many different types of components, including but not limited to: independent job search; job search training and support; workfare; educational programs to improve employability; work experience or training to improve employability; other employment oriented activities (e.g., job placement, supported work experience, WIA services); and self–employment training.

**Agency:** Department of Economic Security

				2019	2020	2021	
Grant/Project and Description	CFDA	Grantor	AFIS ID	Received	Est. Rev.	Est. Rev.	Footnote(s)
State Administrative Matching Grants for the Supplemental Nutrition Assistance Program	10.561	Department of Agriculture	105611	1,235,436.7	1,179,558.3	1,179,558.3	6
Performance Measures		<u>2019</u>	<u>2020</u>	2021			
Total number of SNA E&T participants active in a work related c (federal fiscal year)	component	2,190	4,322	4,500			
The grant is used to assist SNA E&T recipients who are work reg or experience that will increase their ability to obtain suitable empty.	_	ng skills, training, wor	·k,				
Total number of SNA E&T participants placed in employment at minimum wage of \$7.25 or higher (federal fiscal year)	the Federal	1,339	494	450			
Supplemental Nutrition Assistance Program - Timeliness Rate (Forester)	ederal Fiscal	96.9%	97.8%	97.0%			
The grant is used to determine eligibility for nutrition assistance.							
Supplemental Nutrition Assistance Program State Error Rate		11.3%	5.0%	4.6%			
Supplemental Nutrition Assistance Program payment issuance acc (federal fiscal year)	curacy rate	93.6%	95.0%	95.4%			
Average monthly number of nutrition assistance recipients		875,246	824,197	777,000			
The grant is used to improve the diets of low-income households ability.	by increasing th	eir food purchasing					

**Agency:** Department of Economic Security

Grant/Project and Description	CFDA	Grantor	AFIS ID	2019 Received	2020 Est. Rev.	2021 Est. Rev. Footnote(s)
Commodity Supplemental Food Program	10.565	Department of Agriculture	105650	1,802.5	1,649.6	1,649.6 6
To improve the health and nutritional status of low-income pregnan one year postpartum, infants, children up to, and including, age 5, a donation of supplemental USDA Foods, which are distributed throu food banks and community action organizations.	nd elderly pers	ons age 60 years and old	der through the			
Performance Measures		<u>2019</u>	<u>2020</u> 2	2021		

Performance Measures	<u>2019</u>	<u>2020</u>	<u>2021</u>
Average number of households served monthly with CSFP	21,905	20,646	24,634
This grant is used to improve the health of low-income elderly persons at least 60 years supplementing their diets with nutritious USDA Foods	s of age by		

<b>Emergency Food Assistance Program (Administrative Costs)</b>	10.568	Department of	105680	2,811.0	3,360.0	$3,360.0^{-6}$
		Agriculture				

To help supplement the diets of low-income persons by making funds available to States for processing, storage and distribution costs incurred by State agencies and local organizations, such as soup kitchens, food banks, and food pantries, including faith-based organizations, in providing food assistance to needy persons.

Performance Measures	<u>2019</u>	<u>2020</u>	<u>2021</u>			
Total pounds of food distributed by Department contracted food banks from all food sources (millions of pounds)	164.7	166.6	168.6			
This grant is used to alleviate hunger of low-income individuals and families across the state.						
Average number of households served quarterly with TEFAP	503,748	493,686	498,717			

**Agency:** Department of Economic Security

				2019	2020	2021
Grant/Project and Description	CFDA	Grantor	AFIS ID	Received	Est. Rev.	Est. Rev. Footnote(s)
<b>Emergency Solutions Grant Program</b>	14.231	Department of Housing and Urban Development	142310	1,590.0	1,806.7	1,806.7 6
	1 10					

The ESG program provides funding to: (1) engage homeless individuals and families living on the street; (2) improve the number and quality of emergency shelters for homeless individuals and families; (3) help operate these shelters; (4) provide essential services to shelter residents, (5) rapidly re-house homeless individuals and families, and (6) prevent families and individuals from becoming homeless.

Performance Measures		<u>2019</u>	<u>2020</u>	<u>2021</u>
Number of people receiving emergency E	SG services	13,580	12,973	13,002
This grant is used to assist homeless persochanging demographics of need.	ons/families and those at risk of ho	melessness and to understa	nd	

#### **Employment Service/Wagner-Peyser Funded Activities** 17.207 Department of Labor 172070 13,165.9 13,793.4 13,793.4 6

To assist persons to secure employment and workforce information by providing a variety of job search assistance and information services without charge to job seekers, including persons with disabilities and to employers seeking qualified individuals to fill job openings.

Performance Measures	<u>2019</u>	<u>2020</u>	<u>2021</u>
Employment Placement Retention Rate	63.2%	62.0%	65.0%
The grant is used to place persons in employment by providing a variety of placeme without charge to job seekers and to employers seeking qualified individuals to fill			

**Agency:** Department of Economic Security

UI Non-monetary determination time lapse (federal fiscal year)

Grant/Project and Description	CFDA	Grantor	AFIS ID	2019 Received	2020 Est. Rev.	2021 Est. Rev.	Footnote(s)
Unemployment Insurance	17.225	Department of Labor	17225C	36,474.1	35,744.7	35,030.2	6
To oversee unemployment insurance programs for eligible workers unemployment compensation for federal employees or ex-service n in the oversight of trade adjustment assistance and alternative trade adjustment assistance programs.	nembers, disa	ster unemployment assistar	nce, and to assis	st			
Performance Measures		<u>2019</u>	2020	2021			
First UI payment promptness (federal fiscal year)		86.4%	89.1%	91.0%			
The grant is used to determine eligibility for unemployment insura	ance.						

#### **Unemployment Insurance**

17.225 Department of Labor

82.3%

17225D

77.0%

16.6

76.0%

16.6

16.6 2,6

To oversee unemployment insurance programs for eligible workers through federal and state cooperation, including unemployment compensation for federal employees or ex-service members, disaster unemployment assistance, and to assist in the oversight of trade adjustment assistance and alternative trade adjustment assistance, and reemployment trade adjustment assistance programs.

Performance Measures	<u>2019</u>	<u>2020</u>	<u>2021</u>
First UI payment promptness (federal fiscal year)	86.4%	89.1%	91.0%
The grant is used to pay for additional weeks of Extended and Emergency Unemploy well as provide additional \$25 of Federal Additional Compensation supplement to eli			
UI Non-monetary determination time lapse (federal fiscal year)	82.3%	77.0%	86.0%

**Agency:** Department of Economic Security

Grant/Project and Description	CFDA	Grantor	AFIS ID	2019 Received	2020 Est. Rev.	2021 Est. Rev.	Footnote(s)
Senior Community Service Employment Program	17.235	Department of Labor	172350	1,023.3	1,054.1	1,054.1	6
To foster individual economic self sufficiency; provide training in mactivities for unemployed low-income persons who are age 55 years employment prospects; and to increase the number of older persons employment in both the public and private sectors.	of age or old	der, particularly persons w	ho have poor	ce			
Performance Measures		<u>2019</u>	<u>2020</u>	<u>2021</u>			
Percent of participants in the older workers program transitioned for to unsubsidized positions.	rom subsidiz	zed 36.0%	33.0%	33.0%			
The grant is used to assist older workers in gaining unsubsidized en	mployment.						
Trade Adjustment Assistance	17.245	Department of Labor	172450	1,281.7	885.6	885.6	
To provide adjustment assistance to qualified workers adversely affectivable employment.	ected by fore	eign trade which will assis	them to obtain	1			
Performance Measures		<u>2019</u>	<u>2020</u>	<u>2021</u>			
Reemployment rate (federal fiscal year)		75.9%	74.3%	74.3%			
Trade Adjustment Assistance, including Federal Unemployment B reemployment rate.	enefits Allov	wance, client					

**Agency:** Department of Economic Security

Grant/Project and Description	CFDA	Grantor	AFIS ID	2019 Received	2020 Est. Rev.	2021 Est. Rev. Footnote(s)
WIA Adult Program	17.258	Department of Labor	172580	20,234.1	22,519.6	22,519.6
To prepare workers particularly disadvantaged, low-skilled, and usearch assistance and training. Program performance is measured by unsubsidized employment, and earnings. The program serves indivious The employment goals will be measured using the Unemployment I customer satisfaction goals will be measured by sampling.	y entry into u duals and he	unsubsidized employment, r lps employers meet their wo age Records Information Sys	etention in orkforce needs. stem and			
Performance Measures		<u>2019</u>	2020	2021		

Performance Measures	<u>2019</u>	<u>2020</u>	<u>2021</u>
Number of adult clients who entered employment (federal fiscal year)	5,217	0	5,250
The grant is used to help WIA Adult clients to obtain employment. *NOTE: This info available on a program year: July 1 - June 30	rmation is		

**WIA Youth Activities** 17.259 **Department of Labor** 172590 22,695.9 24,385.3 24,385.3

To help low income youth, between the ages of 14 and 21, acquire the educational and occupational skills, training, and support needed to achieve academic and employment success and successfully transition into careers and productive adulthood.

Performance Measures	2019	2020	<u>2021</u>
Number of youth who entered employment (federal fiscal year)	1,364	0	1,385
The grant is used to help WIOA Youth clients to obtain employment. *NOTE: This available on a program year: July 1 - June 30	information is		

**Agency:** Department of Economic Security

				2019	2020	2021	
Grant/Project and Description	CFDA	Grantor	AFIS ID	Received	Est. Rev.	Est. Rev.	Footnote(s)
Work Opportunity Tax Credit Program (WOTC)	17.271	Department of Labor	172710	332.4	334.7	334.7	6
The tax credit was designed to help individuals from certain target gemployment move from economic dependency to self-sufficiency by and be eligible to claim tax credits against the wages paid to the new	y encouragir	ng businesses to hire target	t group member	s			
Performance Measures		<u>2019</u>	<u>2020</u>	<u>2021</u>			
Total number of processed employer WOTC applications		163,430	83,998	99,000			
The grant is used to provide the federal Work Opportunity Tax Cr who hire from specific targeted groups of people that have in the pemployment.							
Temporary Labor Certification for Foreign Workers	17.273	Department of Labor	172720	160.9	160.9	160.9	6

To provide greater protection for U.S. and foreign workers while assisting U.S. employers to obtain temporary foreign workers, when needed. Also, to enable agricultural and other employers to obtain foreign workers for temporary or seasonal jobs when domestic workers are not available; and to assure adequate working and living conditions for domestic and foreign workers employed in similar tasks.

Performance Measures	<u>2019</u>	<u>2020</u>	<u>2021</u>
Percent of applications processed within 7 days (federal fiscal year)	100.0%	100.0%	100.0%
The grant is used to process employer labor condition applications for H-1B profess temporary programs.	ional specialty		

**Agency:** Department of Economic Security

				2019	2020	2021	
Grant/Project and Description	CFDA	Grantor	AFIS ID	Received	Est. Rev.	Est. Rev.	Footnote(s)
Workforce Investment Act (WIA) National Emergency Grants	17.277	Department of Labor	172770	0.0	0.0	0.0	4, 6
The purpose of the National Emergency Grant program is to temporal levels by providing time-limited funding assistance in response to significant the treate a sudden need for assistance that cannot reasonably operations of the formula-funded Dislocated Worker program, included level.	gnificant dis be expected	slocation events. Significated to be accommodated with	nt events are nin the on-goi	0			
Performance Measures		<u>2019</u>	2020	<u>2021</u>			
Project Completion		51.0%	71.5%	100.0%			
Replacing AIRSNet application with the AJC application							
WIA Dislocated Worker Formula Grants	17.278	Department of Labor	172780	23,214.1	28,193.7	28,193.7	

The purpose of the WIA Dislocated Worker program is to help dislocated workers become reemployed through job search assistance and/or training that builds their occupational skills to meet labor market needs. This program's success is measured by participants' entry into unsubsidized employment, retention in unsubsidized employment, and average earnings.

Performance Measures	<u>2019</u>	2020	<u>2021</u>
Number of dislocated workers who entered employment (federal fiscal year)	803	0	820
The grant is used to help WIA Dislocated Worker clients to obtain employment. *NO information is available on a program year: July 1 - June 30	ΓE: This		

**Agency:** Department of Economic Security

Grant/Project and Description	CFDA	Grantor	AFIS II	2019 Received	2020 Est. Rev.	2021 Est. Rev.	Footnote(s)	
Workforce Investment Act (WIA) Dislocated Worker National Reserve Technical Assistance and Training	17.281	Department of Labor	17281	0.0	0.0	0.0	2, 4, 6, 8	
To support the coordination, development, and provision of appropriate training, technical assistance, staff development, and other activities, including assistance in replicating programs of demonstrated effectiveness to States, local areas, and other entities involved in providing assistance to dislocated workers, as well as promoting the continuous improvement of assistance provided to dislocated workers under the Workforce Investment Act of 1998.								
Performance Measures		<u>2019</u>	<u>2020</u>	<u>2021</u>				
Number of Dislocated Workers who entered employment (federal f	iscal year)	N/A	N/A	N/A				
The objective of the grant is to provide assistance obtaining employ	ment to dis	slocated workers.						

#### Disabled Veterans' Outreach Program (DVOP)

17.801

**Department of Labor** 

178010

2,692.5

2,692.5 2

2,692.5 6

To provide intensive services to meet the employment needs of disabled and other eligible veterans with maximum emphasis in meeting the employment needs of those who are economically or educationally disadvantaged, including homeless veterans and veterans with barriers to employment.

Performance Measures	<u>2019</u>	2020	<u>2021</u>
Disabled Veterans who entered into employment	1,341	1,678	1,800
Disabled Veterans who entered into employment (DVOP)			

**Agency:** Department of Economic Security

Grant/Project and Description	CFDA	Grantor	AFIS ID	2019 Received	2020 Est. Rev.	2021 Est. Rev.	Footnote(s)
Local Veterans' Employment Representative Program	17.804	Department of Labor	178040	1,353.9	1,340.4	1,340.4	6
Conduct outreach to employers including conducting seminars for establishing job search groups; and to facilitate employment, trair State under the applicable State employment service or One-Stop assist veterans in gaining and retaining employment.  Performance Measures	ning, and placer	ment services furnished to	veterans in a	2021			
Staff outreach to employers		<u>2019</u> 915	1,278	1,599			
Employer engagement outreach		713	1,270	1,377			
Rehabilitation Services_Vocational Rehabilitation Grants to States	84.126	Department of Education	841260	75,947.0	76,398.2	77,162.2	

To assist States in operating comprehensive, coordinated, effective, efficient and accountable programs of vocational rehabilitation; to assess, plan, develop, and provide vocational rehabilitation services for individuals with disabilities, consistent with their strengths, resources, priorities, concerns, abilities, capabilities, and informed choice so they may prepare for and engage in competitive employment.

Performance Measures	<u>2019</u>	2020	<u>2021</u>
Percent of VR clients employed in competitive setting (federal fiscal year)	99.0%	99.0%	99.0%
The grant is used to assist Vocational Rehabilitation clients in becoming employed in The standard is 72.6 percent.	competitive sett	ing.	

**Agency:** Department of Economic Security

				2019	2020	2021
Grant/Project and Description	CFDA	Grantor	AFIS ID	Received	Est. Rev.	Est. Rev. Footnote(s)
Rehabilitation Services_Independent Living Services for Older Individuals Who are Blind	84.177	Department of Education	841770	664.6	665.6	659.0
To provide any independent living services that are described in 34 Colder individuals who are blind that improve or expand services for the public understanding of the problems of these individuals.		. ,	•			
Performance Measures		<u>2019</u>	2020	<u>2021</u>		
Number of individuals receiving services in order to achieve or maindependence	intain their	564	588	575		
Number of individuals successfully completing an Independent Liv services.	ing Plan as a	result of receiving				
Special Education-Grants for Infants and Families	84.181	Department of Education	841810	11,418.7	9,697.1	9,697.1 6

To provide grants to States to assist them to implement and maintain a Statewide, comprehensive, coordinated, multidisciplinary, interagency system to make available early intervention services to infants and toddlers with disabilities and their families.

Performance Measures	<u>2019</u>	<u>2020</u>	<u>2021</u>
Individualized Family Service Plan (IFSP) completion timeliness	96.9%	89.5%	95.0%
The United States Department of Education, Office of Special Education Programs (oversees the implementation of Part C of the Individuals with Disabilities Education governs the Arizona Early Intervention Program. IDEA requir		ch	

**Agency:** Department of Economic Security

				2019	2020	2021
Grant/Project and Description	CFDA	Grantor	AFIS ID	Received	Est. Rev.	Est. Rev. Footnote(s)
Supported Employment Services for Individuals with the Most Significant Disabilities	84.187	Department of Education	841870	358.5	358.5	358.5 <sup>2</sup>

To provide grants for time limited services leading to supported employment for individuals with the most significant disabilities to enable such individuals to achieve the employment outcome of supported employment.

Performance Measures	<u>2019</u>	2020	<u>2021</u>
Percent of VR clients requiring supported employment services employed in a	8.0%	15.0%	15.0%
competitive setting (federal fiscal year)			
The great is used to provide funds for time limited supported employment services with	thin the Vegetie	nol	

The grant is used to provide funds for time limited supported employment services within the Vocational Rehabilitation program and is tied to the performance measure for the State Vocational Rehabilitation Program.

**Agency:** Department of Economic Security

				2019	2020	2021
Grant/Project and Description	CFDA	Grantor	AFIS ID	Received	Est. Rev.	Est. Rev. Footnote(s)
Special Programs for the Aging_Title VII, Chapter 3_Programs	93.041	Department of Health	930410	101.5	81.7	81.7 6
for Prevention of Elder Abuse, Neglect, and Exploitation		and Human Services				

To support activities to develop, strengthen, and carry out programs for the prevention, detection, assessment, and treatment of, intervention in, investigation of, and response to elder abuse, neglect, and exploitation (including financial exploitation), including; (1) providing for public education and outreach to identify and prevent elder abuse, neglect, and exploitation; (2) providing for public education and outreach to promote financial literacy and prevent identity theft and financial exploitation of older individuals; (3) ensuring the coordination of services provided by area agencies on aging with services instituted under the State adult protection service program. State and local law enforcement systems, and courts of competent jurisdiction; (4) promoting the development of information and data systems, including elder abuse reporting systems, to quantify the extent of elder abuse, neglect, and exploitation in the State; (5) conducting analyses of State information concerning elder abuse, neglect, and exploitation and identifying unmet service, enforcement, or intervention needs; (6) conducting training for individuals, professionals, and paraprofessionals, in relevant fields on the identification, prevention, and treatment of elder abuse, neglect, and exploitation, with particular focus on prevention and enhancement of self determination and autonomy; (7) providing technical assistance to programs that provide or have the potential to provide services for victims of elder abuse, neglect, and exploitation and for family members of the victims; (8) conducting special and on going training for individuals involved in serving victims of elder abuse, neglect, and exploitation, on the topics of self determination, individual rights, State and Federal requirements concerning confidentiality, and other topics determined by a State agency to be appropriate; (9) promoting the development of an elder abuse, neglect, and exploitation system; (10) examining various types of shelters serving older individuals (in this paragraph referred to as safe havens), and testing various safe haven models for establishing safe havens (at home or elsewhere), that recognize autonomy and selfdetermination, and fully protect the due process rights of older individuals; and (11) supporting multidisciplinary elder justice activities.

Performance Measures	<u>2019</u>	<u>2020</u>	<u>2021</u>
Percent of clients satisfied with legal services	92.0%	92.0%	93.0%
The grant is used to develop, strengthen, and carry out programs for the prevention abuse, neglect, and exploitation, including legal services to assist vulnerable adults.		der	

**Agency:** Department of Economic Security

				2019	2020	2021	
Grant/Project and Description	CFDA	Grantor	AFIS ID	Received	Est. Rev.	Est. Rev.	Footnote(s)
Special Programs for the Aging_Title VII, Chapter 2_Long Term Care Ombudsman Services for Older Individuals	93.042	Department of Health and Human Services	930420	443.0	366.3	366.3	6
The principal role of this Ombudsman Program is to investigate and nursing homes or other long-term care facilities. Ombudsmen also paper quality of care and life in long-term care facilities and educate both good care practices.	promote polic	cies and practices needed t	o improve the	of			
Performance Measures		<u>2019</u>	<u>2020</u>	<u>2021</u>			
Percent of verified complaints resolved to the resident's satisfaction	on	100.0%	87.0%	92.0%			
The grant is used to investigate and resolve complaints made by o homes or other long-term care facilities.	r on behalf o	f residents of nursing					
Special Programs for the Aging_Title III, Part D_Disease Prevention and Health Promotion Services	93.043	Department of Health and Human Services	930430	594.8	538.3	538.3	2, 6

To develop or strengthen preventive health service and health promotion systems through designated State Agencies on Aging and Area Agencies on Aging. Funds are provided for evidence-based disease prevention and health promotion services including programs related to: physical fitness; medication management; chronic disease self-management education; psychosocial behavioral health intervention; nutrition counseling; HIV; arthritis; brain health; diabetes; falls prevention; substance-abuse screening and intervention; family caregiver psychosocial counseling and self-care educational support; care transition intervention; depression; and chronic pain.

Performance Measures	<u>2019</u>	<u>2020</u>	<u>2021</u>
Number of evidence based programs implemented annually	6	7	8
The grant is used to align with the Administration on Aging's strategic plan for the impevidenced based programs.	lementation of		

**Agency:** Department of Economic Security

elders receive the services they need to remain independent.

Grant/Project and Description	CFDA	Grantor	AFIS ID	2019 Received	2020 Est. Rev.	2021 Est. Rev.	Footnote(s)
Special Programs for the Aging_Title III, Part B_Grants for Supportive Services and Senior Centers	93.044	Department of Health and Human Services	930440	11,582.6	9,362.4	9,362.4	6
To encourage State Agencies on Aging and Area Agencies on Aging comprehensive and coordinated community-based systems of service	e for older i	ndividuals via Statewide pla	nning, and area				
planning and provision of supportive services, including multipurpo	se senior ce	nters. The objective of these	services and				
centers is to maximize the informal support provided to older Ameri	icans to enal	ble them to remain in their h	omes and				
communities. Providing transportation services, in-home services, and	nd other sup	port services, this program i	insures that				

Performance Measures	<u>2019</u>	<u>2020</u>	<u>2021</u>
Percent of survey respondents indicating provision of home-and community- based services avoided premature institutionalization (biennial survey)	N/A	21.0%	N/A
The grant is used to measure client satisfaction. The survey is conducted every other year			

Special Programs for the Aging_Title III, Part C_Nutrition	93.045	<b>Department of Health</b>	930450A	8,158.5	9,969.3	9,969.3 6
Services		and Human Services				

To provide grants to States to support nutrition services including nutritious meals, nutrition education and other appropriate nutrition services for older Americans in order to maintain health, independence and quality of life. Meals may be served in a congregate setting or delivered to the home, if the older individual is homebound.

Performance Measures	<u>2019</u>	<u>2020</u>	2021
Number of congregate meals served	930,721	1,072,735	1,094,190
The grant is used to increase the nutrient intake of participants to prevent or reduce the diseases, preserve and promote health, and improve nutritional status.	e risk of chron	ic	

**Agency:** Department of Economic Security

**II Discretionary Projects** 

Grant/Project and Description	CFDA	Grantor	AFIS	2019 ID Received	2020 Est. Rev.	2021 Est. Rev. Footnote(s)
T.			-			
Special Programs for the Aging_Title III, Part C_Nutrition Services	93.045	Department of Healt and Human Service		50B 5,398.9	5,561.8	5,561.8 <sup>2,6</sup>
To provide grants to States to support nutrition services including r nutrition services for older Americans in order to maintain health, i a congregate setting or delivered to the home, if the older individual	independence	e and quality of life. Mea		-		
Performance Measures		<u>2019</u>	<u>2020</u>	<u>2021</u>		
Number of home delivered meals served		1,492,342	1,567,003	1,598,343		
The grant is used to help increase the nutrient intake of older adul remain independent in their homes.	lts at nutrition	n risk and allow them to				
Special Programs for the Aging Title IV and Title	93.048	Department of Healt	<b>h</b> 9304	80B 275.1	310.5	310.5 6

and Human Services

To support the development and testing of innovative programs, services and systems of support that respond to the needs of the nations growing elderly population, to improve knowledge of the problems and needs of the elderly, to help ensure adequately trained personnel in the field of aging, and to demonstrate better ways of improving the quality of life for the elderly, their caregivers and people with disabilities.

Performance Measures	<u>2019</u>	<u>2020</u>	<u>2021</u>
Number of beneficiaries provided education and assistance to resolve health care fraud, abuse, and errors	N/A	15,638	17,202
The grant is used to reduce costs to the Medicare and Medicaid systems resulting from errors. FY2018 data came from federal legacy system that is no longer available.	n fraud, abuse, a	nd	

**Agency:** Department of Economic Security

				2019	2020	2021
Grant/Project and Description	CFDA	Grantor	AFIS ID	Received	Est. Rev.	Est. Rev. Footnote(s)
National Family Caregiver Support, Title III, Part E	93.052	Department of Health and Human Services	930520	4,180.2	4,106.4	4,106.4 6

To assist States, Territories in providing multifaceted systems of support services for: (1) Family caregivers; and (2) grandparents or older individuals who are relative caregivers. Services to be provided include: information to caregivers about available services; assistance to caregivers in gaining access to the services; individual counseling, and caregiver training to caregivers to assist the caregivers in making decisions and solving problems relating to their caregiving roles; respite care to enable caregivers to be temporarily relieved from their caregiving responsibilities; and supplemental services, on a limited basis, to complement the care provided by caregivers.

Performance Measures	<u>2019</u>	<u>2020</u>	<u>2021</u>
Number of caregivers receiving services	3,275	3,548	3,903
The grant is used to provide assistance that enables older Arizonans, those with disal grandparents raising grandchildren to live independently in their homes and commun			

Nutrition Services Incentive Program	93.053	Department of Health	930530	2,208.7	2,091.7	$2,091.7$ $^{2,6}$
		and Human Services				

To reward effective performance by States and Tribes in the efficient delivery of nutritious meals to older adults through the use of cash or commodities.

Performance Measures	<u>2019</u>	2020	<u>2021</u>				
Number of NSIP meals served	2,423,063	2,639,738	2,692,533				
The grant is used to increase the nutrient intake of older adults at nutrition risk and allow them to remain independent in their homes.							
independent in their nomes.							

**Agency:** Department of Economic Security

Grant/Project and Description	CFDA	Grantor	AFIS ID	2019 Received	2020 1 Est. Rev.	2021 Est Rev	. Footnote(s)
Grant/1 roject and Description	CIDA	Grantor	AFISID		Est. Rev.		Toothote(s)
Medicare Enrollment Assistance Program	93.071	Department of Health and Human Services	930710	477.	.4 456.6	456.2	2, 6
To provide outreach to eligible Medicare beneficiaries regarding the Security Act, including the Medicare prescription drug benefit under under the Medicare Savings Program, and to coordinate efforts to inform Federal and state programs.	Part D of t	title XVIII of the Social Se	curity Act and				
Performance Measures		<u>2019</u>	<u>2020</u>	<u>2021</u>			
Number of Medicare beneficiaries enrolled in limited income subside Medicare Savings Program (MSP), or Medicare Part D	ly (LIS),	24,282	24,369	24,613			
The grant will be used to decrease health insurance costs to seniors.							
Lifespan Respite Care Program	93.072	Department of Health	930720	116	.4 156.4	156.4	2, 6

and Human Services

To expand and enhance respite care services to family caregivers; improve the statewide dissemination and coordination of respite care; and to provide, supplement, or improve access and quality of respite care services to family caregivers, thereby reducing family caregiver strain. The Act also creates a National Lifespan Respite Resource Center designed to maintain a national database on lifespan respite care; provide training and technical assistance to State, community and nonprofit respite care programs; and provide information, referral, and educational programs to the public on lifespan respite care.

Performance Measures	<u>2019</u>	<u>2020</u>	2021
Number of individuals receiving respite care	N/A	123	125
Number of unique individuals served under the lifespan respite grant			

**Agency:** Department of Economic Security

Grant/Project and Description	CFDA	Grantor	AFIS ID	2019 Received	2020 Est. Rev.	2021 Est. Rev.	Footnote(s)
State Health Insurance Assistance Program	93.324	Department of Health and Human Services	933240	802.4	727.5	727.5	6
To provide information, counseling, and assistance relating to obtain to individuals eligible to receive benefits under the Medicare progra		e and appropriate health in	nsurance covera	ge			
Performance Measures		<u>2019</u>	2020	<u>2021</u>			
Number of Medicare beneficiaries to be enrolled in LIS, MSP, or D	Medicare Par	t 24,282	24,369	24,613			
Grant goal is to increase the number of Arizona Medicare Part D, Savings Program applications and conduct outreach activities aims wellness. Grant performance measure target is 2,000		•					

#### **ACL Independent Living State Grants**

93.369 Department of Health and Human Services

933690

382.5

382.5

382.5 2, 6

To provide financial assistance to States for expanding and improving the provision of independent living (IL) services to individuals with significant disabilities by promoting and maximizing their full integration and inclusion into the mainstream of American society.

Performance Measures	<u>2019</u>	<u>2020</u>	<u>2021</u>
The number of individuals receiving services in order to achieve or maintain their independence	25	29	29
The number of individuals receiving services in order to achieve or maintain their inc	lependence.		

**Agency:** Department of Economic Security

				2019	2020	2021
Grant/Project and Description	CFDA	Grantor	AFIS ID	Received	Est. Rev.	Est. Rev. Footnote(s)
Temporary Assistance for Needy Families	93.558	Department of Health and Human Services	935580	66,750.9	64,985.7	64,985.7

To provide grants to States, Territories, the District of Columbia, and Federally-recognized Indian Tribes operating their own Tribal TANF programs to assist needy families with children so that children can be cared for in their own homes; to reduce dependency by promoting job preparation, work, and marriage; to reduce and prevent out-of-wedlock pregnancies; and to encourage the formation and maintenance of two-parent families.

Performance Measures	<u>2019</u>	2020	<u>2021</u>					
Average Number of TANF Cash Assistance recipients	16,195	14,154	17,000					
This grant is used to provide temporary financial assistance to families with dependent children.								
Cash assistance related child care caseload	2,044	3,403	4,300					
The grant is used to provide child care assistance to families receiving cash assistance as part of their								
employment plan.								

**Agency:** Department of Economic Security

				2019	2020	2021
Grant/Project and Description	CFDA	Grantor	AFIS ID	Received	Est. Rev.	Est. Rev. Footnote(s)
Child Support Enforcement	93.563	Department of Health and Human Services	935630	46,569.3	49,520.6	49,520.6

To enforce the support obligations owed by absent parents to their children, locate absent parents, establish paternity, and obtain child, spousal and medical support.

Performance Measures	<u>2019</u>	<u>2020</u>	<u>2021</u>
Paternity establishment percentage	151.5%	156.0%	160.7%
Measures the # of children born out-of-wedlock / # of children with paternity ack. or est used to establish paternity.	. Grant funds	are	
Support order establishment	90.5%	91.1%	92.8%
Measures the percentage of cases with support orders. Grant funds are used to establish orders.	child support		
Current collections ratio	58.9%	59.8%	60.1%
Measures current support paid vs. child support due. Grant funds are used to collect currobligations.	ent child sup	port	
Arrearage collections ratio	55.5%	56.1%	55.8%
Measures the percentage of cases with an arrears payment collected. Grant funds are use due child support obligations.	ed to collect p	ast	
Cost effectiveness	5.3	6.4	5.5
The measure is a ratio of total child support collection dollars distributed to total dollars defined by the U.S. Department of Health and Human Services.	expended as		

Federal Operating Budget Detail

Page 182

**Agency:** Department of Economic Security

				2019	2020	2021
Grant/Project and Description	CFDA	Grantor	AFIS ID	Received	Est. Rev.	Est. Rev. Footnote(s)
Child Support Enforcement Research	93.564	Department of Health and Human Services	935640	146.2	383.5	383.5 6

To provide federal funds for experimental, pilot, or demonstration projects that are likely to assist in promoting the objectives of Part D of Title IV. Section 1115 provides that 'the project - 1) must be designed to improve the financial well-being of children or otherwise improve the operation of the child support program; 2) may not permit modifications in the child support program which would have the effect of disadvantaging children in need of support; and 3) must not result in increased cost to the federal government under Part A of such title.' The principal purpose is to carry out the public purpose of implementing a demonstration project that is likely to 'improve the financial well-being of children or otherwise improve the operation of the child support program' as stated in the statutory authority. Any responsibility to the federal government is a condition for receiving the grant, but not a principal purpose.

Performance Measures	<u>2019</u>	<u>2020</u>	<u>2021</u>
Non-Custodial Parents Receiving Enhanced Case Management Services (PJAC)	N/A	529	550
The number of non-custodial parents assisted with enhanced case management service Procedural Justice Alternatives to Contempt (PJAC) research grant.	es under the		
PJAC Cases Assisted	N/A	558	600
The number of cases under the Procedural Justice Alternatives to Contempt (PJAC) receiving case management services.	esearch grant		

**Agency:** Department of Economic Security

				2019	2020	2021
Grant/Project and Description	CFDA	Grantor	AFIS ID	Received	Est. Rev.	Est. Rev. Footnote(s)
Refugee and Entrant Assistance_State Administered Programs	93.566	Department of Health and Human Services	935660A	3,654.7	4,539.7	4,539.7 6

The Refugee Cash and Medical Assistance program reimburses states for the cost of cash and medical assistance provided to refugees, certain Amerasians from Viet Nam, Cuban and Haitian entrants, asylees, victims of a severe form of trafficking, and Iraqi and Afghan Special Immigrants during the first eight months after their arrival in this country or grant of asylum. Reimbursement is also provided for care of unaccompanied refugee minors and grantee administrative costs. Social Services formula funding may be used for employment and other social services for same population for five years after their date of arrival or grant of asylum.

Performance Measures	<u>2019</u>	<u>2020</u>	<u>2021</u>
Number of eligible refugees receiving medical assistance	21	34	29
The grant is used to address immediate and crucial health needs of refugees, thus conwell being and self-sufficiency.	ntributing to their		

**Agency:** Department of Economic Security

				2019	2020	2021	
Grant/Project and Description	CFDA	Grantor	AFIS ID	Received	Est. Rev.	Est. Rev. F	ootnote(s)
Refugee and Entrant Assistance_State Administered Programs	93.566	Department of Health and Human Services	935660B	3,688.3	3,687.9	3,687.9	2, 6

The Refugee Cash and Medical Assistance program reimburses states for the cost of cash and medical assistance provided to refugees, certain Amerasians from Viet Nam, Cuban and Haitian entrants, asylees, victims of a severe form of trafficking, and Iraqi and Afghan Special Immigrants during the first eight months after their arrival in this country or grant of asylum. Reimbursement is also provided for care of unaccompanied refugee minors and grantee administrative costs. Social Services formula funding may be used for employment and other social services for same population for five years after their date of arrival or grant of asylum.

Performance Measures	<u>2019</u>	<u>2020</u>	<u>2021</u>
Number of refugees entering employment	465	441	380
The grant is used to assist refugees in securing employment leading to self-sufficiency, goal of the Refugee Act of 1980.	, which is a chief	f	
Number of Cuban-Haitian refugees entering employment	56	N/A	N/A
The grant is used to assist Cuban-Haitian refugees in securing employment leading to s which is a chief goal of the Refugee Act of 1980. The Cuban-Haitian grant has ended expression of the Refugee act of 1980.		8	
Number of older refugees who obtain U.S. citizenship	50	72	58
The grant is used to assist older refugees in obtaining citizenship, which increases the will live independently.	likelihood that th	ney	
Number of refugee children enrolled in Arizona public schools	569	N/A	N/A
Number of refugee children enrolled in AZ schools has ended. This grant has ended ef	fective FY2018.		

Federal Operating Budget Detail Page 185

**Agency:** Department of Economic Security

				2019	2020	2021
Grant/Project and Description	CFDA	Grantor	AFIS ID	Received	Est. Rev.	Est. Rev. Footnote(s)
Low-Income Home Energy Assistance	93.568	Department of Health and Human Services	935680	25,917.7	28,720.1	28,720.1 6

To make Low Income Home Energy Assistance Program (LIHEAP) grants available to States and other jurisdictions to assist eligible households to meet the costs of home energy. Supplemental Leveraging Incentive Funds may be awarded to reward States and other jurisdictions that provide additional benefits and services to LIHEAP-eligible households beyond what could be provided with Federal funds. Up to 25 percent of the leveraging incentive funds may be set aside for LIHEAP grantees that provide services through community-based nonprofit organizations to help LIHEAP-eligible households reduce their energy vulnerability under the Residential Energy Assistance Challenge Program (REACH). Training and Technical Assistance: To provide training and technical assistance to States and other jurisdictions administering the LIHEAP block grant program.

Performance Measures	<u>2019</u>	<u>2020</u>	<u>2021</u>
Number of households receiving financial assistance for paying home energy bills	32,007	41,899	40,000
This grant is used to assist low-income households in maintaining basic utility services Community Action Agencies (CAAs).	s through the		
Number of safe and affordable housing units in the community preserved or improved through construction, weatherization, or rehabilitation achieved by Community Action Agencies	507	352	350
This grant is used to provide weatherization and other services intended to improve the which low-income individuals live and lower the overall energy burden of low-income			

**Agency:** Department of Economic Security

				2019	2020	2021
Grant/Project and Description	CFDA	Grantor	AFIS ID	Received	Est. Rev.	Est. Rev. Footnote(s)
Community Services Block Grant	93.569	Department of Health and Human Services	935690	5,912.5	5,960.8	5,960.8 6

To provide assistance to States and local communities, working through a network of community action agencies and other neighborhood-based organizations, for the reduction of poverty, the revitalization of low-income communities, and the empowerment of low-income families and individuals in rural and urban areas to become fully self-sufficient (particularly families who are attempting to transition off a State program carried out under part A of title IV of the Social Security Act) and (1) To provide services and activities having a measurable and potential major impact on causes of poverty in the community or those areas of the community where poverty is a particularly acute problem; (2) to provide activities designed to assist low-income participants, including the elderly poor, to: (a) secure and retain meaningful employment; (b) attain an adequate education; (c) make better use of available income; (d) obtain and maintain adequate housing and a suitable living environment; (e) obtain emergency assistance through loans or grants to meet immediate and urgent individual and family needs, including health services, nutritious food, housing, and employment-related assistance; (f) remove obstacles and solve problems which block the achievement of self-sufficiency; (g) achieve greater participation in the affairs of the community; and (h) make more effective use of other related programs; (3) to provide on an emergency basis for the provision of such supplies and services, nutritious foodstuffs, and related services, as may be necessary to counteract conditions of starvation and malnutrition among the poor; and (4) to coordinate and establish linkages between governmental and other social services programs to assure the effective delivery of such services to low-income individuals.

Performance Measures	<u>2019</u>	<u>2020</u>	<u>2021</u>					
Number of unduplicated households served by Community Action Agencies	57,261	44,245	48,000					
This grant is used by the Community Action Agencies to assist low-income households to move closer to self-sufficiency, own a stake in their community, and improve basic living conditions.								
Number of unduplicated persons served by Community Action Agencies	N/A	133,532	200,000					
This grant is used by the Community Action Agencies to assist low-income households to move closer to self-sufficiency, own a stake in their community, and improve basic living conditions. This measure is important as it demonstrates the total number of p								

Federal Operating Budget Detail Page 187

**Agency:** Department of Economic Security

				2019	2020	2021
Grant/Project and Description	CFDA	Grantor	AFIS ID	Received	Est. Rev.	Est. Rev. Footnote(s)
Refugee and Entrant Assistance_Discretionary Grants	93.576	Department of Health and Human Services	935760C	194.4	133.8	133.8 2,6

The objectives of the discretionary grant programs include: (1) decreasing the numbers of refugees on public assistance and the length of time refugees require such assistance; (2) encouraging the placement of refugees in locations with good job opportunities and lower costs of living; (3) providing supplemental services to areas with high numbers of arrivals; (4) promoting older refugees' access to aging services; (5) assisting low-income refugees with matching funds for individual development accounts and with financial literacy classes; (6) providing micro-credit to refugees interested in starting new businesses but unable to access commercial sources of capital; (7) providing services to refugees in rural areas; (8) providing preventive health services; and (9) providing school impact assistance.

Performance Measures	2019	<u>2020</u>	<u>2021</u>
Number of refugee arrivals receiving health screening	1,734	1,053	906
The grant will be used to provide health screenings for arriving refugees to protect p advance self-sufficiency.	ublic health and		

**Agency:** Department of Economic Security

Grant/Project and Description	CFDA	Grantor	AFIS ID	2019 Received	2020 Est. Rev.	2021 Est. Rev.	Footnote(s)
Refugee and Entrant Assistance_Discretionary Grants	93.576	Department of Health and Human Services	935760E	88.6	0.0	0.0	2, 6, 8
The objectives of the discretionary grant programs include: (1) december the length of time refugees require such assistance; (2) encouraging opportunities and lower costs of living; (3) providing supplemental promoting older refugees' access to aging services; (5) assisting low development accounts and with financial literacy classes; (6) provides businesses but unable to access commercial sources of capital; (7) providing preventive health services; and (9) providing school imparts	the placeme services to a v-income refuling micro-croroviding ser	nt of refugees in locations we reas with high numbers of artigees with matching funds for edit to refugees interested in vices to refugees in rural are	ith good job rrivals; (4) or individual n starting new				

Performance Measures	2019	<u>2020</u>	<u>2021</u>
Number of refugees entering employment	72	24	N/A
The grant is used to assist refugees in securing employment leading to self-sufficiency, goal of the Refugee Act of 1980.	which is a chie	f	

Refugee and Entrant Assistance_Targeted Assistance Grants	93.584	Department of Health	935840	676.4	0.0	$0.0^{-2, 6, 8}$
		and Human Services				

The Targeted Assistance Grant program provides funding for employment-related and other social services for refugees, certain Amerasians from Vietnam, Cuban and Haitian Entrants, asylees, victims of a severe form of trafficking, and Iraqi and Afghan Special Immigrants in areas with large refugee populations. An arrival must be within five years of arriving in this country or grant of asylum to be eligible for services under these grants.

Performance Measures	<u>2019</u>	<u>2020</u>	<u>2021</u>
Number of refugees entering employment	192	27	N/A
The grant is used to assist refugees in securing employment leading to self-sufficiency, goal of the Refugee Act of 1980.	which is a chie	f	

Federal Operating Budget Detail Page 189

**Agency:** Department of Economic Security

				2019	2020	2021
Grant/Project and Description	CFDA	Grantor	AFIS ID	Received	Est. Rev.	Est. Rev. Footnote(s)
Child Care Mandatory and Matching Funds of the Child Care and Development Fund	93.596	Department of Health and Human Services	935960	185,529.9	184,171.3	184,171.3

The Child Care Mandatory and Matching Funds are a part of the Child Care and Development Fund (CCDF) program, along with the Child Care and Development Block Grant (CCDBG) or Discretionary Funds (see CFDA 93.575). The Child Care Mandatory and Matching Funds provide grants to States, Tribes, and tribal organizations for child care assistance for low-income families. The goals are to: (1) allow each State maximum flexibility in developing child care programs and policies that best suit the needs of children and parents within such State; (2) promote parental choice to empower working parents to make their own decisions on the child care that best suits their family's needs; (3) encourage States to provide consumer education information to help parents make informed choices about child care; (4) assist States to provide child care to parents trying to achieve independence from public assistance; and (5) assist States in implementing the health, safety, licensing, and registration standards established in State regulations. Current priorities include: making systemic investments in quality child care to promote child development and health and safety; and creating a system that is child focused, family friendly, and fair to providers.

<u>2020</u>	<u>2021</u>						
43.0%	49.0%						
This performance measure tracks the percentage of DES & DCS children that are served by a Quality First (3, 4, and 5 Star) or nationally accredited provider.							

**Agency:** Department of Economic Security

				2019	2020	2021
Grant/Project and Description	CFDA	Grantor	AFIS ID	Received	Est. Rev.	Est. Rev. Footnote(s)
Grants to States for Access and Visitation Programs	93.597	Department of Health and Human Services	935970	209.6	204.7	204.7 2,6

To enable States to create programs which support and facilitate access and visitation by non-custodial parents with their children. Activities may include mediation, counseling, education, development of parenting plans, visitation enforcement and development of guidelines for visitation and alternative custody arrangements.

Performance Measures	<u>2019</u>	<u>2020</u>	<u>2021</u>
Number of Clients Served for Access and Visitation Program	N/A	1,777	1,800
The number of clients served in a court setting with access and visitation services. Thes through to Arizona counties.	e funds are pas	sed	

**Agency:** Department of Economic Security

				2019	2020	2021
Grant/Project and Description	CFDA	Grantor	AFIS ID	Received	Est. Rev.	Est. Rev. Footnote(s)
Developmental Disabilities Basic Support and Advocacy Grants	93.630	Department of Health and Human Services	936300	1,009.3	1,443.1	1,443.1 6

Developmental Disabilities Basic Support and Advocacy Grants: To enable individuals with developmental disabilities to become independent, productive, integrated and included into their communities. Funding under these programs is to assist States in the development of a plan for a comprehensive and coordinated system of services and other activities to enhance the lives of individuals with developmental disabilities and their families to their maximum potential, and to support a system which protects the legal and human rights of individuals with developmental disabilities.

Performance Measures	<u>2019</u>	2020	<u>2021</u>				
Number of Finalized Adoptions	4007	3539	3539				
The grant is awarded based on States' success in increasing adoptions.							
Performance Measures	<u>2019</u>	<u>2020</u>	<u>2021</u>				
No data to report	N/A	N/A	N/A				
This funding is passed through to the Developmental Disabilities Planning Council. The goals and performance of this program are reflected in the measures for the Division of Developmental Disabilities and its programs.							

**Agency:** Department of Economic Security

				2019	2020	2021
Grant/Project and Description	CFDA	Grantor	AFIS ID	Received	Est. Rev.	Est. Rev. Footnote(s)
Social Services Block Grant	93.667	Department of Health and Human Services	936670	34,235.5	34,749.0	35,270.2 6

To enable each State to furnish social services best suited to the needs of the individuals residing in the State. Federal block grant funds may be used to provide services directed toward one of the following five goals specified in the law: (1) To prevent, reduce, or eliminate dependency; (2) to achieve or maintain self-sufficiency; (3) to prevent neglect, abuse, or exploitation of children and adults; (4) to prevent or reduce inappropriate institutional care; and (5) to secure admission or referral for institutional care when other forms of care are not appropriate.

Performance Measures	<u>2019</u>	<u>2020</u>	<u>2021</u>
Adult Protective Services investigation rate	100.0%	100.0%	100.0%
Adult Protective Services accepts and evaluates reports of abuse, neglect, and explorand incapacitated adults and offers appropriate services. This performance measure of Adult Protective Services investigations,			

Elder Abuse Prevention Interventions Program	93.747	Department of Health	937470	102.0	0.0	$0.0^{-6,8}$
		and Human Services				

To develop, implement, and evaluate successful or promising interventions, practices, and programs to prevent elder abuse, neglect, and exploitation. Through this program, ACL hopes to demonstrate how existing research can be used to craft new, useful programs to address elder abuse, neglect, and exploitation.

Performance Measures	<u>2019</u>	<u>2020</u>	<u>2021</u>
Average time in hours to complete phone reports	N/A	.18	N/A
Average time from when a phone report is received to when it is processed.			

Federal Operating Budget Detail Page 193

**Agency:** Department of Economic Security

				2019	2020	2021
Grant/Project and Description	CFDA	Grantor	AFIS ID	Received	Est. Rev.	Est. Rev. Footnote(s)
Elder Abuse Prevention Interventions Program	93.747	Department of Health and Human Services	937470B	236.2	498.8	498.8 6

To develop, implement, and evaluate successful or promising interventions, practices, and programs to prevent elder abuse, neglect, and exploitation. Through this program, ACL hopes to demonstrate how existing research can be used to craft new, useful programs to address elder abuse, neglect, and exploitation.

Performance Measures	<u>2019</u>	2020	<u>2021</u>
Clients receiving services within both Adult Protective Services (APS) and Area Agency on Aging (AAA)	N/A	N/A	1,500
Number of Clients that had an Adult Protective Services (APS) report and received services (APS) and received services (APS) area Agency on Aging (AAA). Due to project being completed at the end of FY 2019, clients served will be available during the course of FY		of	

Volunteers in Service to America	94.013	Corporation for	940130	0.9	0.0	$0.0^{-2, 6, 8}$
		National and				
		<b>Community Service</b>				

To supplement efforts of private, nonprofit organizations and Federal, State, and local government agencies to eliminate poverty and poverty-related problems by enabling persons from all walks of life and all age groups to perform meaningful and constructive service as volunteers.

Performance Measures	<u>2019</u>	2020	<u>2021</u>
Average percent of Vista slots filled	N/A	N/A	N/A
The percent of available Vista slots filled			

Federal Operating Budget Detail Page 194

**Agency:** Department of Economic Security

Grant/Project and Description	CFDA	Grantor	AFIS ID	2019 Received	2020 Est. Rev.	2021 Est. Rev.	Footnote(s)
Social Security_Disability Insurance	96.001	Social Security Administration	960010	36,708.5	36,679.1	36,679.1	6
To replace part of the earnings lost because of a physical or mental enough to prevent a person from working.	l impairment, or	a combination of impa	irments, severe				
Performance Measures		<u>2019</u>	<u>2020</u>	<u>2021</u>			
Disability determination - accuracy rate (federal fiscal year)		95.5%	93.6%	93.7%			
The grant is used to determine applicants' eligibility for Social Se Percent of correct cases.	ecurity Disabilit	y Insurance payments.					
Social Security_Disability Insurance	96.001	Social Security Administration	960010A	1,178.2	1,201.8	1,201.8	6

To replace part of the earnings lost because of a physical or mental impairment, or a combination of impairments, severe enough to prevent a person from working.

Performance Measures	<u>2019</u>	<u>2020</u>	<u>2021</u>
Number of claims receiving SSI/SSDI reimbursement	58	58	60
The number of claims for which Rehabilitation Services Administration has received reimbursement. Based on Federal Fiscal Year, figures not available until after end of close.		ear	

**Agency:** Department of Economic Security

Grant/Project and Description	CFDA Grantor	AFIS ID	2019 Received	2020 Est. Rev.	2021 Est. Rev. Footnote(s)
	Total (Available/Received)		1,900,205.5	1,855,606.8	1,856,170.5
	2019 Uses of Funds	2019 Uses of Funds			
	FTE		3,255.6	_	
	Personal Services		137,158.1		
	Employee-Related Expenditures		59,157.0		
	All Other Operating Expenditures		1,507,096.8		
	Subtotal	_	1,703,411.9		
	Land Acquisition and Capital Projects		131.9		
	Pass-Through Funds		155,036.6		
	<b>Total Uses of Funds</b>	_	1,858,580.4	5	

**Agency:** Department of Education

				2019	2020	2021
Grant/Project and Description	CFDA	Grantor	AFIS ID	Received	Est. Rev.	Est. Rev. Footnote(s)
Twenty-First Century Community Learning Centers	84.287	Department of Education	21ST16	4,231.4	0.0	0.0 2, 6, 8

Performance Measures	<u>2019</u>	<u>2020</u>	2021
Percent of participants rating "Technical Assistance and monitoring feedback n the 21st CCLC External Customer Survey	98		84
In FY20, increase the percentage of positive responses to the "Technical Assistance a feedback help usunderstand our legal requirements" question on the 21st CCLC Extern Survey from 81.7% to 84% (wheregrant program leaders Agree	_		

**Agency:** Department of Education

				2019	2020	2021
Grant/Project and Description	CFDA	Grantor	AFIS ID	Received	Est. Rev.	Est. Rev. Footnote(s)
Twenty-First Century Community Learning Centers	84.287	Department of Education	21ST17	1,471.6	7,566.0	0.0

Performance Measures	2019	<u>2020</u>	<u>2021</u>
Percent of participants rating "Technical Assistance and monitoring feedback in the 21st CCLC External Customer Survey.	98		84
In FY20, increase the percentage of positive responses to the "Technical Assistance at feedback help usunderstand our legal requirements" question on the 21st CCLC Extern Survey from 81.7% to 84% (wheregrant program leaders Agree	_		

**Agency:** Department of Education

				2019	2020	2021
Grant/Project and Description	CFDA	Grantor	AFIS ID	Received	Est. Rev.	Est. Rev. Footnote(s)
Twenty-First Century Community Learning Centers	84.287	Department of Education	21ST18	14,498.4	11,644.0	145.6 6

Performance Measures	<u>2019</u>	<u>2020</u>	2021
Percent of participants rating "Technical Assistance and monitoring feedback in the 21st CCLC External Customer Survey	98		84
In FY20, increase the percentage of positive responses to the "Technical Assistance ar feedback help usunderstand our legal requirements" question on the 21st CCLC Extern Survey from 81.7% to 84% (wheregrant program leaders Agree	_		

Agency: Department of Education

				2019	2020	2021
Grant/Project and Description	CFDA	Grantor	AFIS ID	Received	Est. Rev.	Est. Rev. Footnote(s)
Twenty-First Century Community Learning Centers	84.287	Department of Education	21ST19	0.0	1,448.4	19,000.0 3,6

Performance Measures	<u>2019</u>	<u>2020</u>	<u>2021</u>
Percent of participants rating "Technical Assistance and monitoring feedback in the 21st CCLC External Customer Survey	98		84
In FY20, increase the percentage of positive responses to the "Technical Assistance at feedback help usunderstand our legal requirements" question on the 21st CCLC Extern Survey from 81.7% to 84% (wheregrant program leaders Agree	_		

**Agency:** Department of Education

				2019	2020	2021
Grant/Project and Description	CFDA	Grantor	AFIS ID	Received	Est. Rev.	Est. Rev. Footnote(s)
Twenty-First Century Community Learning Centers	84.287	Department of Education	21ST20	0.0	0.0	1,623.0 2,5,6

To create community learning centers that provide academic enrichment opportunities for children, particularly students who attend high-poverty and low-performing schools. The program is intended to help students meet state and local student standards in core academic subjects, such as reading and math; to offer students a broad array of enrichment activities that complement their regular academic programs; and to offer literacy and other educational services to the families of participating children.

Performance Measures	<u>2019</u>	<u>2020</u>	<u>2021</u>
Percent of participants rating "Technical Assistance and monitoring feedback in the 21st CCLC External Customer Survey	98		84
In FY20, increase the percentage of positive responses to the "Technical Assistance a feedback help usunderstand our legal requirements" question on the 21st CCLC Exter Survey from 81.7% to 84% (wheregrant program leaders Agree	-		

Specialty Crop Block Grant Program - Farm Bill	10.170	Department of	ADACROPBL	0.0	47.8	$0.0^{-2, 3, 6}$
		Agriculture	OCK17			

To solely enhance the competitiveness of specialty crops defined as fruits and vegetables, dried fruit, tree nuts, horticulture, and nursery crops (including floriculture).

Performance Measures	<u>2019</u>	<u>2020</u>	<u>2021</u>
Overall external customer rating on Health & Nutrition Services	4.24		4.32
Increase external customer satisfaction rating of Health & Nutrition Services from	m 4.29 to 4.32.		

Agency: Department of Education

				2019	2020	2021
Grant/Project and Description	CFDA	Grantor	AFIS ID	Received	Est. Rev.	Est. Rev. Footnote(s)
Adult Education - Basic Grants to States	84.002	Department of Education	ADULT16	7,139.3	0.0	0.0 2, 6, 8

To fund local programs of adult education and literacy services, including workplace literacy services, family literacy services, and English literacy and integrated English literacy-civics education programs. Participation in these programs is limited to adults and out-of-school youths aged 16 and older who do not have a high school diploma or equivalent and who are not enrolled or required to be enrolled in a secondary school under State law. See 20 USC 9202(1).

**Agency:** Department of Education

Grant/Project and Description	CFDA	Grantor	AFI	S ID	2019 Received	2020 Est. Rev.	2021 Est. Rev.	Footnote(s)
Adult Education - Basic Grants to States	84.002	Department of Education	f ADU	JLT16	7,139.3	0.0	0.0	2, 6, 8
Performance Measures		<u>2019</u>	2020	20	<u>)21</u>			
To increase academic achievement of learners age 16 and over		N/A**	N/A***		59			
** FY2018 outcome data for this objective will be finalized and October 1, 2018 and will beavailable at that time.***Data will not Target is determined through negotiation process with USDOE/								
Percent of learners age 16 and over achieving their goal of earni Equivalency diploma.	ing a High School	N/A**	7.97	;	8.97			
2019 Obj: Increase the percentage of adult learners earning a Hi 6.89% or higher.2020 Obj: Increase the percentage of adult learn Equivalency (HSE) diploma to 8.97% or higher.2021 Obj: Incre	ners earning a High		oma to					
To improve customer satisfaction		Not tracked	Not tracked	Not trac	cked			
*Adult Education Services did not track this measure in 2018 an forward.	nd is not planning t	o track it going						
Maintain at least 97 percent of HSE transcript requests fulfilled day.	in one business	97	98		97			
Percent of GED transcript requests fulfilled in one business day.2 percent of GED transcript requests fulfilled in one business day.2 of HSE transcript requests fulfilled in one business			nt					

**Agency:** Department of Education

				2019	2020	2021
Grant/Project and Description	CFDA	Grantor	AFIS ID	Received	Est. Rev.	Est. Rev. Footnote(s)
Adult Education - Basic Grants to States	84.002	Department of	ADULT17	0.0	4,405.9	0.0 2, 4, 6, 11, 12

To fund local programs of adult education and literacy services, including workplace literacy services, family literacy services, and English literacy and integrated English literacy-civics education programs. Participation in these programs is limited to adults and out-of-school youths aged 16 and older who do not have a high school diploma or equivalent and who are not enrolled or required to be enrolled in a secondary school under State law. See 20 USC 9202(1).

**Agency:** Department of Education

Grant/Project and Description	CFDA	Grantor	AFI		019 eived	2020 Est. Rev.	2021 Est. Rev.	Footnote(s)
Adult Education - Basic Grants to States	84.002	Department of Education	f ADU	JLT17	0.0	4,405.9	0.0	2, 4, 6, 11, 12
Performance Measures		<u>2019</u>	<u>2020</u>	<u>2021</u>				
To increase academic achievement of learners age 16 and over		N/A**	NA***	59				
** FY2018 outcome data for this objective will be finalized and October 1, 2018 and will be available at that time.***Data will no Target is determined through negotiation process with USDOE/								
Percent of learners age 16 and over achieving their goal of earning Equivalency diploma.	ng a High School	N/A**	7.97	8.97				
2019 Obj: Increase the percentage of adult learners earning a Hi 6.89% or higher.2020 Obj: Increase the percentage of adult learn Equivalency (HSE) diploma to 8.97% or higher.2021 Obj: Incre	•	•	ma to					
To improve customer satisfaction		Not tracked	Not tracked Tracke	Not tracked				
*Adult Education Services did not track this measure in 2018 an forward.	d is not planning to	o track it going						
Maintain at least 97 percent of HSE transcript requests fulfilled iday.	in one business	97	98	97				
Percent of GED transcript requests fulfilled in one business day.2 percent of GED transcript requests fulfilled in one business day.2 of HSE transcript requests fulfilled in one business	•		nt					

Federal Operating Budget Detail

Page 205

**Agency:** Department of Education

				2019	2020	2021
Grant/Project and Description	CFDA	Grantor	AFIS ID	Received	Est. Rev.	Est. Rev. Footnote(s)
Adult Education - Basic Grants to States	84.002	Department of Education	ADULT18	7,067.8	1,568.7	0.0

To fund local programs of adult education and literacy services, including workplace literacy services, family literacy services, and English literacy and integrated English literacy-civics education programs. Participation in these programs is limited to adults and out-of-school youths aged 16 and older who do not have a high school diploma or equivalent and who are not enrolled or required to be enrolled in a secondary school under State law. See 20 USC 9202(1).

**Agency:** Department of Education

Grant/Project and Description	CFDA	Grantor	AFI	IS ID	2019 Received	2020 Est. Rev.	2021 Est. Rev.	Footnote(s)
Adult Education - Basic Grants to States	84.002	Department of Education	ADU	JLT18	7,067.8	1,568.7	0.0	6
Performance Measures		<u>2019</u>	<u>2020</u>	<u>202</u>	21			
To increase academic achievement of learners age 16 and over		N/A**	N/A***		59			
** FY2018 outcome data for this objective will be finalized and October 1, 2018 and will beavailable at that time.***Data will n Target is determined through negotiation process with USDOE/	ot be available un							
Percent of learners age 16 and over achieving Diploma		N/A**	7.97	8	.97			
** FY2018 outcome data for this objective will be finalized and October 1, 2018 and will be available at that time.2019 Obj: Increase earning a High School Equivalency (HSE) diploma to 6	ease the percentag							
To improve customer satisfaction		Not Tracked	Not Tracked	Not Track	ked			
*Adult Education Services did not track this measure in 2018 ar forward.2019 Obj: This measure is not being tracked.2020 Obj: tracked.2021 Obj: This measure is not being tracked.	1 0	0 0						
Maintain at least 97 percent of HSE transcript requests fulfilled day.	in one business	97	97		98			
Percent of GED transcript requests fulfilled in one business day. percent of GED transcript requests fulfilled in one business day. of HSE transcript requests fulfilled in one business			nt					

Federal Operating Budget Detail

Page 207

Agency: Department of Education

				2019	2020	2021
Grant/Project and Description	CFDA	Grantor	AFIS ID	Received	Est. Rev.	Est. Rev. Footnote(s)
Adult Education - Basic Grants to States	84.002	Department of Education	ADULT19	0.0	2,489.1	7,621.0 3,6

To fund local programs of adult education and literacy services, including workplace literacy services, family literacy services, and English literacy and integrated English literacy-civics education programs. Participation in these programs is limited to adults and out-of-school youths aged 16 and older who do not have a high school diploma or equivalent and who are not enrolled or required to be enrolled in a secondary school under State law. See 20 USC 9202(1).

**Agency:** Department of Education

Grant/Project and Description	CFDA	Grantor	AFI		019 eived	2020 Est. Rev.	2021 Est. Rev.	Footnote(s)
Adult Education - Basic Grants to States	84.002	Department of Education	ADU	JLT19	0.0	2,489.1	7,621.0	3, 6
Performance Measures		<u>2019</u>	<u>2020</u>	<u>2021</u>				
To increase academic achievement of learners age 16 and over		N/A**	N/A***	59				
2019 Obj: Increase the percentage of adult learners increasing a more to 58%.2020 Obj: Increase the percentage of adult learner grade levels or more to 59%.2021 Obj: Not Available*	•	•	r					
Percent of learners age 16 and over achieving their goal of earn Equivalency diploma.	ning a High School	N/A**	7.97	8.97				
** FY2018 outcome data for this objective will be finalized and October 1, 2018 and will be available at that time.2019 Obj: Inclearners earning a High School Equivalency (HSE) diploma to	rease the percentage							
To improve customer satisfaction		Not Traked	Not Traked	Not Traked				
*Adult Education Services did not track this measure in 2018 a forward.2019 Obj: This measure is not being tracked.2020 Obj: tracked.2021 Obj: This measure is not being tracked.	1 0	0 0						
Maintain at least 97 percent of HSE transcript requests fulfilled day.	l in one business	97	98	97				
Percent of GED transcript requests fulfilled in one business day percent of GED transcript requests fulfilled in one business day of HSE transcript requests fulfilled in one business	•		nt					

Federal Operating Budget Detail

Page 209

**Agency:** Department of Education

				2019	2020	2021
Grant/Project and Description	CFDA	Grantor	AFIS ID	Received	Est. Rev.	Est. Rev. Footnote(s)
Adult Education - Basic Grants to States	84.002	Department of Education	ADULT20	0.0	0.0	4,000.0 2, 5, 6

To fund local programs of adult education and literacy services, including workplace literacy services, family literacy services, and English literacy and integrated English literacy-civics education programs. Participation in these programs is limited to adults and out-of-school youths aged 16 and older who do not have a high school diploma or equivalent and who are not enrolled or required to be enrolled in a secondary school under State law. See 20 USC 9202(1).

**Agency:** Department of Education

Grant/Project and Description	CFDA	Grantor	AFI		19 eived	2020 Est. Rev.	2021 Est. Rev.	Footnote(s)
Adult Education - Basic Grants to States	84.002	Department of Education	ADU	JLT20	0.0	0.0	4,000.0	2, 5, 6
Performance Measures		<u>2019</u>	<u>2020</u>	<u>2021</u>				
To increase academic achievement of learners age 16 and over	r	N/A**	N/A***	59				
2019 Obj: Increase the percentage of adult learners increasing more to 58%.2020 Obj: Increase the percentage of adult learner grade levels or more to 59%.2021 Obj: Not Available*	•	_	•					
Percent of learners age 16 and over achieving their goal of ear Equivalency diploma.	ning a High School	N/A**	7.97	8.97				
** FY2018 outcome data for this objective will be finalized ar October 1, 2018 and will be available at that time.2019 Obj: In learners earning a High School Equivalency (HSE) diploma to	crease the percentage							
To improve customer satisfaction		Not Traked	Not Traked	Not Traked				
*Adult Education Services did not track this measure in 2018 forward.2019 Obj: This measure is not being tracked.2020 Obj tracked.2021 Obj: This measure is not being tracked.								
Maintain at least 97 percent of HSE transcript requests fulfille day.	d in one business	97	98	97				
Percent of GED transcript requests fulfilled in one business day percent of GED transcript requests fulfilled in one business day of HSE transcript requests fulfilled in one business	3		nt					

Federal Operating Budget Detail

Page 211

Agency: Department of Education

				2019	2020	2021
Grant/Project and Description	CFDA	Grantor	AFIS ID	Received	Est. Rev.	Est. Rev. Footnote(s)
Grants for Enhanced Assessment Instruments	84.368	Department of Education	ALTELLA15	985.9	0.0	0.0 2, 6, 8

To enhance the quality of assessment instruments and systems used by States for measuring the achievement of all students. Funded projects must meet one or more of the following priorities: (1) improve the quality, validity, and reliability of State academic assessments; (2) measure student academic achievement using multiple measures of student academic achievement from multiple sources; (3) chart student progress over time; and (4) evaluate student academic achievement through the development of comprehensive academic assessment instruments, such as performance and technology-based academic assessments.

Performance Measures	<u>2019</u>	<u>2020</u>	<u>2021</u>
Accountability customer satisfaction survey results.	3.97		4.3
Number of engagement opportunities for external stakeholder	21		25
Number of engagement opportunities for external stakeholder(s) to collaborate and p feedbackon Accountability policy and implementation.	provide		
AzMERIT and AIMS Science administered	yes		yes
AzMERIT and AIMS Science administered and accurate results reported as schedule	d		
AZELLA administered and accurate	yes		yes
AZELLA administered and accurate results reported as scheduled			
MSAA and AIMS A Science administered and accurate	yes		yes
MSAA and AIMS A Science administered and accurate results reported as scheduled			

Agency: Department of Education

				2019	2020	2021
Grant/Project and Description	CFDA	Grantor	AFIS ID	Received	Est. Rev.	Est. Rev. Footnote(s)
Advanced Placement Program (Advanced Placement Test Fee; Advanced Placement Incentive Program Grants)	84.330	Department of Education	APTEST14	111.2	0.0	0.0 2, 6, 8

To award grants to State educational agencies, local educational agencies, and national nonprofit educational organizations with expertise in advanced placement services to support State and local efforts to increase access to advanced placement classes and tests for low-income students and to award grants to State educational agencies to cover part or all of the cost of test fees for students from low-income families enrolled in advanced placement courses.

	Performance Measures	<u>2019</u>	<u>2020</u>	<u>2021</u>				
	Percent of LEAs completing ADE-sponsored Mathematics Standards	690		300				
Percent of LEAs completing ADE-sponsored Mathematics Standards professional development								
	Percent of LEAs completing ADE-sponsored ELA Standards	5100		500				
	Percent of LEAs completing ADE-sponsored Mathematics Standards professional deve	lopment						
	Percent of K-12 teachers implementing Arizona's College and Career Ready standards							
	Percent of K-12 teachers implementing Arizona's College and Career Ready standards a	s measured by						
	Superintendent Standards Declarations							
	Demonstrate of teachers reporting avanded content knowledge of V 2 reading							
	Percentage of teachers reporting expanded content knowledge of K-3 reading instruction							
	Percentage of teachers reporting expanded content knowledge of K-3 reading instructio	n as a result of						
	implementing Move On When Reading literacy plans as measured by expanded content	knowledge by						
	participants in Teaching Reading Effectively trainingwhich							

Agency: Department of Education

				2019	2020	2021
Grant/Project and Description	CFDA	Grantor	AFIS ID	Received	Est. Rev.	Est. Rev. Footnote(s)
Promoting Readiness of Minors in Supplemental Security Income	84.418	Department of Education	ASPIRE14	680.2	0.0	0.0 2, 6, 8

To foster improved health, education, and post-secondary outcomes for children ages14-16 (at the time they begin to receive services) who receive Supplemental Security Income (SSI), as well as their families, by supporting improved coordination of various services, such as those available through the Individuals with Disabilities Education Act, the Vocational Rehabilitation State Grants program, Medicaid health and home and community-based services, Job Corps, Temporary Assistance for Needy Families (TANF), and Workforce Investment Act programs. PROMISE also seeks to facilitate the increased use of such services, ensuring that families are tied into programs for which they might be eligible, but are not yet participating.

Performance Measures	<u>2019</u>	<u>2020</u>	<u>2021</u>

External customer overall satisfaction rating

External customer overall satisfaction rating for Exceptional Student Services.

Agency: Department of Education

				2019	2020	2021
Grant/Project and Description	CFDA	Grantor	AFIS ID	Received	Est. Rev.	Est. Rev. Footnote(s)
Grants for State Assessments and Related Activities	84.369	Department of Education	ASSESS16	275.8	0.0	0.0 2, 6, 8

The purpose of this program is: (1) To support the development of the additional State assessments and standards required by Section 1111(b) of the Elementary and Secondary Education Act (ESEA), as amended; and (2) if a State has developed the assessments and standards required by Section 1111(b), then to support the administration of those assessments or to carry out other activities related to ensuring that the State's schools and local education agencies are held accountable for results.

**Agency:** Department of Education

Grant/Project and Description	CFDA	Grantor	AFIS I	2019 Received	2020 Est. Rev.	2021 Est. Rev.	Footnote(s)
<b>Grants for State Assessments and Related Activities</b>	84.369	Department of Education	ASSESS	275.8	0.0	0.0	2, 6, 8
Performance Measures		<u>2019</u>	<u>2020</u>	<u>2021</u>			
Accountability customer satisfaction survey results		3.97	4.56	4.30			
Accountability customer satisfaction survey results2019 Obj: M customer satisfaction ratings from the baseline established in FY customer feedback.2020 Obj Maintain or increase th							
Number of engagement opportunities for external stakeholder		21	37	25			
Number of engagement opportunities for external stakeholder(s) Accountability policy and implementation2019 Obj:Provide numerternal stakeholder(s) to collaborate and provide feedb							
AzMERIT and AIMS Science administered and accurate results scheduled	s reported as	yes	yes	yes			
AzMERIT and AIMS Science administered and accurate results Administer AzMERIT and AIMS Science and report accurate results the administration of the Menu of Assessments and gather accurate	esults as scheduled						
AZELLA administered and accurate results reported as schedul	led	yes	yes	yes			
AZELLA administered and accurate results reported as schedule and report accurate results as scheduled.2020 Obj: Administer A scheduled.2021 Obj: Administer AZELLA and report accurate r	AZELLA and repo						

Grant/Project and Description	CFDA	Grantor	AFIS ID	2019 Received	2020 Est. Rev.	2021  Est. Rev. F	Footnote(s)
Grants for State Assessments and Related Activities	84.369	Department of Education	ASSESS16	275.8	0.0	0.0	2, 6, 8
MSAA and AIMS A Science administered and accurate results scheduled.	reported as	yes	yes	yes			
MSAA and AIMS A Science administered and accurate results r Administer MSAA and AIMS A Science and report accurate res Administer MSAA and AIMS A Science and report accurate re	ults as scheduled	l.2020 Obj:					

**Agency:** Department of Education

				2019	2020	2021
Grant/Project and Description	CFDA	Grantor	AFIS ID	Received	Est. Rev.	Est. Rev. Footnote(s)
Grants for State Assessments and Related Activities	84.369	Department of Education	ASSESS17	5,982.5	82.3	0.0

The purpose of this program is: (1) To support the development of the additional State assessments and standards required by Section 1111(b) of the Elementary and Secondary Education Act (ESEA), as amended; and (2) if a State has developed the assessments and standards required by Section 1111(b), then to support the administration of those assessments or to carry out other activities related to ensuring that the State's schools and local education agencies are held accountable for results.

Grant/Project and Description	CFDA	Grantor	AFIS II	2019 Received	2020 Est. Rev.	2021 Est. Rev. Footnote(s)
Grants for State Assessments and Related Activities	84.369	Department of Education	ASSESS	5,982.5	82.3	0.0 6
Performance Measures		<u>2019</u>	<u>2020</u>	<u>2021</u>		
Accountability customer satisfaction survey results		3.97	4.56	4.30		
Accountability customer satisfaction survey results 2019 Obj: Ma customer satisfaction ratings from the baseline established in FY customer feedback. 2020 Obj Maintain or increase th						
Number of engagement opportunities for external stakeholder		21	37	25		
Number of engagement opportunities for external stakeholder(s) Accountability policy and implementation 2019 Obj:Provide num external stakeholder(s) to collaborate and provide feedb		•				
MSAA and AIMS A Science administered and accurate results rescheduled.	eported as	yes	yes	yes		
AzMERIT and AIMS Science administered and accurate results and Administer AzMERIT and AIMS Science and report accurate results the administration of the Menu of Assessments and gather accurate the administration of the Menu of Assessments and gather accurate the administration of the Menu of Assessments and gather accurate the administration of the Menu of Assessments and gather accurate the administration of the Menu of Assessments and gather accurate the administration of the Menu of Assessments and gather accurate the administration of the Menu of Assessments and gather accurate the administration of the Menu of Assessments and gather accurate the administration of the Menu of Assessments and gather accurate the administration of the Menu of Assessments and gather accurate the administration of the Menu of Assessments and gather accurate the administration of the Menu of Assessments and gather accurate the administration of the Menu of Assessments and gather accurate the administration of the Menu of Assessments and gather accurate the administration of the Menu of Assessments and gather accurate the administration of the Menu of Assessments and gather accurate the administration of the Menu of Assessments and gather accurate the administration of the Menu of Assessments and gather accurate the administration of the Menu of Assessments and gather accurate the administration of the Menu of Assessments and gather accurate the administration of the Menu of Assessments and gather accurate the administration of the Menu of Assessments and gather accurate the administration of the Menu of Assessments and gather accurate the administration of the Menu of Assessments and gather accurate the administration of the Menu of Assessments and gather accurate the administration of the Menu of Assessments and gather accurate the administration of the Menu of Assessments and gather accurate the administration of the Menu of Assessments and gather accurate the administration of the Assessment accurate the administration of the	ults as scheduled					
AZELLA administered and accurate results reported as schedule	d	yes	yes	yes		
AZELLA administered and accurate results reported as scheduled and report accurate results as scheduled.2020 Obj: Administer AZ scheduled.2021 Obj: Administer AZELLA and report accurate results as a scheduled.2021 Obj: Administer AZELLA and report accurate results as a scheduled.2021 Obj: Administer AZELLA and report accurate results as a scheduled.2021 Obj: Administer AZELLA and report accurate results as a scheduled.2021 Obj: Administer AZELLA and report accurate results as a scheduled.2021 Obj: Administer AZELLA and report accurate results as a scheduled.2021 Obj: Administer AZELLA and report accurate results as a scheduled.2021 Obj: Administer AZELLA and report accurate results as a scheduled.2021 Obj: Administer AZELLA and report accurate results as a scheduled.2021 Obj: Administer AZELLA and report accurate results as a scheduled.2021 Obj: Administer AZELLA and report accurate results as a scheduled.2021 Obj: Administer AZELLA and report accurate results as a scheduled.2021 Obj: Administer AZELLA and report accurate results as a scheduled.2021 Obj: Administer AZELLA and report accurate results as a scheduled.2021 Obj: Administer AZELLA and report accurate results as a scheduled.2021 Obj: Administer AZELLA and report accurate results as a scheduled.2021 Obj: Administer AZELLA and report accurate results as a scheduled.2021 Obj: Administer AZELLA and report accurate results as a scheduled.2021 Obj: Administer AZELLA and report accurate results as a scheduled.2021 Obj: Administer AZELLA and report accurate results as a scheduled.2021 Obj: Administer AZELLA and report accurate results as a scheduled.2021 Obj: Administer AZELLA and report accurate results as a scheduled.2021 Obj: Administer AZELLA and report accurate results as a scheduled.2021 Obj: Administer AZELLA and report accurate results as a scheduled.2021 Obj: Administer AZELLA and report accurate results as a scheduled.2021 Obj: Administer AZELLA and report accurate results as a scheduled.2021 Obj: Administer AZELLA and report accurate results as a s	ZELLA and repo		·			

Grant/Project and Description	CFDA	Grantor	AFIS ID	2019 Received	2020 Est. Rev.	2021 Est. Rev.	Footnote(s)
Grants for State Assessments and Related Activities	84.369	Department of Education	ASSESS17	5,982.5	82.3	0.0	6
MSAA and AIMS A Science administered and accurate results a scheduled	reported as	yes	yes	yes			
MSAA and AIMS A Science administered and accurate results re Administer MSAA and AIMS A Science and report accurate results Administer MSAA and AIMS A Science and report accurate results	ilts as scheduled	d.2020 Obj:					

**Agency:** Department of Education

				2019	2020	2021
Grant/Project and Description	CFDA	Grantor	AFIS ID	Received	Est. Rev.	Est. Rev. Footnote(s)
Grants for State Assessments and Related Activities	84.369	Department of	ASSESS18	3,463.6	2,378.9	1,777.1 <sup>6</sup>

The purpose of this program is: (1) To support the development of the additional State assessments and standards required by Section 1111(b) of the Elementary and Secondary Education Act (ESEA), as amended; and (2) if a State has developed the assessments and standards required by Section 1111(b), then to support the administration of those assessments or to carry out other activities related to ensuring that the State's schools and local education agencies are held accountable for results.

Grant/Project and Description	CFDA	Grantor	AFIS II	2019 Received	2020 Est. Rev.	2021 Est. Rev. F	Footnote(s)
Grants for State Assessments and Related Activities	84.369	Department of Education	ASSESS	18 3,463.6	2,378.9	1,777.1	6
Performance Measures		<u>2019</u>	<u>2020</u>	<u>2021</u>			
Accountability customer satisfaction survey results		3.97	4.56	4.30			
Accountability customer satisfaction survey results2019 Obj: Macustomer satisfaction ratings from the baseline established in FY customer feedback.2020 Obj Maintain or increase th							
Number of engagement opportunities for external stakeholder(		21	37	25			
Number of engagement opportunities for external stakeholder(s) Accountability policy and implementation2019 Obj:Provide nun external stakeholder(s) to collaborate and provide feedb							
MSAA and AIMS A Science administered and accurate results a scheduled.	reported as	yes	yes	yes			
AzMERIT and AIMS Science administered and accurate results Administer AzMERIT and AIMS Science and report accurate results the administration of the Menu of Assessments and gather accur	sults as scheduled	5					
AZELLA administered and accurate results reported as schedule	ed	yes	yes	yes			
AZELLA administered and accurate results reported as schedule and report accurate results as scheduled.2020 Obj: Administer A scheduled.2021 Obj: Administer AZELLA and report accurate results as scheduled.2021 Obj: Administer AZELLA and report accurate results are scheduled.2021 Obj: Administer AZELLA and report accurate results are scheduled.	ZELLA and repo						

Grant/Project and Description	CFDA	Grantor	AFIS ID	2019 Received	2020 Est. Rev.	2021 Est. Rev.	Footnote(s)
<b>Grants for State Assessments and Related Activities</b>	84.369	Department of Education	ASSESS18	3,463.6	2,378.9	1,777.1	6
MSAA and AIMS A Science administered and accurate results is scheduled	reported as	yes	yes	yes			
MSAA and AIMS A Science administered and accurate results re Administer MSAA and AIMS A Science and report accurate results Administer MSAA and AIMS A Science and report accurate results	ilts as scheduled	l.2020 Obj:					

Agency: Department of Education

				2019	2020	2021
Grant/Project and Description	CFDA	Grantor	AFIS ID	Received	Est. Rev.	Est. Rev. Footnote(s)
Grants for State Assessments and Related Activities	84.369	Department of Education	ASSESS19	0.0	5,543.1	2,131.6 3,6

The purpose of this program is: (1) To support the development of the additional State assessments and standards required by Section 1111(b) of the Elementary and Secondary Education Act (ESEA), as amended; and (2) if a State has developed the assessments and standards required by Section 1111(b), then to support the administration of those assessments or to carry out other activities related to ensuring that the State's schools and local education agencies are held accountable for results.

Grant/Project and Description	CFDA	Grantor	AFIS I	D Receive	ed	2020 Est. Rev.	2021 Est. Rev.	Footnote(s)
Grants for State Assessments and Related Activities	84.369	Department of Education	ASSESS	S19 (	0.0	5,543.1	2,131.6	3, 6
Performance Measures		<u>2019</u>	<u>2020</u>	<u>2021</u>				
Accountability customer satisfaction survey results		3.97	4.56	4.30				
Accountability customer satisfaction survey results2019 Obj: Macustomer satisfaction ratings from the baseline established in FY customer feedback.2020 Obj Maintain or increase th								
Number of engagement opportunities for external stakeholder		21	37	25				
Number of engagement opportunities for external stakeholder(s) Accountability policy and implementation2019 Obj:Provide nun external stakeholder(s) to collaborate and provide feedb								
AzMERIT and AIMS Science administered and accurate results scheduled	reported as	yes	yes	yes				
AzMERIT and AIMS Science administered and accurate results Administer AzMERIT and AIMS Science and report accurate results the administration of the Menu of Assessments and gather accur	sults as scheduled							
AZELLA administered and accurate results reported as schedule	ed	yes	yes	yes				
AZELLA administered and accurate results reported as schedule and report accurate results as scheduled.2020 Obj: Administer A scheduled.2021 Obj: Administer AZELLA and report accurate results as a scheduled.2021 Obj: Administer AZELLA and report accurate results as a scheduled.2021 Obj: Administer AZELLA and report accurate results are scheduled.	ZELLA and repo							

Grant/Project and Description	CFDA	Grantor	AFIS ID	2019 Received	2020 Est. Rev.	2021 Est. Rev. Footnote(s)
<b>Grants for State Assessments and Related Activities</b>	84.369	Department of Education	ASSESS19	0.0	5,543.1	2,131.6 <sup>3,6</sup>
MSAA and AIMS A Science administered and accurate results scheduled	reported as	yes	yes	yes		
MSAA and AIMS A Science administered and accurate results re Administer MSAA and AIMS A Science and report accurate results and AIMS A Science and report accurate results results and AIMS A Science and report accurate results results and AIMS A Science and report accurate results results and AIMS A Science and report accurate results results and AIMS A Science and report accurate results results results results and AIMS A Science and report accurate results	ults as scheduled	l.2020 Obj:				

**Agency:** Department of Education

				2019	2020	2021
Grant/Project and Description	CFDA	Grantor	AFIS ID	Received	Est. Rev.	Est. Rev. Footnote(s)
Grants for State Assessments and Related Activities	84.369	Department of Education	ASSESS20	0.0	0.0	5,516.9 5,6

The purpose of this program is: (1) To support the development of the additional State assessments and standards required by Section 1111(b) of the Elementary and Secondary Education Act (ESEA), as amended; and (2) if a State has developed the assessments and standards required by Section 1111(b), then to support the administration of those assessments or to carry out other activities related to ensuring that the State's schools and local education agencies are held accountable for results.

Grant/Project and Description	CFDA	Grantor	AFIS I	D Received	2020 Est. Rev.	2021 Est. Rev.	Footnote(s)
Grants for State Assessments and Related Activities	84.369	Department of Education	ASSESS	320 0.	0.0	5,516.9	5, 6
Performance Measures		<u>2019</u>	<u>2020</u>	<u>2021</u>			
Accountability customer satisfaction survey results		3.97	4.56	4.30			
Accountability customer satisfaction survey results2019 Obj: Macustomer satisfaction ratings from the baseline established in FY customer feedback.2020 Obj Maintain or increase th							
Number of engagement opportunities for external stakeholder		21	37	25			
Number of engagement opportunities for external stakeholder(s) Accountability policy and implementation2019 Obj:Provide numexternal stakeholder(s) to collaborate and provide feedb							
AzMERIT and AIMS Science administered and accurate results scheduled	reported as	yes	yes	yes			
AzMERIT and AIMS Science administered and accurate results Administer AzMERIT and AIMS Science and report accurate re- the administration of the Menu of Assessments and gather accur	sults as scheduled						
AZELLA administered and accurate results reported as schedule	ed	yes	yes	yes			
AZELLA administered and accurate results reported as schedule and report accurate results as scheduled.2020 Obj: Administer A scheduled.2021 Obj: Administer AZELLA and report accurate results as a scheduled.2021 Obj: Administer AZELLA and report accurate results as a scheduled.2021 Obj: Administer AZELLA and report accurate results are scheduled.	ZELLA and repo						

Agency: Department of Education

Grant/Project and Description	CFDA	Grantor	AFIS ID	2019 Received	2020 Est. Rev.	2021 Est. Rev. Footnote(s)
Grants for State Assessments and Related Activities	84.369	Department of Education	ASSESS20	0.0	0.0	5,516.9 5,6
MSAA and AIMS A Science administered and accurate result scheduled.	s reported as	yes	yes	yes		
MSAA and AIMS A Science administered and accurate results Administer MSAA and AIMS A Science and report accurate re Administer MSAA and AIMS A Science and report accurate in	esults as scheduled	.2020 Obj:				
Charter Schools	84.282	Department of Education	CHARTER15	5,581.1	4,692.6	4,535.9 6

The program supports the planning, development, and initial implementation, and replication of charter schools and the dissemination of information on charter schools. Charter schools increase educational options for parents and students and, in exchange for stricter academic accountability, are exempt from many statutory and regulatory requirements.

Performance Measures	<u>2019</u>	<u>2020</u>	<u>2021</u>
Number of academic, governance, and financial monitoring	30		20
Number of academic, governance, and financial monitoring visits conducted			
Provide Governance and Formative Assessment training for awarded schools	16		14
Provide Governance and Formative Assessment training for awarded schools* Custo rating measure has been discontinued.** New objective and measures for 2018/2019 objective and measures			

Agency: Department of Education

				2019	2020	2021	
Grant/Project and Description	CFDA	Grantor	AFIS ID	Received	Est. Rev.	Est. Rev.	Footnote(s)
Charter Schools	84.282	Department of	CHARTER18	1,053.4	3,739.6	3,850.4	6

The program supports the planning, development, and initial implementation, and replication of charter schools and the dissemination of information on charter schools. Charter schools increase educational options for parents and students and, in exchange for stricter academic accountability, are exempt from many statutory and regulatory requirements.

<u>2019</u>	<u>2020</u>	<u>2021</u>				
30		20				
16		14				
Provide Governance and Formative Assessment training for awarded schools  Provide Governance and Formative Assessment training for awarded schools* Customer Service rating measure has been discontinued.** New objective and measures for 2018/2019 replaces 2017 objective and measures						
	30 16 mer Service	30  16 mer Service				

Agency: Department of Education

				2019	2020	2021
Grant/Project and Description	CFDA	Grantor	AFIS ID	Received	Est. Rev.	Est. Rev. Footnote(s)
Child and Adult Care Food Program	10.558	Department of Agriculture	CNPAGAUDIT 17	(0.1)	0.0	0.0 2, 6, 8

To assist States, through grants-in-aid and other means, to initiate and maintain nonprofit food service programs for children and elderly or impaired adults enrolled in nonresidential day care facilities, children attending afterschool care programs in low-income areas, and children residing in emergency shelters. This program provides aid to child and adult care institutions and day care homes for the provision of nutritious foods that contribute to the wellness, healthy growth, and development of young children, and the health and wellness of older adults and chronically impaired disabled persons.

Performance Measures	<u>2019</u>	<u>2020</u>	<u>2021</u>
Percent of Food Service Management Contracts in program compliance with invoicing SFAs.	93		94
Maintain the percentage of Food Service Management Companies (FSMC) correctly 93 to 94.	invoicing schools	at	
Percent of claims reimbursed within 45 days	99.99		99
Maintain a percentage rating of 99% for external customers receiving their reimburse days.	ments within 45		
Percent of Child and Adult Food Care Program Sponsor reviews with no serious deficiencies.	95		94
Maintain 94 percent or better, of Child and Adult Food Care Program Sponsor review deficiencies.	vs without serious	<b>S</b>	
Overall external customer rating on Health & Nutrition Services.	4.24		4.32
Increase external customer satisfaction rating of Health & Nutrition Services from 4.2	29 to 4.32.		

Agency: Department of Education

				2019	2020	2021
Grant/Project and Description	CFDA	Grantor	AFIS ID	Received	Est. Rev.	Est. Rev. Footnote(s)
Child and Adult Care Food Program	10.558	Department of Agriculture	CNPAGAUDIT	180.3	0.0	0.0 2, 6, 8

To assist States, through grants-in-aid and other means, to initiate and maintain nonprofit food service programs for children and elderly or impaired adults enrolled in nonresidential day care facilities, children attending afterschool care programs in low-income areas, and children residing in emergency shelters. This program provides aid to child and adult care institutions and day care homes for the provision of nutritious foods that contribute to the wellness, healthy growth, and development of young children, and the health and wellness of older adults and chronically impaired disabled persons.

Performance Measures	<u>2019</u>	<u>2020</u>	<u>2021</u>
Percent of Food Service Management Contracts in program compliance with invoicing SFAs.	93		94
Maintain the percentage of Food Service Management Companies (FSMC) correctly 93 to 94.	invoicing schools	at	
Percent of claims reimbursed within 45 days	99.99		99
Maintain a percentage rating of 99% for external customers receiving their reimbursed days.	ments within 45		
Percent of Child and Adult Food Care Program Sponsor reviews with no serious deficiencies.	95		94
Maintain 94 percent or better, of Child and Adult Food Care Program Sponsor review deficiencies.	vs without serious		
Overall external customer rating on Health & Nutrition Services.	4.24		4.32
Increase external customer satisfaction rating of Health & Nutrition Services from 4.2	29 to 4.32.		

Agency: Department of Education

				2019	2020	2021
Grant/Project and Description	CFDA	Grantor	AFIS ID	Received	Est. Rev.	Est. Rev. Footnote(s)
Child and Adult Care Food Program	10.558	Department of Agriculture	CNPAGAUDIT 19	365.8	645.0	0.0

To assist States, through grants-in-aid and other means, to initiate and maintain nonprofit food service programs for children and elderly or impaired adults enrolled in nonresidential day care facilities, children attending afterschool care programs in low-income areas, and children residing in emergency shelters. This program provides aid to child and adult care institutions and day care homes for the provision of nutritious foods that contribute to the wellness, healthy growth, and development of young children, and the health and wellness of older adults and chronically impaired disabled persons.

Performance Measures	<u>2019</u>	<u>2020</u>	<u>2021</u>
Percent of Food Service Management Contracts in program compliance with invoicing SFAs.	93		94
Maintain the percentage of Food Service Management Companies (FSMC) correctly 93 to 94.	invoicing schools	at	
Percent of claims reimbursed within 45 days	99.99		99
Maintain a percentage rating of 99% for external customers receiving their reimbursed days.	ments within 45		
Percent of Child and Adult Food Care Program Sponsor reviews with no serious deficiencies.	95		94
Maintain 94 percent or better, of Child and Adult Food Care Program Sponsor review deficiencies.	vs without serious		
Overall external customer rating on Health & Nutrition Services.	4.24		4.32
Increase external customer satisfaction rating of Health & Nutrition Services from 4.2	29 to 4.32.		

Agency: Department of Education

				2019	2020	2021
Grant/Project and Description	CFDA	Grantor	AFIS ID	Received	Est. Rev.	Est. Rev. Footnote(s)
Child and Adult Care Food Program	10.558	Department of Agriculture	CNPAGAUDIT 20	0.0	353.4	404.7 3, 6

Performance Measures	<u>2019</u>	<u>2020</u>	<u>2021</u>
Percent of Food Service Management Contracts in program compliance with invoicing SFAs	93		94
Maintain the percentage of Food Service Management Companies (FSMC) correctly 93 to 94.	invoicing schools	at	
Percent of claims reimbursed within 45 days	99.99		99
Maintain a percentage rating of 99% for external customers receiving their reimburse days.	ements within 45		
Percent of Child and Adult Food Care Program Sponsor reviews with no serious deficiencies	95		94
Maintain 94 percent or better, of Child and Adult Food Care Program Sponsor review deficiencies.	vs without serious	<b>i</b>	
Overall external customer rating on Health & Nutrition Services	4.24		4.32
Increase external customer satisfaction rating of Health & Nutrition Services from 4.3	29 to 4.32.		

**Agency:** Department of Education

				2019	2020	2021
Grant/Project and Description	CFDA	Grantor	AFIS ID	Received	Est. Rev.	Est. Rev. Footnote(s)
Child and Adult Care Food Program	10.558	Department of Agriculture	CNPAGAUDIT 21	0.0	0.0	365.0 2,5,6

To assist States, through grants-in-aid and other means, to initiate and maintain nonprofit food service programs for children and elderly or impaired adults enrolled in nonresidential day care facilities, children attending afterschool care programs in low-income areas, and children residing in emergency shelters. This program provides aid to child and adult care institutions and day care homes for the provision of nutritious foods that contribute to the wellness, healthy growth, and development of young children, and the health and wellness of older adults and chronically impaired disabled persons.

Performance Measures	<u>2019</u>	<u>2020</u>	<u>2021</u>
Percent of Food Service Management Contracts in program compliance with invoicing SFAs.	93		94
Maintain the percentage of Food Service Management Companies (FSMC) correctly 93 to 94.	invoicing schools	at	
Percent of claims reimbursed within 45 days.	99.99		99
Maintain a percentage rating of 99% for external customers receiving their reimburse days.	ements within 45		
Percent of Child and Adult Food Care Program Sponsor reviews with no serious deficiencies.	95		94
Maintain 94 percent or better, of Child and Adult Food Care Program Sponsor review deficiencies.	ws without serious	<b>i</b>	
Overall external customer rating on Health & Nutrition Services.	4.24		4.32
Increase external customer satisfaction rating of Health & Nutrition Services from 4.3	29 to 4.32.		

**Agency:** Department of Education

				2019	2020	2021
Grant/Project and Description	CFDA	Grantor	AFIS ID	Received	Est. Rev.	Est. Rev. Footnote(s)
School Breakfast Program	10.553	Department of Agriculture	CNPBREAK16	(9.3)	0.0	0.0 2, 6, 8

Performance Measures	<u>2019</u>	<u>2020</u>	<u>2021</u>
Percent of Food Service Management Contracts in program compliance with invoicing SFAs	93		94
Maintain the percentage of Food Service Management Companies (FSMC) correctly 93 to 94.	invoicing school	s at	
Percent of claims reimbursed within 45 days	99.99		99
Maintain a percentage rating of 99% for external customers receiving their reimburse days.	ments within 45		
Percent of Child and Adult Food Care Program Sponsor reviews with no serious deficiencies	95		94
Maintain 94 percent or better, of Child and Adult Food Care Program Sponsor review deficiencies.	vs without seriou	S	
To increase customer satisfaction with Health & Nutrition services	4.24		4.32
Increase external customer satisfaction rating of Health & Nutrition Services from 4.2	29 to 4.32.		

**Agency:** Department of Education

				2019	2020	2021
Grant/Project and Description	CFDA	Grantor	AFIS ID	Received	Est. Rev.	Est. Rev. Footnote(s)
School Breakfast Program	10.553	Department of Agriculture	CNPBREAK17	(109.1)	0.0	0.0 2, 6, 8

Performance Measures	2019	2020	2021
Percent of Food Service Management Contracts in program compliance with invoicing SFAs	93		94
Maintain the percentage of Food Service Management Companies (FSMC) correctly i 93 to 94.	nvoicing school	ls at	
Percent of claims reimbursed within 45 days.	99.99		99
Maintain a percentage rating of 99% for external customers receiving their reimburser days.	ments within 45		
Percent of Child and Adult Food Care Program Sponsor reviews with no serious deficiencies	95		94
Maintain 94 percent or better, of Child and Adult Food Care Program Sponsor review deficiencies.	s without seriou	IS .	
Overall external customer rating on Health & Nutrition Services	4.24		4.32
Increase external customer satisfaction rating of Health & Nutrition Services from 4.2	9 to 4.32.		

**Agency:** Department of Education

				2019	2020	2021
Grant/Project and Description	CFDA	Grantor	AFIS ID	Received	Est. Rev.	Est. Rev. Footnote(s)
School Breakfast Program	10.553	Department of Agriculture	CNPBREAK18	22,920.8	0.0	0.0 2, 6, 8

<u>2019</u>	2020	<u>2021</u>
93		94
invoicing school	ls at	
99.99		99
ements within 45		
95		94
ws without seriou	IS .	
4.24		4.32
29 to 4.32.		
	93 invoicing school 99.99 ements within 45 95 vs without seriou 4.24	93 invoicing schools at  99.99 ements within 45  95 vs without serious  4.24

**Agency:** Department of Education

				2019	2020	2021
Grant/Project and Description	CFDA	Grantor	AFIS ID	Received	Est. Rev.	Est. Rev. Footnote(s)
School Breakfast Program	10.553	Department of Agriculture	CNPBREAK19	74,048.3	52,729.6	0.0 2,6

To assist States in providing a nutritious nonprofit breakfast service for school children, through cash grants and food donations.

Performance Measures	<u>2019</u>	<u>2020</u>	<u>2021</u>
Percent of Food Service Management Contracts in program compliance with invoicing SFAs.	93		94
Maintain the percentage of Food Service Management Companies (FSMC) correctly 93 to 94.	invoicing school	ls at	
Percent of claims reimbursed within 45 days	99.99		99
Maintain a percentage rating of 99% for external customers receiving their reimbursed days.	ments within 45		
Percent of Child and Adult Food Care Program Sponsor reviews with no serious deficiencies.	95		94
Maintain 94 percent or better, of Child and Adult Food Care Program Sponsor review deficiencies.	s without seriou	ıs	
Overall external customer rating on Health & Nutrition Services.	4.24		4.32
Increase external customer satisfaction rating of Health & Nutrition Services from 4.2	9 to 4.32.		

**Agency:** Department of Education

				2019	2020	2021
Grant/Project and Description	CFDA	Grantor	AFIS ID	Received	Est. Rev.	Est. Rev. Footnote(s)
School Breakfast Program	10.553	Department of Agriculture	CNPBREAK20	0.0	48,260.8	40,800.1 2, 3, 6

<u>2019</u>	2020	<u>2021</u>
93		94
invoicing school	ls at	
99.99		99
ements within 45		
95		94
ws without seriou	IS	
4.24		4.32
29 to 4.32.		
	93 invoicing school 99.99 ements within 45 95 vs without seriou 4.24	93 invoicing schools at  99.99 ements within 45  95 vs without serious  4.24

**Agency:** Department of Education

				2019	2020	2021	
Grant/Project and Description	CFDA	Grantor	AFIS ID	Received	Est. Rev.	Est. Rev. Foo	otnote(s)
School Breakfast Program	10.553	Department of Agriculture	CNPBREAK21	0.0	0.0	59,000.0 2,5,	, 6

<u>2019</u>	2020	<u>2021</u>
93		94
invoicing school	ls at	
99.99		99
ements within 45		
95		94
ws without seriou	IS .	
4.24		4.32
29 to 4.32.		
	93 invoicing school 99.99 ements within 45 95 vs without seriou 4.24	93 invoicing schools at  99.99 ements within 45  95 vs without serious  4.24

Agency: Department of Education

				2019	2020	2021
Grant/Project and Description	CFDA	Grantor	AFIS ID	Received	Est. Rev.	Est. Rev. Footnote(s)
Child and Adult Care Food Program	10.558	Department of Agriculture	CNPCOMMOD 17	(0.6)	0.0	0.0 2, 6, 8

To assist States, through grants-in-aid and other means, to initiate and maintain nonprofit food service programs for children and elderly or impaired adults enrolled in nonresidential day care facilities, children attending afterschool care programs in low-income areas, and children residing in emergency shelters. This program provides aid to child and adult care institutions and day care homes for the provision of nutritious foods that contribute to the wellness, healthy growth, and development of young children, and the health and wellness of older adults and chronically impaired disabled persons.

Performance Measures	<u>2019</u>	<u>2020</u>	<u>2021</u>
Percent of Food Service Management Contracts in program compliance with invoicing SFAs.	93		94
Maintain the percentage of Food Service Management Companies (FSMC) correctly 93 to 94.	invoicing schools	at	
Percent of claims reimbursed within 45 days.	99.99		99
Maintain a percentage rating of 99% for external customers receiving their reimburse days.	ements within 45		
Percent of Child and Adult Food Care Program Sponsor reviews with no serious deficiencies.	95		94
Maintain 94 percent or better, of Child and Adult Food Care Program Sponsor review deficiencies.	ws without serious	<b>i</b>	
Overall external customer rating on Health & Nutrition Services.	4.24		4.32
Increase external customer satisfaction rating of Health & Nutrition Services from 4.3	29 to 4.32.		

Agency: Department of Education

				2019	2020	2021
Grant/Project and Description	CFDA	Grantor	AFIS ID	Received	Est. Rev.	Est. Rev. Footnote(s)
Child and Adult Care Food Program	10.558	Department of Agriculture	CNPCOMMOD 18	679.4	0.0	0.0 2, 6, 8

To assist States, through grants-in-aid and other means, to initiate and maintain nonprofit food service programs for children and elderly or impaired adults enrolled in nonresidential day care facilities, children attending afterschool care programs in low-income areas, and children residing in emergency shelters. This program provides aid to child and adult care institutions and day care homes for the provision of nutritious foods that contribute to the wellness, healthy growth, and development of young children, and the health and wellness of older adults and chronically impaired disabled persons.

Performance Measures	<u>2019</u>	<u>2020</u>	<u>2021</u>
Percent of Food Service Management Contracts in program compliance with invoicing SFAs.	93		94
Maintain the percentage of Food Service Management Companies (FSMC) correctly 93 to 94.	invoicing schools	at	
Percent of claims reimbursed within 45 days	99.99		99
Maintain a percentage rating of 99% for external customers receiving their reimburse days.	ments within 45		
Percent of Child and Adult Food Care Program Sponsor reviews with no serious deficiencies.	95		94
Maintain 94 percent or better, of Child and Adult Food Care Program Sponsor review deficiencies.	vs without serious	<b>S</b>	
Overall external customer rating on Health & Nutrition Services.	4.24		4.32
Increase external customer satisfaction rating of Health & Nutrition Services from 4.2	29 to 4.32.		

**Agency:** Department of Education

				2019	2020	2021
Grant/Project and Description	CFDA	Grantor	AFIS ID	Received	Est. Rev.	Est. Rev. Footnote(s)
Child and Adult Care Food Program	10.558	Department of Agriculture	CNPCOMMOD 19	1,415.4	667.0	0.0 2,6

Performance Measures	<u>2019</u>	<u>2020</u>	<u>2021</u>
Percent of Food Service Management Contracts program compliance with invoicing SFAs.	93		94
Maintain the percentage of Food Service Management Companies (FSMC) correctly 93 to 94.	invoicing schools	s at	
Percent of claims reimbursed within 45 days.	99.99		99
Maintain a percentage rating of 99% for external customers receiving their reimburse days.	ments within 45		
Percent of Child and Adult Food Care Program Sponsor reviews with no serious deficiencies.	95		94
Maintain 94 percent or better, of Child and Adult Food Care Program Sponsor review deficiencies.	vs without serious	3	
Overall external customer rating on Health & Nutrition Services.	4.24		4.32
Increase external customer satisfaction rating of Health & Nutrition Services from 4.2	29 to 4.32.		

Agency: Department of Education

				2019	2020	2021	
Grant/Project and Description	CFDA	Grantor	AFIS ID	Received	Est. Rev.	Est. Rev.	Footnote(s)
Child and Adult Care Food Program	10.558	Department of Agriculture	CNPCOMMOD 20	0.0	1,051.6	1,068.7	2, 3, 6

Performance Measures	<u>2019</u>	<u>2020</u>	<u>2021</u>
Percent of Food Service Management Contracts in program compliance with invoicing SFAs	93		94
Maintain the percentage of Food Service Management Companies (FSMC) correctly 93 to 94.	y invoicing schools	at	
Percent of claims reimbursed within 45 days.	99.99		99
Maintain a percentage rating of 99% for external customers receiving their reimburs days.	sements within 45		
Percent of Child and Adult Food Care Program Sponsor reviews with no serious deficiencies	95		94
Maintain 94 percent or better, of Child and Adult Food Care Program Sponsor revie deficiencies.	ews without serious		
Overall external customer rating on Health & Nutrition Services	4.24		4.32
Increase external customer satisfaction rating of Health & Nutrition Services from 4	.29 to 4.32.		

Agency: Department of Education

				2019	2020	2021
Grant/Project and Description	CFDA	Grantor	AFIS ID	Received	Est. Rev.	Est. Rev. Footnote(s)
Child and Adult Care Food Program	10.558	Department of Agriculture	CNPCOMMOD 21	0.0	0.0	1,500.0 2,5,6

Performance Measures	<u>2019</u>	<u>2020</u>	<u>2021</u>
Percent of Food Service Management Contracts in program compliance with invoicing SFAs.	93		94
Maintain the percentage of Food Service Management Companies (FSMC) correctly 93 to 94.	invoicing schools	at	
Percent of claims reimbursed within 45 days.	99.99		99
Maintain a percentage rating of 99% for external customers receiving their reimburse days.	ements within 45		
Percent of Child and Adult Food Care Program Sponsor reviews with no serious deficiencies.	95		94
Maintain 94 percent or better, of Child and Adult Food Care Program Sponsor review deficiencies.	ws without serious	<b>i</b>	
Overall external customer rating on Health & Nutrition Services.	4.24		4.32
Increase external customer satisfaction rating of Health & Nutrition Services from 4.3	29 to 4.32.		

Agency: Department of Education

				2019	2020	2021
Grant/Project and Description	CFDA	Grantor	AFIS ID	Received	Est. Rev.	Est. Rev. Footnote(s)
Child Nutrition Discretionary Grants Limited Availability	10.579	Department of Agriculture	CNPDGLA17	55.7	0.0	0.0 2, 6, 8

Administrative Review and Training (ART) grants are available to State agencies to assist local educational agencies' administrative personnel on application, certification, verification, meal counting, and meal claiming procedures. Equipment Assistance grants are available to States agencies for providing equipment to improve school food services. Grants to Improve Health and Nutrition are available to State agencies for projects that are aimed at improving the health and wellness of children in child care settings. School Breakfast Expansion grants are available to eligible State agencies to provide subgrants to local educational agencies for qualifying schools to establish, maintain, or expand the School Breakfast Program. Direct Certification Technical Assistance grants are available to assist States agencies in improving their direct certification processes and rates.

				201	19	2020	2021	
Grant/Project and Description	CFDA	Grantor	AFIS ID	Rece	ived	Est. Rev.	Est. Rev.	Footnote(s)
Child Nutrition Discretionary Grants Limited Availability	10.579	Department of Agriculture	CNPDGLA	17	55.7	0.0	0.0	2, 6, 8
Performance Measures		<u>2019</u>	2020	<u>2021</u>				
Percent of Food Service Management Contracts in program comp invoicing SFAs	liance with	93		94				
Maintain the percentage of Food Service Management Companies 93 to 94.	s (FSMC) corre	ctly invoicing schools	at					
Percent of claims reimbursed within 45 days		99.99		99				
Maintain a percentage rating of 99% for external customers received days.	ing their reimb	ursements within 45						
Percent of Child and Adult Food Care Program Sponsor reviews velocities	with no serious	95		94				
Maintain 94 percent or better, of Child and Adult Food Care Prog deficiencies	ram Sponsor re	views without serious						
Overall external customer rating on Health & Nutrition Services		4.24		4.32				
Increase external customer satisfaction rating of Health & Nutrition	on Services from	n 4.29 to 4.32.						

**Agency:** Department of Education

				2019	2020	2021
Grant/Project and Description	CFDA	Grantor	AFIS ID	Received	Est. Rev.	Est. Rev. Footnote(s)
Child Nutrition Discretionary Grants Limited Availability	10.579	Department of Agriculture	CNPDGLA18	315.1	358.4	0.0 2,6

Administrative Review and Training (ART) grants are available to State agencies to assist local educational agencies' administrative personnel on application, certification, verification, meal counting, and meal claiming procedures. Equipment Assistance grants are available to States agencies for providing equipment to improve school food services. Grants to Improve Health and Nutrition are available to State agencies for projects that are aimed at improving the health and wellness of children in child care settings. School Breakfast Expansion grants are available to eligible State agencies to provide subgrants to local educational agencies for qualifying schools to establish, maintain, or expand the School Breakfast Program. Direct Certification Technical Assistance grants are available to assist States agencies in improving their direct certification processes and rates.

				2019	2020	2021	
Grant/Project and Description	CFDA	Grantor	AFIS ID	Received	Est. Rev.	Est. Rev.	Footnote(s)
Child Nutrition Discretionary Grants Limited Availability	10.579	Department of Agriculture	CNPDGLA1	8 315.1	358.4	0.0	2, 6
Performance Measures		<u>2019</u>	<u>2020</u>	<u>2021</u>			
Percent of Food Service Management Contracts in program compinvoicing SFAs	oliance with	93		94			
Maintain the percentage of Food Service Management Companies 93 to 94.	s (FSMC) corre	ctly invoicing schools	at				
Percent of claims reimbursed within 45 days		99.99		99			
Maintain a percentage rating of 99% for external customers received days.	ving their reimb	ursements within 45					
Percent of Child and Adult Food Care Program Sponsor reviews deficiencies	with no serious	95		94			
Maintain 94 percent or better, of Child and Adult Food Care Prog deficiencies.	gram Sponsor re	views without serious					
Overall external customer rating on Health & Nutrition Services		4.24		4.32			
Increase external customer satisfaction rating of Health & Nutrition	on Services from	n 4.29 to 4.32.					

**Agency:** Department of Education

				2019	2020	2021
Grant/Project and Description	CFDA	Grantor	AFIS ID	Received	Est. Rev.	Est. Rev. Footnote(s)
Child Nutrition Discretionary Grants Limited Availability	10.579	Department of Agriculture	CNPDGLA19	0.0	679.5	0.0 2, 3, 6

Administrative Review and Training (ART) grants are available to State agencies to assist local educational agencies' administrative personnel on application, certification, verification, meal counting, and meal claiming procedures. Equipment Assistance grants are available to States agencies for providing equipment to improve school food services. Grants to Improve Health and Nutrition are available to State agencies for projects that are aimed at improving the health and wellness of children in child care settings. School Breakfast Expansion grants are available to eligible State agencies to provide subgrants to local educational agencies for qualifying schools to establish, maintain, or expand the School Breakfast Program. Direct Certification Technical Assistance grants are available to assist States agencies in improving their direct certification processes and rates.

Grant/Project and Description	CFDA	Grantor	AFIS ID		019 eived	2020 Est. Rev.	2021 Est. Rev.	Footnote(s)
Child Nutrition Discretionary Grants Limited Availability	10.579	Department of Agriculture	CNPDGLA	A19	0.0	679.5	0.0	2, 3, 6
Performance Measures		<u>2019</u>	<u>2020</u>	2021				
Percent of Food Service Management Contracts in program cominvoicing SFAs.	pliance with	93		94				
Maintain the percentage of Food Service Management Companie 93 to 94.	es (FSMC) correc	ctly invoicing schools	at					
Percent of claims reimbursed within 45 days.		99.99		99				
Maintain a percentage rating of 99% for external customers receidays.	iving their reimb	ursements within 45						
Percent of Child and Adult Food Care Program Sponsor reviews deficiencies	with no serious	95		94				
Maintain 94 percent or better, of Child and Adult Food Care Prodeficiencies.	gram Sponsor rev	views without serious						
Overall external customer rating on Health & Nutrition Services.		4.24		4.32				
Increase external customer satisfaction rating of Health & Nutriti	ion Services from	1 4.29 to 4.32.						

**Agency:** Department of Education

				2019	2020	2021
Grant/Project and Description	CFDA	Grantor	AFIS ID	Received	Est. Rev.	Est. Rev. Footnote(s)
National School Lunch Program	10.555	Department of Agriculture	CNPERF	4.8	291.2	0.0

To assist States, through cash grants and food donations, in providing a nutritious nonprofit lunch service for school children and to encourage the domestic consumption of nutritious agricultural commodities.

Performance Measures	<u>2019</u>	<u>2020</u>	<u>2021</u>
Percent of Food Service Management Contracts in program compliance with invoicing SFAs	93		94
Maintain the percentage of Food Service Management Companies (FSMC) correctly 93 to 94.	invoicing school	s at	
Percent of claims reimbursed within 45 days	99.99		99
Maintain a percentage rating of 99% for external customers receiving their reimburse days.	ements within 45		
Percent of Child and Adult Food Care Program Sponsor reviews with no serious deficiencies	95		92
Maintain 94 percent or better, of Child and Adult Food Care Program Sponsor review deficiencies.	ws without seriou	S	
Overall external customer rating on Health & Nutrition Services	4.24		4.32
Increase external customer satisfaction rating of Health & Nutrition Services from 4.	29 to 4.32.		

Federal Operating Budget Detail Page 253

Grant/Project and Description	CFDA	Grantor	AFIS ID	2019 Received	2020 Est. Rev.	2021 Est. Rev.	Footnote(s)		
Fresh Fruit and Vegetable Program	10.582	Department of Agriculture	CNPFRUIT15	(0.6)	0.0	0.0	2, 6, 8		
To assist States, through cash grants, in providing free fresh fruits and vegetables to elementary school children.									
Performance Measures		<u>2019</u>	<u>2020</u> <u>20</u>	021					
Percent of Food Service Management Contracts in program cominvoicing SFAs.	pliance with	93		94					
Maintain the percentage of Food Service Management Companie 93 to 94.	es (FSMC) correc	etly invoicing schools	at						
Percent of claims reimbursed within 45 days.		99.99		99					
Maintain a percentage rating of 99% for external customers received days.	iving their reimbu	ursements within 45							
Percent of Child and Adult Food Care Program Sponsor reviews deficiencies.	with no serious	95		94					
Maintain 94 percent or better, of Child and Adult Food Care Prodeficiencies	gram Sponsor rev	views without serious							
Overall external customer rating on Health & Nutrition Services.  Increase external customer satisfaction rating of Health & Nutriti		4.24 a 4.29 to 4.32.		4.32					

				2019	2020	2021	
Grant/Project and Description	CFDA	Grantor	AFIS ID	Received	Est. Rev.	Est. Rev.	Footnote(s)
Fresh Fruit and Vegetable Program	10.582	Department of Agriculture	CNPFRUIT16	(0.2)	0.0	0.0	2, 6, 8
To assist States, through cash grants, in providing free fresh fruits a	and vegetables t	o elementary school ch	nildren.				
Performance Measures		<u>2019</u>	<u>2020</u> <u>2</u>	021			
Percent of Food Service Management Contracts in program compinvoicing SFAs.	liance with	93		94			
Maintain the percentage of Food Service Management Companies 93 to 94.	s (FSMC) corre	ctly invoicing schools	at				
Percent of claims reimbursed within 45 days		99.99		99			
Maintain a percentage rating of 99% for external customers received days.	ving their reimb	oursements within 45					
Percent of Child and Adult Food Care Program Sponsor reviews deficiencies	with no serious	95		94			
Maintain 94 percent or better, of Child and Adult Food Care Prog deficiencies	gram Sponsor re	eviews without serious					
Overall external customer rating on Health Nutrition Services.  Increase external customer satisfaction rating of Health & Nutrition	on Services from	4.24 m 4.29 to 4.32.		4.32			

				2019	2020	2021	
Grant/Project and Description	CFDA	Grantor	AFIS ID	Received	Est. Rev.	Est. Rev.	Footnote(s)
Fresh Fruit and Vegetable Program	10.582	Department of Agriculture	CNPFRUIT17	0.0	0.0	0.0	2, 6
To assist States, through cash grants, in providing free fresh fruits a	and vegetables to	o elementary school ch	nildren.				
Performance Measures		2019	2020 2	021			
Percent of Food Service Management Contracts in program comp invoicing SFAs	liance with	93		94			
Maintain the percentage of Food Service Management Companies 93 to 94.	s (FSMC) correc	ctly invoicing schools	at				
Percent of claims reimbursed within 45 days		99.99		99			
Maintain a percentage rating of 99% for external customers received days.	ving their reimb	ursements within 45					
Percent of Child and Adult Food Care Program Sponsor reviews deficiencies	with no serious	95		94			
Maintain 94 percent or better, of Child and Adult Food Care Prog deficiencies.	ram Sponsor re	views without serious					
Overall external customer rating on Health & Nutrition Services.  Increase external customer satisfaction rating of Health & Nutrition	on Services fron	4.24 n 4.29 to 4.32.		4.32			
<u> </u>							

				2019	2020	2021	
Grant/Project and Description	CFDA	Grantor	AFIS ID	Received	Est. Rev.	Est. Rev.	Footnote(s)
Fresh Fruit and Vegetable Program	10.582	Department of Agriculture	CNPFRUIT18	621.8	0.0	0.0	2, 6, 8
To assist States, through cash grants, in providing free fresh fruits	and vegetables to	o elementary school cl	hildren.				
Performance Measures		<u>2019</u>	<u>2020</u> <u>20</u>	021			
Percent of Food Service Management Contracts in program cominvoicing SFAs.	pliance with	93		94			
Maintain the percentage of Food Service Management Companie 93 to 94.	es (FSMC) correc	ctly invoicing schools	at				
Percent of claims reimbursed within 45 days.		99.99		99			
Maintain a percentage rating of 99% for external customers received days.	iving their reimbo	ursements within 45					
Percent of Child and Adult Food Care Program Sponsor reviews deficiencies.	with no serious	95		94			
Maintain 94 percent or better, of Child and Adult Food Care Prodeficiencies	gram Sponsor rev	views without serious					
Overall external customer rating on Health & Nutrition Services.  Increase external customer satisfaction rating of Health & Nutriti		4.24 n 4.29 to 4.32.		4.32			

				2019	2020	2021	
Grant/Project and Description	CFDA	Grantor	AFIS ID	Received	Est. Rev.	Est. Rev.	Footnote(s)
Fresh Fruit and Vegetable Program	10.582	Department of Agriculture	CNPFRUIT19	2,864.3	641.0	0.0	2, 6
To assist States, through cash grants, in providing free fresh fruits	and vegetables to	o elementary school cl	hildren.				
Performance Measures		<u>2019</u>	<u>2020</u> <u>20</u>	021			
Percent of Food Service Management Contracts in program cominvoicing SFAs.	pliance with	93		94			
Maintain the percentage of Food Service Management Companie 93 to 94.	es (FSMC) corre	ctly invoicing schools	at				
Percent of claims reimbursed within 45 days		99.99		99			
Maintain a percentage rating of 99% for external customers received days	iving their reimb	ursements within 45					
Percent of Child and Adult Food Care Program Sponsor reviews deficiencies.	with no serious	95		94			
Maintain 94 percent or better, of Child and Adult Food Care Prodeficiencies	gram Sponsor re	views without serious					
Overall external customer rating on Health & Nutrition Services.  Increase external customer satisfaction rating of Health & Nutriti		4.24 n 4.29 to 4.32.		4.32			

				2019	2020	2021	
Grant/Project and Description	CFDA	Grantor	AFIS ID	Received	Est. Rev.	Est. Rev.	$\underline{Footnote(s)}$
Fresh Fruit and Vegetable Program	10.582	Department of Agriculture	CNPFRUIT20	0.0	3,209.0	782.5	2, 3, 6
To assist States, through cash grants, in providing free fresh fruits a	and vegetables t	to elementary school ch	hildren.				
Performance Measures		<u>2019</u>	<u>2020</u> <u>2</u> 0	021			
Percent of Food Service Management Contracts in program comp invoicing SFAs.	oliance with	93		94			
Maintain the percentage of Food Service Management Companies 93 to 94.	s (FSMC) corre	ectly invoicing schools	at				
Percent of claims reimbursed within 45 days		99.99		99			
Maintain a percentage rating of 99% for external customers received days.	ving their reimb	oursements within 45					
Percent of Child and Adult Food Care Program Sponsor reviews deficiencies.	with no serious	95		94			
Maintain 94 percent or better, of Child and Adult Food Care Prog deficiencies.	gram Sponsor re	eviews without serious					
Overall external customer rating on Health & Nutrition Services.		4.24		4.32			
Increase external customer satisfaction rating of Health & Nutrition	on Services from	n 4.29 to 4.32.					

				2019	2020	2021	
Grant/Project and Description	CFDA	Grantor	AFIS ID	Received	Est. Rev.	Est. Rev.	Footnote(s)
Fresh Fruit and Vegetable Program	10.582	Department of Agriculture	CNPFRUIT21	0.0	0.0	3,217.5	2, 5, 6
To assist States, through cash grants, in providing free fresh fruits	and vegetables to	o elementary school ch	nildren.				
Performance Measures		<u>2019</u>	<u>2020</u> <u>2</u>	2021			
Percent of Food Service Management Contracts in program compinvoicing SFAs.	oliance with	93		94			
Maintain the percentage of Food Service Management Companie 93 to 94.	s (FSMC) corre	ctly invoicing schools	at				
Percent of claims reimbursed within 45 days.		99.99		99			
Maintain a percentage rating of 99% for external customers recei days.	ving their reimb	ursements within 45					
Percent of Child and Adult Food Care Program Sponsor reviews deficiencies.	with no serious	95		94			
Maintain 94 percent or better, of Child and Adult Food Care Prog deficiencies	gram Sponsor re	views without serious					
Overall external customer rating on Health & Nutrition Services.  Increase external customer satisfaction rating of Health & Nutrition	on Services fron	4.24 n 4.29 to 4.32.		4.32			

Agency: Department of Education

				2019	2020	2021
Grant/Project and Description	CFDA	Grantor	AFIS ID	Received	Est. Rev.	Est. Rev. Footnote(s)
Child and Adult Care Food Program	10.558	Department of Agriculture	CNPMEAL17	(13.7)	0.0	0.0 2, 6, 8

Performance Measures	<u>2019</u>	<u>2020</u>	<u>2021</u>
Percent of Food Service Management Contracts in program compliance with invoicing SFAs.	93		94
Maintain the percentage of Food Service Management Companies (FSMC) correctly 93 to 94.	invoicing schools	s at	
Percent of claims reimbursed within 45 days	99.99		99
Maintain a percentage rating of 99% for external customers receiving their reimburse days.	ments within 45		
Percent of Child and Adult Food Care Program Sponsor reviews with no serious deficiencies.	95		94
Maintain 94 percent or better, of Child and Adult Food Care Program Sponsor review deficiencies.	vs without serious	3	
Overall external customer rating on Health & Nutrition Services.	4.24		4.32
Increase external customer satisfaction rating of Health & Nutrition Services from 4.2	29 to 4.32.		

Agency: Department of Education

				2019	2020	2021
Grant/Project and Description	CFDA	Grantor	AFIS ID	Received	Est. Rev.	Est. Rev. Footnote(s)
Child and Adult Care Food Program	10.558	Department of Agriculture	CNPMEAL18	15,889.5	0.0	0.0 2, 6, 8

To assist States, through grants-in-aid and other means, to initiate and maintain nonprofit food service programs for children and elderly or impaired adults enrolled in nonresidential day care facilities, children attending afterschool care programs in low-income areas, and children residing in emergency shelters. This program provides aid to child and adult care institutions and day care homes for the provision of nutritious foods that contribute to the wellness, healthy growth, and development of young children, and the health and wellness of older adults and chronically impaired disabled persons.

		-	
Performance Measures	<u>2019</u>	<u>2020</u>	<u>2021</u>
Percent of Food Service Management Contracts in program compliance with invoicing SFAs.	93		94
Maintain the percentage of Food Service Management Companies (FSMC) correct 93 to 94.	ly invoicing school	s at	
Percent of claims reimbursed within 45 days.	99.99		99
Maintain a percentage rating of 99% for external customers receiving their reimburdays.	rsements within 45		
Percent of Child and Adult Food Care Program Sponsor reviews with no serious deficiencies.	95		94
Maintain 94 percent or better, of Child and Adult Food Care Program Sponsor revideficiencies.	iews without serious	S	
Overall external customer rating on Health & Nutrition Services	4.24		4.32
Increase external customer satisfaction rating of Health & Nutrition Services from	4.29 to 4.32.		

Federal Operating Budget Detail
Page 262

Agency: Department of Education

				2019	2020	2021
Grant/Project and Description	CFDA	Grantor	AFIS ID	Received	Est. Rev.	Est. Rev. Footnote(s)
Child and Adult Care Food Program	10.558	Department of Agriculture	CNPMEAL19	34,610.3	25,186.1	0.0 2,6

Performance Measures	<u>2019</u>	<u>2020</u>	<u>2021</u>
Percent of Food Service Management Contracts in program compliance with invoicing SFAs.	93		94
Maintain the percentage of Food Service Management Companies (FSMC) correctly 93 to 94.	invoicing schools	at	
Percent of claims reimbursed within 45 days.	99.99		99
Maintain a percentage rating of 99% for external customers receiving their reimburse days.	ments within 45		
Percent of Child and Adult Food Care Program Sponsor reviews with no serious deficiencies.	95		94
Maintain 94 percent or better, of Child and Adult Food Care Program Sponsor review deficiencies.	vs without serious		
Overall external customer rating on Health & Nutrition Services	4.24		4.32
Increase external customer satisfaction rating of Health & Nutrition Services from 4.2	29 to 4.32.		

**Agency:** Department of Education

				2019	2020	2021
Grant/Project and Description	CFDA	Grantor	AFIS ID	Received	Est. Rev.	Est. Rev. Footnote(s)
Child and Adult Care Food Program	10.558	Department of Agriculture	CNPMEAL20	0.0	26,958.2	7,120.1 2, 3, 6

Performance Measures	<u>2019</u>	<u>2020</u>	<u>2021</u>
Percent of Food Service Management Contracts in program compliance with invoicing SFAs	93		94
Maintain the percentage of Food Service Management Companies (FSMC) correctly 93 to 94.	invoicing schools	at	
Percent of claims reimbursed within 45 days	99.99		99
Maintain a percentage rating of 99% for external customers receiving their reimburse days	ements within 45		
Percent of Child and Adult Food Care Program Sponsor reviews with no serious deficiencies	95		94
Maintain 94 percent or better, of Child and Adult Food Care Program Sponsor review deficiencies.	ws without serious		
Overall external customer rating on Health & Nutrition Services	4.24		4.32
Increase external customer satisfaction rating of Health & Nutrition Services from 4.	29 to 4.32.		

**Agency:** Department of Education

				2019	2020	2021
Grant/Project and Description	CFDA	Grantor	AFIS ID	Received	Est. Rev.	Est. Rev. Footnote(s)
Child and Adult Care Food Program	10.558	Department of Agriculture	CNPMEAL21	0.0	0.0	47,000.0 2, 5, 6

Performance Measures	<u>2019</u>	<u>2020</u>	<u>2021</u>
Percent of Food Service Management Contracts in program compliance with invoicing SFAs.	93		94
Maintain the percentage of Food Service Management Companies (FSMC) correctly 93 to 94.	invoicing schools	s at	
Percent of claims reimbursed within 45 days.	99.99		99
Maintain a percentage rating of 99% for external customers receiving their reimburse days.	ments within 45		
Percent of Child and Adult Food Care Program Sponsor reviews with no serious deficiencies.	95		94
Maintain 94 percent or better, of Child and Adult Food Care Program Sponsor review deficiencies	vs without serious	3	
Overall external customer rating on Health & Nutrition Services.	4.24		4.32
Increase external customer satisfaction rating of Health & Nutrition Services from 4.2	29 to 4.32		

Grant/Project and Description	CFDA	Grantor	AFIS ID	2019 Received	2020 Est. Rev.	2021 Est. Rev.	Footnote(s)
Special Milk Program for Children	10.556	Department of Agriculture	CNPMILK18	10.0	0.0	0.0	2, 6, 8
To provide subsidies to schools and institutions to encourage the c	onsumption of flu	uid milk by children.					
Performance Measures		<u>2019</u>	2020 2	021			
Percent of Food Service Management Contracts in program compinvoicing SFAs	oliance with	93		94			
Maintain the percentage of Food Service Management Companie 93 to 94.	es (FSMC) correc	etly invoicing schools	at				
Percent of claims reimbursed within 45 days		99.99		99			
Maintain a percentage rating of 99% for external customers recei days.	ving their reimbu	rrsements within 45					
Percent of Child and Adult Food Care Program Sponsor reviews deficiencies	with no serious	95		94			
Maintain 94 percent or better, of Child and Adult Food Care Progdeficiencies.	gram Sponsor rev	riews without serious					
To increase customer satisfaction with Health & Nutrition service.  Increase external customer satisfaction rating of Health & Nutriti		4.24 4.29 to 4.32.		4.32			

Grant/Project and Description	CFDA	Grantor	AFIS ID	2019 Received	2020 Est. Rev.	2021 Est. Rev.	Footnote(s)
Special Milk Program for Children	10.556	Department of Agriculture	CNPMILK19	39.5	10.5	0.0	2, 6
To provide subsidies to schools and institutions to encourage the co	onsumption of flu	uid milk by children.					
Performance Measures		<u>2019</u>	2020 20	021			
Percent of Food Service Management Contracts in program comp invoicing SFAs	oliance with	93		94			
Maintain the percentage of Food Service Management Companie 93 to 94.	s (FSMC) correc	etly invoicing schools a	nt				
Percent of claims reimbursed within 45 days		99.99		99			
Maintain a percentage rating of 99% for external customers receidays.	ving their reimbu	rrsements within 45					
Percent of Child and Adult Food Care Program Sponsor reviews deficiencies	with no serious	95		94			
Maintain 94 percent or better, of Child and Adult Food Care Prog deficiencies.	gram Sponsor rev	views without serious					
Overall external customer rating on Health & Nutrition Services Increase external customer satisfaction rating of Health & Nutrition	on Services from	4.24 4.29 to 4.32.		4.32			

Grant/Project and Description	CFDA	Grantor	AFIS ID	2019 Received	2020 Est. Rev.	2021 Est. Rev.	Footnote(s)
Special Milk Program for Children	10.556	Department of Agriculture	CNPMILK20	0.0	39.8	5.0	2, 3, 6
To provide subsidies to schools and institutions to encourage the c	onsumption of flu	uid milk by children.					
Performance Measures		<u>2019</u>	2020 2	021			
Percent of Food Service Management Contracts in program compinvoicing SFAs.	pliance with	93		94			
Maintain the percentage of Food Service Management Companie 93 to 94.	es (FSMC) correc	tly invoicing schools	at				
Percent of claims reimbursed within 45 days.		99.99		99			
Maintain a percentage rating of 99% for external customers recei days.	ving their reimbu	rrsements within 45					
Percent of Child and Adult Food Care Program Sponsor reviews deficiencies.	with no serious	95		94			
Maintain 94 percent or better, of Child and Adult Food Care Progdeficiencies.	gram Sponsor rev	riews without serious					
Overall external customer rating on Health & Nutrition Services.  Increase external customer satisfaction rating of Health & Nutriti		4.24 4.29 to 4.32.		4.32			

**Agency:** Department of Education

				2019	2020	2021
Grant/Project and Description	CFDA	Grantor	AFIS ID	Received	Est. Rev.	Est. Rev. Footnote(s)
National School Lunch Program	10.555	Department of Agriculture	CNPNSLP16	(4.4)	0.0	0.0 2, 6, 8

Performance Measures	<u>2019</u>	<u>2020</u>	<u>2021</u>
Percent of Food Service Management Contracts in program compliance with invoicing SFAs	93		94
Maintain the percentage of Food Service Management Companies (FSMC) correctly 93 to 94.	invoicing school	ls at	
Percent of claims reimbursed within 45 days	99.99		99
Maintain a percentage rating of 99% for external customers receiving their reimburse days.	ements within 45		
Overall external customer rating on Health & Nutrition Services.	4.24		4.32
Increase external customer satisfaction rating of Health & Nutrition Services from 4.2	29 to 4.32.		

**Agency:** Department of Education

				2019	2020	2021
Grant/Project and Description	CFDA	Grantor	AFIS ID	Received	Est. Rev.	Est. Rev. Footnote(s)
National School Lunch Program	10.555	Department of Agriculture	CNPNSLP17	(177.8)	0.0	0.0 2, 6, 8

93		94
nvoicing school	s at	
99.99		99
nents within 45		
4.24		4.32
9 to 4.32.		
ſ	99.99 nents within 45 4.24	nents within 45 4.24

**Agency:** Department of Education

				2019	2020	2021
Grant/Project and Description	CFDA	Grantor	AFIS ID	Received	Est. Rev.	Est. Rev. Footnote(s)
National School Lunch Program	10.555	Department of Agriculture	CNPNSLP18	66,022.2	0.0	0.0 2, 6, 8

93		94
nvoicing school	s at	
99.99		99
nents within 45		
4.24		4.32
9 to 4.32.		
ſ	99.99 nents within 45 4.24	nents within 45 4.24

**Agency:** Department of Education

				2019	2020	2021
Grant/Project and Description	CFDA	Grantor	AFIS ID	Received	Est. Rev.	Est. Rev. Footnote(s)
National School Lunch Program	10.555	Department of Agriculture	CNPNSLP19	214,343.4	64,329.7	0.0 2,6

93		94
nvoicing school	s at	
99.99		99
nents within 45		
4.24		4.32
9 to 4.32.		
ſ	99.99 nents within 45 4.24	nents within 45 4.24

**Agency:** Department of Education

				2019	2020	2021
Grant/Project and Description	CFDA	Grantor	AFIS ID	Received	Est. Rev.	Est. Rev. Footnote(s)
National School Lunch Program	10.555	Department of Agriculture	CNPNSLP20	0.0	216,725.6	64,736.0 2,3,6

<u>2019</u>	<u>2020</u>	<u>2021</u>
93		94
invoicing school	s at	
99.99		99
ements within 45		
4.24		4.32
29 to 4.32.		
•	93 v invoicing school 99.99 ements within 45	93 v invoicing schools at 99.99 ements within 45 4.24

**Agency:** Department of Education

				2019	2020	2021
Grant/Project and Description	CFDA	Grantor	AFIS ID	Received	Est. Rev.	Est. Rev. Footnote(s)
National School Lunch Program	10.555	Department of Agriculture	CNPNSLP21	0.0	0.0	218,000.0 2, 5, 6

<u>2019</u>	<u>2020</u>	<u>2021</u>
93		94
invoicing school	s at	
99.99		99
ements within 45		
4.24		4.32
29 to 4.32.		
2	93 invoicing school 99.99 ements within 45 4.24	93 invoicing schools at  99.99 ements within 45  4.24

**Agency:** Department of Education

				2019	2020	2021
Grant/Project and Description	CFDA	Grantor	AFIS ID	Received	Est. Rev.	Est. Rev. Footnote(s)
Professional Standards for School Nutrition Employees	10.547	Department of Agriculture	CNPPROFSTD S15	0.0	0.0	0.0 2,6

The Healthy Hunger-Free Kids Act (HHFKA) of 2010, Section 306, directed the United States Department of Agriculture to establish minimum national professional standards for all school nutrition employees who manage and operate the National School Lunch and School Breakfast Programs. These new standards will ensure that school nutrition personnel have the training and tools they need to plan, purchase and prepare safe, nutritious and enjoyable school meals. The rule institutes minimum hiring standards for the selection of State and local school nutrition program directors; and requires all personnel in these programs to complete annual continuing education/training. The standards are effective July 1, 2015. The principal benefit of this rule is to ensure that key school nutrition personnel are meeting minimum professional standards in order to adequately perform the duties and responsibilities of their positions.

The purpose of this Request for Applications (RFA) is to:

- •Provide awards, on a competitive basis, to State agencies administering National School Lunch Program (NSLP) and School Breakfast Program (SBP), to develop and implement trainings to support the Professional Standards rule,
- •Describe which entities are eligible to apply for grant funds,
- •Describe the requirements for submitting a successful application, and
- •Describe how applications will be reviewed and selected.

Performance Measures	<u>2019</u>	<u>2020</u>	<u>2021</u>				
Overall external customer rating on Health & Nutrition Services.	4.24		4.32				
Increase external customer satisfaction rating of Health & Nutrition Services from 4.29 to 4.32.							

Agency: Department of Education

				2019	2020	2021
Grant/Project and Description	CFDA	Grantor	AFIS ID	Received	Est. Rev.	Est. Rev. Footnote(s)
State Administrative Expenses for Child Nutrition	10.560	Department of Agriculture	CNPSAE16	(1.0)	0.0	0.0 2, 6, 8

To provide each State agency with funds for its administrative expenses in supervising and giving technical assistance to local schools, school districts and institutions in their conduct of Child Nutrition Programs. State agencies that administer the distribution of USDA Foods to schools and child or adult care institutions are also provided with State Administrative Expense (SAE) funds.

Performance Measures	<u>2019</u>	<u>2020</u>	<u>2021</u>
Percent of Food Service Management Contracts in program compliance with invoicing SFAs.	93		94
Maintain the percentage of Food Service Management Companies (FSMC) correctly 93 to 94.	invoicing school	s at	
Percent of claims reimbursed within 45 days	99.99		99
Maintain a percentage rating of 99% for external customers receiving their reimbursed days.	ments within 45		
Percent of Child and Adult Food Care Program Sponsor reviews with no serious deficiencies	95		94
Maintain 94 percent or better, of Child and Adult Food Care Program Sponsor review deficiencies.	s without seriou	S	
Overall external customer rating on Health & Nutrition Services	4.24		4.25
Increase external customer satisfaction rating of Health & Nutrition Services from 4.2	9 to 4.32.		

Federal Operating Budget Detail Page 276

Agency: Department of Education

				2019	2020	2021
Grant/Project and Description	CFDA	Grantor	AFIS ID	Received	Est. Rev.	Est. Rev. Footnote(s)
State Administrative Expenses for Child Nutrition	10.560	Department of Agriculture	CNPSAE17	120.7	0.0	0.0 2, 6, 8

To provide each State agency with funds for its administrative expenses in supervising and giving technical assistance to local schools, school districts and institutions in their conduct of Child Nutrition Programs. State agencies that administer the distribution of USDA Foods to schools and child or adult care institutions are also provided with State Administrative Expense (SAE) funds.

Performance Measures	<u>2019</u>	<u>2020</u>	<u>2021</u>
Percent of Food Service Management Contracts in program compliance with invoicing SFAs	93		94
Maintain the percentage of Food Service Management Companies (FSMC) correctly 93 to 94.	invoicing school	s at	
Percent of claims reimbursed within 45 days	99.99		99
Maintain a percentage rating of 99% for external customers receiving their reimburse days	ments within 45		
Percent of Child and Adult Food Care Program Sponsor reviews with no serious deficiencies	95		94
Maintain 92 percent or better, of Child and Adult Food Care Program Sponsor review deficiencies	vs without serious	S	
Overall external customer rating on Health & Nutrition Services	4.24		4.32
Increase external customer satisfaction rating of Health & Nutrition Services from 4.2	29 to 4.32.		

Federal Operating Budget Detail Page 277

Agency: Department of Education

				2019	2020	2021
Grant/Project and Description	CFDA	Grantor	AFIS ID	Received	Est. Rev.	Est. Rev. Footnote(s)
State Administrative Expenses for Child Nutrition	10.560	Department of Agriculture	CNPSAE18	3,505.9	22.2	0.0 6

To provide each State agency with funds for its administrative expenses in supervising and giving technical assistance to local schools, school districts and institutions in their conduct of Child Nutrition Programs. State agencies that administer the distribution of USDA Foods to schools and child or adult care institutions are also provided with State Administrative Expense (SAE) funds.

Performance Measures	<u>2019</u>	<u>2020</u>	<u>2021</u>
Percent of Food Service Management Contracts in program compliance with invoicing SFAs	93		94
Maintain the percentage of Food Service Management Companies (FSMC) correctly 93 to 94.	invoicing school	s at	
Percent of claims reimbursed within 45 days	99.99		99
Maintain a percentage rating of 99% for external customers receiving their reimburse days.	ments within 45		
Percent of Child and Adult Food Care Program Sponsor reviews with no serious deficiencies	95		92
Maintain 94 percent or better, of Child and Adult Food Care Program Sponsor review deficiencies.	vs without serious	S	
Overall external customer rating on Health & Nutrition Services	4.24		4.32
Increase external customer satisfaction rating of Health & Nutrition Services from 4.2	29 to 4.32		

**Agency:** Department of Education

				2019	2020	2021
Grant/Project and Description	CFDA	Grantor	AFIS ID	Received	Est. Rev.	Est. Rev. Footnote(s)
State Administrative Expenses for Child Nutrition	10.560	Department of Agriculture	CNPSAE19	3,039.8	2,671.9	215.6 6

To provide each State agency with funds for its administrative expenses in supervising and giving technical assistance to local schools, school districts and institutions in their conduct of Child Nutrition Programs. State agencies that administer the distribution of USDA Foods to schools and child or adult care institutions are also provided with State Administrative Expense (SAE) funds.

Performance Measures	<u>2019</u>	<u>2020</u>	<u>2021</u>
Percent of Food Service Management Contracts in program compliance with invoicing SFAs.	93		94
Maintain the percentage of Food Service Management Companies (FSMC) correctly 93 to 94.	invoicing school	s at	
Percent of claims reimbursed within 45 days.	99.99		99
Maintain a percentage rating of 99% for external customers receiving their reimburse days	ments within 45		
Percent of Child and Adult Food Care Program Sponsor reviews with no serious deficiencies	95		94
Maintain 94 percent or better, of Child and Adult Food Care Program Sponsor review deficiencies.	vs without serious	S	
Overall external customer rating on Health & Nutrition Services.	4.24		4.32
Increase external customer satisfaction rating of Health & Nutrition Services from 4.2	29 to 4.32.		

Agency: Department of Education

				2019	2020	2021
Grant/Project and Description	CFDA	Grantor	AFIS ID	Received	Est. Rev.	Est. Rev. Footnote(s)
State Administrative Expenses for Child Nutrition	10.560	Department of Agriculture	CNPSAE20	0.0	4,510.7	3,916.6 2, 3, 6

To provide each State agency with funds for its administrative expenses in supervising and giving technical assistance to local schools, school districts and institutions in their conduct of Child Nutrition Programs. State agencies that administer the distribution of USDA Foods to schools and child or adult care institutions are also provided with State Administrative Expense (SAE) funds.

Performance Measures	<u>2019</u>	2020	<u>2021</u>
Percent of Food Service Management Contracts in program compliance with invoicing SFAs	93		94
Maintain the percentage of Food Service Management Companies (FSMC) correctly 93 to 94.	invoicing schools	at	
Percent of claims reimbursed within 45 days	99.99		99
Maintain a percentage rating of 99% for external customers receiving their reimburse days.	ements within 45		
Percent of Child and Adult Food Care Program Sponsor reviews with no serious deficiencies	95		94
Maintain 94 percent or better, of Child and Adult Food Care Program Sponsor review deficiencies	ws without serious		
Overall external customer rating on Health & Nutrition Services	4.24		4.32
Increase external customer satisfaction rating of Health & Nutrition Services from 4.	.29 to 4.32		

Federal Operating Budget Detail Page 280

Agency: Department of Education

				2019	2020	2021
Grant/Project and Description	CFDA	Grantor	AFIS ID	Received	Est. Rev.	Est. Rev. Footnote(s)
State Administrative Expenses for Child Nutrition	10.560	Department of Agriculture	CNPSAE21	0.0	0.0	3,500.0 5,6

To provide each State agency with funds for its administrative expenses in supervising and giving technical assistance to local schools, school districts and institutions in their conduct of Child Nutrition Programs. State agencies that administer the distribution of USDA Foods to schools and child or adult care institutions are also provided with State Administrative Expense (SAE) funds.

Performance Measures	<u>2019</u>	<u>2020</u>	<u>2021</u>
Percent of Food Service Management Contracts in program compliance with invoicing SFAs	93		94
Maintain the percentage of Food Service Management Companies (FSMC) correctly 93 to 94.	invoicing schools	s at	
Percent of claims reimbursed within 45 days	99.99		99
Maintain a percentage rating of 99% for external customers receiving their reimburs days	ements within 45		
Percent of Child and Adult Food Care Program Sponsor reviews with no serious deficiencies	95		94
Maintain 94 percent or better, of Child and Adult Food Care Program Sponsor revie deficiencies.	ws without serious	3	
Overall external customer rating on Health & Nutrition Services.	4.24		4.32
Increase external customer satisfaction rating of Health & Nutrition Services from 4.	.29 to 4.32.		

**Agency:** Department of Education

				2019	2020	2021
Grant/Project and Description	CFDA	Grantor	AFIS ID	Received	Est. Rev.	Est. Rev. Footnote(s)
Career and Technical Education Basic Grants to States	84.048	Department of Education	CTE16	7,161.1	0.0	0.0 2, 6, 8

Performance Measures	<u>2019</u>	<u>2020</u>	<u>2021</u>					
External customer overall satisfaction rating	4.72		4.80					
The external customer satisfaction rating for CTE will no longer be derived from the annual External Customer Satisfaction Survey distributed by ADE/CTE. CTE will include an "overall satisfaction" measure in all CTE customer surveys and reportresults qua								
percent of 12th grade students in the same cohort  The objective has changed to demonstrate total CTE concentrator rate regardless of y	31.0 year in high school	1	35.0					
Percent of CTE program concentrators  Percent of CTE program concentrators who earned an industry recognized credential	15		20					
2 5 5 5 1 2 p 1 5								

**Agency:** Department of Education

				2019	2020	2021
Grant/Project and Description	CFDA	Grantor	AFIS ID	Received	Est. Rev.	Est. Rev. Footnote(s)
Career and Technical Education Basic Grants to States	84.048	Department of Education	CTE17	3,850.9	6,212.2	0.0

Performance Measures	<u>2019</u>	<u>2020</u>	<u>2021</u>					
Annual external customer overall satisfaction rating	4.72		4.80					
The external customer satisfaction rating for CTE will no longer be derived from the annual External Customer Satisfaction Survey distributed by ADE/CTE. CTE will include an "overall satisfaction" measure in all CTE customer surveys and reportresults qua								
Percent of 12th grade students in the same cohort	31.0		35.0					
The objective has changed to demonstrate total CTE concentrator rate regardless of year in high school								
Percent of CTE program concentrators	15		20					
Percent of CTE program concentrators who earned an industry recognized credential	l <b>.</b>							

**Agency:** Department of Education

				2019	2020	2021
Grant/Project and Description	CFDA	Grantor	AFIS ID	Received	Est. Rev.	Est. Rev. Footnote(s)
Career and Technical Education Basic Grants to States	84.048	Department of Education	CTE18	14,455.7	13,171.1	207.3 6

Performance Measures	<u>2019</u>	<u>2020</u>	<u>2021</u>
Annual external customer overall satisfaction rating	4.72		4.80
The external customer satisfaction rating for CTE will no longer be derived from th Customer Satisfaction Survey distributed by ADE/CTE. CTE will include an "overa measure in all CTE customer surveys and reportresults qua			
Percent of 12th grade students in the same cohort	31.0		35.0
The objective has changed to demonstrate total CTE concentrator rate regardless of	year in high school	1.	
Percent of CTE program concentrators	15		20
Percent of CTE program concentrators who earned an industry recognized credentia	al.		

**Agency:** Department of Education

				2019	2020	2021
Grant/Project and Description	CFDA	Grantor	AFIS ID	Received	Est. Rev.	Est. Rev. Footnote(s)
Career and Technical Education Basic Grants to States	84.048	Department of Education	CTE19	0.0	7,187.4	21,473.2 3,6

Performance Measures	<u>2019</u>	<u>2020</u>	<u>2021</u>
To ensure compliance with State and Federal statutes and regulations along with other contractual obligations	4.72		4.80
The objective has changed to demonstrate total CTE concentrator rate regardless of year in high school	31.0		35.0
Percent of CTE program concentrators who earned an industry recognized credential	15		20

**Agency:** Department of Education

				2019	2020	2021
Grant/Project and Description	CFDA	Grantor	AFIS ID	Received	Est. Rev.	Est. Rev. Footnote(s)
Career and Technical Education Basic Grants to States	84.048	Department of Education	CTE20	0.0	0.0	5,050.4 2,5,6

Performance Measures	<u>2019</u>	<u>2020</u>	<u>2021</u>
To ensure compliance with State and Federal statutes and regulations along with other contractual obligations	4.72		4.80
The objective has changed to demonstrate total CTE concentrator rate regardless of year in high school	31.0		35.0
Percent of CTE program concentrators who earned an industry recognized credential	15		20

**Agency:** Department of Education

				2019	2020	2021
Grant/Project and Description	CFDA	Grantor	AFIS ID	Received	Est. Rev.	Est. Rev. Footnote(s)
Substance Abuse and Mental Health Services_Projects of Regional and National Significance	93.243	Department of Health and Human Services	DHHSPROJA WARE18	245.9	1,554.1	0.0

Substance Abuse and Mental Health Service Administration (SAMHSA) was reauthorized by the Children's Health Action of 2000, Public law 106-310. Under this reauthorization, SAMHSA was given the authority to address priority substance abuse treatment, prevention and mental health needs of regional and national significance through assistance (grants and cooperative agreements) to States, political subdivisions of States, Indian tribes and tribal organizations, and other public or nonprofit private entities. Under these sections, CSAT, CMHS and CSAP seek to expand the availability of effective substance abuse treatment and recovery services available to Americans to improve the lives of those affected by alcohol and drug additions, and to reduce the impact of alcohol and drug abuse on individuals, families, communities and societies and to address priority mental health needs of regional and national significance and assist children in dealing with violence and traumatic events through by funding grant and cooperative agreement projects. Grants and cooperative agreements may be for (1) knowledge and development and application projects for treatment and rehabilitation and the conduct or support of evaluations of such projects; (2) training and technical assistance; (3) targeted capacity response programs (4) systems change grants including statewide family network grants and client-oriented and consumer run self-help activities and (5) programs to foster health and development of children; (6) coordination and integration of primary care services into publicly-funded community mental health centers and other community-based behavioral health settings funded under Affordable Care Act (ACA).

Performance Measures	<u>2019</u>	<u>2020</u>	<u>2021</u>
External customer overall satisfaction rating on School Safety.	66		75
Increase percentage of customers that "agree" to receiving appropriate assistance a implementing the School Safety Program.	and support services	for	

**Agency:** Department of Education

				2019	2020	2021
Grant/Project and Description	CFDA	Grantor	AFIS ID	Received	Est. Rev.	Est. Rev. Footnote(s)
Substance Abuse and Mental Health Services_Projects of Regional and National Significance	93.243	Department of Health and Human Services	DHHSPROJA WARE19	0.0	1,350.1	449.9 <sup>3, 6</sup>

Substance Abuse and Mental Health Service Administration (SAMHSA) was reauthorized by the Children's Health Action of 2000, Public law 106-310. Under this reauthorization, SAMHSA was given the authority to address priority substance abuse treatment, prevention and mental health needs of regional and national significance through assistance (grants and cooperative agreements) to States, political subdivisions of States, Indian tribes and tribal organizations, and other public or nonprofit private entities. Under these sections, CSAT, CMHS and CSAP seek to expand the availability of effective substance abuse treatment and recovery services available to Americans to improve the lives of those affected by alcohol and drug additions, and to reduce the impact of alcohol and drug abuse on individuals, families, communities and societies and to address priority mental health needs of regional and national significance and assist children in dealing with violence and traumatic events through by funding grant and cooperative agreement projects. Grants and cooperative agreements may be for (1) knowledge and development and application projects for treatment and rehabilitation and the conduct or support of evaluations of such projects; (2) training and technical assistance; (3) targeted capacity response programs (4) systems change grants including statewide family network grants and client-oriented and consumer run self-help activities and (5) programs to foster health and development of children; (6) coordination and integration of primary care services into publicly-funded community mental health centers and other community-based behavioral health settings funded under Affordable Care Act (ACA).

Performance Measures	2019	<u>2020</u>	<u>2021</u>
External customer overall satisfaction rating on School Safety.	66		75
Increase percentage of customers that "agree" to receiving appropriate assistance and implementing the School Safety Program.	d support services	for	

**Agency:** Department of Education

				2019	2020	2021
Grant/Project and Description	CFDA	Grantor	AFIS ID	Received	Est. Rev.	Est. Rev. Footnote(s)
Substance Abuse and Mental Health Services_Projects of Regional and National Significance	93.243	Department of Health and Human Services	DHHSPROJA WARE20	0.0	0.0	1,350.1 5,6

Substance Abuse and Mental Health Service Administration (SAMHSA) was reauthorized by the Children's Health Action of 2000, Public law 106-310. Under this reauthorization, SAMHSA was given the authority to address priority substance abuse treatment, prevention and mental health needs of regional and national significance through assistance (grants and cooperative agreements) to States, political subdivisions of States, Indian tribes and tribal organizations, and other public or nonprofit private entities. Under these sections, CSAT, CMHS and CSAP seek to expand the availability of effective substance abuse treatment and recovery services available to Americans to improve the lives of those affected by alcohol and drug additions, and to reduce the impact of alcohol and drug abuse on individuals, families, communities and societies and to address priority mental health needs of regional and national significance and assist children in dealing with violence and traumatic events through by funding grant and cooperative agreement projects. Grants and cooperative agreements may be for (1) knowledge and development and application projects for treatment and rehabilitation and the conduct or support of evaluations of such projects; (2) training and technical assistance; (3) targeted capacity response programs (4) systems change grants including statewide family network grants and client-oriented and consumer run self-help activities and (5) programs to foster health and development of children; (6) coordination and integration of primary care services into publicly-funded community mental health centers and other community-based behavioral health settings funded under Affordable Care Act (ACA).

Performance Measures	<u>2019</u>	<u>2020</u>	2021
External customer overall satisfaction rating on School Safety.	66		75
Increase percentage of customers that "agree" to receiving appropriate assistance a implementing the School Safety Program.	and support services	for	

Agency: Department of Education

				2019	2020	2021
Grant/Project and Description	CFDA	Grantor	AFIS ID	Received	Est. Rev.	Est. Rev. Footnote(s)
English Language Acquisition State Grants	84.365	Department of Education	FELA16	36.2	0.0	0.0 2, 6, 8

Performance Measures	2019	2020	2021
Conduct collaborative, targeted technical assistance sessions with at least 15 LEAs	36	47	35
Conduct collaborative, targeted technical assistance sessions with at least 15 LEAs in process to assist with compliance with state and federal guidelines.2019 Obj: Maintain collaborative technical assistance sessions with LEA	_		
To increase academic gains of students reclassified as FEP	16***	**	20
As students become more comfortable with online testing, increase the state reclassific in 2020 and 22% in 2021.**We will not have this data until after A-F Accountability is mid-October.2019 Obj: Increase the percentage	%		

**Agency:** Department of Education

				2019	2020	2021
Grant/Project and Description	CFDA	Grantor	AFIS ID	Received	Est. Rev.	Est. Rev. Footnote(s)
English Language Acquisition State Grants	84.365	Department of Education	FELA17	3,681.6	6,770.6	0.0 2,6

Performance Measures	<u>2019</u>	<u>2020</u>	<u>2021</u>
Conduct collaborative, targeted technical assistance sessions with at least 15 LEAs	36	47	35
Conduct collaborative, targeted technical assistance sessions with at least 15 LEAs process to assist with compliance with state and federal guidelines.2019 Obj: Maint collaborative technical assistance sessions with LEA			
To increase academic gains of students reclassified as FEP	16***	**	20
As students become more comfortable with online testing, increase the state reclass in 2020 and 22% in 2021.**We will not have this data until after A-F Accountability	%		

**Agency:** Department of Education

				2019	2020	2021
Grant/Project and Description	CFDA	Grantor	AFIS ID	Received	Est. Rev.	Est. Rev. Footnote(s)
English Language Acquisition State Grants	84.365	Department of Education	FELA18	8,769.6	4,249.9	262.4 6

Performance Measures	<u>2019</u>	2020	<u>2021</u>
Conduct collaborative, targeted technical assistance sessions with at least 15 LEAs	36	47	35
Conduct collaborative, targeted technical assistance sessions with at least 15 LEAs in process to assist with compliance with state and federal guidelines.2019 Obj: Maintain collaborative technical assistance sessions with LEA	•		
Percent of students reclassified as Fluent English Proficient	16***	**	20
As students become more comfortable with online testing, increase the state reclassifi in 2020 and 22% in 2021.**We will not have this data until after A-F Accountability is mid-October.2019 Obj: Increase the percentage	%		

**Agency:** Department of Education

				2019	2020	2021
Grant/Project and Description	CFDA	Grantor	AFIS ID	Received	Est. Rev.	Est. Rev. Footnote(s)
English Language Acquisition State Grants	84.365	Department of Education	FELA19	0.0	2,122.8	9,793.4 3,6

Performance Measures	2019	2020	2021
Conduct collaborative, targeted technical assistance sessions with at least 15 LEAs	36	47	35
Conduct collaborative, targeted technical assistance sessions with at least 15 LEAs in process to assist with compliance with state and federal guidelines.2019 Obj: Maintain collaborative technical assistance sessions with LEA	_		
To increase academic gains of students reclassified as FEP	16***	**	20
As students become more comfortable with online testing, increase the state reclassific in 2020 and 22% in 2021.**We will not have this data until after A-F Accountability is mid-October.2019 Obj: Increase the percentage	%		

**Agency:** Department of Education

				2019	2020	2021
Grant/Project and Description	CFDA	Grantor	AFIS ID	Received	Est. Rev.	Est. Rev. Footnote(s)
English Language Acquisition State Grants	84.365	Department of Education	FELA20	0.0	0.0	3,400.0 2,5,6

Performance Measures	<u>2019</u>	2020	<u>2021</u>
Conduct collaborative, targeted technical assistance sessions with at least 15 LEAs	36	47	35
Conduct collaborative, targeted technical assistance sessions with at least 15 LEAs in process to assist with compliance with state and federal guidelines.2019 Obj: Maintain collaborative technical assistance sessions with LEA	_		
To increase academic gains of students reclassified as FEP	16***	**	20
As students become more comfortable with online testing, increase the state reclassifi in 2020 and 22% in 2021.**We will not have this data until after A-F Accountability i mid-October.2019 Obj: Increase the percentage	%		

**Agency:** Department of Education

				2019	2020	2021
Grant/Project and Description	CFDA	Grantor	AFIS ID	Received	Est. Rev.	Est. Rev. Footnote(s)
Javits Gifted and Talented Students Education	84.206	Department of Education	GIFTED15	97.1	475.9	0.0

To provide financial assistance to State and local educational agencies, institutions of higher education, and other public and private agencies and organizations, to stimulate research, development, training, and similar activities designed to build the ability of elementary and secondary schools nationwide to meet the special educational needs of gifted and talented students.

<u>Performance Measures</u> 2019 2020 2021

Percent of K-12 teachers implementing Arizona's College and Career Ready standards

Percent of K-12 teachers implementing Arizona's College and Career Ready standards as measured by the Superintendent Standards Declarations.

Percentage of teachers reporting expanded content knowledge

Percentage of teachers reporting expanded content knowledge of K-3 reading instruction as a result of implementing Move On When Reading literacy plans as measured by expanded content knowledge by participants in Teaching Reading Effectively trainingwhich

Agency: Department of Education

				2019	2020	2021
<b>Grant/Project and Description</b>	CFDA	Grantor	AFIS ID	Received	Est. Rev.	Est. Rev. Footnote(s)
Head Start	93.600	Department of Health	HEADADMN1	167.8	0.0	0.0 6,8
		and Human Services	8			

To promote school readiness by enhancing the social and cognitive development of low-income children, including children on federally recognized reservations and children of migratory farm workers, through the provision of comprehensive health, educational, nutritional, social and other services; and to involve parents in their children's learning and to help parents make progress toward their educational, literacy and employment goals. Head Start also emphasizes the significant involvement of parents in the administration of their local Head Start programs.

Grant/Project and Description	CFDA	Grantor	AFIS ID	2019 Received	2020 Est. Rev.	2021 Est. Rev.	Footnote(s)
Head Start	93.600	Department of Health and Human Services	HEADADMN 8	11 167.8	0.0	0.0	6, 8
Performance Measures		<u>2019</u>	<u>2020</u>	<u>2021</u>			
Percentage of preschool children in general education		93.6	93	92.8			
Percentage of preschool children in general education who met age development at the end of the school year.2019 Obj: Maintain 93 p children in general education who met age level expectations							
Percentage of preschool children in general education		93.7	95.8	94			
Percentage of preschool children in general education who met age development at the end of the school year.2019 Obj:Maintain 94 perchildren in general education who met age level expectations							
Percentage of preschool children in general education		91.5	91.5	90			
Percentage of preschool children in general education who met age development at the end of the school year.2019 Obj: Maintain 90 p children in general education who met age level expectations							
Percentage of preschool children in general education		92.7	93.5	93			
Percentage of preschool children in general education who met age emotional development at the end of the school year2019 Obj: Mai children in general education who met age level expectations							

**Agency:** Department of Education

Grant/Project and Description	CFDA	Grantor	AFIS ID	2019 Received	2020 Est. Rev.	2021 Est. Rev.	Footnote(s)
Head Start	93.600	Department of Health and Human Services	HEADADMN1	167.8	0.0	0.0	6, 8
Percentage of preschool children in special education		66.9	68.1*	70			
Percentage of preschool children in special education who met emotional development at the end of the school year.*To suppor children, the Early Childhood unit is focusing on bringing							
Percentage of preschool children in special education		76.9	79.2*	80			
Percentage of preschool children in special education who met a development at the end of the school year.*To support meeting t provide more support to educators around the verbiage		1 0					
Percentage of preschool children in special education		57.1	56.4*	60			
Percentage of preschool children in special education who met a development at the end of the year.*The early childhood unit is providing our early learning standard module for language							
Percentage of preschool children in special education who met		67.5	76.25	71			
Percentage of preschool children in special education who met a development at the end of the school year.2019 Obj: Maintain or preschool children in special education who met age level e							
Annual external customer overall satisfaction		N/A	N/A	N/A			

Federal Operating Budget Detail

Page 298

**Agency:** Department of Education

Grant/Project and Description CFDA Grantor AFIS ID			
	Received	Est. Rev.	Est. Rev. Footnote(s)
Head Start  93.600 Department of Health HEADADMN1 and Human Services 9	20.6	154.4	0.0

To promote school readiness by enhancing the social and cognitive development of low-income children, including children on federally recognized reservations and children of migratory farm workers, through the provision of comprehensive health, educational, nutritional, social and other services; and to involve parents in their children's learning and to help parents make progress toward their educational, literacy and employment goals. Head Start also emphasizes the significant involvement of parents in the administration of their local Head Start programs.

Grant/Project and Description	CFDA	Grantor	AFIS 1	201 D Recei		2020 Est. Rev.	2021 Est. Rev.	Footnote(s)
Head Start	93.600	Department of Health and Human Services	HEADAD	OMN1	20.6	154.4	0.0	6
Performance Measures		<u>2019</u>	<u>2020</u>	<u>2021</u>				
Percentage of preschool children in general education who met		93.6	93	92.8				
Percentage of preschool children in general education who met age development at the end of the school year.2019 Obj: Maintain 93 per children in general education who met age level expectations								
Percentage of preschool children in general education who met		93.7	95.8	94				
Percentage of preschool children in general education who met age development at the end of the school year2019 Obj:Maintain 94 perchildren in general education who met age level expectations i								
Percentage of preschool children in general education who met		91.5	91.5	90				
Percentage of preschool children in special education who met age development at the end of the school year.2019 Obj: Maintain 90 perchildren in general education who met age level expectations		5 5						
Percentage of preschool children in general education who met		92.7	93.5	93				
Percentage of preschool children in general education who met age emotional development at the end of the school year.2019 Obj: Mai children in general education who met age level expectation								

Grant/Project and Description	CFDA	Grantor	AFIS ID	2019 Received	2020 Est. Rev.	2021 Est. Rev.	Footnote(s)
Head Start	93.600	Department of Health and Human Services	HEADADMN1	20.6	154.4	0.0	6
Percentage of preschool children in general education who met		66.9	68.1*	70			
Percentage of preschool children in special education who met age emotional development at the end of the school year.*To support eachildren, the Early Childhood unit is focusing on bringing pr							
Percentage of preschool children in general education who met		76.9	72.9*	80			
Percentage of preschool children in special education who met age development at the end of the school year.*To support meeting this provide more support to educators around the verbiage		1 0					
Percentage of preschool children in general education who met		57.1	56.4*	60			
Percentage of preschool children in special education who met age development at the end of the year.*The early childhood unit is wo providing our early learning standard module for language		2 2					
Percentage of preschool children in general education who met		67.5	76.25	71			
Percentage of preschool children in special education who met age development at the end of the school year.2019 Obj: Maintain or ac preschool children in special education who met age level e							
Annual external customer overall satisfaction rating		N/A	N/A	N/A			
This measure is no longer being tracked by the agency							

**Agency:** Department of Education

				2019	2020	2021
<b>Grant/Project and Description</b>	CFDA	Grantor	AFIS ID	Received	Est. Rev.	Est. Rev. Footnote(s)
Head Start	93.600	Department of Health	HEADADMN2	0.0	61.4	175.0 3,6
		and Human Services	0			

To promote school readiness by enhancing the social and cognitive development of low-income children, including children on federally recognized reservations and children of migratory farm workers, through the provision of comprehensive health, educational, nutritional, social and other services; and to involve parents in their children's learning and to help parents make progress toward their educational, literacy and employment goals. Head Start also emphasizes the significant involvement of parents in the administration of their local Head Start programs.

**Agency:** Department of Education

Grant/Project and Description	CFDA	Grantor	AFIS ID	201 Recei		2020 Est. Rev.	2021 Est. Rev.	Footnote(s)
Head Start	93.600	Department of Health and Human Services	HEADADM 0	MN2	0.0	61.4	175.0	3, 6
Performance Measures		<u>2019</u>	2020	<u>2021</u>				
Percentage of preschool children in general education who met expectations in literacy development at the end of the school ye		93.6	93	92.8				
Percentage of preschool children in general education who met development at the end of the school year.2019 Obj: Maintain 9 children in general education who met age level expectations								
Percentage of preschool children in general education who met expectations in physical development at the end of the school year.		93.7	95.8	94				
Percentage of preschool children in general education who met development at the end of the school year2019 Obj:Maintain 94 children in general education who met age level expectations i								
Percentage of preschool children in special education who met a expectations in language development at the end of the school y		91.5	91.5	90				
Percentage of preschool children in special education who met a development at the end of the school year.2019 Obj: Maintain 9 children in general education who met age level expectations								
Percentage of preschool children in general education who met expectations in social and emotional development at the end of		92.7	93.5	93				
Percentage of preschool children in general education who met emotional development at the end of the school year.2019 Obj: I children in general education who met age level expectation								

Federal Operating Budget Detail

Page 303

**Agency:** Department of Education

Grant/Project and Description	CFDA	Grantor	AFIS ID	2019 Received	2020 Est. Rev.	2021 Est. Rev.	Footnote(s)
Head Start	93.600	Department of Health and Human Services	HEADADMN2	0.0	61.4	175.0	
Percentage of preschool children in special education who met a expectations in social and emotional development at the end of		66.9	68.1*	70			
Percentage of preschool children in special education who met a emotional development at the end of the school year.*To suppor children, the Early Childhood unit is focusing on bringing pr							
Percentage of preschool children in special education who met a expectations in physical development at the end of the school year.		76.9	79.2*	80			
Percentage of preschool children in special education who met a development at the end of the school year.*To support meeting t provide more support to educators around the verbiage							
Percentage of preschool children in special education who met a expectations in language development at the end of the year.	age level	57.1	56.4*	60			
Percentage of preschool children in special education who met a development at the end of the year.*The early childhood unit is providing our early learning standard module for language							
Percentage of preschool children in special education who met a expectations in literacy development at the end of the school year	_	67.5	76.25	71			
Percentage of preschool children in special education who met a development at the end of the school year.2019 Obj: Maintain of preschool children in special education who met age level e							

Federal Operating Budget Detail

Page 304

**Agency:** Department of Education

Grant/Project and Description	CFDA	Grantor	AFIS ID	Rece		2020 Est. Rev.	2021 Est. Rev.	Footnote(s)
Head Start	93.600	Department of Health and Human Services	HEADADMN2		0.0	61.4	175.0	3, 6
Overall customer satisfaction rating		N/A	N/A	N/A				
This measure is no longer being tracked by the agency								
Cooperative Agreements to Promote Adolescent Health through School-Based HIV/STD Prevention and School-Based Surveillance	93.079	Department of Health and Human Services	HIV16		0.0	0.0	0.0	2, 4, 6, 8

Funding will build the capacity of state, territorial, and local (STL) agencies and support the efforts of national, non-governmental organizations (NGO) to help school districts and schools develop and implement sustainable program activities to:

- 1) Reduce HIV infection and other STD among adolescents; and
- 2) Reduce disparities in HIV infection and other STD experienced by specific adolescent sub-populations. It is also expected that applicants' activities will reinforce efforts to reduce teen pregnancy rates.

Performance Measures	<u>2019</u>	2020	<u>2021</u>
External customer overall satisfaction rating	66		85
External customer overall satisfaction rating on School Safety and Prevention			

2020

2019

2021

**Agency:** Department of Education

Surveillance

				2017	•			
Grant/Project and Description	CFDA	Grantor	AFIS ID	Receiv	ed	Est. Rev.	Est. Rev.	Footnote(s)
Cooperative Agreements to Promote Adolescent Health through School-Based HIV/STD Prevention and School-Based Surveillance	93.079	Department of Health and Human Services	HIV17		0.7	0.0	0.0	2, 6, 8
Funding will build the capacity of state, territorial, and local (STL) as governmental organizations (NGO) to help school districts and school activities to:  1) Reduce HIV infection and other STD among adolescents; and 2) Reduce disparities in HIV infection and other STD experienced by It is also expected that applicants' activities will reinforce efforts to refer to the school of the schoo	ols develop	and implement sustainable lolescent sub-populations.						
Performance Measures		<u>2019</u>	<u>2020</u>	<u>2021</u>				
External customer overall satisfaction rating on School Safety and F	Prevention.	66		85				
Cooperative Agreements to Promote Adolescent Health through School-Based HIV/STD Prevention and School-Based	93.079	Department of Health and Human Services	HIV18		9.8	0.0	0.0	6, 8

Funding will build the capacity of state, territorial, and local (STL) agencies and support the efforts of national, non-governmental organizations (NGO) to help school districts and schools develop and implement sustainable program activities to:

- 1) Reduce HIV infection and other STD among adolescents; and
- 2) Reduce disparities in HIV infection and other STD experienced by specific adolescent sub-populations.

It is also expected that applicants' activities will reinforce efforts to reduce teen pregnancy rates.

Performance Measures	<u>2019</u>	<u>2020</u>	<u>2021</u>
External customer overall satisfaction rating on School Safety and Prevention.	66		85

Agency: Department of Education

Grant/Project and Description	CFDA	Grantor	AFIS ID	2019 Received	2020 Est. Rev.	2021 Est. Rev.	Footnote(s)
<b>Education for Homeless Children and Youth</b>	84.196	Department of Education	HOME16	325.1	0.0	0.0	2, 6, 8
To ensure that all homeless children and youth have equal access other children, the Education for Homeless Children and Youth processing the designate an Office of Coordinator for Education of Homeless Children; and (3) make subgrants to education of those children.	rogram provides ildren and Yout	assistance to States to: hs; (2) develop and carr	(1) establish or ry out a State plan				
Performance Measures Annual external customer overall satisfaction rating		<u>2019</u>	2020	2021			

Annual external customer overall satisfaction rating on Education for Homeless Children and Youth\*The ADE Homeless Education program stopped previous survey methods due to changes in the program. In the FY2018year, the program will implement a new and

<b>Education for Homeless Children and Youth</b>	84.196	Department of	HOME17	905.8	118.6	$0.0^{-6}$
		Education				

To ensure that all homeless children and youth have equal access to the same free, appropriate public education available to other children, the Education for Homeless Children and Youth program provides assistance to States to: (1) establish or designate an Office of Coordinator for Education of Homeless Children and Youths; (2) develop and carry out a State plan for the education of homeless children; and (3) make subgrants to local educational agencies (LEAs) to support the education of those children.

Performance Measures	<u>2019</u>	<u>2020</u>	<u>2021</u>
Annual external customer overall satisfaction rating			
Annual external customer overall satisfaction rating on Education for Homeless Children	and Youth		
*The ADE Homeless Education program stopped previous survey methods due to chang program. In the FY2018year, the program will implement a new an	es in the		

Federal Operating Budget Detail Page 307

**Agency:** Department of Education

Grant/Project and Description	CFDA	Grantor	AFIS ID	2019 Received	2020 Est. Rev.	2021 Est. Rev.	Footnote(s)
<b>Education for Homeless Children and Youth</b>	84.196	Department of Education	HOME18	10.7	1,579.2	313.4	6
To ensure that all homeless children and youth have equal access other children, the Education for Homeless Children and Youth publication are designated an Office of Coordinator for Education of Homeless Children; and (3) make subgrants to education of those children.	orogram provides hildren and Yout	assistance to States to: hs; (2) develop and carr	(1) establish or ry out a State plan				
Performance Measures		<u>2019</u>	2020	2021			
Annual external customer overall satisfaction rating							

Annual external customer overall satisfaction rating on Education for Homeless Children and Youth.\*The ADE Homeless Education program stopped previous survey methods due to changes in the program. In the FY2018year, the program will implement a new and

Education for Homeless Children and Youth

84.196

Department of HOME19

0.0

1,398.4

5,6

Education

To ensure that all homeless children and youth have equal access to the same free, appropriate public education available to other children, the Education for Homeless Children and Youth program provides assistance to States to: (1) establish or designate an Office of Coordinator for Education of Homeless Children and Youths; (2) develop and carry out a State plan for the education of homeless children; and (3) make subgrants to local educational agencies (LEAs) to support the education of those children.

Performance Measures	<u>2019</u>	<u>2020</u>	<u>2021</u>
External customer overall satisfaction rating	66		85

**Agency:** Department of Education

				2019	2020	2021
Grant/Project and Description	CFDA	Grantor	AFIS ID	Received	Est. Rev.	Est. Rev. Footnote(s)
<b>Education for Homeless Children and Youth</b>	84.196	Department of Education	HOME20	0.0	0.0	0.0 2,6

To ensure that all homeless children and youth have equal access to the same free, appropriate public education available to other children, the Education for Homeless Children and Youth program provides assistance to States to: (1) establish or designate an Office of Coordinator for Education of Homeless Children and Youths; (2) develop and carry out a State plan for the education of homeless children; and (3) make subgrants to local educational agencies (LEAs) to support the education of those children.

Performance Measures	<u>2019</u>	<u>2020</u>	<u>2021</u>
External customer overall satisfaction rating	66		85

**Agency:** Department of Education

measure is no longer tracked by the agency

External customer overall satisfaction rating for Exceptional Student Services. This performance

Grant/Project and Description	CFDA	Grantor	AFIS II	2019 D Received	2020 Est. Rev.	2021 Est. Rev.	Footnote(s)
Special Education_Grants to States	84.027	Department of Education	IDEA1	6 54,650.6	0.0	0.0	6, 8
To provide grants to States to assist them in providing special edu	cation and related	services to all childre	en with disabi	lities.			
Performance Measures		<u>2019</u>	2020	<u>2021</u>			
To ensure that all students with disabilities have access to an exc	ellent education.	69.98	52.8	80			
Percent of students with IEPs graduating from high school with a of youth with individualized education programs (IEPs) graduati with a regular diploma from 52.8% to 80%.		-					
To ensure that all students with disabilities have access to an exc	ellent education	7.8	7.9	12.99			
Percent of children with IEPs scoring at or above proficient in restandardized assessmentTargeted public education agencies (distiperformance of students with disabilities ingrade			d				
To ensure that all students with disabilities have access to an exc	ellent education.	n/a	n/a	n/a			
Percent of children with IEPs scoring at or above proficient in m standardized assessmentNo longer tracking this measure. It is not Plan/Annual Performance Report Indicatorsrequired							
To improve customer satisfaction		n/a	n/a	n/a			

**Agency:** Department of Education

				2019	2020	2021
Grant/Project and Description	CFDA	Grantor	AFIS ID	Received	Est. Rev.	Est. Rev. Footnote(s)
Special Education_Grants to States	84.027	Department of Education	IDEA17	(12,963.4)	55,337.7	0.0

To provide grants to States to assist them in providing special education and related services to all children with disabilities.

Performance Measures	<u>2019</u>	<u>2020</u>	<u>2021</u>
To ensure that all students with disabilities have access to an excellent education.	69.98	52.8	80
Percent of students with IEPs graduating from high school with a regular diplomaIncreator of youth with individualized education programs (IEPs) graduating from high school in with a regular diploma from 52.8% to 80%.			
To ensure that all students with disabilities have access to an excellent education.	7.8	7.9	12.99
Percent of children with IEPs scoring at or above proficient in reading as measured by standardized assessmentTargeted public education agencies (districts/charters) will increperformance of students with disabilities ingrades		ved	
To ensure that all students with disabilities have access to an excellent education.	n/a	n/a	n/a
Percent of children with IEPs scoring at or above proficient in math as measured by the standardized assessment. No longer tracking this measure. It is not aligned with the State Plan/Annual Performance Report Indicators		i	
To improve customer satisfaction	n/a	n/a	n/a
External customer overall satisfaction rating for Exceptional Student Services. This performs measure is no longer tracked by the agency.*	ormance		

Federal Operating Budget Detail Page 311

**Agency:** Department of Education

				2019	2020	2021
Grant/Project and Description	CFDA	Grantor	AFIS ID	Received	Est. Rev.	Est. Rev. Footnote(s)
Special Education_Grants to States	84.027	Department of Education	IDEA18	154,725.6	49,736.4	6,863.9 <sup>6</sup>

To provide grants to States to assist them in providing special education and related services to all children with disabilities.

Paufaumana Massuras	2010	2020	2021
Performance Measures	<u>2019</u>	<u>2020</u>	<u>2021</u>
To ensure that all students with disabilities have access to an excellent education	69.98	52.8	80
Percent of students with IEPs graduating from high school with a regular diplomaIncrea of youth with individualized education programs (IEPs) graduating from high school in with a regular diploma from 52.8% to 80%.			
To ensure that all students with disabilities have access to an excellent education.	7.8	7.9	12.99
Percent of children with IEPs scoring at or above proficient in reading as measured by standardized assessmentTargeted public education agencies (districts/charters) will increperformance of students with disabilities ingrades		ved	
To ensure that all students with disabilities have access to an excellent education	n/a	n/a	n/a
Percent of children with IEPs scoring at or above proficient in math as measured by the standardized assessment. No longer tracking this measure. It is not aligned with the State Plan/Annual Performance Report Indicators		I	
To improve customer satisfaction	n/a	n/a	n/a
External customer overall satisfaction rating for Exceptional Student ServicesThis performeasure is no longer tracked by the agency.*	ormance		

Federal Operating Budget Detail Page 312

**Agency:** Department of Education

To improve customer satisfaction.

measure is no longer tracked by the agency.\*

External customer overall satisfaction rating for Exceptional Student ServicesThis performance

Grant/Project and Description	CFDA	Grantor	AFIS ID		2019 2 Received Est		2021 Est. Rev.	Footnote(s)
Special Education_Grants to States	84.027	Department of Education	IDEA19	)	0.0	103,215.9	152,000.0	3, 6
To provide grants to States to assist them in providing special edu	cation and related	services to all child	ren with disabil	ities.				
Performance Measures		<u>2019</u>	<u>2020</u>	<u>2021</u>				
To ensure that all students with disabilities have access to an exc	cellent education.	69.98	52.8	80				
percent of youth with individualized education programs (IEPs)  2018 with a regular diploma from 52.8% to 80%.  To ensure that all students with disabilities have access to an exception of the students with disabilities have access to an exception of the students with disabilities have access to an exception of the students with disabilities have access to an exception of the students with disabilities have access to an exception of the students with disabilities have access to an exception of the students with disabilities have access to an exception of the students with disabilities have access to an exception of the students with disabilities have access to an exception of the students with disabilities have access to an exception of the students with disabilities have access to an exception of the students with disabilities have access to an exception of the students with disabilities have access to an exception of the students with disabilities have access to an exception of the students with disabilities have access to an exception of the students with disabilities.		igh school in SY 201	7.9	12.99				
Percent of children with IEPs scoring at or above proficient in restandardized assessment. Targeted public education agencies (distiple performance of students with disabilities ingrad	eading as measured	d by the state approv		12.99				
To ensure that all students with disabilities have access to an exc	cellent education.	n/a	n/a	n/a				
Percent of children with IEPs scoring at or above proficient in mapprovedstandardized assessment.*No longer tracking this measurement Plan/Annual Performance Report Indicators requi								

n/a

n/a

n/a

			2019	2020	2021	<b>T</b>	
Grant/Project and Description	<u>CFDA</u>	Grantor	AFIS ID	Received	Est. Rev.	Est. Rev.	Footnote(s)
Special Education_Grants to States	84.027	Department of Education	IDEA20	0.0	0.0	56,000.0	2, 5, 6
To provide grants to States to assist them in providing special ed	ucation and related	services to all childr	en with disabiliti	es.			
Performance Measures		<u>2019</u>	2020	<u>2021</u>			
To ensure that all students with disabilities have access to an ex	cellent education	69.98	52.8	80			
Percent of students with IEPs graduating from high school with of youth with individualized education programs (IEPs) graduat with a regular diploma from 52.8% to 80%.							
To ensure that all students with disabilities have access to an ex	cellent education	7.8	7.9	12.99			
Percent of children with IEPs scoring at or above proficient in r standardized assessmentTargeted public education agencies (dis performance of students with disabilities ingrade	_	• 11	ed				
To ensure that all students with disabilities have access to an ex	cellent education	n/a	n/a	n/a			
Percent of children with IEPs scoring at or above proficient in a standardized assessmentNo longer tracking this measure. It is no Plan/Annual Performance Report Indicators required							
To improve customer satisfaction		n/a	n/a	n/a			
External customer overall satisfaction rating for Exceptional Stumeasure is no longer tracked by the agency.*	ident Services.This	performance					

Grant/Project and Description	CFDA	Grantor	AFIS ID		019 ceived	2020 Est. Rev.	2021 Est. Rev.	Footnote(s)
Indian Education_Assistance to Schools	15.130	Department of the Interior	JOM14		211.5	0.0	0.0	6, 8
To fund programs that meet the unique and specialized needs of eli	igible Indian s	tudents.						
Performance Measures Annual external customer overall satisfaction rating		<u>2019</u>	<u>2020</u>	<u>2021</u>				
Annual external customer overall satisfaction rating for the Office five tribal council that have not yetmet with ADE.***ADE not me satisfaction.**New Performance measure for FY2018			st					
Indian Education_Assistance to Schools	15.130	Department of the Interior	JOM16		(9.0)	10.6	0.0	2, 6
To fund programs that meet the unique and specialized needs of eli	igible Indian s	tudents.						
Performance Measures		<u>2019</u>	<u>2020</u>	2021				
External customer overall satisfaction rating								
Annual external customer overall satisfaction rating for the Office council that have not yetmet with ADE.***ADE not measuring cu Performance measure for FY2018								

Grant/Project and Description	CFDA	Grantor	AFIS ID		019 eived	2020 Est. Rev.	2021 Est. Rev.	Footnote(s)
Indian Education_Assistance to Schools	15.130	Department of the Interior	JOM18		68.8	345.7	154.7	6
To fund programs that meet the unique and specialized needs of	eligible Indian s	tudents.						
Performance Measures		<u>2019</u>	2020	<u>2021</u>				
External customer overall satisfaction rating		5		5				
five tribal council that have not yetmet with ADE.***ADE not r satisfaction.**New Performance measure for FY2018  Indian Education_Assistance to Schools	15.130	Department of the	JOM19		0.0	109.9	170.1	3, 6
To fund programs that meet the unique and specialized needs of e	eligible Indian s	tudents.						
Performance Measures		<u>2019</u>	2020	<u>2021</u>				
External customer overall satisfaction rating		5		5				
Annual external customer overall satisfaction rating for the Offi five tribal council that have not yetmet with ADE.***ADE not r satisfaction.**New Performance measure for FY2018			İ					

**Agency:** Department of Education

				2019	2020	2021	
Grant/Project and Description	CFDA	Grantor	AFIS ID	Received	Est. Rev.	Est. Rev.	$\overline{Footnote(s)}$
National Institute of Justice Research, Evaluation, and Development Project Grants	16.560	Department of Justice	JUSTICEGRA NT14	538.0	419.4	0.0	6
To encourage and support research, development, and evaluation to crime and violence, methods of crime prevention and control, and cr and contribute to the improvement of the criminal justice system and	iminal justic	ce system responses to crim	ne and violence				
Performance Measures		<u>2019</u>	<u>2020</u> <u>2</u>	021			
External customer overall satisfaction rating on		66		75			
Increase percentage of customers that "agree" to receiving appropr implementing the School Safety Program.	iate assistan	ce and support services for					
Mathematics and Science Partnerships	84.366	Department of Education	MATH16	1,185.8	0.0	0.0	6, 8

To improve the academic achievement of students in mathematics and science by encouraging States, institutions of higher education (IHEs), local educational agencies (LEAs), and elementary and secondary schools to participate in programs that: improve and upgrade the status and stature of mathematics and science teaching by encouraging IHEs to improve mathematics and science teacher education; focus on the education of mathematics and science teachers as a career-long process; bring mathematics and science teachers together with scientists, mathematicians, and engineers to improve those teachers' teaching skills; develop more rigorous mathematics and science curricula that are aligned with challenging state and local academic achievement standards and with the standards expected for postsecondary study in engineering, mathematics, and science; and improve and expand training of mathematics and science teachers, including by training such teachers in the effective integration of technology into curricula and instruction.

Performance Measures	<u>2019</u>	<u>2020</u>	<u>2021</u>
Number of Arizona educators who have attended	690		300
Number of Arizona educators who have attended ADE-sponsored Mathematics Staprofessionaldevelopment	andards		

Federal Operating Budget Detail Page 317

**Agency:** Department of Education

Grant/Project and Description	CFDA	Grantor	AFIS ID	2019 Received	2020 Est. Rev.	2021 Est. Rev.	Footnote(s)
Teacher Incentive Fund	84.374	Department of Education	MCESA	943.7	78.9	0.0	2, 6
To support programs that develop and implement performance-based coother personnel in high-need schools. These compensation systems mu as well as classroom evaluations conducted multiple times during each educators with incentives to take on additional responsibilities and lead	st consider school year	growth in student acade, among other factors,	lemic achievemen	t			
Performance Measures		<u>2019</u>	2020	2021			
Service availability on critical applications at 99.75% uptime		99.99	9	99.75			
To support Arizona's Education Community's needs by providing reliatechnology services.	able and int	egrated information					
To ensure customer system availability		87.5		85			
Meet/exceed baseline target of 57% for First Call resolution by Suppo	ort Center.						
To increase quality of customer delivery		99.99		92			
Deploy 92% of all production changes on time and performing as desi	igned.						
Migrant Education_State Grant Program	84.011	Department of Education	MIGRANT16	5 584.0	0.0	0.0	2, 6, 8

To assist States in ensuring that migratory children have the opportunity to meet the same challenging State content and performance standards that all children are expected to meet.

Performance Measures	<u>2019</u>	<u>2020</u>	<u>2021</u>
Increase the percentage of LEAs meeting the requirements of the Service Delivery Plan			

Federal Operating Budget Detail

Page 318

Agency:	<b>Department</b>	of Education
---------	-------------------	--------------

Grant/Project and Description	CFDA	Grantor	AFIS ID	2019 Received	2020 Est. Rev.	2021 Est. Rev.	Footnote(s)
Migrant Education_State Grant Program	84.011	Department of Education	MIGRANT17	1,030.6	2,065.8	0.0	6
To assist States in ensuring that migratory children have the opp performance standards that all children are expected to meet.	oortunity to meet the	he same challenging St	ate content and				
Performance Measures		<u>2019</u>	<u>2020</u> <u>20</u>	021			
Increase the percentage of LEAs meeting the requirements of t Delivery Plan	the Service						
Migrant Education_State Grant Program	84.011	Department of Education	MIGRANT18	4,039.5	2,030.4	1,530.1	6
To assist States in ensuring that migratory children have the opp performance standards that all children are expected to meet.	oortunity to meet the	he same challenging St	ate content and				
Performance Measures		<u>2019</u>	<u>2020</u> <u>20</u>	021			
Increase the percentage of LEAs meeting the requirements of t Delivery Plan	the Service						
Migrant Education_State Grant Program	84.011	Department of Education	MIGRANT19	0.0	1,902.4	4,619.5	2, 3, 6
To assist States in ensuring that migratory children have the opp performance standards that all children are expected to meet.	portunity to meet the	he same challenging St	ate content and				
Performance Measures		<u>2019</u>	<u>2020</u> <u>20</u>	021			
Increase the percentage of LEAs meeting the requirements of t Delivery Plan	the Service	45		60			
Annual external customer overall satisfaction rating on Migran	nt Education.						

Federal Operating Budget Detail

Page 319

**Agency:** Department of Education

Grant/Project and Description	CFDA	Grantor	AFIS ID	2019 Received	2020 Est. Rev.	2021 Est. Rev.	Footnote(s)
Migrant Education_Coordination Program	84.144	Department of Education	MIGRANTECP 17	32.6	1.9	0.0	2, 6
To provide financial incentives to State Educational Agencies (SE project designs and services to improve the interstate or intrastate addressing key needs of migratory children who have their educate	coordination of						
Performance Measures		<u>2019</u>	<u>2020</u> <u>20</u>	<u>)21</u>			
Increase the percentage of LEAs meeting the requirements of the Delivery Plan	e Service						
Migrant Education_Coordination Program	84.144	Department of Education	MIGRANTECP 18	11.5	56.7	0.0	2, 6

To provide financial incentives to State Educational Agencies (SEAs) to participate in consortia that provide high-quality project designs and services to improve the interstate or intrastate coordination of migrant education programs by addressing key needs of migratory children who have their education interrupted.

Performance Measures	<u>2019</u>	<u>2020</u>	<u>2021</u>
Increase the percentage of LEAs meeting the requirements of the Service Delivery Plan	45		60

Agency: Department of Education

		-		2019	2020	2021	
Grant/Project and Description	CFDA	Grantor	AFIS ID	Received	Est. Rev.	Est. Rev.	Footnote(s)
Migrant Education_Coordination Program	84.144	Department of Education	MIGRANTECP 19	0.0	0.0	59.5	2, 5, 6
To provide financial incentives to State Educational Agencies (SEA project designs and services to improve the interstate or intrastate or addressing key needs of migratory children who have their education	ordination of		0 1				
Performance Measures		<u>2019</u>	<u>2020</u> <u>2</u>	021			
Increase the percentage of LEAs meeting the requirements of the S Delivery Plan	Service	45		60			
Special Education_Technical Assistance and Dissemination to Improve Services and Results for Children with Disabilities	84.326	Department of Education	MNTIESCENT ER17	10.6	12.5	0.0	6

The purpose of the Technical Assistance and Dissemination to Improve Services and Results for Children with Disabilities program is to promote academic achievement and to improve results for children with disabilities by providing technical assistance, supporting model demonstration projects, disseminating useful information, and implementing activities that are supported by scientifically based research.

Performance Measures	2019	<u>2020</u>	<u>2021</u>
Accountability customer satisfaction survey results.	3.97	4.56	4.30
Accountability customer satisfaction survey results.2020 Obj: Maintain or increase the Accountability customer satisfaction ratings from FY18 by utilizing real-time, ongoing customerfeedback.			

Federal Operating Budget Detail Page 321

				2019	2020	2021	
Grant/Project and Description	CFDA	Grantor	AFIS ID	Received	Est. Rev.	Est. Rev.	$\underline{Footnote(s)}$
Special Education_Grants to States	84.027	Department of Education	NAVAJO17	79.4	0.0	0.0	2, 6, 8
To provide grants to States to assist them in providing special educ	cation and related	services to all childre	n with disabilities	S.			
Performance Measures		<u>2019</u>	<u>2020</u>	2021			
Percent of students with IEPs graduating from high school with a	regular diploma.	69.98		80			
Percent of students with IEPs graduating from high school with a always reported to the Office of Special Education Programs (OSI year in which students were reported as graduating an							
Percent of children with IEPs scoring at or above proficient in reameasured by the state approved standardized assessment	ading as	7.8*		12.99			
Percent of children with IEPs scoring at or above proficient in reastandardized assessment*Achievement data is always reported to Programs (OSEP) with two years oflag between the ye			I				
Percent of children with IEPs scoring at or above proficient in maby the state approved standardized assessment.	ath as measured	N/A*		N/A*			
Percent of children with IEPs scoring at or above proficient in mastandardized assessment.*No longer tracking this measure. It is not Performance Plan/Annual Performance Report Indicatorsrequi							

				2019	2020	2021	
Grant/Project and Description	CFDA	Grantor	AFIS ID	Received	Est. Rev.	Est. Rev.	Footnote(s)
Special Education_Grants to States	84.027	Department of Education	NAVAJO18	164.5	67.3	0.0	2, 6
To provide grants to States to assist them in providing special education	cation and related	l services to all childre	en with disabilities	i.			
Performance Measures		<u>2019</u>	<u>2020</u>	2021			
Percent of students with IEPs graduating from high school with a	regular diploma	69.98		80			
Percent of students with IEPs graduating from high school with a always reported to the Office of Special Education Programs (OSI year in which students were reported as graduating an							
Percent of children with IEPs scoring at or above proficient in remeasured by the state approved standardized assessment	ading as	7.8*		12.99			
Percent of children with IEPs scoring at or above proficient in restandardized assessment*Achievement data is always reported to Programs (OSEP) with two years oflag between the ye	-	•	d				
Percent of children with IEPs scoring at or above proficient in may by the state approved standardized assessment.	ath as measured	N/A*		N/A*			
Percent of children with IEPs scoring at or above proficient in me standardized assessment.*No longer tracking this measure. It is no Performance Plan/Annual Performance Report Indicators requi		• • • • • • • • • • • • • • • • • • • •					

				2019	2020	2021	
Grant/Project and Description	CFDA	Grantor	AFIS ID	Received	Est. Rev.	Est. Rev.	Footnote(s)
Special Education_Grants to States	84.027	Department of Education	NAVAJO19	0.0	204.7	0.0	2, 3, 6
To provide grants to States to assist them in providing special education	cation and related	services to all childr	en with disabilities	S.			
Performance Measures		<u>2019</u>	2020	2021			
Percent of students with IEPs graduating from high school with a	regular diploma	69.98		80			
Percent of students with IEPs graduating from high school with a always reported to the Office of Special Education Programs (OS) year in which students were reported as graduating an							
Percent of children with IEPs scoring at or above proficient in re measured by the state approved standardized assessment	ading as	7.8*		12.99			
Percent of children with IEPs scoring at or above proficient in re standardized assessment*Achievement data is always reported to Programs (OSEP) with two years oflag between the ye			d				
Percent of children with IEPs scoring at or above proficient in m by the state approved standardized assessment.	ath as measured	N/A*		N/A*			
Percent of children with IEPs scoring at or above proficient in m standardized assessment.*No longer tracking this measure. It is n Performance Plan/Annual Performance Report Indicatorsrequi		•					

**Agency:** Department of Education

				2019	2020	2021
Grant/Project and Description	CFDA	Grantor	AFIS ID	Received	Est. Rev.	Est. Rev. Footnote(s)
Title I State Agency Program for Neglected and Delinquent Children and Youth	84.013	Department of Education	NEGLECT16	229.2	0.0	0.0 2, 6, 8

To help provide educational continuity for neglected and delinquent children and youth in State-run institutions for juveniles and in adult correctional institutions, so that these youth can make successful transitions to school or employment once they are released.

Grant/Project and Description	CFDA	Grantor	AFIS ID	2019 Received	2020 Est. Rev.	2021 Est. Rev.	Footnote(s)
Title I State Agency Program for Neglected and Delinquent Children and Youth	84.013	Department of Education	NEGLECT	16 229.2	0.0	0.0	2, 6, 8
Performance Measures		<u>2019</u>	2020	<u>2021</u>			
To ensure compliance with State and Federal statutes and regulation other contractual obligations	ions along with	35	82	98			
Percent of districts in compliance in (Cycle 1) Federal indicator.M percentage of school districts in Federal indicator compliance.	faintain the estab	lished target					
To ensure compliance with State and Federal statutes and regulation other contractual obligations	ions along with	87	95	99			
Percent of districts in compliance in (Cycle 2) Federal indicator.M percentage of school districts in Federal indicator compliance.	faintain the estab	lished target					
To ensure compliance with State and Federal statutes and regulation other contractual obligations	ions along with	24	68	97			
Percent of districts in compliance in (Cycle 3) Federal indicator. Mercentage of school districts in Federal indicator compliance.	faintain the estab	lished target					
To ensure compliance with State and Federal statutes and regulation other contractual obligations	ions along with	100	100	97			
Percent of districts in compliance in (Cycle 5) Federal indicator. Mercentage of school districts in Federal indicator compliance.	laintain the estab	lished target					

Grant/Project and Description	CFDA	Grantor	AFIS ID	2019 Received	2020 Est. Rev.	2021 Est. Rev.	Footnote(s)
Title I State Agency Program for Neglected and Delinquent Children and Youth	84.013	Department of Education	NEGLECT16	229.2	0.0	0.0	2, 6, 8
To ensure compliance with State and Federal statutes and regulation other contractual obligations	ons along with	92	95	99			
Percent of districts in compliance in (Cycle 6) Federal indicator.M percentage of school districts in Federal indicator compliance.	laintain the estab	lished target					

**Agency:** Department of Education

				2019	2020	2021
Grant/Project and Description	CFDA	Grantor	AFIS ID	Received	Est. Rev.	Est. Rev. Footnote(s)
Title I State Agency Program for Neglected and Delinquent Children and Youth	84.013	Department of Education	NEGLECT17	30.3	317.0	0.0 2,6

To help provide educational continuity for neglected and delinquent children and youth in State-run institutions for juveniles and in adult correctional institutions, so that these youth can make successful transitions to school or employment once they are released.

Grant/Project and Description	CFDA	Grantor	AFIS II	2019 Received	2020 Est. Rev.	2021 Est. Rev.	Footnote(s)
Title I State Agency Program for Neglected and Delinquent Children and Youth	84.013	Department of Education	NEGLECT	Π17 30.3	317.0	0.0	2, 6
Performance Measures		<u>2019</u>	<u>2020</u>	<u>2021</u>			
To ensure compliance with State and Federal statutes and regulation other contractual obligations	ions along with	35	82	98			
Percent of districts in compliance in (Cycle 1) Federal indicator percentage of school districts in Federal indicator compliance.	Saintain the estab	lished target					
To ensure compliance with State and Federal statutes and regulation other contractual obligations	ions along with	87	95	99			
Percent of districts in compliance in (Cycle 2) Federal indicator. In percentage of school districts in Federal indicator compliance.	Maintain the estab	blished target					
To ensure compliance with State and Federal statutes and regulation other contractual obligations	ions along with	24	68	97			
Percent of districts in compliance in (Cycle 3) Federal indicator. Mercentage of school districts in Federal indicator compliance.	faintain the estab	lished target					
To ensure compliance with State and Federal statutes and regulation other contractual obligations	ions along with	100	100	97			
Percent of districts in compliance in (Cycle 5) Federal indicatorM percentage of school districts in Federal indicator compliance.	aintain the establ	ished target					

Grant/Project and Description	CFDA	Grantor	AFIS ID	2019 Received	2020 Est. Rev.	2021 Est. Rev.	Footnote(s)
Title I State Agency Program for Neglected and Delinquent Children and Youth	84.013	Department of Education	NEGLECT17	30.3	317.0	0.0	2, 6
To ensure compliance with State and Federal statutes and regulation other contractual obligations	ons along with	92	95	99			
Percent of districts in compliance in (Cycle 6) Federal indicator.M percentage of school districts in Federal indicator compliance.	aintain the estab	lished target					

**Agency:** Department of Education

				2019	2020	2021
Grant/Project and Description	CFDA	Grantor	AFIS ID	Received	Est. Rev.	Est. Rev. Footnote(s)
Title I State Agency Program for Neglected and Delinquent Children and Youth	84.013	Department of Education	NEGLECT18	492.8	1,044.4	0.0 2,6

To help provide educational continuity for neglected and delinquent children and youth in State-run institutions for juveniles and in adult correctional institutions, so that these youth can make successful transitions to school or employment once they are released.

Grant/Project and Description	CFDA	Grantor	AFIS ID	2019 Received	2020 Est. Rev.	2021 Est. Rev.	Footnote(s)
Title I State Agency Program for Neglected and Delinquent Children and Youth	84.013	Department of Education	NEGLECT18	3 492.8	1,044.4	0.0	2, 6
Performance Measures		<u>2019</u>	<u>2020</u>	2021			
To ensure compliance with State and Federal statutes and regular other contractual obligations	tions along with	35	82	98			
Percent of districts in compliance in (Cycle 1) Federal indicator percentage of school districts in Federal indicator compliance.	Maintain the estab	lished target					
To ensure compliance with State and Federal statutes and regular other contractual obligations	tions along with	87	95	99			
Percent of districts in compliance in (Cycle 2) Federal indicator. percentage of school districts in Federal indicator compliance.	Maintain the estab	olished target					
To ensure compliance with State and Federal statutes and regular other contractual obligations	tions along with	24	68	97			
Percent of districts in compliance in (Cycle 3) Federal indicator. Percentage of school districts in Federal indicator compliance.	Maintain the establ	lished target					
To ensure compliance with State and Federal statutes and regular other contractual obligations	tions along with	100	100	97			
Percent of districts in compliance in (Cycle 5) Federal indicator percentage of school districts in Federal indicator compliance.	faintain the establ	ished target					

Grant/Project and Description	CFDA	Grantor	AFIS ID	2019 Received	2020 Est. Rev.	2021 Est. Rev.	Footnote(s)
Title I State Agency Program for Neglected and Delinquent Children and Youth	84.013	Department of Education	NEGLECT18	492.8	1,044.4	0.0	2, 6
To ensure compliance with State and Federal statutes and regulation other contractual obligations	ons along with	92	95	99			
Percent of districts in compliance in (Cycle 6) Federal indicator.M percentage of school districts in Federal indicator compliance.	laintain the estab	lished target					

**Agency:** Department of Education

				2019	2020	2021
Grant/Project and Description	CFDA	Grantor	AFIS ID	Received	Est. Rev.	Est. Rev. Footnote(s)
Title I State Agency Program for Neglected and Delinquent Children and Youth	84.013	Department of Education	NEGLECT19	0.0	344.5	1,277.6 2,3,6

To help provide educational continuity for neglected and delinquent children and youth in State-run institutions for juveniles and in adult correctional institutions, so that these youth can make successful transitions to school or employment once they are released.

				2019	2020	2021	
Grant/Project and Description	CFDA	Grantor	AFIS ID	Received	Est. Rev.	Est. Rev.	Footnote(s)
Title I State Agency Program for Neglected and Delinquent Children and Youth	84.013	Department of Education	NEGLECT1	9 0.0	344.5	1,277.6	2, 3, 6
Performance Measures		<u>2019</u>	<u>2020</u>	<u>2021</u>			
To ensure compliance with State and Federal statutes and regulation other contractual obligations	ions along with	35	82	98			
Percent of districts in compliance in (Cycle 1) Federal indicator. M percentage of school districts in Federal indicator compliance.	Taintain the estab	lished target					
To ensure compliance with State and Federal statutes and regulation other contractual obligations	ions along with	87	95	99			
Percent of districts in compliance in (Cycle 2) Federal indicator. Mercentage of school districts in Federal indicator compliance.	Saintain the estab	lished target					
To ensure compliance with State and Federal statutes and regulation other contractual obligations	ions along with	24	68	97			
Percent of districts in compliance in (Cycle 3) Federal indicator. Mercentage of school districts in Federal indicator compliance.	Taintain the estab	lished target					
To ensure compliance with State and Federal statutes and regulation other contractual obligations	ions along with	100	100	97			
Percent of districts in compliance in (Cycle 5) Federal indicator. Mercentage of school districts in Federal indicator compliance.	Maintain the estab	lished target					

Grant/Project and Description	CFDA	Grantor	AFIS ID	2019 Received	2020 Est. Rev.	2021 Est. Rev.	Footnote(s)
Title I State Agency Program for Neglected and Delinquent Children and Youth	84.013	Department of Education	NEGLECT19	0.0	344.5	1,277.6	2, 3, 6
To ensure compliance with State and Federal statutes and regulation other contractual obligations	ons along with	92	95	99			
Percent of districts in compliance in (Cycle 6) Federal indicator.M percentage of school districts in Federal indicator compliance.	aintain the estab	lished target					

**Agency:** Department of Education

				2019	2020	2021
Grant/Project and Description	CFDA	Grantor	AFIS ID	Received	Est. Rev.	Est. Rev. Footnote(s)
Title I State Agency Program for Neglected and Delinquent Children and Youth	84.013	Department of Education	NEGLECT20	0.0	0.0	600.0 2, 5, 6

To help provide educational continuity for neglected and delinquent children and youth in State-run institutions for juveniles and in adult correctional institutions, so that these youth can make successful transitions to school or employment once they are released.

Grant/Project and Description	CFDA	Grantor	AFIS II	2019 Received	2020 Est. Rev.	2021 Est. Rev.	Footnote(s)
Title I State Agency Program for Neglected and Delinquent Children and Youth	84.013	Department of Education	NEGLEC	Γ20 0.	0.0	600.0	2, 5, 6
Performance Measures		<u>2019</u>	<u>2020</u>	<u>2021</u>			
Maintain the established target percentage of school districts in F compliance.	ederal indicator	35	82	98			
Percent of districts in compliance in (Cycle 1) Federal indicator.M percentage of school districts in Federal indicator compliance.	Maintain the establ	lished target					
To ensure compliance with State and Federal statutes and regulation other contractual obligations	ions along with	87	95	99			
Percent of districts in compliance in (Cycle 2) Federal indicator.M percentage of school districts in Federal indicator compliance.	Maintain the establ	lished target					
To ensure compliance with State and Federal statutes and regulation other contractual obligations	ions along with	24	68	97			
Percent of districts in compliance in (Cycle 3) Federal indicator. Mercentage of school districts in Federal indicator compliance.	Maintain the establ	lished target					
To ensure compliance with State and Federal statutes and regulation other contractual obligations	ions along with	100	100	97			
Percent of districts in compliance in (Cycle 5) Federal indicator. Mercentage of school districts in Federal indicator compliance.	Maintain the establ	lished target					

Grant/Project and Description	CFDA	Grantor	AFIS ID	2019 Received	2020 Est. Rev.	2021 Est. Rev.	Footnote(s)
Title I State Agency Program for Neglected and Delinquent Children and Youth	84.013	Department of Education	NEGLECT20	0.0	0.0	600.0	2, 5, 6
To ensure compliance with State and Federal statutes and regulation other contractual obligations	92	95	99				
Percent of districts in compliance in (Cycle 6) Federal indicator.M percentage of school districts in Federal indicator compliance.	laintain the estab	lished target					

**Agency:** Department of Education

				2019	2020	2021
Grant/Project and Description	CFDA	Grantor	AFIS ID	Received	Est. Rev.	Est. Rev. Footnote(s)
Special Education_Preschool Grants	84.173	Department of Education	PRESCHL16	1,588.6	0.0	0.0 2, 6, 8

To provide grants to States to assist them in providing special education and related services to children with disabilities ages 3 through 5 years, and at a State's discretion, to 2- year- old children with disabilities who will reach age three during the school year.

**Agency:** Department of Education

Grant/Project and Description	CFDA	Grantor	AFIS II	2019 Received	2020 Est. Rev.	2021 Est. Rev.	Footnote(s)
Special Education_Preschool Grants	84.173	Department of Education	PRESCH	L16 1,588.6	0.0	0.0	2, 6, 8
Performance Measures		<u>2019</u>	<u>2020</u>	<u>2021</u>			
Percentage of preschool children in general education who met age expectations in literacy development at the end of the school year		93.6	93	92.8			
Percentage of preschool children in general education who met as development at the end of the school year.2019 Obj: Maintain 93 children in general education who met age level expectations							
Percentage of preschool children in general education who met age expectations in physical development at the end of the school year		93.7	95.8	94			
Percentage of preschool children in general education who met ag development at the end of the school year2019 Obj:Maintain 94 p children in general education who met age level expectations i							
Percentage of preschool children in special education who met ag expectations in language development at the end of the school year		91.5	91.5	90			
Percentage of preschool children in special education who met ag development at the end of the school year.2019 Obj: Maintain 90 children in general education who met age level expectations							
Percentage of preschool children in general education who met as expectations in social and emotional development at the end of the		92.7	93.5	93			
Percentage of preschool children in general education who met age emotional development at the end of the school year.2019 Obj: M children in general education who met age level expectation							

**Agency:** Department of Education

Grant/Project and Description	CFDA	Grantor	AFIS ID	2019 Received	2020 Est. Rev.	2021 Est. Rev.	Footnote(s)
Special Education_Preschool Grants	84.173	Department of Education	PRESCHL16	1,588.6	0.0	0.0	2, 6, 8
Percentage of preschool children in special education who me expectations in social and emotional development at the end of		66.9	68.1*	70			
Percentage of preschool children in special education who me emotional development at the end of the school year.*To support children, the Early Childhood unit is focusing on bringing pr							
Percentage of preschool children in special education who me expectations in physical development at the end of the school		76.9	79.2*	80			
Percentage of preschool children in special education who me development at the end of the school year.*To support meeting provide more support to educators around the verbiage							
Percentage of preschool children in special education who me expectations in language development at the end of the year.	t age level	57.1	56.4*	60			
Percentage of preschool children in special education who me development at the end of the year.*The early childhood unit i providing our early learning standard module for language							
Percentage of preschool children in special education who me expectations in literacy development at the end of the school y		67.5	76.25	71			
Percentage of preschool children in special education who me development at the end of the school year.2019 Obj: Maintain preschool children in special education who met age level e							

				2019	2020	2021
Grant/Project and Description	CFDA	Grantor	AFIS ID	Received	Est. Rev.	Est. Rev. Footnote(s)
Special Education_Preschool Grants	84.173	Department of Education	PRESCHL16	1,588.6	0.0	0.0 2, 6, 8
Overall customer satisfaction rating		N/A	N/A	N/A		
This measure is no longer being tracked by the agency						

Agency: Department of Education

				2019	2020	2021
Grant/Project and Description	CFDA	Grantor	AFIS ID	Received	Est. Rev.	Est. Rev. Footnote(s)
Special Education_Preschool Grants	84.173	Department of Education	PRESCHL17	(418.4)	2,427.6	0.0 6

To provide grants to States to assist them in providing special education and related services to children with disabilities ages 3 through 5 years, and at a State's discretion, to 2- year- old children with disabilities who will reach age three during the school year.

**Agency:** Department of Education

Grant/Project and Description	CFDA	Grantor	AFIS I	D Received	2020 Est. Rev.	2021 Est. Rev.	Footnote(s)
Special Education_Preschool Grants	84.173	Department of Education	PRESCH	IL17 (418.4)	2,427.6	0.0	6
Performance Measures		<u>2019</u>	<u>2020</u>	<u>2021</u>			
Percentage of preschool children in general education who me expectations in literacy development at the end of the school y	-	93.6	93	92.8			
Percentage of preschool children in general education who me development at the end of the school year.2019 Obj: Maintain children in general education who met age level expectations							
Percentage of preschool children in general education who me expectations in physical development at the end of the school		93.7	95.8	94			
Percentage of preschool children in general education who me development at the end of the school year2019 Obj:Maintain 9 children in general education who met age level expectations	94 percent or better,						
Percentage of preschool children in special education who me expectations in language development at the end of the school	0	91.5	91.5	90			
Percentage of preschool children in special education who me development at the end of the school year.2019 Obj: Maintain children in general education who met age level expectations							
Percentage of preschool children in general education who me expectations in social and emotional development at the end of		92.7	93.5	93			
Percentage of preschool children in general education who me emotional development at the end of the school year.2019 Obj							

**Agency:** Department of Education

Grant/Project and Description	CFDA	Grantor	AFIS ID	2019 Received	2020 Est. Rev.	2021 Est. Rev.	Footnote(s)
Special Education_Preschool Grants	84.173	Department of Education	PRESCHL17	(418.4)	2,427.6	0.0	6
Percentage of preschool children in special education who met age expectations in social and emotional development at the end of the		66.9	68.1*	70			
Percentage of preschool children in special education who met ag emotional development at the end of the school year.*To support e children, the Early Childhood unit is focusing on bringing pr							
Percentage of preschool children in special education who met age expectations in physical development at the end of the school year		76.9	79.2*	80			
Percentage of preschool children in special education who met ag development at the end of the school year.*To support meeting thi provide more support to educators around the verbiage							
Percentage of preschool children in special education who met ag expectations in language development at the end of the year.	e level	57.1	56.4*	60			
Percentage of preschool children in special education who met ag development at the end of the year.*The early childhood unit is we providing our early learning standard module for language							
Percentage of preschool children in special education who met age expectations in literacy development at the end of the school year.		67.5	76.25	71			
Percentage of preschool children in special education who met ag development at the end of the school year.2019 Obj: Maintain or a preschool children in special education who met age level e							

Grant/Project and Description	CFDA	Grantor	AFIS ID	2019 Received	2020 Est. Rev.	2021 Est. Rev. Footnote(s)
Special Education_Preschool Grants	84.173	Department of Education	PRESCHL17	(418.4)	2,427.6	0.0 6
Overall customer satisfaction rating		N/A	N/A	N/A		
This measure is no longer being tracked by the agency						

Agency: Department of Education

				2019	2020	2021	
Grant/Project and Description	CFDA	Grantor	AFIS ID	Received	Est. Rev.	Est. Rev. Footnote	(s)
Special Education_Preschool Grants	84.173	Department of Education	PRESCHL18	3,275.1	1,648.3	503.0 6	

To provide grants to States to assist them in providing special education and related services to children with disabilities ages 3 through 5 years, and at a State's discretion, to 2- year- old children with disabilities who will reach age three during the school year.

**Agency:** Department of Education

Grant/Project and Description	CFDA	Grantor	AFIS II	D Received	2020 Est. Rev.	2021 Est. Rev.	Footnote(s)
Special Education_Preschool Grants	84.173	Department of Education	PRESCH	L18 3,275.1	1,648.3	503.0	6
Performance Measures		<u>2019</u>	<u>2020</u>	<u>2021</u>			
Percentage of preschool children in general education who met age expectations in literacy development at the end of the school year	-	93.6	93	92.8			
Percentage of preschool children in general education who met as development at the end of the school year.2019 Obj: Maintain 93 children in general education who met age level expectations							
Percentage of preschool children in general education who met age expectations in physical development at the end of the school year		93.7	95.8	94			
Percentage of preschool children in general education who met as development at the end of the school year2019 Obj:Maintain 94 p children in general education who met age level expectations i							
Percentage of preschool children in special education who met ag expectations in language development at the end of the school ye		91.5	91.5	90			
Percentage of preschool children in special education who met ag development at the end of the school year.2019 Obj: Maintain 90 children in general education who met age level expectations							
Percentage of preschool children in general education who met as expectations in social and emotional development at the end of the		92.7	93.5	93			
Percentage of preschool children in general education who met age emotional development at the end of the school year.2019 Obj: M children in general education who met age level expectation							

Grant/Project and Description	CFDA	Grantor	AFIS ID	2019 Received	2020 Est. Rev.	2021 Est. Rev.	Footnote(s)
Special Education_Preschool Grants	84.173	Department of Education	PRESCHL18	3,275.1	1,648.3	503.0	6
Percentage of preschool children in special education who met expectations in social and emotional development at the end of		66.9	68.1*	70			
Percentage of preschool children in special education who met emotional development at the end of the school year.*To suppo children, the Early Childhood unit is focusing on bringing pr							
Percentage of preschool children in special education who met expectations in physical development at the end of the school y	_	76.9	79.2*	80			
Percentage of preschool children in special education who met development at the end of the school year.*To support meeting provide more support to educators around the verbiage							
Percentage of preschool children in special education who met expectations in language development at the end of the year.	age level	57.1	56.4*	60			
Percentage of preschool children in special education who met development at the end of the year.*The early childhood unit is providing our early learning standard module for language							
Percentage of preschool children in special education who met expectations in literacy development at the end of the school ye		67.5	76.25	71			
Percentage of preschool children in special education who met development at the end of the school year.2019 Obj: Maintain of preschool children in special education who met age level e							
presentoor emitten in special education who met age level e							

Grant/Project and Description	CFDA	Grantor	AFIS ID	2019 Received	2020 Est. Rev.	2021 Est. Rev. Footnote(s)
Special Education_Preschool Grants	84.173	Department of Education	PRESCHL18	3,275.1	1,648.3	503.0 6
Overall customer satisfaction rating		N/A	N/A	N/A		
This measure is no longer being tracked by the agency						

Agency: Department of Education

				2019	2020	2021
Grant/Project and Description	CFDA	Grantor	AFIS ID	Received	Est. Rev.	Est. Rev. Footnote(s)
Special Education_Preschool Grants	84.173	Department of Education	PRESCHL19	0.0	1,037.5	2,959.5 3,6

To provide grants to States to assist them in providing special education and related services to children with disabilities ages 3 through 5 years, and at a State's discretion, to 2- year- old children with disabilities who will reach age three during the school year.

**Agency:** Department of Education

CFDA	Grantor	AFIS I			2020 Est. Rev.	2021 Est. Rev.	Footnote(s)
84.173	Department of Education	PRESCH	IL19	0.0	1,037.5	2,959.5	3, 6
	<u>2019</u>	<u>2020</u>	<u>2021</u>				
_	93.6	93	92.8				
n 93 percent or bette							
	93.7	95.8	94				
94 percent or better,							
	91.5	91.5	90				
n 90 percent or bette							
	92.7	93.5	93				
et age level expecta	tions in social and ent of preschool						
	84.173  set age level year. set age level expecta a 93 percent or bette set age level l year set age level expecta 94 percent or better, i set age level of year. set age level of year. set age level expectat an 90 percent or bette set age level of the school year.	84.173  Department of Education  2019  et age level 93.6  year.  et age level expectations in literacy 193 percent or better, of preschool  et age level 93.7  lyear  et age level expectations in physical 94 percent or better, of preschool i  et age level 91.5  et age level 91.5  ol year.  et age level expectations in language 190 percent or better, of preschool  et age level expectations in language 190 percent or better, of preschool  et age level 92.7  of the school year.	84.173 Department of Education  2019 2020  Let age level 93.6 93  Let age level expectations in literacy 193 percent or better, of preschool  Let age level 93.7 95.8  Let age level expectations in physical 194 percent or better, of preschool 1  Let age level 91.5 91.5  Let age level 91.5 91.5  Let age level expectations in language 190 percent or better, of preschool 1  Let age level expectations in language 190 percent or better, of preschool 1  Let age level 92.7 93.5   Recent Section	84.173 Department of Education  2019 2020 2021  et age level 93.6 93 92.8  year.  tet age level expectations in literacy 193 percent or better, of preschool  et age level expectations in physical 94 percent or better, of preschool  i et age level 91.5 91.5 90  et age level expectations in language 190 percent or better, of preschool  et age level 92.7 93.5 93  of the school year.	CFDA   Grantor   AFIS ID   Received   Est. Rev.	CFDA Grantor AFIS ID Received Est. Rev. Est. Rev.  84.173 Department of Education  2019 2020 2021  et age level 93.6 93 92.8  et age level expectations in literacy 193 percent or better, of preschool  et age level expectations in physical 94 percent or better, of preschool  et age level 91.5 91.5 90  et age level expectations in language 190 percent or better, of preschool  et age level expectations in language 190 percent or better, of preschool  et age level expectations in language 190 percent or better, of preschool  et age level expectations in language 190 percent or better, of preschool  et age level 92.7 93.5 93  of the school year.	

**Agency:** Department of Education

CFDA	Grantor	AFIS ID	2019 Received	2020 Est. Rev.	2021 Est. Rev.	Footnote(s)
84.173	Department of Education	PRESCHL19	0.0	1,037.5	2,959.5	3, 6
et age level of the school year.	66.9	68.1*	70			
et age level year.	76.9	79.2*	80			
et age level	57.1	56.4*	60			
et age level year.	67.5	76.25	71			
	et age level of the school year. et age level expectat oort educators worki et age level year. et age level expectat g this goal, the early et age level et age level et age level et age level expectat is working on achiev et age level year. et age level	84.173  Department of Education  et age level 66.9  of the school year.  et age level expectations in social and cort educators working with these  et age level 76.9  year.  et age level expectations in physical g this goal, the early childhood unit will  et age level 57.1  et age level expectations in language is working on achieving this goal by  et age level 67.5	84.173 Department of Education  et age level 66.9 68.1*  of the school year.  et age level expectations in social and out educators working with these  et age level 76.9 79.2*  year.  et age level expectations in physical g this goal, the early childhood unit will  et age level 57.1 56.4*  et age level expectations in language is working on achieving this goal by  et age level 67.5 76.25  year.  et age level expectations in literacy	84.173 Department of Education  PRESCHL19 0.0  et age level 66.9 68.1* 70  of the school year.  et age level expectations in social and cort educators working with these  et age level 976.9 79.2* 80  year.  et age level expectations in physical g this goal, the early childhood unit will  et age level spectations in language is working on achieving this goal by  et age level expectations in language is working on achieving this goal by  et age level expectations in literacy	CFDA Grantor AFIS ID Received Est. Rev.  84.173 Department of Education  et age level 66.9 68.1* 70  et age level expectations in social and cort educators working with these  et age level 76.9 79.2* 80  et age level expectations in physical g this goal, the early childhood unit will  et age level expectations in language is working on achieving this goal by  et age level 67.5 76.25 71  et age level expectations in literacy	CFDA Grantor AFIS ID Received Est. Rev. Est. Rev.  84.173 Department of Education  PRESCHL19 0.0 1,037.5 2,959.5  PRESCHL19 0.0 1,037.5  PRESCHL19 0.0 1

Grant/Project and Description	CFDA	Grantor	AFIS ID	2019 Received	2020 Est. Rev.	2021 Est. Rev. Footnote(s)
Grand Toject and Description	CIDA	Grantor	AFISID	Received	Est. Rev.	Est. Kev. Foothote(s)
Special Education_Preschool Grants	84.173	Department of Education	PRESCHL19	0.0	1,037.5	2,959.5 3,6
Overall customer satisfaction rating		N/A	N/A	N/A		
This measure is no longer being tracked by the agency						

**Agency:** Department of Education

				2019	2020	2021	
Grant/Project and Description	CFDA	Grantor	AFIS ID	Received	Est. Rev.	Est. Rev.	Footnote(s)
Special Education_Preschool Grants	84.173	Department of Education	PRESCHL20	0.0	0.0	1,437.5	2, 5, 6

To provide grants to States to assist them in providing special education and related services to children with disabilities ages 3 through 5 years, and at a State's discretion, to 2- year- old children with disabilities who will reach age three during the school year.

**Agency:** Department of Education

Grant/Project and Description	CFDA	Grantor	AFIS I	D Recei		2020 Est. Rev.	2021 Est. Rev.	Footnote(s)
Special Education_Preschool Grants	84.173	Department of Education	PRESCH	IL20	0.0	0.0	1,437.5	2, 5, 6
Performance Measures		<u>2019</u>	<u>2020</u>	<u>2021</u>				
Percentage of preschool children in general education who m expectations in literacy development at the end of the school	_	93.6	93	92.8				
Percentage of preschool children in general education who m development at the end of the school year.2019 Obj: Maintain children in general education who met age level expectations	193 percent or bette							
Percentage of preschool children in general education who m expectations in physical development at the end of the school		93.7	95.8	94				
Percentage of preschool children in general education who m development at the end of the school year2019 Obj:Maintain children in general education who met age level expectations	94 percent or better,							
Percentage of preschool children in special education who me expectations in language development at the end of the school	•	91.5	91.5	90				
Percentage of preschool children in special education who medevelopment at the end of the school year.2019 Obj: Maintain children in general education who met age level expectations	n 90 percent or bette							
Percentage of preschool children in general education who m expectations in social and emotional development at the end of		92.7	93.5	93				
Percentage of preschool children in general education who memotional development at the end of the school year.2019 Ob								

**Agency:** Department of Education

AFIS ID	2019 Received	2020 Est. Rev.	2021 Est. Rev.	Footnote(s)
PRESCHL20	0.0	0.0	1,437.5	2, 5, 6
68.1*	70			
79.2*	80			
56.4*	60			
76.25	71			
	76.25	76.25 71	76.25 71	76.25 71

Grant/Project and Description	CFDA	Grantor	AFIS ID	2019 Received	2020 Est. Rev.	2021 Est. Rev.	Footnote(s)
Special Education_Preschool Grants	84.173	Department of Education	PRESCHL20	0.0	0.0	1,437.5	2, 5, 6
Overall customer satisfaction rating		N/A	N/A	N/A			
This measure is no longer being tracked by the agency							
Preschool Development Grants	84.419	Department of Education	PRESCHLDG: 5	18,754.9	6,903.6	0.0	6
To support efforts to build, develop, and expand voluntary, high-q	quality preschoo	l programs.					
Performance Measures		<u>2019</u>	<u>2020</u>	2021			
Percentage of preschool children in special education who met a expectations	ge level	66.9	68.1*	70			
Percentage of preschool children in special education who met a emotional development at the end of the school year.2019 Obj: A children in special education who met age level expectatio							
Percentage of preschool children in special education who met a expectations	ge level	76.9	79.2	80			
Percentage of preschool children in special education who met a development at the end of the school year2019 Obj: Achieve at le preschool children in special education who met age level expec	east 80 percent of						

**Agency:** Department of Education

				2019	2020	2021	
Grant/Project and Description	CFDA	Grantor	AFIS ID	Received	Est. Rev.	Est. Rev.	Footnote(s)
Rural Education	84.358	Department of Education	RURAL16	375.7	0.0	0.0	2, 6, 8

To provide financial assistance to rural districts to carry out activities to help improve the quality of teaching and learning in their schools.

Grant/Project and Description	CFDA	Grantor	AFIS ID	2019 Received	2020 Est. Rev.	2021 Est. Rev.	Footnote(s)
Rural Education	84.358	Department of Education	RURAL1	6 375.7	0.0	0.0	2, 6, 8
Performance Measures		2019	2020	<u>2021</u>			
To ensure compliance with State and Federal statutes and regulat other contractual obligations	ions along with	35	82	98			
Percent of districts in compliance in (Cycle 1) Federal indicator percentage of school districts in Federal indicator compliance.	Saintain the establ	lished target					
To ensure compliance with State and Federal statutes and regulat other contractual obligations	ions along with	87	95	99			
Percent of districts in compliance in (Cycle 2) Federal indicator percentage of school districts in Federal indicator compliance.	Iaintain the establ	lished target					
To ensure compliance with State and Federal statutes and regulat other contractual obligations	ions along with	24	68	97			
Percent of districts in compliance in (Cycle 3) Federal indicator of percentage of school districts in Federal indicator compliance.	faintain the establ	lished target					
To ensure compliance with State and Federal statutes and regulat other contractual obligations	ions along with	100	100	97			
Percent of districts in compliance in (Cycle 5) Federal indicator of percentage of school districts in Federal indicator compliance.	faintain the establ	ished target					

Grant/Project and Description	CFDA	Grantor	AFIS ID	2019 Received	2020 Est. Rev.	2021 Est. Rev.	Footnote(s)
Rural Education	84.358	Department of Education	RURAL16	375.7	0.0	0.0	2, 6, 8
To ensure compliance with State and Federal statutes and regulation other contractual obligations	ions along with	92	95	99			
Percent of districts in compliance in (Cycle 6) Federal indicatorM percentage of school districts in Federal indicator compliance.	Iaintain the establ	ished target					

**Agency:** Department of Education

				2019	2020	2021
Grant/Project and Description	CFDA	Grantor	AFIS ID	Received	Est. Rev.	Est. Rev. Footnote(s)
Rural Education	84.358	Department of Education	RURAL17	184.9	749.2	0.0 2,6

To provide financial assistance to rural districts to carry out activities to help improve the quality of teaching and learning in their schools.

Grant/Project and Description	CFDA	Grantor	AFIS ID	2019 Received	2020 Est. Rev.	2021 Est. Rev.	Footnote(s)
Rural Education	84.358	Department of Education	RURAL1	7 184.9	749.2	0.0	2, 6
Performance Measures		<u>2019</u>	2020	<u>2021</u>			
To ensure compliance with State and Federal statutes and regular other contractual obligations	ations along with	35	82	98			
Percent of districts in compliance in (Cycle 1) Federal indicator percentage of school districts in Federal indicator compliance.	Maintain the establ	ished target					
To ensure compliance with State and Federal statutes and regular other contractual obligations	ntions along with	87	95	99			
Percent of districts in compliance in (Cycle 2) Federal indicator percentage of school districts in Federal indicator compliance.	Maintain the establ	ished target					
To ensure compliance with State and Federal statutes and regular other contractual obligations	ations along with	24	68	97			
Percent of districts in compliance in (Cycle 3) Federal indicator percentage of school districts in Federal indicator compliance.	Maintain the establ	ished target					
To ensure compliance with State and Federal statutes and regular other contractual obligations	ations along with	100	100	97			
Percent of districts in compliance in (Cycle 5) Federal indicator percentage of school districts in Federal indicator compliance.	Maintain the establ	ished target					

Grant/Project and Description	CFDA	Grantor	AFIS ID	2019 Received	2020 Est. Rev.	2021 Est. Rev.	Footnote(s)
Rural Education	84.358	Department of Education	RURAL17	184.9	749.2	0.0	2, 6
To ensure compliance with State and Federal statutes and regulation other contractual obligations	ons along with	92	95	99			
Percent of districts in compliance in (Cycle 6) Federal indicatorMapercentage of school districts in Federal indicator compliance.	aintain the estab	lished target					

**Agency:** Department of Education

				2019	2020	2021
Grant/Project and Description	CFDA	Grantor	AFIS ID	Received	Est. Rev.	Est. Rev. Footnote(s)
Rural Education	84.358	Department of Education	RURAL18	836.8	748.8	78.5 2.6

To provide financial assistance to rural districts to carry out activities to help improve the quality of teaching and learning in their schools.

Grant/Project and Description	CFDA	Grantor	AFIS I	D Received	2020 Est. Rev.	2021 Est. Rev.	Footnote(s)
Rural Education	84.358	Department of Education	RURAL	.18 836.8	748.8	78.5	2, 6
Performance Measures		<u>2019</u>	<u>2020</u>	<u>2021</u>			
To ensure compliance with State and Federal statutes and regulat other contractual obligations	tions along with	35	82	98			
IPercent of districts in compliance in (Cycle 1) Federal indicator: percentage of school districts in Federal indicator compliance.	Maintain the estab	blished target					
To ensure compliance with State and Federal statutes and regulat other contractual obligations	tions along with	87	95	99			
IPercent of districts in compliance in (Cycle 2) Federal indicator: percentage of school districts in Federal indicator compliance.	Maintain the estab	blished target					
To ensure compliance with State and Federal statutes and regulat other contractual obligations	tions along with	24	68	97			
IPercent of districts in compliance in (Cycle 3 Federal indicator.) percentage of school districts in Federal indicator compliance.	Maintain the estab	lished target					
To ensure compliance with State and Federal statutes and regulat other contractual obligations	tions along with	100	100	97			
IPercent of districts in compliance in (Cycle 5) Federal indicator. percentage of school districts in Federal indicator compliance.	Maintain the estab	olished target					

Grant/Project and Description	CFDA	Grantor	AFIS ID	2019 Received	2020 Est. Rev.	2021 Est. Rev.	Footnote(s)
Rural Education	84.358	Department of Education	RURAL18	836.8	748.8	78.5	2, 6
To ensure compliance with State and Federal statutes and regulations other contractual obligations	s along with	92	95	99			
IPercent of districts in compliance in (Cycle 6) Federal indicator.Main percentage of school districts in Federal indicator compliance.	ntain the esta	blished target					

**Agency:** Department of Education

				2019	2020	2021
Grant/Project and Description	CFDA	Grantor	AFIS ID	Received	Est. Rev.	Est. Rev. Footnote(s)
Rural Education	84.358	Department of Education	RURAL19	0.0	384.2	2,525.0 2,3,6

To provide financial assistance to rural districts to carry out activities to help improve the quality of teaching and learning in their schools.

Grant/Project and Description	CFDA	Grantor	AFIS II	2019 Received	2020 Est. Rev.	2021 Est. Rev.	Footnote(s)
Rural Education	84.358	Department of Education	RURAL	19 0.0	384.2	2,525.0	2, 3, 6
Performance Measures		2019	2020	<u>2021</u>			
To ensure compliance with State and Federal statutes and regulation other contractual obligations	ons along with	35	82	98			
Percent of districts in compliance in (Cycle 1) Federal indicator.M percentage of school districts in Federal indicator compliance.	aintain the estab	lished target					
To ensure compliance with State and Federal statutes and regulation other contractual obligations	ons along with	87	95	99			
Percent of districts in compliance in (Cycle 2) Federal indicator.M percentage of school districts in Federal indicator compliance.	aintain the estab	lished target					
To ensure compliance with State and Federal statutes and regulation other contractual obligations	ons along with	24	68	97			
Percent of districts in compliance in (Cycle 3) Federal indicator.M percentage of school districts in Federal indicator compliance.	aintain the estab	lished target					
To ensure compliance with State and Federal statutes and regulation other contractual obligations	ons along with	100	100	97			
Percent of districts in compliance in (Cycle 5) Federal indicator.M percentage of school districts in Federal indicator compliance.	aintain the estab	lished target					

Grant/Project and Description	CFDA	Grantor	AFIS ID	2019 Received	2020 Est. Rev.	2021 Est. Rev.	Footnote(s)
Rural Education	84.358	Department of Education	RURAL19	0.0	384.2	2,525.0	2, 3, 6
To ensure compliance with State and Federal statutes and regular other contractual obligations	tions along with	92	95	99			
Percent of districts in compliance in (Cycle 6) Federal indicator. A percentage of school districts in Federal indicator compliance.	Maintain the estab	lished target					

**Agency:** Department of Education

				2019	2020	2021
Grant/Project and Description	CFDA	Grantor	AFIS ID	Received	Est. Rev.	Est. Rev. Footnote(s)
Rural Education	84.358	Department of Education	RURAL20	0.0	0.0	1,562.0 2,5,6

To provide financial assistance to rural districts to carry out activities to help improve the quality of teaching and learning in their schools.

Grant/Project and Description	CFDA	Grantor	AFIS II	2019 Received	2020 Est. Rev.	2021 Est. Rev.	Footnote(s)
Rural Education	84.358	Department of Education	RURAL	20 0.0	0.0	1,562.0	2, 5, 6
Performance Measures		<u>2019</u>	2020	<u>2021</u>			
To ensure compliance with State and Federal statutes and regulation other contractual obligations	ions along with	35	92	98			
Percent of districts in compliance in (Cycle 1) Federal indicator.M percentage of school districts in Federal indicator compliance.	faintain the estab	lished target					
To ensure compliance with State and Federal statutes and regulation other contractual obligations	ions along with	87	95	99			
Percent of districts in compliance in (Cycle 2) Federal indicator.M percentage of school districts in Federal indicator compliance.	Taintain the estab	lished target					
To ensure compliance with State and Federal statutes and regulation other contractual obligations	ions along with	24	68	97			
Percent of districts in compliance in (Cycle 3) Federal indicator.M percentage of school districts in Federal indicator compliance.	faintain the estab	lished target					
To ensure compliance with State and Federal statutes and regulation other contractual obligations	ions along with	100	100	97			
Percent of districts in compliance in (Cycle 5) Federal indicator. Mercentage of school districts in Federal indicator compliance.	faintain the estab	lished target					

**Agency:** Department of Education

Grant/Project and Description	CFDA	Grantor	AFIS ID	Rece		2020 Est. Rev.	2021 Est. Rev.	Footnote(s)
Rural Education	84.358	Department of Education	RURAL20		0.0	0.0	1,562.0	2, 5, 6
To ensure compliance with State and Federal statutes and regulat other contractual obligations	tions along with	92	95	99				
Percent of districts in compliance in (Cycle 6) Federal indicator. A percentage of school districts in Federal indicator compliance.	Maintain the estab	lished target						
Safe and Drug-Free Schools and Communities_National Programs	84.184	Department of Education	SAFE14		1.2	0.0	0.0	2, 6, 8

To enhance the Nation's efforts to prevent the illegal use of drugs and violence among, and promote safety and discipline for, students at all educational levels; and to support programs to reduce alcohol abuse among secondary school students.

Performance Measures	<u>2019</u>	2020	<u>2021</u>
External customer overall satisfaction rating on School Safety and Prevention	66**		85**
External customer overall satisfaction rating on School Safety.* External Customer Se was not conducted for FY2017.** Estimates reflect percentage of respondents to the s objective for 2018 was changed last year to state "Initiat"	•		

**Agency:** Department of Education

				2019	2020	2021
Grant/Project and Description	CFDA	Grantor	AFIS ID	Received	Est. Rev.	Est. Rev. Footnote(s)
Summer Food Service Program for Children	10.559	Department of Agriculture	SFADM18	65.4	0.0	0.0 6,8

To assist States, through grants-in-aid and other means, to conduct nonprofit food service programs for children. This program operates in partnership with the United States Department of Agriculture (USDA), State agencies, and local organizations to provide free meals to eligible children during the summer months and at other approved times, when school is not in session.

				2019	2020	2021	
Grant/Project and Description	CFDA	Grantor	AFIS ID	Received	Est. Rev.	Est. Rev.	Footnote(s)
Summer Food Service Program for Children	10.559	Department of Agriculture	SFADM18	65.4	0.0	0.0	6, 8
Performance Measures		<u>2019</u>	<u>2020</u>	<u>2021</u>			
Percent of Food Service Management Contracts in program com invoicing SFAs	pliance with	93		94			
Maintain the percentage of Food Service Management Companie 93 to 94.	es (FSMC) correc	tly invoicing schools	at				
Percent of claims reimbursed within 45 days		99.99		99			
Maintain a percentage rating of 99% for external customers rece days.	iving their reimbu	arsements within 45					
Percent of Child and Adult Food Care Program Sponsor reviews deficiencies.	with no serious	95		94			
Maintain 94 percent or better, of Child and Adult Food Care Prodeficiencies	gram Sponsor rev	riews without serious					
Overall external customer rating on Health & Nutrition Services.		4.24		4.32			
Increase external customer satisfaction rating of Health & Nutrit	ion Services from	4.29 to 4.32.					

Agency: Department of Education

				2019	2020	2021
Grant/Project and Description	CFDA	Grantor	AFIS ID	Received	Est. Rev.	Est. Rev. Footnote(s)
Summer Food Service Program for Children	10.559	Department of Agriculture	SFADM19	52.0	53.0	0.0 6

To assist States, through grants-in-aid and other means, to conduct nonprofit food service programs for children. This program operates in partnership with the United States Department of Agriculture (USDA), State agencies, and local organizations to provide free meals to eligible children during the summer months and at other approved times, when school is not in session.

Grant/Project and Description	CFDA	Grantor	AFIS ID	2019 Received	2020 Est. Rev.	2021 Est. Rev.	Footnote(s)
Summer Food Service Program for Children	10.559	Department of Agriculture	SFADM19	52.0	53.0	0.0	6
Performance Measures		<u>2019</u>	2020	<u>2021</u>			
Percent of Food Service Management Contracts in program compinvoicing SFAs	oliance with	93		94			
Maintain the percentage of Food Service Management Companie 93 to 94.	s (FSMC) corre	ctly invoicing schools	at				
Percent of claims reimbursed within 45 days		99.99		99			
Maintain a percentage rating of 99% for external customers recei days	ving their reimb	ursements within 45					
Percent of Child and Adult Food Care Program Sponsor reviews deficiencies	with no serious	95		94			
Maintain 94 percent or better, of Child and Adult Food Care Prog deficiencies	gram Sponsor re	views without serious					
Overall external customer rating on Health & Nutrition Services.		4.24		4.32			
Increase external customer satisfaction rating of Health & Nutriti	on Services from	n 4.29 to 4.32.					
increase external customer sausfaction rating of Health & Nutriti	on services from	11 4.29 to 4.32.					

Agency: Department of Education

				2019	2020	2021
Grant/Project and Description	CFDA	Grantor	AFIS ID	Received	Est. Rev.	Est. Rev. Footnote(s)
Summer Food Service Program for Children	10.559	Department of Agriculture	SFADM20	0.0	55.0	96.0 <sup>3, 6</sup>

To assist States, through grants-in-aid and other means, to conduct nonprofit food service programs for children. This program operates in partnership with the United States Department of Agriculture (USDA), State agencies, and local organizations to provide free meals to eligible children during the summer months and at other approved times, when school is not in session.

				2019	2020	2021	
Grant/Project and Description	CFDA	Grantor	AFIS ID	Received	Est. Rev.	Est. Rev.	Footnote(s)
Summer Food Service Program for Children	10.559	Department of Agriculture	SFADM20	0.0	55.0	96.0	3, 6
Performance Measures		<u>2019</u>	<u>2020</u>	<u>2021</u>			
Percent of Food Service Management Contracts in program cominvoicing SFAs.	pliance with	93		94			
Maintain the percentage of Food Service Management Companie 93 to 94.	es (FSMC) correc	etly invoicing schools	at				
Percent of claims reimbursed within 45 days.		99.99		99			
Maintain a percentage rating of 99% for external customers received days	iving their reimbu	ursements within 45					
Percent of Child and Adult Food Care Program Sponsor reviews deficiencies	with no serious	95		94			
Maintain 94 percent or better, of Child and Adult Food Care Prodeficiencies.	gram Sponsor rev	views without serious					
Overall external customer rating on Health & Nutrition Services.		4.24		4.32			
Increase external customer satisfaction rating of Health & Nutriti	ion Services from	1 4.29 to 4.32.					

Agency: Department of Education

				2019	2020	2021
Grant/Project and Description	CFDA	Grantor	AFIS ID	Received	Est. Rev.	Est. Rev. Footnote(s)
Summer Food Service Program for Children	10.559	Department of Agriculture	SFMEAL13	(4.7)	0.0	0.0 2, 6, 8

To assist States, through grants-in-aid and other means, to conduct nonprofit food service programs for children. This program operates in partnership with the United States Department of Agriculture (USDA), State agencies, and local organizations to provide free meals to eligible children during the summer months and at other approved times, when school is not in session.

				2019	2020	2021	
Grant/Project and Description	CFDA	Grantor	AFIS ID	Received	Est. Rev.	Est. Rev.	Footnote(s)
Summer Food Service Program for Children	10.559	Department of Agriculture	SFMEAL13	(4.7)	0.0	0.0	2, 6, 8
Performance Measures		2019	2020	2021			
Percent of Food Service Management Contracts in program con invoicing SFAs.	mpliance with	93		94			
Maintain the percentage of Food Service Management Company 93 to 94.	ies (FSMC) correc	tly invoicing schools	at				
Percent of claims reimbursed within 45 days.		99.99		99			
Maintain a percentage rating of 99% for external customers recordays.	eiving their reimbu	rrsements within 45					
Percent of Child and Adult Food Care Program Sponsor review deficiencies.	s with no serious	95		94			
Maintain 94 percent or better, of Child and Adult Food Care Prodeficiencies.	ogram Sponsor rev	riews without serious					
Overall external customer rating on Health & Nutrition Services	s.	4.24		4.32			
Increase external customer satisfaction rating of Health & Nutri	tion Services from	4.29 to 4.32.					

**Agency:** Department of Education

				2019	2020	2021
Grant/Project and Description	CFDA	Grantor	AFIS ID	Received	Est. Rev.	Est. Rev. Footnote(s)
Summer Food Service Program for Children	10.559	Department of Agriculture	SFMEAL14	(4.5)	0.0	0.0 2, 6, 8

To assist States, through grants-in-aid and other means, to conduct nonprofit food service programs for children. This program operates in partnership with the United States Department of Agriculture (USDA), State agencies, and local organizations to provide free meals to eligible children during the summer months and at other approved times, when school is not in session.

				2019	2020	2021	
Grant/Project and Description	CFDA	Grantor	AFIS ID	Received	Est. Rev.	Est. Rev.	Footnote(s)
Summer Food Service Program for Children	10.559	Department of Agriculture	SFMEAL14	(4.5)	0.0	0.0	2, 6, 8
Performance Measures		<u>2019</u>	<u>2020</u>	<u>2021</u>			
Percent of Food Service Management Contracts in program cominvoicing SFAs.	pliance with	93		94			
Maintain the percentage of Food Service Management Companie 93 to 94	es (FSMC) correc	etly invoicing schools	at				
Percent of claims reimbursed within 45 days.		99.99		99			
Maintain a percentage rating of 99% for external customers recedays.	iving their reimb	ursements within 45					
Percent of Child and Adult Food Care Program Sponsor reviews deficiencies.	with no serious	95		94			
Maintain 94 percent or better, of Child and Adult Food Care Prodeficiencies.	gram Sponsor rev	views without serious					
Overall external customer rating on Health & Nutrition Services		4.24		4.32			
Increase external customer satisfaction rating of Health & Nutrit	ion Services from	1 4.29 to 4.32.					

**Agency:** Department of Education

				2019	2020	2021
Grant/Project and Description	CFDA	Grantor	AFIS ID	Received	Est. Rev.	Est. Rev. Footnote(s)
Summer Food Service Program for Children	10.559	Department of Agriculture	SFMEAL15	(7.0)	0.0	0.0 2, 6, 8

To assist States, through grants-in-aid and other means, to conduct nonprofit food service programs for children. This program operates in partnership with the United States Department of Agriculture (USDA), State agencies, and local organizations to provide free meals to eligible children during the summer months and at other approved times, when school is not in session.

				2019	2020	2021	
Grant/Project and Description	CFDA	Grantor	AFIS ID	Received	Est. Rev.	Est. Rev.	Footnote(s)
Summer Food Service Program for Children	10.559	Department of Agriculture	SFMEAL15	(7.0)	0.0	0.0	2, 6, 8
Performance Measures		<u>2019</u>	2020	2021			
Percent of Food Service Management Contracts in program cominvoicing SFAs.	pliance with	93		94			
Maintain the percentage of Food Service Management Companie 93 to 94.	es (FSMC) correc	ctly invoicing schools	at				
Percent of claims reimbursed within 45 days.		99.99		99			
Maintain a percentage rating of 99% for external customers recedays.	iving their reimb	ursements within 45					
Percent of Child and Adult Food Care Program Sponsor reviews deficiencies.	with no serious	95		94			
Maintain 94 percent or better, of Child and Adult Food Care Prodeficiencies.	gram Sponsor rev	views without serious					
Overall external customer rating on Health & Nutrition Services		4.24		4.32			
Increase external customer satisfaction rating of Health & Nutrit	ion Services from	1 4.29 to 4.32.					

**Agency:** Department of Education

				2019	2020	2021
Grant/Project and Description	CFDA	Grantor	AFIS ID	Received	Est. Rev.	Est. Rev. Footnote(s)
Summer Food Service Program for Children	10.559	Department of Agriculture	SFMEAL16	(7.0)	0.0	0.0 2, 6, 8

To assist States, through grants-in-aid and other means, to conduct nonprofit food service programs for children. This program operates in partnership with the United States Department of Agriculture (USDA), State agencies, and local organizations to provide free meals to eligible children during the summer months and at other approved times, when school is not in session.

				2019	2020	2021	
Grant/Project and Description	CFDA	Grantor	AFIS ID	Received	Est. Rev.	Est. Rev.	Footnote(s)
Summer Food Service Program for Children	10.559	Department of Agriculture	SFMEAL16	(7.0)	0.0	0.0	2, 6, 8
Performance Measures		<u>2019</u>	2020	<u>2021</u>			
Percent of Food Service Management Contracts in program cominvoicing SFAs.	pliance with	93		94			
Maintain the percentage of Food Service Management Companie 93 to 94.	es (FSMC) correc	etly invoicing schools	at				
Percent of claims reimbursed within 45 days.		99.99		99			
Maintain a percentage rating of 99% for external customers recedays.	iving their reimbu	ursements within 45					
Percent of Child and Adult Food Care Program Sponsor reviews deficiencies	with no serious	95		94			
Maintain 94 percent or better, of Child and Adult Food Care Prodeficiencies.	gram Sponsor rev	views without serious					
Overall external customer rating on Health & Nutrition Services.		4.24		4.32			
Increase external customer satisfaction rating of Health & Nutrit	ion Services from	1 4.29 to 4.32.					

**Agency:** Department of Education

				2019	2020	2021
Grant/Project and Description	CFDA	Grantor	AFIS ID	Received	Est. Rev.	Est. Rev. Footnote(s)
Summer Food Service Program for Children	10.559	Department of Agriculture	SFMEAL17	(1.4)	0.0	0.0 2, 6, 8

To assist States, through grants-in-aid and other means, to conduct nonprofit food service programs for children. This program operates in partnership with the United States Department of Agriculture (USDA), State agencies, and local organizations to provide free meals to eligible children during the summer months and at other approved times, when school is not in session.

				2019	2020	2021	
Grant/Project and Description	CFDA	Grantor	AFIS ID	Received	Est. Rev.	Est. Rev.	Footnote(s)
Summer Food Service Program for Children	10.559	Department of Agriculture	SFMEAL17	(1.4)	0.0	0.0	2, 6, 8
Performance Measures		<u>2019</u>	<u>2020</u>	<u>2021</u>			
Percent of Food Service Management Contracts in program cominvoicing SFAs.	pliance with	93		94			
Maintain the percentage of Food Service Management Companie 93 to 94.	es (FSMC) correc	etly invoicing schools	at				
Percent of claims reimbursed within 45 days		99.99		99			
Maintain a percentage rating of 99% for external customers recedays.	iving their reimb	ursements within 45					
Percent of Child and Adult Food Care Program Sponsor reviews deficiencies	with no serious	95		94			
Maintain 94 percent or better, of Child and Adult Food Care Prodeficiencies.	gram Sponsor rev	views without serious					
Overall external customer rating on Health & Nutrition Services.		4.24		4.32			
Increase external customer satisfaction rating of Health & Nutrit	ion Services from	1 4.29 to 4.32.					

**Agency:** Department of Education

				2019	2020	2021
Grant/Project and Description	CFDA	Grantor	AFIS ID	Received	Est. Rev.	Est. Rev. Footnote(s)
Summer Food Service Program for Children	10.559	Department of Agriculture	SFMEAL18	2,973.5	0.0	0.0 2, 6, 8

To assist States, through grants-in-aid and other means, to conduct nonprofit food service programs for children. This program operates in partnership with the United States Department of Agriculture (USDA), State agencies, and local organizations to provide free meals to eligible children during the summer months and at other approved times, when school is not in session.

				2019	2020	2021	
Grant/Project and Description	CFDA	Grantor	AFIS ID	Received	Est. Rev.	Est. Rev.	Footnote(s)
Summer Food Service Program for Children	10.559	Department of Agriculture	SFMEAL18	2,973.5	0.0	0.0	2, 6, 8
Performance Measures		<u>2019</u>	<u>2020</u> <u>2</u>	2021			
Percent of Food Service Management Contracts in program cominvoicing SFAs.	pliance with	93		94			
Maintain the percentage of Food Service Management Companie 93 to 94.	es (FSMC) correc	tly invoicing schools	at				
Percent of claims reimbursed within 45 days		99.99		99			
Maintain a percentage rating of 99% for external customers rece days.	iving their reimbu	arsements within 45					
Percent of Child and Adult Food Care Program Sponsor reviews deficiencies	with no serious	95		94			
Maintain 94 percent or better, of Child and Adult Food Care Prodeficiencies.	gram Sponsor rev	riews without serious					
Overall external customer rating on Health & Nutrition Services		4.24		4.32			
Increase external customer satisfaction rating of Health & Nutrit	ion Services from	4.29 to 4.32.					

Agency: Department of Education

				2019	2020	2021
Grant/Project and Description	CFDA	Grantor	AFIS ID	Received	Est. Rev.	Est. Rev. Footnote(s)
Summer Food Service Program for Children	10.559	Department of Agriculture	SFMEAL19	25.2	3,230.7	0.0 2,6

To assist States, through grants-in-aid and other means, to conduct nonprofit food service programs for children. This program operates in partnership with the United States Department of Agriculture (USDA), State agencies, and local organizations to provide free meals to eligible children during the summer months and at other approved times, when school is not in session.

				2019	2020	2021	
Grant/Project and Description	CFDA	Grantor	AFIS ID	Received	Est. Rev.	Est. Rev.	Footnote(s)
Summer Food Service Program for Children	10.559	Department of Agriculture	SFMEAL19	25.2	3,230.7	0.0	2, 6
Performance Measures		<u>2019</u>	2020	2021			
Percent of Food Service Management Contracts in program cominvoicing SFAs	pliance with	93		94			
Maintain the percentage of Food Service Management Companie 93 to 94.	es (FSMC) correc	ctly invoicing schools	at				
Percent of claims reimbursed within 45 days		99.99		99			
Maintain a percentage rating of 99% for external customers recedays.	iving their reimbu	ursements within 45					
Percent of Child and Adult Food Care Program Sponsor reviews deficiencies	with no serious	95		94			
Maintain 94 percent or better, of Child and Adult Food Care Prodeficiencies.	gram Sponsor rev	views without serious					
To increase customer satisfaction with Health & Nutrition service	ees	4.24		4.32			
Increase external customer satisfaction rating of Health & Nutrit	ion Services from	1 4.29 to 4.32.					

Agency: Department of Education

				2019	2020	2021
Grant/Project and Description	CFDA	Grantor	AFIS ID	Received	Est. Rev.	Est. Rev. Footnote(s)
Summer Food Service Program for Children	10.559	Department of Agriculture	SFMEAL20	0.0	0.0	3,500.0 2,5,6

To assist States, through grants-in-aid and other means, to conduct nonprofit food service programs for children. This program operates in partnership with the United States Department of Agriculture (USDA), State agencies, and local organizations to provide free meals to eligible children during the summer months and at other approved times, when school is not in session.

	CFDA	Grantor	AFIS ID	2019	2020 Est. Rev.	2021 Est. Rev.	Footnote(s)
Grant/Project and Description				Received			
Summer Food Service Program for Children	10.559	Department of Agriculture	SFMEAL20	0.0	0.0	3,500.0	2, 5, 6
Performance Measures		<u>2019</u>	2020	<u>2021</u>			
Percent of Food Service Management Contracts in program compliance with invoicing SFAs.		93		94			
Maintain the percentage of Food Service Management Companie 93 to 94.	es (FSMC) correc	etly invoicing schools	at				
Percent of claims reimbursed within 45 days.		99.99		99			
Maintain a percentage rating of 99% for external customers recedays.	iving their reimbu	ursements within 45					
Percent of Child and Adult Food Care Program Sponsor reviews with no serious deficiencies.		95		94			
Maintain 94 percent or better, of Child and Adult Food Care Program Sponsor reviews without serious deficiencies.							
Overall external customer rating on Health & Nutrition Services		4.24		4.32			
Increase external customer satisfaction rating of Health & Nutrit	ion Services from	1 4.29 to 4.32.					

Agency: Department of Education

				2019	2020	2021
Grant/Project and Description	CFDA	Grantor	AFIS ID	Received	Est. Rev.	Est. Rev. Footnote(s)
Summer Food Service Program for Children	10.559	Department of Agriculture	SFSPON13	(0.5)	0.0	0.0 2, 6, 8

To assist States, through grants-in-aid and other means, to conduct nonprofit food service programs for children. This program operates in partnership with the United States Department of Agriculture (USDA), State agencies, and local organizations to provide free meals to eligible children during the summer months and at other approved times, when school is not in session.

				2019		2020	2021	
Grant/Project and Description	CFDA	Grantor	AFIS ID	Receive	ed	Est. Rev.	Est. Rev.	Footnote(s)
Summer Food Service Program for Children	10.559	Department of Agriculture	SFSPON13	(	(0.5)	0.0	0.0	2, 6, 8
Performance Measures		<u>2019</u>	<u>2020</u>	<u>2021</u>				
Percent of Food Service Management Contracts in program compinvoicing SFAs.	oliance with	93		94				
Maintain the percentage of Food Service Management Companie 93 to 94.	s (FSMC) correc	tly invoicing schools a	at					
Percent of claims reimbursed within 45 days.		99.99		99				
Maintain a percentage rating of 99% for external customers receidays.	ving their reimbu	rrsements within 45						
Percent of Child and Adult Food Care Program Sponsor reviews deficiencies.	with no serious	95		94				
Maintain 94 percent or better, of Child and Adult Food Care Prog deficiencies	gram Sponsor rev	riews without serious						
Overall external customer rating on Health & Nutrition Services.		4.24		4.32				
Increase external customer satisfaction rating of Health & Nutrition	on Services from	4.29 to 4.32.						

**Agency:** Department of Education

				2019	2020	2021
Grant/Project and Description	CFDA	Grantor	AFIS ID	Received	Est. Rev.	Est. Rev. Footnote(s)
Summer Food Service Program for Children	10.559	Department of Agriculture	SFSPON14	(0.5)	0.0	0.0 2, 6, 8

To assist States, through grants-in-aid and other means, to conduct nonprofit food service programs for children. This program operates in partnership with the United States Department of Agriculture (USDA), State agencies, and local organizations to provide free meals to eligible children during the summer months and at other approved times, when school is not in session.

			2019	2020	2021		
Grant/Project and Description	CFDA	Grantor	AFIS ID	Received	Est. Rev.	Est. Rev.	Footnote(s)
Summer Food Service Program for Children	10.559	Department of Agriculture	SFSPON14	(0.5)	0.0	0.0	2, 6, 8
Performance Measures		<u>2019</u>	<u>2020</u>	<u>2021</u>			
Percent of Food Service Management Contracts in program cominvoicing SFAs.	pliance with	93		94			
Maintain the percentage of Food Service Management Companie 93 to 94.	es (FSMC) correc	tly invoicing schools	at				
Percent of claims reimbursed within 45 days.		99.99		99			
Maintain a percentage rating of 99% for external customers received days	iving their reimbu	rrsements within 45					
Percent of Child and Adult Food Care Program Sponsor reviews deficiencies.	with no serious	95		94			
Maintain 94 percent or better, of Child and Adult Food Care Prodeficiencies.	gram Sponsor rev	riews without serious					
Overall external customer rating on Health & Nutrition Services.		4.24		4.32			
Increase external customer satisfaction rating of Health & Nutriti	ion Services from	4.29 to 4.32.					

Agency: Department of Education

				2019	2020	2021
Grant/Project and Description	CFDA	Grantor	AFIS ID	Received	Est. Rev.	Est. Rev. Footnote(s)
Summer Food Service Program for Children	10.559	Department of Agriculture	SFSPON15	(0.7)	0.0	0.0 2, 6, 8

To assist States, through grants-in-aid and other means, to conduct nonprofit food service programs for children. This program operates in partnership with the United States Department of Agriculture (USDA), State agencies, and local organizations to provide free meals to eligible children during the summer months and at other approved times, when school is not in session.

	G777 .	~ .	. ===	201		2020	2021	<b>-</b>
Grant/Project and Description	CFDA	Grantor	AFIS ID	Recei	ved	Est. Rev.	Est. Rev.	Footnote(s)
Summer Food Service Program for Children	10.559	Department of Agriculture	SFSPON15	5	(0.7)	0.0	0.0	2, 6, 8
Performance Measures		<u>2019</u>	2020	<u>2021</u>				
Percent of Food Service Management Contracts in program compinvoicing SFAs.	oliance with	93		94				
Maintain the percentage of Food Service Management Companie 93 to 94.	s (FSMC) correc	etly invoicing schools	at					
Percent of claims reimbursed within 45 days		99.99		99				
Maintain a percentage rating of 99% for external customers received days.	ving their reimb	ursements within 45						
Percent of Child and Adult Food Care Program Sponsor reviews deficiencies.	with no serious	95		94				
Maintain 94 percent or better, of Child and Adult Food Care Prog deficiencies.	gram Sponsor rev	views without serious						
Overall external customer rating on Health & Nutrition Services.		4.24		4.32				
Increase external customer satisfaction rating of Health & Nutrition	on Services from	1 4.29 to 4.32.						

Agency: Department of Education

				2019	2020	2021
Grant/Project and Description	CFDA	Grantor	AFIS ID	Received	Est. Rev.	Est. Rev. Footnote(s)
Summer Food Service Program for Children	10.559	Department of Agriculture	SFSPON16	(0.7)	0.0	0.0 2, 6, 8

To assist States, through grants-in-aid and other means, to conduct nonprofit food service programs for children. This program operates in partnership with the United States Department of Agriculture (USDA), State agencies, and local organizations to provide free meals to eligible children during the summer months and at other approved times, when school is not in session.

				2019	2020	2021	
Grant/Project and Description	CFDA	Grantor	AFIS ID	Received	Est. Rev.	Est. Rev.	Footnote(s)
Summer Food Service Program for Children	10.559	Department of Agriculture	SFSPON16	(0.7)	0.0	0.0	2, 6, 8
Performance Measures		<u>2019</u>	<u>2020</u>	<u>2021</u>			
Percent of Food Service Management Contracts in program cominvoicing SFAs.	pliance with	93		94			
Maintain the percentage of Food Service Management Companie 93 to 94.	es (FSMC) correc	etly invoicing schools	at				
Percent of claims reimbursed within 45 days.		99.99		99			
Maintain a percentage rating of 99% for external customers recedays	iving their reimbu	ursements within 45					
Percent of Child and Adult Food Care Program Sponsor reviews deficiencies.	with no serious	95		94			
Maintain 94 percent or better, of Child and Adult Food Care Prodeficiencies.	gram Sponsor rev	views without serious					
Overall external customer rating on Health & Nutrition Services.		4.24		4.32			
Increase external customer satisfaction rating of Health & Nutrit	ion Services from	1 4.29 to 4.32.					

Agency: Department of Education

				2019	2020	2021
Grant/Project and Description	CFDA	Grantor	AFIS ID	Received	Est. Rev.	Est. Rev. Footnote(s)
Summer Food Service Program for Children	10.559	Department of Agriculture	SFSPON17	(0.1)	0.0	0.0 2, 6, 8

To assist States, through grants-in-aid and other means, to conduct nonprofit food service programs for children. This program operates in partnership with the United States Department of Agriculture (USDA), State agencies, and local organizations to provide free meals to eligible children during the summer months and at other approved times, when school is not in session.

				2019	2020	2021	
Grant/Project and Description	CFDA	Grantor	AFIS ID	Received	Est. Rev.	Est. Rev.	Footnote(s)
Summer Food Service Program for Children	10.559	Department of Agriculture	SFSPON17	(0.1)	0.0	0.0	2, 6, 8
Performance Measures		<u>2019</u>	<u>2020</u>	<u>2021</u>			
Percent of Food Service Management Contracts in program com invoicing SFAs	pliance with	93		94			
Maintain the percentage of Food Service Management Companie 93 to 94.	es (FSMC) correc	ctly invoicing schools	at				
Percent of claims reimbursed within 45 days		99.99		99			
Maintain a percentage rating of 99% for external customers rece days.	iving their reimb	ursements within 45					
Percent of Child and Adult Food Care Program Sponsor reviews deficiencies	with no serious	95		94			
Maintain 94 percent or better, of Child and Adult Food Care Prodeficiencies.	gram Sponsor rev	views without serious					
To increase customer satisfaction with Health & Nutrition service	es	4.24		4.32			
Increase external customer satisfaction rating of Health & Nutrit	ion Services from	n 4.29 to 4.32					

**Agency:** Department of Education

				2019	2020	2021
Grant/Project and Description	CFDA	Grantor	AFIS ID	Received	Est. Rev.	Est. Rev. Footnote(s)
Summer Food Service Program for Children	10.559	Department of Agriculture	SFSPON18	300.7	0.0	0.0 2, 6, 8

To assist States, through grants-in-aid and other means, to conduct nonprofit food service programs for children. This program operates in partnership with the United States Department of Agriculture (USDA), State agencies, and local organizations to provide free meals to eligible children during the summer months and at other approved times, when school is not in session.

				2019	2020	2021	
Grant/Project and Description	CFDA	Grantor	AFIS ID	Received	Est. Rev.	Est. Rev.	Footnote(s)
Summer Food Service Program for Children	10.559	Department of Agriculture	SFSPON18	300.7	0.0	0.0	2, 6, 8
Performance Measures		<u>2019</u>	2020	<u>2021</u>			
Percent of Food Service Management Contracts in program cominvoicing SFAs.	pliance with	93		94			
Maintain the percentage of Food Service Management Companie 93 to 94.	es (FSMC) correc	ctly invoicing schools	at				
Percent of claims reimbursed within 45 days		99.99		99			
Maintain a percentage rating of 99% for external customers recedays.	iving their reimb	ursements within 45					
Percent of Child and Adult Food Care Program Sponsor reviews deficiencies	with no serious	95		94			
Maintain 94 percent or better, of Child and Adult Food Care Prodeficiencies	gram Sponsor rev	views without serious					
Overall external customer rating on Health & Nutrition Services		4.24		4.32			
Increase external customer satisfaction rating of Health & Nutrit	ion Services from	n 4.29 to 4.32.					

Agency: Department of Education

				2019	2020	2021
Grant/Project and Description	CFDA	Grantor	AFIS ID	Received	Est. Rev.	Est. Rev. Footnote(s)
Summer Food Service Program for Children	10.559	Department of Agriculture	SFSPON19	3.5	316.8	0.0 2,6

To assist States, through grants-in-aid and other means, to conduct nonprofit food service programs for children. This program operates in partnership with the United States Department of Agriculture (USDA), State agencies, and local organizations to provide free meals to eligible children during the summer months and at other approved times, when school is not in session.

				2019	2020	2021	
Grant/Project and Description	CFDA	Grantor	AFIS ID	Received	Est. Rev.	Est. Rev.	Footnote(s)
Summer Food Service Program for Children	10.559	Department of Agriculture	SFSPON19	3.5	316.8	0.0	2, 6
Performance Measures		<u>2019</u>	<u>2020</u>	2021			
Percent of Food Service Management Contracts in program cominvoicing SFAs	pliance with	93		94			
Maintain the percentage of Food Service Management Companie 93 to 94.	es (FSMC) correc	etly invoicing schools	at				
Percent of claims reimbursed within 45 days		99.99		99			
Maintain a percentage rating of 99% for external customers recedays.	iving their reimbu	ursements within 45					
Percent of Child and Adult Food Care Program Sponsor reviews deficiencies	with no serious	95		94			
Maintain 94 percent or better, of Child and Adult Food Care Prodeficiencies	gram Sponsor rev	views without serious					
To increase customer satisfaction with Health & Nutrition service	ees	4.24		4.32			
Increase external customer satisfaction rating of Health & Nutrit	ion Services from	1 4.29 to 4.32.					

Agency: Department of Education

				2019	2020	2021
Grant/Project and Description	CFDA	Grantor	AFIS ID	Received	Est. Rev.	Est. Rev. Footnote(s)
Summer Food Service Program for Children	10.559	Department of Agriculture	SFSPON20	0.0	0.0	350.0 2,5,6

To assist States, through grants-in-aid and other means, to conduct nonprofit food service programs for children. This program operates in partnership with the United States Department of Agriculture (USDA), State agencies, and local organizations to provide free meals to eligible children during the summer months and at other approved times, when school is not in session.

				2019	2020	2021	
Grant/Project and Description	CFDA	Grantor	AFIS ID	Received	Est. Rev.	Est. Rev.	Footnote(s)
Summer Food Service Program for Children	10.559	Department of Agriculture	SFSPON20	0.0	0.0	350.0	2, 5, 6
Performance Measures		<u>2019</u>	<u>2020</u>	<u>2021</u>			
Percent of Food Service Management Contracts in program cominvoicing SFAs.	pliance with	93		94			
Maintain the percentage of Food Service Management Companie 93 to 94	es (FSMC) correc	tly invoicing schools	at				
Percent of claims reimbursed within 45 days.		99.99		99			
Maintain a percentage rating of 99% for external customers received days.	iving their reimbu	rrsements within 45					
Percent of Child and Adult Food Care Program Sponsor reviews deficiencies	with no serious	95		94			
Maintain 94 percent or better, of Child and Adult Food Care Prodeficiencies.	gram Sponsor rev	riews without serious					
Overall external customer rating on Health & Nutrition Services.		4.24		4.32			
Increase external customer satisfaction rating of Health & Nutriti	ion Services from	4.29 to 4.32.					

**Agency:** Department of Education

				2019	2020	2021
Grant/Project and Description	CFDA	Grantor	AFIS ID	Received	Est. Rev.	Est. Rev. Footnote(s)
School Improvement Grants	84.377	Department of Education	SIG14	(2,891.3)	4,798.0	0.0 2, 6

To support competitive subgrants to local educational agencies (LEAs) that demonstrate the greatest need for the funds and the strongest commitment to use the funds to provide adequate resources to raise substantially the achievement of students in their lowest-performing schools. In general, State educational agencies (SEAs) must give priority to LEAs with Title I-eligible schools ranked in the bottom five percent of such schools, based on student achievement and lack of progress in improving student achievement, as well as secondary schools with a graduation rate below 60 percent over a number of years. LEAs seeking funding to serve such schools must implement one of four school intervention models: turnaround model, restart model, school closure, or transformation model.

Porformance Massures	2019	2020	2021
Performance Measures	2019	2020	2021

Percentage of scheduled monitoring visits to SIG/Priority schools completed on time

Annual external customer overall satisfaction rating for Support and Innovation

**Agency:** Department of Education

				2019	2020	2021
Grant/Project and Description	CFDA	Grantor	AFIS ID	Received	Est. Rev.	Est. Rev. Footnote(s)
School Improvement Grants	84.377	Department of Education	SIG15	(1,773.9)	6,692.7	0.0 2,6

To support competitive subgrants to local educational agencies (LEAs) that demonstrate the greatest need for the funds and the strongest commitment to use the funds to provide adequate resources to raise substantially the achievement of students in their lowest-performing schools. In general, State educational agencies (SEAs) must give priority to LEAs with Title I-eligible schools ranked in the bottom five percent of such schools, based on student achievement and lack of progress in improving student achievement, as well as secondary schools with a graduation rate below 60 percent over a number of years. LEAs seeking funding to serve such schools must implement one of four school intervention models: turnaround model, restart model, school closure, or transformation model.

Performance Measures	<u>2019</u>	<u>2020</u>	<u>2021</u>
----------------------	-------------	-------------	-------------

Annual external customer overall satisfaction rating for Support and Innovation

Percentage of scheduled monitoring visits to SIG/Priority schools completed on time.

Agency: Department of Education

				2019	2020	2021
Grant/Project and Description	CFDA	Grantor	AFIS ID	Received	Est. Rev.	Est. Rev. Footnote(s)
School Improvement Grants	84.377	Department of Education	SIG16	401.8	5,313.8	4,000.0 6

To support competitive subgrants to local educational agencies (LEAs) that demonstrate the greatest need for the funds and the strongest commitment to use the funds to provide adequate resources to raise substantially the achievement of students in their lowest-performing schools. In general, State educational agencies (SEAs) must give priority to LEAs with Title I-eligible schools ranked in the bottom five percent of such schools, based on student achievement and lack of progress in improving student achievement, as well as secondary schools with a graduation rate below 60 percent over a number of years. LEAs seeking funding to serve such schools must implement one of four school intervention models: turnaround model, restart model, school closure, or transformation model.

Performance Measures	2019	2020	2021
Percentage of scheduled monitoring visits to SIG/Priority schools completed on time			
Annual external customer overall satisfaction rating for Support and Innovation	97		90

Agency: Department of Education

				2019	2020	2021
Grant/Project and Description	CFDA	Grantor	AFIS ID	Received	Est. Rev.	Est. Rev. Footnote(s)
Special Education - State Personnel Development	84.323	Department of Education	SPDG15	770.5	960.3	1,086.7 2,6

To assist State educational agencies in reforming and improving their systems for personnel preparation and professional development in early intervention, educational and transition services, to improve results for children with disabilities. As used in this program, personnel means special education teachers, regular education teachers, principals, administrators, related services personnel, paraprofessionals, and early intervention personnel serving infants, toddlers, preschoolers, or children with disabilities, except where a particular category of personnel, such as related services personnel, is identified.

Performance Measures	<u>2019</u>	<u>2020</u>	<u>2021</u>
To ensure that all students with disabilities have access to an excellent education	69.98	52.8	80
Percent of students with IEPs graduating from high school with a regular diplomaIncreas of youth with individualized education programs (IEPs) graduating from high school in S with a regular diploma from 52.8% to 80%.			
To ensure that all students with disabilities have access to an excellent education	7.8	7.9	12.99
Percent of children with IEPs scoring at or above proficient in math as measured by the standardized assessmentNo longer tracking this measure. It is not aligned with the State Plan/Annual Performance Report Indicators			
To ensure that all students with disabilities have access to an excellent education.	n/a	n/a	n/a
To improve customer satisfaction	n/a	n/a	n/a
External customer overall satisfaction rating for Exceptional Student Services. This performeasure is no longer tracked by the agency.*	ormance		

**Agency:** Department of Education

				2019	2020	2021
Grant/Project and Description	CFDA	Grantor	AFIS ID	Received	Est. Rev.	Est. Rev. Footnote(s)
Child and Adult Care Food Program	10.558	Department of Agriculture	SPNSR16/SPN SRA	(5.0)	0.0	0.0 2, 6, 8

To assist States, through grants-in-aid and other means, to initiate and maintain nonprofit food service programs for children and elderly or impaired adults enrolled in nonresidential day care facilities, children attending afterschool care programs in low-income areas, and children residing in emergency shelters. This program provides aid to child and adult care institutions and day care homes for the provision of nutritious foods that contribute to the wellness, healthy growth, and development of young children, and the health and wellness of older adults and chronically impaired disabled persons.

Performance Measures	<u>2019</u>	<u>2020</u>	<u>2021</u>
Percent of Food Service Management Contracts in program compliance with invoicing SFAs.	93		94
Maintain the percentage of Food Service Management Companies (FSMC) correctly 93 to 94.	invoicing schools	s at	
Percent of claims reimbursed within 45 days	99.99		99
Maintain a percentage rating of 99% for external customers receiving their reimburse days.	ements within 45		
Percent of Child and Adult Food Care Program Sponsor reviews with no serious deficiencies.	95		94
Maintain 94 percent or better, of Child and Adult Food Care Program Sponsor review deficiencies.	ws without serious	5	
Overall external customer rating on Health & Nutrition Services.	4.24		4.32
Increase external customer satisfaction rating of Health & Nutrition Services from 4.	29 to 4.32.		

Federal Operating Budget Detail Page 417

Agency: Department of Education

				2019	2020	2021
Grant/Project and Description	CFDA	Grantor	AFIS ID	Received	Est. Rev.	Est. Rev. Footnote(s)
Child and Adult Care Food Program	10.558	Department of Agriculture	SPNSR17/SPN SRA	0.0	0.0	0.0 2,6

To assist States, through grants-in-aid and other means, to initiate and maintain nonprofit food service programs for children and elderly or impaired adults enrolled in nonresidential day care facilities, children attending afterschool care programs in low-income areas, and children residing in emergency shelters. This program provides aid to child and adult care institutions and day care homes for the provision of nutritious foods that contribute to the wellness, healthy growth, and development of young children, and the health and wellness of older adults and chronically impaired disabled persons.

Performance Measures	<u>2019</u>	<u>2020</u>	<u>2021</u>
Percent of Food Service Management Contracts in program compliance with invoicing SFAs.	93		94
Maintain the percentage of Food Service Management Companies (FSMC) correctly 93 to 94.	invoicing schools	at	
Percent of claims reimbursed within 45 days.	99.99		99
Maintain a percentage rating of 99% for external customers receiving their reimburse days.	ements within 45		
Percent of Child and Adult Food Care Program Sponsor reviews with no serious deficiencies.	95		94
Maintain 94 percent or better, of Child and Adult Food Care Program Sponsor review deficiencies.	ws without serious	<b>i</b>	
Overall external customer rating on Health & Nutrition Services	4.24		4.32
Increase external customer satisfaction rating of Health & Nutrition Services from 4.2	29 to 4.32.		

Federal Operating Budget Detail
Page 418

Agency: Department of Education

				2019	2020	2021
Grant/Project and Description	CFDA	Grantor	AFIS ID	Received	Est. Rev.	Est. Rev. Footnote(s)
Child and Adult Care Food Program	10.558	Department of Agriculture	SPNSR18/SPN SRA	574.9	0.0	0.0 2, 6, 8

To assist States, through grants-in-aid and other means, to initiate and maintain nonprofit food service programs for children and elderly or impaired adults enrolled in nonresidential day care facilities, children attending afterschool care programs in low-income areas, and children residing in emergency shelters. This program provides aid to child and adult care institutions and day care homes for the provision of nutritious foods that contribute to the wellness, healthy growth, and development of young children, and the health and wellness of older adults and chronically impaired disabled persons.

Performance Measures	<u>2019</u>	<u>2020</u>	<u>2021</u>
Percent of Food Service Management Contracts in program compliance with invoicing SFAs.	93		94
Maintain the percentage of Food Service Management Companies (FSMC) correctly 93 to 94.	invoicing schools	at	
Percent of claims reimbursed within 45 days.	99.99		99
Maintain a percentage rating of 99% for external customers receiving their reimburse days.	ements within 45		
Percent of Child and Adult Food Care Program Sponsor reviews with no serious deficiencies.	95		94
Maintain 94 percent or better, of Child and Adult Food Care Program Sponsor review deficiencies.	ws without serious	<b>i</b>	
Overall external customer rating on Health & Nutrition Services.	4.24		4.32
Increase external customer satisfaction rating of Health & Nutrition Services from 4.3	29 to 4.32.		

Federal Operating Budget Detail Page 419

**Agency:** Department of Education

				2019	2020	2021
Grant/Project and Description	CFDA	Grantor	AFIS ID	Received	Est. Rev.	Est. Rev. Footnote(s)
Child and Adult Care Food Program	10.558	Department of Agriculture	SPNSR19/SPN SRA	1,584.5	56.4	0.0 2,6

To assist States, through grants-in-aid and other means, to initiate and maintain nonprofit food service programs for children and elderly or impaired adults enrolled in nonresidential day care facilities, children attending afterschool care programs in low-income areas, and children residing in emergency shelters. This program provides aid to child and adult care institutions and day care homes for the provision of nutritious foods that contribute to the wellness, healthy growth, and development of young children, and the health and wellness of older adults and chronically impaired disabled persons.

Performance Measures	<u>2019</u>	<u>2020</u>	<u>2021</u>
Percent of Food Service Management Contracts in program compliance with invoicing SFAs	93		94
Maintain the percentage of Food Service Management Companies (FSMC) correctly 93 to 94.	invoicing schools	s at	
Percent of claims reimbursed within 45 days.	99.99		99
Maintain a percentage rating of 99% for external customers receiving their reimburse days.	ments within 45		
Percent of Child and Adult Food Care Program Sponsor reviews with no serious deficiencies	95		94
Maintain 94 percent or better, of Child and Adult Food Care Program Sponsor review deficiencies.	vs without serious	3	
Overall external customer rating on Health & Nutrition Services	4.24		4.32
Increase external customer satisfaction rating of Health & Nutrition Services from 4.2	29 to 4.32.		

**Agency:** Department of Education

				2019	2020	2021
Grant/Project and Description	CFDA	Grantor	AFIS ID	Received	Est. Rev.	Est. Rev. Footnote(s)
Child and Adult Care Food Program	10.558	Department of Agriculture	SPNSR20/SPN SRA	0.0	1,589.7	1,650.4 2, 3, 6

To assist States, through grants-in-aid and other means, to initiate and maintain nonprofit food service programs for children and elderly or impaired adults enrolled in nonresidential day care facilities, children attending afterschool care programs in low-income areas, and children residing in emergency shelters. This program provides aid to child and adult care institutions and day care homes for the provision of nutritious foods that contribute to the wellness, healthy growth, and development of young children, and the health and wellness of older adults and chronically impaired disabled persons.

Performance Measures	<u>2019</u>	<u>2020</u>	<u>2021</u>
Percent of Food Service Management Contracts in program compliance with invoicing SFAs.	93		94
Maintain the percentage of Food Service Management Companies (FSMC) correctly 93 to 94.	invoicing schools	s at	
Percent of claims reimbursed within 45 days	99.99		99
Maintain a percentage rating of 99% for external customers receiving their reimburse days.	ements within 45		
Percent of Child and Adult Food Care Program Sponsor reviews with no serious deficiencies.	95		94
Maintain 94 percent or better, of Child and Adult Food Care Program Sponsor review deficiencies.	ws without serious	5	
Overall external customer rating on Health & Nutrition Services.	4.24		4.32
Increase external customer satisfaction rating of Health & Nutrition Services from 4.	29 to 4.32.		

Federal Operating Budget Detail Page 421

**Agency:** Department of Education

				2019	2020	2021
Grant/Project and Description	CFDA	Grantor	AFIS ID	Received	Est. Rev.	Est. Rev. Footnote(s)
Team Nutrition Grants	10.574	Department of Agriculture	TEAMNUT17	140.7	95.1	50.0 6

Team Nutrition Training Grants for Healthy School Meals have been identified in USDA's national Strategic Plan for Training and Technical Assistance as one of the anchor delivery systems for supporting the implementation of USDA's nutrition requirements and the Dietary Guidelines for Americans in Child Nutrition programs. Team Nutrition's (TN) goal is to improve children's lifelong eating and physical activity habits by using the principles of the Dietary Guidelines for Americans and the USDA Food Guidance System.

TN Training Grants offer funding to State agencies to establish or enhance sustainable infrastructures for implementing TN's three behavior-focused strategies: (1) provide training and technical assistance to child nutrition food service professionals to enable them to prepare and serve nutritious meals that appeal to students; (2) promote nutrition curriculum and education in schools through multiple communication channels (i.e., food services initiatives, classroom activities, school wide events, home activities, community programs and events, and media events and coverage) to reinforce positive nutrition messages and encourage students to make healthy food and physical activity choices as part of a healthy lifestyle; and (3) build school and community support for creating healthy school environments that are conducive to healthy eating and physical activity.

The HealthierUS School Challenge (HUSSC) is a voluntary certification initiative established to recognize those schools participating in the National School Lunch Program that have created healthier school environments through promotion of nutrition and physical activity.

Performance Measures	<u>2019</u>	<u>2020</u>	<u>2021</u>				
Overall external customer rating on Health & Nutrition Services.	4.24		4.32				
Increase external customer satisfaction rating of Health & Nutrition Services from 4.29 to 4.32.							

**Agency:** Department of Education

				2019	2020	2021
Grant/Project and Description	CFDA	Grantor	AFIS ID	Received	Est. Rev.	Est. Rev. Footnote(s)
Title I Grants to Local Educational Agencies	84.010	Department of Education	TITLEI LEA16	70,706.4	0.0	0.0 2, 6, 8

To help local educational agencies (LEAs) improve teaching and learning in high-poverty schools in particular for children failing, or most at-risk of failing, to meet challenging State academic achievement standards.

Grant/Project and Description	CFDA	Grantor	AFIS ID	2019 Received	2020 Est. Rev.	2021 Est. Rev.	Footnote(s)
Title I Grants to Local Educational Agencies	84.010	Department of Education	TITLEI LEA	A16 70,706.4	0.0	0.0	2, 6, 8
Performance Measures		<u>2019</u>	2020	<u>2021</u>			
To ensure compliance with State and Federal statutes and regular other contractual obligations	ations along with	35	82	98			
Percent of districts in compliance in (Cycle 1) Federal indicatorly percentage of school districts in Federal indicator compliance.	Maintain the establ	lished target					
To ensure compliance with State and Federal statutes and regul other contractual obligations	ations along with	87	95	99			
Percent of districts in compliance in (Cycle 2) Federal indicator percentage of school districts in Federal indicator compliance.	Maintain the establ	lished target					
To ensure compliance with State and Federal statutes and regul other contractual obligations	ations along with	24	68	97			
Percent of districts in compliance in (Cycle 3) Federal indicator percentage of school districts in Federal indicator compliance.	Maintain the establ	lished target					
To ensure compliance with State and Federal statutes and regul other contractual obligations	ations along with	100	100	97			
Percent of districts in compliance in (Cycle 5) Federal indicator percentage of school districts in Federal indicator compliance.	Maintain the establ	lished target					

Grant/Project and Description	CFDA	Grantor	AFIS ID	2019 Received	2020 Est. Rev.	2021 Est. Rev.	Footnote(s)
Title I Grants to Local Educational Agencies	84.010	Department of Education	TITLEI LEA16	70,706.4	0.0	0.0	2, 6, 8
To ensure compliance with State and Federal statutes and regular other contractual obligations	ations along with	92	95	99			
Percent of districts in compliance in (Cycle 6) Federal indicator? percentage of school districts in Federal indicator compliance.	Maintain the establ	ished target					

**Agency:** Department of Education

				2019	2020	2021
Grant/Project and Description	CFDA	Grantor	AFIS ID	Received	Est. Rev.	Est. Rev. Footnote(s)
Title I Grants to Local Educational Agencies	84.010	Department of Education	TITLEI LEA17	29,095.4	84,831.4	0.0 2,6

To help local educational agencies (LEAs) improve teaching and learning in high-poverty schools in particular for children failing, or most at-risk of failing, to meet challenging State academic achievement standards.

Grant/Project and Description	CFDA	Grantor	AFIS I	D Received	2020 Est. Rev.	2021 Est. Rev. Footnote(s)
Title I Grants to Local Educational Agencies	84.010	Department of Education	TITLEI LI	EA17 29,095.4	84,831.4	0.0 2, 6
Performance Measures		2019	<u>2020</u>	<u>2021</u>		
To ensure compliance with State and Federal statutes and regulations	ations along with	35	82	98		
Percent of districts in compliance in (Cycle 1) Federal indicator percentage of school districts in Federal indicator compliance.	Maintain the establ	lished target				
To ensure compliance with State and Federal statutes and regulations	ations along with	87	95	99		
Percent of districts in compliance in (Cycle 2) Federal indicator percentage of school districts in Federal indicator compliance.	Maintain the establ	lished target				
To ensure compliance with State and Federal statutes and regulations	lations along with	24	68	97		
Percent of districts in compliance in (Cycle 3) Federal indicator percentage of school districts in Federal indicator compliance.	Maintain the establ	lished target				
To ensure compliance with State and Federal statutes and regular other contractual obligations	lations along with	100	100	97		
Percent of districts in compliance in (Cycle 5) Federal indicator percentage of school districts in Federal indicator compliance.	Maintain the establ	ished target				

Grant/Project and Description	CFDA	Grantor	AFIS ID	2019 Received	2020 Est. Rev.	Est. Rev. Footnot	le(s)
Title I Grants to Local Educational Agencies	84.010	Department of Education	TITLEI LEA17	29,095.4	84,831.4	0.0 2,6	
To ensure compliance with State and Federal statutes and regul other contractual obligations	ations along with	92	95	99			
Percent of districts in compliance in (Cycle 6) Federal indicator percentage of school districts in Federal indicator compliance.	Maintain the establ	ished target					

**Agency:** Department of Education

				2019	2020	2021
Grant/Project and Description	CFDA	Grantor	AFIS ID	Received	Est. Rev.	Est. Rev. Footnote(s)
Title I Grants to Local Educational Agencies	84.010	Department of Education	TITLEI LEA18	235,801.1	103,090.3	20,700.0 6

To help local educational agencies (LEAs) improve teaching and learning in high-poverty schools in particular for children failing, or most at-risk of failing, to meet challenging State academic achievement standards.

Grant/Project and Description	CFDA	Grantor	AFIS ID	2019 Received	2020 Est. Rev.	2021 Est. Rev.	Footnote(s)
Title I Grants to Local Educational Agencies	84.010	Department of Education	TITLEI LEA18		103,090.3	20,700.0	
Performance Measures		<u>2019</u>	<u>2020</u> <u>2</u>	021			
To ensure compliance with State and Federal statutes and regular other contractual obligations	ations along with	35	82	98			
Percent of districts in compliance in (Cycle 1) Federal indicator percentage of school districts in Federal indicator compliance.	Maintain the estable	ished target					
To ensure compliance with State and Federal statutes and regul other contractual obligations	ations along with	87	95	99			
Percent of districts in compliance in (Cycle 2) Federal indicator percentage of school districts in Federal indicator compliance.	Maintain the estable	ished target					
To ensure compliance with State and Federal statutes and regul other contractual obligations	ations along with	24	68	97			
Percent of districts in compliance in (Cycle 3) Federal indicator percentage of school districts in Federal indicator compliance.	Maintain the establ	ished target					
To ensure compliance with State and Federal statutes and regul other contractual obligations	ations along with	100	100	97			
Percent of districts in compliance in (Cycle 5) Federal indicator percentage of school districts in Federal indicator compliance.	Maintain the estable	ished target					

Grant/Project and Description	CFDA	Grantor	AFIS ID	2019 Received	2020 Est. Rev.	2021 Est. Rev.	Footnote(s)
Title I Grants to Local Educational Agencies	84.010	Department of Education	TITLEI LEA18	235,801.1	103,090.3	20,700.0	6
To ensure compliance with State and Federal statutes and regular other contractual obligations	ations along with	92	95	99			
Percent of districts in compliance in (Cycle 6) Federal indicator percentage of school districts in Federal indicator compliance.	Maintain the establ	ished target					

**Agency:** Department of Education

				2019	2020	2021
Grant/Project and Description	CFDA	Grantor	AFIS ID	Received	Est. Rev.	Est. Rev. Footnote(s)
Title I Grants to Local Educational Agencies	84.010	Department of Education	TITLEI LEA19	0.0	169,930.1	91,411.5 3,6

To help local educational agencies (LEAs) improve teaching and learning in high-poverty schools in particular for children failing, or most at-risk of failing, to meet challenging State academic achievement standards.

**Agency:** Department of Education

Grant/Project and Description	CFDA	Grantor	AFIS I	2019 Receive	2020 d Est. Rev.	2021 Est. Rev	Footnote(s)
Title I Grants to Local Educational Agencies	84.010	Department of Education	TITLEI LI	EA19 (	0.0 169,930.1	91,411.5	3, 6
Performance Measures		<u>2019</u>	2020	<u>2021</u>			
To ensure compliance with State and Federal statutes and regulations	ations along with	35	82	98			
Percent of districts in compliance in (Cycle 1) Federal indicator percentage of school districts in Federal indicator compliance.	.Maintain the establ	lished target					
To ensure compliance with State and Federal statutes and regular other contractual obligations	ations along with	87	95	99			
Percent of districts in compliance in (Cycle 2) Federal indicator percentage of school districts in Federal indicator compliance.	:.Maintain the establ	lished target					
To ensure compliance with State and Federal statutes and regulations	ations along with	24	68	97			
Percent of districts in compliance in (Cycle 3) Federal indicator percentage of school districts in Federal indicator compliance.	.Maintain the establ	lished target					
To ensure compliance with State and Federal statutes and regulations	ations along with	100	100	97			
Percent of districts in compliance in (Cycle 5) Federal indicator percentage of school districts in Federal indicator compliance.	:.Maintain the establ	lished target					

**Agency:** Department of Education

Grant/Project and Description	CFDA	Grantor	AFIS ID	2019 Receive		2020 Est. Rev.	2021 Est. Rev.	Footnote(s)
Title I Grants to Local Educational Agencies	84.010	Department of Education	TITLEI LEA19	(	0.0	169,930.1	91,411.5	3, 6
To ensure compliance with State and Federal statutes and regular other contractual obligations	ations along with	92	95	99				
Percent of districts in compliance in (Cycle 6) Federal indicator. percentage of school districts in Federal indicator compliance.	Maintain the estab	lished target						

**Agency:** Department of Education

				2019	2020	2021
Grant/Project and Description	CFDA	Grantor	AFIS ID	Received	Est. Rev.	Est. Rev. Footnote(s)
Title I Grants to Local Educational Agencies	84.010	Department of Education	TITLEI LEA20	0.0	0.0	173,000.0 5.6

To help local educational agencies (LEAs) improve teaching and learning in high-poverty schools in particular for children failing, or most at-risk of failing, to meet challenging State academic achievement standards.

**Agency:** Department of Education

Grant/Project and Description	CFDA	Grantor	AFIS I	2019 D Receiv		2020 Est. Rev.	2021 Est. Rev.	Footnote(s)
Title I Grants to Local Educational Agencies	84.010	Department of Education	TITLEI LI	EA20	0.0	0.0	173,000.0	5, 6
Performance Measures		<u>2019</u>	<u>2020</u>	<u>2021</u>				
Maintain the established target percentage of school districts in compliance.	Federal indicator	35	82	98				
Percent of districts in compliance in (Cycle 1) Federal indicator percentage of school districts in Federal indicator compliance.	Maintain the establ	ished target						
To ensure compliance with State and Federal statutes and regul other contractual obligations	ations along with	87	95	99				
Percent of districts in compliance in (Cycle 2) Federal indicator percentage of school districts in Federal indicator compliance.	.Maintain the establ	ished target						
To ensure compliance with State and Federal statutes and regul other contractual obligations	ations along with	24	68	97				
Percent of districts in compliance in (Cycle 3) Federal indicator percentage of school districts in Federal indicator compliance	Maintain the establ	ished target						
To ensure compliance with State and Federal statutes and regul other contractual obligations	ations along with	100	100	97				
Percent of districts in compliance in (Cycle 5) Federal indicator percentage of school districts in Federal indicator compliance	.Maintain the establ	ished target						

**Agency:** Department of Education

Grant/Project and Description	CFDA	Grantor	AFIS ID	2019 Received	2020 Est. Rev.	2021 Est. Rev.	Footnote(s)
Title I Grants to Local Educational Agencies	84.010	Department of Education	TITLEI LEA20	0.0	0.0	173,000.0	5, 6
To ensure compliance with State and Federal statutes and regular other contractual obligations	tions along with	92	95	99			
Percent of districts in compliance in (Cycle 6) Federal indicator. In percentage of school districts in Federal indicator compliance.	Maintain the estab	olished target					

**Agency:** Department of Education

				2019	2020	2021
Grant/Project and Description	CFDA	Grantor	AFIS ID	Received	Est. Rev.	Est. Rev. Footnote(s)
Improving Teacher Quality State Grants	84.367	Department of Education	TITLEII16	0.0	0.0	0.0 2,6

To provide grants to State educational agencies (SEAs), local educational agencies (LEAs), State agencies for higher education (SAHEs) and, though SAHEs, to eligible partnerships in order to increase student academic achievement through such strategies as improving teacher and principal quality and increasing the number of highly qualified teachers in the classroom.

Performance Measures	2019	<u>2020</u>	<u>2021</u>
To provide timely and reliable customer service	10.8	9.9	9.4
Average days for processing of certification services requiring an evaluationFrom Octo May, reduce the average processing time for certification evaluation services complete theCertification Unit from 9.9 to 9.4 days	_		
To provide timely and reliable customer service	4.4	4.5	4.55
Customer service satisfaction rating at the counter and for outreach servicesReach and a 4.55 customer service satisfaction rating for Certification services	maintain at least		
To provide timely and reliable customer service		96	n/a
Percent of Title II-A applications/amendments reviewed by program specialists within submitted to the ADE within the existing grants management systemA new objective fo be identified in next year's Governor's Report based on	•	g	
To ensure the quality of Arizona's educators through evaluation and certification	95	n/a	96
Increase the percent of core academic teaching positions taught by appropriately certificate stateMaintain at least 96 percent of core academic teaching positions taught by appropriately certified teachers according to		nin	

Agency: Department of Education

				2019	2020	2021
Grant/Project and Description	CFDA	Grantor	AFIS ID	Received	Est. Rev.	Est. Rev. Footnote(s)
Improving Teacher Quality State Grants	84.367	Department of Education	TITLEII17	(4,349.7)	12,465.6	0.0 2, 6

To provide grants to State educational agencies (SEAs), local educational agencies (LEAs), State agencies for higher education (SAHEs) and, though SAHEs, to eligible partnerships in order to increase student academic achievement through such strategies as improving teacher and principal quality and increasing the number of highly qualified teachers in the classroom.

Performance Measures	<u>2019</u>	<u>2020</u>	<u>2021</u>
To provide timely and reliable customer service	10.8	9.9	9.4
Average days for processing of certification services requiring an evaluationFrom Octo May, reduce the average processing time for certification evaluation services complete theCertification Unit from 9.9 to 9.4 days	_		
To provide timely and reliable customer service	4.4	4.5	4.55
Customer service satisfaction rating at the counter and for outreach servicesReach and a 4.55 customer service satisfaction rating for Certification services	maintain at least		
To provide timely and reliable customer service		96	n/a
Percent of Title II-A applications/amendments reviewed by program specialists within submitted to the ADE within the existing grants management systemA new objective for be identified in next year's Governor's Report based on	•		
To ensure the quality of Arizona's educators through evaluation and certification	95	n/a	96
Increase the percent of core academic teaching positions taught by appropriately certified teachers according to applicable state		nin	

**Agency:** Department of Education

				2019	2020	2021
Grant/Project and Description	CFDA	Grantor	AFIS ID	Received	Est. Rev.	Est. Rev. Footnote(s)
Improving Teacher Quality State Grants	84.367	Department of Education	TITLEII18	20,404.3	13,903.9	2,090.3 6

To provide grants to State educational agencies (SEAs), local educational agencies (LEAs), State agencies for higher education (SAHEs) and, though SAHEs, to eligible partnerships in order to increase student academic achievement through such strategies as improving teacher and principal quality and increasing the number of highly qualified teachers in the classroom.

Performance Measures	<u>2019</u>	<u>2020</u>	<u>2021</u>
To provide timely and reliable customer service	10.8	9.9	9.4
Average days for processing of certification services requiring an evaluationFrom Octobe May, reduce the average processing time for certification evaluation services completed theCertification Unit from 9.9 to 9.4 days.	_		
To provide timely and reliable customer service	4.4	4.5	4.55
Customer service satisfaction rating at the counter and for outreach servicesReach and ma 4.55 customer service satisfaction rating for Certification services	aintain at least		
To provide timely and reliable customer service		96	n/a
Percent of Title II-A applications/amendments reviewed by program specialists within 1 submitted to the ADE within the existing grants management systemA new objective for be identified in next year's Governor's Report based on			
To ensure the quality of Arizona's educators through evaluation and certification	95	n/a	96
Increase the percent of core academic teaching positions taught by appropriately certified the stateMaintain at least 96 percent of core academic teaching positions taught by approcertified teachers according toapplicable state		iin	

Agency: Department of Education

				2019	2020	2021
Grant/Project and Description	CFDA	Grantor	AFIS ID	Received	Est. Rev.	Est. Rev. Footnote(s)
Improving Teacher Quality State Grants	84.367	Department of Education	TITLEII19	0.0	4,761.8	12,675.0 3,6

To provide grants to State educational agencies (SEAs), local educational agencies (LEAs), State agencies for higher education (SAHEs) and, though SAHEs, to eligible partnerships in order to increase student academic achievement through such strategies as improving teacher and principal quality and increasing the number of highly qualified teachers in the classroom.

Performance Measures	2019	<u>2020</u>	<u>2021</u>
To provide timely and reliable customer service	10.8	9.9	9.4
Average days for processing of certification services requiring an evaluationFrom Octo May, reduce the average processing time for certification evaluation services complete theCertification Unit from 9.9 to 9.4 days			
To provide timely and reliable customer service	4.4	4.5	4.55
Customer service satisfaction rating at the counter and for outreach services. Reach and least a 4.55 customer service satisfaction rating for Certification services	d maintain at		
To provide timely and reliable customer service		n/a	n/a
Percent of Title II-A applications/amendments reviewed by program specialists within submitted to the ADE within the existing grants management system.*A new objective be identified in next year's Governor's Report based	•	_	
To ensure the quality of Arizona's educators through evaluation and certification	95	n/a	96
Increase the percent of core academic teaching positions taught by appropriately certiful the stateMaintain at least 96 percent of core academic teaching positions taught by appropriately certified teachers according to		nin	

**Agency:** Department of Education

				2019	2020	2021
Grant/Project and Description	CFDA	Grantor	AFIS ID	Received	Est. Rev.	Est. Rev. Footnote(s)
Improving Teacher Quality State Grants	84.367	Department of Education	TITLEII20	0.0	0.0	18,300.0 2, 5, 6

To provide grants to State educational agencies (SEAs), local educational agencies (LEAs), State agencies for higher education (SAHEs) and, though SAHEs, to eligible partnerships in order to increase student academic achievement through such strategies as improving teacher and principal quality and increasing the number of highly qualified teachers in the classroom.

Performance Measures	<u>2019</u>	<u>2020</u>	<u>2021</u>
To provide timely and reliable customer service	10.8	9.9	9.4
Average days for processing of certification services requiring an evaluationFrom Octo May, reduce the average processing time for certification evaluation services complet theCertification Unit from 9.9 to 9.4 days.	_		
To provide timely and reliable customer service	4.4	4.5	4.55
Customer service satisfaction rating at the counter and for outreach services. Reach and least a 4.55 customer service satisfaction rating for Certification services.	l maintain at		
To provide timely and reliable customer service		n/a	n/a
Percent of Title II-A applications/amendments reviewed by program specialists within submitted to the ADE within the existing grants management system.*A new objective be identified in next year's Governor's Report based	•	_	
To ensure the quality of Arizona's educators through evaluation and certification	95	n/a	96
Increase the percent of core academic teaching positions taught by appropriately certi the state. Maintain at least 96 percent of core academic teaching positions taught by ap certified teachers according to applicable state		nin	

**Agency:** Department of Education

				2019	2020	2021
Grant/Project and Description	CFDA	Grantor	AFIS ID	Received	Est. Rev.	Est. Rev. Footnote(s)
Improving Teacher Quality State Grants	84.367	Department of	TITLEIISAHE1	12,633.0	0.0	0.0 2, 6, 8
- •		Education	6	•		

To provide grants to State educational agencies (SEAs), local educational agencies (LEAs), State agencies for higher education (SAHEs) and, though SAHEs, to eligible partnerships in order to increase student academic achievement through such strategies as improving teacher and principal quality and increasing the number of highly qualified teachers in the classroom.

Performance Measures	<u>2019</u>	<u>2020</u>	<u>2021</u>
To provide timely and reliable customer service	10.8	9.9	9.4
Average days for processing of certification services requiring an evaluationFrom Octo May, reduce the average processing time for certification evaluation services complete the Certification Unit from 9.9 to 9.4 days.	_		
To provide timely and reliable customer service	4.4	4.5	4.55
Customer service satisfaction rating at the counter and for outreach services. Reach and least a 4.55 customer service satisfaction rating for Certification services.	l maintain at		
To provide timely and reliable customer service		n/a	n/a
Percent of Title II-A applications/amendments reviewed by program specialists within submitted to the ADE within the existing grants management systemA new objective for be identified in next year's Governor's Report based on		5	
To ensure the quality of Arizona's educators through evaluation and certification	95	n/a	96
Increase the percent of core academic teaching positions taught by highly qualified teastateMaintain at least 96 percent of core academic teaching positions taught by appropriete achieves according to applicable state statute			

**Agency:** Department of Education

Grant/Project and Description	CFDA Grantor	AFIS ID	2019 Received	2020 Est. Rev.	2021 Est. Rev. Footnote(s)
	Total (Available/Received)		1,130,168.3	1,183,301.2	1,106,957.6
	2019 Uses of Funds				
	FTE		300.4	-	
	Personal Services		14,991.1		
	Employee-Related Expenditures		5,735.9		
	All Other Operating Expenditures		34,507.7		
	Subtotal		55,234.7		
	Land Acquisition and Capital Projects		0.0		
	Pass-Through Funds		1,073,590.5		
	<b>Total Uses of Funds</b>	_	1,128,825.2	5	

Agency: Department of Emergency and Military Affairs

Grant/Project and Description	CFDA	Grantor	AFIS ID	2019 Received	2020 Est. Rev.	2021 Est. Rev.	Footnote(s)
Disaster Grants - Public Assistance (Presidentially Declared Disasters)	97.036	Department of Homeland Security	1586DRAZP00 0001	0.0	(0.2)	0.0	2, 4, 6, 8, 11, 12
To assist State and local governments in responding to and recoveri assistance for debris removal, emergency protective measures and public facilities or infrastructure damaged or destroyed.	_	<u> </u>	• • • •	5			
Performance Measures		<u>2019</u>	<u>2020</u>	2021			
Distribute federal disaster grant funds to Gila, Graham, Greenlee, and Yavapai Counties for eligible recovery project costs within 60 receipt of documented eligible expenditures.		l 15 days	N/A	N/A			
The President declared Gila, Graham, Greenlee, Mohave, Pinal and on April 14, 2005, due to the February 2005 Winter Storm and Flodisaster funds to reimburse state and local jurisdictions							
Disaster Grants - Public Assistance (Presidentially Declared Disasters)	97.036	Department of Homeland Security	194001	0.0	(0.3)	0.0	2, 6

To assist State and local governments in responding to and recovering from the devastating effects of disasters by providing assistance for debris removal, emergency protective measures and the repair, restoration, reconstruction or replacement of public facilities or infrastructure damaged or destroyed.

Performance Measures	<u>2019</u>	2020	<u>2021</u>					
Distribute federal disaster funds for eligible recovery costs within 60 days of receipt of documented eligible costs.	N/A	N/A	N/A					
The presidential declaration authorized federal disaster funds to reimburse state and l 75% of the costs for approved public infrastructure recovery projects.	The presidential declaration authorized federal disaster funds to reimburse state and local jurisdictions							

Agency: Department of Emergency and Military Affairs

				2019	2020	2021
Grant/Project and Description	CFDA	Grantor	AFIS ID	Received	Est. Rev.	Est. Rev. Footnote(s)
Disaster Grants - Public Assistance (Presidentially Declared Disasters)	97.036	Department of Homeland Security	420301	389.8	181.8	0.0 2,6

To assist State and local governments in responding to and recovering from the devastating effects of disasters by providing assistance for debris removal, emergency protective measures and the repair, restoration, reconstruction or replacement of public facilities or infrastructure damaged or destroyed.

Performance Measures	<u>2019</u>	2020	<u>2021</u>
Distribute federal disaster grant funds to state and local agencies for legible recovery project costs within 60 days of receipt of documented eligible expenditures.	30 days	30 days	30 days
The presidential declaration authorized federal disaster funds to reimburse state and 75% of the costs for approved public infrastructure recovery projects.	local jurisdiction	s	

**Agency:** Department of Emergency and Military Affairs

				2019	2020	2021
Grant/Project and Description	CFDA	Grantor	AFIS ID	Received	Est. Rev.	Est. Rev. Footnote(s)
Hazard Mitigation Grant	97.039	Department of Homeland Security	4203DRAZP00 00005	0.0	812.5	0.0 2, 3, 6

To provide funding support to states, Indian tribal governments, territories, communities, and other eligible applicants to implement mitigation planning and hazard mitigation measures that are cost effective and which substantially reduce the risk of future damage, hardship, loss or suffering in any area affected by a major disaster. This program also conforms to the definitions of the term "Mitigation" as defined in the National Preparedness Goal (NPG), in that this program supports those capabilities that are necessary to reduce loss of life and property by lessening the impact of disasters. Mitigation capabilities include, but are not limited to, community-wide risk reduction projects; efforts to improve the resilience of critical infrastructure and key resource lifelines; risk reduction for specific vulnerabilities from natural hazards; and initiatives to reduce future risks after a disaster has occurred.

Performance Measures	<u>2019</u>	2020	<u>2021</u>
Allocate funds to priority mitigation projects as identified in FEMA approved	N/A	N/A	30 days
state and local "All-Hazard Mitigation Plans".			

The purpose of the HMGP is to create the opportunity to take critical mitigation measures by providing a funding source in the immediate post-disaster atmosphere, when recognition of potential hazards is often highest.

Agency: Department of Emergency and Military Affairs

				2019	2020	2021
Grant/Project and Description	CFDA	Grantor	AFIS ID	Received	Est. Rev.	Est. Rev. Footnote(s)
Homeland Security Grant Program	97.067	Department of Homeland Security	973067	0.0	(1.5)	0.0 2,6

FY 2012 HSGP and THSGP provide grant funding to assist state and local governments in obtaining the resources required to support the National Preparedness Goal's (NPG's) associated mission areas and core capabilities. FY 2012 THSGP provides funding directly to eligible tribes to help strengthen the nation against risks associated with potential terrorist attacks. The FY 2012 HSGP is comprised of three interconnected grant programs:

- State Homeland Security Program (SHSP): SHSP supports the implementation of State Homeland Security Strategies to address the identified planning, organization, equipment, training, and exercise needs to prevent, protect against, mitigate, respond to, and recover from acts of terrorism and other catastrophic events.
- Urban Areas Security Initiative (UASI): The UASI program addresses the unique planning, organization, equipment, training, and exercise needs of high-threat, high-density Urban Areas, and assists them in building an enhanced and sustainable capacity to prevent, protect against, mitigate, respond to, and recover from acts of terrorism.
- Operation Stonegarden (OPSG): OPSG supports enhanced cooperation and coordination among local, tribal, territorial, State, and Federal law enforcement agencies in a joint mission to secure the United States' borders along routes of ingress from international borders to include travel corridors in States bordering Mexico and Canada, as well as States and territories with international water borders.

All three programs are founded on risk-driven, capabilities-based strategic plans. These strategic plans outline capability requirements and inform how available funding may be applied to manage risk. For these plans to be effective, government officials and elected leaders, working with the whole community, must consider how to sustain current capability levels and address potential shortfalls to prevent, protect, mitigate, respond to, and recover from disasters.

The FY 2013 HSGP plays an important role in the implementation of the National Preparedness System (NPS) by supporting the building, sustainment, and delivery of core capabilities essential to achieving the National Preparedness Goal (NPG) of a secure and resilient Nation. Delivering core capabilities requires the combined effort of the whole community, rather than the exclusive effort of any single organization or level of government. The FY 2013 HSGP's allowable costs support efforts to build and sustain core capabilities across the Prevention, Protection, Mitigation, Response, and Recovery mission areas by setting the following priorities and objectives:

Priority One: Implementation of the NPS and a Whole Community Approach to Homeland Security and Emergency Management

Agency: Department of Emergency and Military Affairs

				2019	2020	2021
Grant/Project and Description	CFDA	Grantor	AFIS ID	Received	Est. Rev.	Est. Rev. Footnote(s)
Homeland Security Grant Program	97.067	Department of Homeland Security	973067	0.0	(1.5)	0.0 2,6

- •Objective One: Completion of the THIRA process in alignment with National Preparedness System guidance to identify the resources required to deliver core capabilities.
- •Objective Two: Conduct risk driven, capabilities-based planning through whole community councils and working groups.
- •Objective Three: Organization Typing of equipment, and credentialing and training of personnel.
- •Objective Four: Sustaining Capabilities.

Priority Two: Building and Sustaining Law Enforcement Terrorism Prevention Capabilities

•Objective One: Nationwide Suspicious Activity Reporting Initiative (NSI)

Priority Three: Maturation and Enhancement of State and Major Urban Area Fusion Centers

Objective One: Baseline Capabilities.Objective Two: Analytic Capabilities.

The Department of Homeland Security Appropriations Act, 2013 (Public Law 113-6) authorized additional funding allocated at the discretion of the Secretary of the Department Homeland Security, to support appropriated programs in FY 2013. DHS has augmented the SHSP and UASI grant programs in FY 2013 by allocating an additional \$163.4 million to support the following priority areas:

Priority Four: Innovation and Sustained Support for the National Campaign for Preparedness

•Objective One: Foster individual and community preparedness and resilience by identifying needs; mobilizing partners; and creating innovative and effective solutions that can be grown, sustained, and replicated.

Priority Five: Improve Immediate Emergency Victim Care at Mass Casualty Events

- •Objective One: Improve emergency care to victims of mass casualty events, including mass shootings.
- •Objective Two: Improve community first aid training.

Minimum funding amounts are not prescribed by the Department for these priorities; however grantees are expected to support state, local, and regional efforts in achieving the desired outcomes of one or more of these priorities.

Agency: Department of Emergency and Military Affairs

Grant/Project and Description	CFDA	Grantor	AFIS ID		019 ceived	2020 Est. Rev.	Est. Rev.	Footnote(s)
Homeland Security Grant Program	97.067	Department of Homeland Security	973067	,	0.0	(1.5)	0.0	2, 6
Performance Measures  Disburse reimbursement to counties for training and exercises with receipt of expenditures.	in 60 days of	2019 N/A	2020 N/A	<u>2021</u> N/A				
Pre-Disaster Mitigation	97.047	Department of Homeland Security	EMF2016P	C00	374.0	104.4	0.0	2, 6

Funding under PDM for FY14 is uncertain at this time. FEMA will open an application period for the program once funds are appropriated in the FY 2014 DHS Appropriation Bill. If funds are appropriated, FEMA will post a notice of funding availability via grants.gov and open an application period at that time.

The objective of the program is to provide funding support to states, Indian tribal governments, territories, communities, and public colleges and universities for pre-disaster mitigation planning and projects primarily addressing natural hazards. This program promotes implementation of activities designed to reduce injuries, loss of life, and damage and destruction to property from natural hazards which is consistent with DHS QHSR Goal 5.1, "Mitigate Hazards".

Performance Measures	<u>2019</u>	2020	<u>2021</u>
Reimburse jurisdictions for project costs within 30 days of receipt of documented eligible expenditures.	20 days	30 days	30 days
The PDM Grant Program is a nationwide competitive grant program that was created to local and tribal governments to implement cost-effective hazard mitigation activities be occur. Funds awarded are project specific.			

Agency: Department of Emergency and Military Affairs

				2019	2020	2021
Grant/Project and Description	CFDA	Grantor	AFIS ID	Received	Est. Rev.	Est. Rev. Footnote(s)
<b>Emergency Management Performance Grants</b>	97.042	Department of Homeland Security	EMF2017EP00 08S01	3,356.6	0.0	0.0 2, 6

The EMPG Program provides resources to assist state, local, tribal and territorial governments in preparing for all hazards, as authorized by the Robert T. Stafford Disaster Relief and Emergency Assistance Act, as amended (42 U.S.C. 5121 et seq.). Title VI of the Stafford Act authorizes FEMA to make grants for the purpose of providing a system of emergency preparedness for the protection of life and property in the United States from hazards and to vest responsibility for emergency preparedness jointly in the federal government and the states and their political subdivisions. The intent of the FY 2012 EMPG is to provide grant funding to assist state emergency management agencies in obtaining the resources required to support the National Preparedness Goal's (NPG's) associated mission areas and core capabilities. The federal government, through the EMPG Program, provides necessary direction, coordination, and guidance, and provides necessary assistance, as authorized in this title so that a comprehensive emergency preparedness system exists for all hazards.

The FY 2013 EMPG Program plays an important role in the implementation of the National Preparedness System (NPS) by supporting the building, sustainment, and delivery of core capabilities essential to achieving the National Preparedness Goal (NPG) of a secure and resilient Nation. Delivering core capabilities requires the combined effort of the whole community, rather than the exclusive effort of any single organization or level of government. The FY 2013 EMPG Program's allowable costs support efforts to build and sustain core capabilities across the Prevention, Protection, Mitigation, Response, and Recovery mission areas.

Examples of tangible outcomes from the EMPG Program include building and sustaining core capabilities through:

- •Building and sustaining core capabilities
- •Completion of the Threat and Hazard Identification and Risk Assessment (THIRA) process
- •Strengthening governance integration
- •Approved emergency plans
- •Development and maintenance of multi-year Training and Exercise Plans (TEPs)
- •Targeted training and verification of personnel capability
- •Whole community approach to security and emergency management.

Agency: Department of Emergency and Military Affairs

Grant/Project and Description	CFDA	Grantor	AFIS ID	2019 Received	2020 Est. Rev.	2021 Est. Rev.	Footnote(s)
<b>Emergency Management Performance Grants</b>	97.042	Department of Homeland Security	EMF2017EP00 08S01	3,356.6	0.0	0.0	2, 6
Performance Measures		<u>2019</u>	<u>2020</u>	2021			
Distribute grant funds for all counties for eligible emergency ma program costs within 30 days of receipt of documented eligible expressions.	•	23 days	21 days	N/A			
Federal 50/50 match grant that subsidizes the development and s management program activities related to personnel costs, emerg general operating expenses.			•				
Pre-Disaster Mitigation	97.047	Department of Homeland Security	EMF2017PC00	54.9	622.5	1,275.3	2, 6

Funding under PDM for FY14 is uncertain at this time. FEMA will open an application period for the program once funds are appropriated in the FY 2014 DHS Appropriation Bill. If funds are appropriated, FEMA will post a notice of funding availability via grants.gov and open an application period at that time.

The objective of the program is to provide funding support to states, Indian tribal governments, territories, communities, and public colleges and universities for pre-disaster mitigation planning and projects primarily addressing natural hazards. This program promotes implementation of activities designed to reduce injuries, loss of life, and damage and destruction to property from natural hazards which is consistent with DHS QHSR Goal 5.1, "Mitigate Hazards".

Performance Measures	<u>2019</u>	<u>2020</u>	<u>2021</u>
Reimburse jurisdictions for project costs within 30 days of receipt of documented eligible expenditures.	N/A	27 days	30 days
The PDM Grant Program is a nationwide competitive grant program that was created to local and tribal governments to implement cost-effective hazard mitigation activities be occur. Funds awarded are project specific.			

Agency: Department of Emergency and Military Affairs

				2019	2020	2021
Grant/Project and Description	CFDA	Grantor	AFIS ID	Received	Est. Rev.	Est. Rev. Footnote(s)
Earthquake Consortium	97.082	Department of Homeland Security	EMF2018CA00 022	0.0	31.4	0.0 2, 3, 6

The purpose of this funding opportunity is to support the Central U.S. Earthquake Consortium (CUSEC), Northeast States Emergency Consortium (NESEC), Western States Seismic Policy Council (WSSPC), Cascadia Region Earthquake Workgroup (CREW), Earthquake Engineering Research Institute (EERI), Federal Alliance for Safe Homes (FLASH), Southern California Earthquake Center (SCEC), and any eligible State and territories with moderate to high seismic risks as determined by the Program Office in 1) delivering and increasing awareness and education; 2) developing policies, tools, and products; and 3) implementing programs or projects to support risk reduction and resilience activities from earthquake and other hazards. Below are the Mitigation Mission Area Capability and Preliminary Targets in accordance with the National Preparedness Goals/PPD8: Planning - Conduct a systematic process engaging the whole community as appropriate in the development of executable strategic, operational, and/or community-based approaches to meet defined objectives. 1. Develop approved hazard mitigation plans that address all relevant threats/hazards in accordance with the results of their risk assessment within all states and territories. Public Information and Warning - Deliver coordinated, prompt, reliable, and actionable information to the whole community through the use of clear, consistent, accessible, and culturally and linguistically appropriate methods to effectively relay information regarding any threat or hazard and, as appropriate, the actions being taken and the assistance being made available. 1. Communicate appropriate information, in an accessible manner, on the risks faced within a community after the conduct of a risk assessment. Operational Coordination - Establish and maintain a unified and coordinated operational structure and process that appropriately integrates all critical stakeholders and supports the execution of core capabilities. 1. Establish protocols to integrate mitigation data elements in support of operations within all states and territories and in coordination with Federal agencies. Community Resilience -Lead the integrated effort to recognize, understand, communicate, plan, and address risks so that the community can develop a set of actions to accomplish Mitigation and improve resilience. 1. Maximize the coverage of the U.S. population that has a localized, risk-informed mitigation plan developed through partnerships across the entire community. Long-term Vulnerability Reduction - Build and sustain resilient systems, communities, and critical infrastructure and key resources lifelines so as to reduce their vulnerability to natural, technological, and human-caused incidents by lessening the likelihood, severity, and duration of the adverse consequences related to these incidents. 1. Achieve a measurable decrease in the longterm vulnerability of the Nation against current baselines amid a growing population base and expanding infrastructure base. Risk and Disaster Resilience Assessment - Assess risk and disaster resilience so that decision makers, responders, and community members can take informed action to reduce their entity's risk and increase their resilience. 1. Ensure that states, territories, and the top 100 Metropolitan Statistical Areas (MSAs) complete a risk assessment that defines localized vulnerabilities and consequences associated with potential natural, technological, and human-caused threats and hazards to

Agency: Department of Emergency and Military Affairs

				2019	2020	2021
Grant/Project and Description	CFDA	Grantor	AFIS ID	Received	Est. Rev.	Est. Rev. Footnote(s)
Earthquake Consortium	97.082	Department of Homeland Security	EMF2018CA00 022	0.0	31.4	0.0 2, 3, 6

their natural, human, physical, cyber, and socioeconomic interests. Threats and Hazard Identification - Identify the threats and hazards that occur in the geographic area; determine the frequency and magnitude; and incorporate this into analysis and planning processes so as to clearly understand the needs of a community or entity. 1. Identify the threats and hazards within and across the states, territories, and the top 100 MSAs, in collaboration with the whole community, against a national standard based on sound science. For additional details on the NPG, please refer to http://www.fema.gov/pdf/prepared/npg.pdf.

Performance Measures	<u>2019</u>	<u>2020</u>	<u>2021</u>
Reimburse jurisdictions for project costs within 60 days of receipt of documented eligible expenditures.	N/A	N/A	30 days
Funds are pass-trhough monies.			

Agency: Department of Emergency and Military Affairs

				2019	2020	2021
Grant/Project and Description	CFDA	Grantor	AFIS ID	Received	Est. Rev.	Est. Rev. Footnote(s)
<b>Emergency Management Performance Grants</b>	97.042	Department of Homeland Security	EMF2018EP00 12S01	2,712.9	3,341.0	0.0

The EMPG Program provides resources to assist state, local, tribal and territorial governments in preparing for all hazards, as authorized by the Robert T. Stafford Disaster Relief and Emergency Assistance Act, as amended (42 U.S.C. 5121 et seq.). Title VI of the Stafford Act authorizes FEMA to make grants for the purpose of providing a system of emergency preparedness for the protection of life and property in the United States from hazards and to vest responsibility for emergency preparedness jointly in the federal government and the states and their political subdivisions. The intent of the FY 2012 EMPG is to provide grant funding to assist state emergency management agencies in obtaining the resources required to support the National Preparedness Goal's (NPG's) associated mission areas and core capabilities. The federal government, through the EMPG Program, provides necessary direction, coordination, and guidance, and provides necessary assistance, as authorized in this title so that a comprehensive emergency preparedness system exists for all hazards.

The FY 2013 EMPG Program plays an important role in the implementation of the National Preparedness System (NPS) by supporting the building, sustainment, and delivery of core capabilities essential to achieving the National Preparedness Goal (NPG) of a secure and resilient Nation. Delivering core capabilities requires the combined effort of the whole community, rather than the exclusive effort of any single organization or level of government. The FY 2013 EMPG Program's allowable costs support efforts to build and sustain core capabilities across the Prevention, Protection, Mitigation, Response, and Recovery mission areas.

Examples of tangible outcomes from the EMPG Program include building and sustaining core capabilities through:

- •Building and sustaining core capabilities
- •Completion of the Threat and Hazard Identification and Risk Assessment (THIRA) process
- •Strengthening governance integration
- •Approved emergency plans
- •Development and maintenance of multi-year Training and Exercise Plans (TEPs)
- •Targeted training and verification of personnel capability
- •Whole community approach to security and emergency management.

Agency: Department of Emergency and Military Affairs

Grant/Project and Description	CFDA	Grantor	AFIS 1	ID	2019 Receive	d	2020 Est. Rev.	2021 Est. Rev.	Footnote(s)
<b>Emergency Management Performance Grants</b>	97.042	Department of Homeland Security	EMF2018 12S0		2,712	2.9	3,341.0	0.0	6
Performance Measures		<u>2019</u>	<u>2020</u>	20	21				
Distribute grant funds for all counties for eligible emergency manager program costs within 30 days of receipt of documented eligible expen		N/A	29 days	30 d	lays				
Federal 50/50 match grant that subsidizes the development and sustain management program activities related to personnel costs, emergency general operating expenses.			•						

Agency: Department of Emergency and Military Affairs

				2019	2020	2021
Grant/Project and Description	CFDA	Grantor	AFIS ID	Received	Est. Rev.	Est. Rev. Footnote(s)
<b>Emergency Management Performance Grants</b>	97.042	Department of Homeland Security	EMF2019EPX XXXX	0.0	5,385.8	1,792.8 3,6

The EMPG Program provides resources to assist state, local, tribal and territorial governments in preparing for all hazards, as authorized by the Robert T. Stafford Disaster Relief and Emergency Assistance Act, as amended (42 U.S.C. 5121 et seq.). Title VI of the Stafford Act authorizes FEMA to make grants for the purpose of providing a system of emergency preparedness for the protection of life and property in the United States from hazards and to vest responsibility for emergency preparedness jointly in the federal government and the states and their political subdivisions. The intent of the FY 2012 EMPG is to provide grant funding to assist state emergency management agencies in obtaining the resources required to support the National Preparedness Goal's (NPG's) associated mission areas and core capabilities. The federal government, through the EMPG Program, provides necessary direction, coordination, and guidance, and provides necessary assistance, as authorized in this title so that a comprehensive emergency preparedness system exists for all hazards.

The FY 2013 EMPG Program plays an important role in the implementation of the National Preparedness System (NPS) by supporting the building, sustainment, and delivery of core capabilities essential to achieving the National Preparedness Goal (NPG) of a secure and resilient Nation. Delivering core capabilities requires the combined effort of the whole community, rather than the exclusive effort of any single organization or level of government. The FY 2013 EMPG Program's allowable costs support efforts to build and sustain core capabilities across the Prevention, Protection, Mitigation, Response, and Recovery mission areas.

Examples of tangible outcomes from the EMPG Program include building and sustaining core capabilities through:

- •Building and sustaining core capabilities
- •Completion of the Threat and Hazard Identification and Risk Assessment (THIRA) process
- •Strengthening governance integration
- •Approved emergency plans
- •Development and maintenance of multi-year Training and Exercise Plans (TEPs)
- •Targeted training and verification of personnel capability
- •Whole community approach to security and emergency management.

Agency: Department of Emergency and Military Affairs

Grant/Project and Description	CFDA	Grantor	AFIS ID	2019 Received	2020 Est. Rev.	2021 Est. Rev.	Footnote(s)
<b>Emergency Management Performance Grants</b>	97.042	Department of Homeland Security	EMF2019EPX XXXX	0.0	5,385.8	1,792.8	3, 6
Performance Measures		<u>2019</u>	2020	2021			
Distribute grant funds for all counties for eligible emergency mar program costs within 30 days of receipt of documented eligible e	•	N/A	N/A 30	days			
Federal 50/50 match grant that subsidizes the development and si management program activities related to personnel costs, emerg general operating expenses.			7				
Flood Mitigation Assistance	97.029	Department of Homeland Security	EMF2019FME0 01	0.0	534.4	1,062.8	2, 3, 6

To assist States, Federally - recognized Indian tribal governments, and communities with the goal of reducing or eliminating claims under the National Flood Insurance Program (NFIP). DHS QHSR Goal 5.1, "Mitigate Hazards". This program also conforms to the definitions of the term "Mitigation" as defined in the National Preparedness Goal (NPG), in that this program supports those capabilities that are necessary to reduce loss of life and property by lessening the impact of disasters. Mitigation capabilities include, but are not limited to, community-wide risk reduction projects; efforts to improve the resilience of critical infrastructure and key resource lifelines; risk reduction for specific vulnerabilities from natural hazards; and initiatives to reduce future risks after a disaster has occurred.

Performance Measures	<u>2019</u>	<u>2020</u>	<u>2021</u>
Distribute grant funds for all counties for eligible costs within 30 days of receipt of documented eligible expenditures.	N/A	N/A	30 days
The FMA Grant Program funds pre-disaster flood mitigation projects, with the goal of reducing repetitive losses to structures insurable under the National Flood Insurance P	_		

Agency: Department of Emergency and Military Affairs

				2019	2020	2021
Grant/Project and Description	CFDA	Grantor	AFIS ID	Received	Est. Rev.	Est. Rev. Footnote(s)
Pre-Disaster Mitigation	97.047	Department of Homeland Security	EMF2019PC00 02	0.0	525.2	850.5 2, 3, 6

Funding under PDM for FY14 is uncertain at this time. FEMA will open an application period for the program once funds are appropriated in the FY 2014 DHS Appropriation Bill. If funds are appropriated, FEMA will post a notice of funding availability via grants.gov and open an application period at that time.

The objective of the program is to provide funding support to states, Indian tribal governments, territories, communities, and public colleges and universities for pre-disaster mitigation planning and projects primarily addressing natural hazards. This program promotes implementation of activities designed to reduce injuries, loss of life, and damage and destruction to property from natural hazards which is consistent with DHS QHSR Goal 5.1, "Mitigate Hazards".

Performance Measures	<u>2019</u>	<u>2020</u>	<u>2021</u>
Reimburse jurisdictions for project costs within 30 days of receipt of documented eligible expenditures.	N/A	N/A	30 days
The PDM Grant Program is a nationwide competitive grant program that was created to local and tribal governments to implement cost-effective hazard mitigation activities becocur. Funds awarded are project specific.			

Agency: Department of Emergency and Military Affairs

				2019	2020	2021
Grant/Project and Description	CFDA	Grantor	AFIS ID	Received	Est. Rev.	Est. Rev. Footnote(s)
<b>Emergency Management Performance Grants</b>	97.042	Department of Homeland Security	EMF2020EPX XXXX	0.0	0.0	5,385.8 2,5,6

The EMPG Program provides resources to assist state, local, tribal and territorial governments in preparing for all hazards, as authorized by the Robert T. Stafford Disaster Relief and Emergency Assistance Act, as amended (42 U.S.C. 5121 et seq.). Title VI of the Stafford Act authorizes FEMA to make grants for the purpose of providing a system of emergency preparedness for the protection of life and property in the United States from hazards and to vest responsibility for emergency preparedness jointly in the federal government and the states and their political subdivisions. The intent of the FY 2012 EMPG is to provide grant funding to assist state emergency management agencies in obtaining the resources required to support the National Preparedness Goal's (NPG's) associated mission areas and core capabilities. The federal government, through the EMPG Program, provides necessary direction, coordination, and guidance, and provides necessary assistance, as authorized in this title so that a comprehensive emergency preparedness system exists for all hazards.

The FY 2013 EMPG Program plays an important role in the implementation of the National Preparedness System (NPS) by supporting the building, sustainment, and delivery of core capabilities essential to achieving the National Preparedness Goal (NPG) of a secure and resilient Nation. Delivering core capabilities requires the combined effort of the whole community, rather than the exclusive effort of any single organization or level of government. The FY 2013 EMPG Program's allowable costs support efforts to build and sustain core capabilities across the Prevention, Protection, Mitigation, Response, and Recovery mission areas.

Examples of tangible outcomes from the EMPG Program include building and sustaining core capabilities through:

- •Building and sustaining core capabilities
- •Completion of the Threat and Hazard Identification and Risk Assessment (THIRA) process
- •Strengthening governance integration
- •Approved emergency plans
- •Development and maintenance of multi-year Training and Exercise Plans (TEPs)
- •Targeted training and verification of personnel capability
- •Whole community approach to security and emergency management.

Agency: Department of Emergency and Military Affairs

Grant/Project and Description CF	FDA	Grantor	AFIS ID		19 eived	2020 Est. Rev.	2021 Est. Rev.	Footnote(s)
Emergency Management Performance Grants 97.0	042	Department of Homeland Security	EMF2020E XXXX		0.0	0.0	5,385.8	2, 5, 6
Performance Measures		2019	<u>2020</u>	<u>2021</u>				
Distribute grant funds for all counties for eligible emergency management program costs within 30 days of receipt of documented eligible expenditu		N/A	N/A	N/A				
Federal 50/50 match grant that subsidizes the development and sustainme management program activities related to personnel costs, emergency plangeneral operating expenses.								

Agency: Department of Emergency and Military Affairs

				2019	2020	2021
Grant/Project and Description	CFDA	Grantor	AFIS ID	Received	Est. Rev.	Est. Rev. Footnote(s)
<b>Emergency Management Performance Grants</b>	97.042	Department of Homeland Security	EMW2016EP0 0009	0.0	39.7	0.0 2, 4, 6, 8, 11

The EMPG Program provides resources to assist state, local, tribal and territorial governments in preparing for all hazards, as authorized by the Robert T. Stafford Disaster Relief and Emergency Assistance Act, as amended (42 U.S.C. 5121 et seq.). Title VI of the Stafford Act authorizes FEMA to make grants for the purpose of providing a system of emergency preparedness for the protection of life and property in the United States from hazards and to vest responsibility for emergency preparedness jointly in the federal government and the states and their political subdivisions. The intent of the FY 2012 EMPG is to provide grant funding to assist state emergency management agencies in obtaining the resources required to support the National Preparedness Goal's (NPG's) associated mission areas and core capabilities. The federal government, through the EMPG Program, provides necessary direction, coordination, and guidance, and provides necessary assistance, as authorized in this title so that a comprehensive emergency preparedness system exists for all hazards.

The FY 2013 EMPG Program plays an important role in the implementation of the National Preparedness System (NPS) by supporting the building, sustainment, and delivery of core capabilities essential to achieving the National Preparedness Goal (NPG) of a secure and resilient Nation. Delivering core capabilities requires the combined effort of the whole community, rather than the exclusive effort of any single organization or level of government. The FY 2013 EMPG Program's allowable costs support efforts to build and sustain core capabilities across the Prevention, Protection, Mitigation, Response, and Recovery mission areas.

Examples of tangible outcomes from the EMPG Program include building and sustaining core capabilities through:

- •Building and sustaining core capabilities
- •Completion of the Threat and Hazard Identification and Risk Assessment (THIRA) process
- •Strengthening governance integration
- •Approved emergency plans
- •Development and maintenance of multi-year Training and Exercise Plans (TEPs)
- •Targeted training and verification of personnel capability
- •Whole community approach to security and emergency management.

Agency: Department of Emergency and Military Affairs

Grant/Project and Description	CFDA	Grantor	AFIS ID	2019 Received	2020 Est. Rev.	2021 Est. Rev.	Footnote(s)
<b>Emergency Management Performance Grants</b>	97.042	Department of Homeland Security	EMW2016EP 0009	0.0	39.7	0.0	2, 4, 6, 8, 11
Performance Measures		<u>2019</u>	2020	<u>2021</u>			
Distribute grant funds for all counties for eligible emergency mprogram costs within 30 days of receipt of documented eligible	_	12 days	N/A	N/A			
Federal 50/50 match grant that subsidizes the development and management program activities related to personnel costs, emergeneral operating expenses.			7				
Interagency Hazardous Materials Public Sector Training and Planning Grants	d 20.703	Department of Transportation	HMHMP0366 30100	1 0.0	0.0	0.0	2, 6

To increase State, local, territorial and Native American tribal effectiveness to safely and efficiently handle hazardous materials accidents and incidents; enhance implementation of the Emergency Planning and Community Right-to-Know Act of 1986 (EPCRA); and encourage a comprehensive approach to emergency planning and training by incorporating response to transportation standards.

Performance Measures	<u>2019</u>	2020	<u>2021</u>
Disburse reimbursements to counties for training and exercises within 30 days of receipt of expenditures.	N/A	N/A	N/A
Federal funding for this program is specifically for training and exercises related to Fed of Transportation throughout Arizona Counties.	leral Departme	nt	

Agency: Department of Emergency and Military Affairs

Grant/Project and Description	CFDA	Grantor	AFIS ID	2019 Received	2020 Est. Rev.	2021 Est. Rev.	Footnote(s)
Interagency Hazardous Materials Public Sector Training and Planning Grants	20.703	Department of Transportation	HMHMP05831 60100	63.7	0.0	0.0	1, 2, 6, 8
To increase State, local, territorial and Native American tribal effect materials accidents and incidents; enhance implementation of the En of 1986 (EPCRA); and encourage a comprehensive approach to emeto transportation standards.	nergency Planr	ning and Community Ri	ight-to-Know Act				
Performance Measures		<u>2019</u>	<u>2020</u> <u>2</u>	021			
Disburse reimbursements to counties for training and exercises wi receipt of expenditures.	thin 60 days of	f 30 days	N/A	N/A			
Federal funding for this program is specifically for training and excof Transportation throughout Arizona Counties.	ercises related	to Federal Department					
Hospital Preparedness Program (HPP) and Public Health Emergency Preparedness (PHEP) Aligned Cooperative Agreements	93.074	Department of Health and Human Services		15.0	0.0	0.0	1, 2, 6

The purpose of the 2012-2017 HPP-PHEP aligned programs cooperative agreement is to provide resources that support state, local, territorial, and tribal public health departments and healthcare systems/organizations in demonstrating measurable and sustainable progress toward achieving public health and healthcare emergency preparedness capabilities that promote prepared and resilient communities. [NOTE: For additional detailed information on the HPP program, please see CFDA 93.889. For additional detailed information on the PHEP program, please see CFDA 93.069].

Performance Measures	<u>2019</u>	2020	<u>2021</u>
Execution of funds	N/A	N/A	100%
Execution of funds.			

Agency: Department of Emergency and Military Affairs

				2019	2020	2021
Grant/Project and Description	CFDA	Grantor	AFIS ID	Received	Est. Rev.	Est. Rev. Footnote(s)
Homeland Security Grant Program	97.067	Department of Homeland Security	SHSGP150602	0.0	1.5	0.0 2,6

FY 2012 HSGP and THSGP provide grant funding to assist state and local governments in obtaining the resources required to support the National Preparedness Goal's (NPG's) associated mission areas and core capabilities. FY 2012 THSGP provides funding directly to eligible tribes to help strengthen the nation against risks associated with potential terrorist attacks. The FY 2012 HSGP is comprised of three interconnected grant programs:

- State Homeland Security Program (SHSP): SHSP supports the implementation of State Homeland Security Strategies to address the identified planning, organization, equipment, training, and exercise needs to prevent, protect against, mitigate, respond to, and recover from acts of terrorism and other catastrophic events.
- Urban Areas Security Initiative (UASI): The UASI program addresses the unique planning, organization, equipment, training, and exercise needs of high-threat, high-density Urban Areas, and assists them in building an enhanced and sustainable capacity to prevent, protect against, mitigate, respond to, and recover from acts of terrorism.
- Operation Stonegarden (OPSG): OPSG supports enhanced cooperation and coordination among local, tribal, territorial, State, and Federal law enforcement agencies in a joint mission to secure the United States' borders along routes of ingress from international borders to include travel corridors in States bordering Mexico and Canada, as well as States and territories with international water borders.

All three programs are founded on risk-driven, capabilities-based strategic plans. These strategic plans outline capability requirements and inform how available funding may be applied to manage risk. For these plans to be effective, government officials and elected leaders, working with the whole community, must consider how to sustain current capability levels and address potential shortfalls to prevent, protect, mitigate, respond to, and recover from disasters.

The FY 2013 HSGP plays an important role in the implementation of the National Preparedness System (NPS) by supporting the building, sustainment, and delivery of core capabilities essential to achieving the National Preparedness Goal (NPG) of a secure and resilient Nation. Delivering core capabilities requires the combined effort of the whole community, rather than the exclusive effort of any single organization or level of government. The FY 2013 HSGP's allowable costs support efforts to build and sustain core capabilities across the Prevention, Protection, Mitigation, Response, and Recovery mission areas by setting the following priorities and objectives:

Priority One: Implementation of the NPS and a Whole Community Approach to Homeland Security and Emergency Management

Agency: Department of Emergency and Military Affairs

				2019	2020	2021
Grant/Project and Description	CFDA	Grantor	AFIS ID	Received	Est. Rev.	Est. Rev. Footnote(s)
Homeland Security Grant Program	97.067	Department of Homeland Security	SHSGP150602	0.0	1.5	0.0 2,6

- •Objective One: Completion of the THIRA process in alignment with National Preparedness System guidance to identify the resources required to deliver core capabilities.
- •Objective Two: Conduct risk driven, capabilities-based planning through whole community councils and working groups.
- •Objective Three: Organization Typing of equipment, and credentialing and training of personnel.
- •Objective Four: Sustaining Capabilities.

Priority Two: Building and Sustaining Law Enforcement Terrorism Prevention Capabilities

•Objective One: Nationwide Suspicious Activity Reporting Initiative (NSI)

Priority Three: Maturation and Enhancement of State and Major Urban Area Fusion Centers

Objective One: Baseline Capabilities.Objective Two: Analytic Capabilities.

The Department of Homeland Security Appropriations Act, 2013 (Public Law 113-6) authorized additional funding allocated at the discretion of the Secretary of the Department Homeland Security, to support appropriated programs in FY 2013. DHS has augmented the SHSP and UASI grant programs in FY 2013 by allocating an additional \$163.4 million to support the following priority areas:

Priority Four: Innovation and Sustained Support for the National Campaign for Preparedness

•Objective One: Foster individual and community preparedness and resilience by identifying needs; mobilizing partners; and creating innovative and effective solutions that can be grown, sustained, and replicated.

Priority Five: Improve Immediate Emergency Victim Care at Mass Casualty Events

- •Objective One: Improve emergency care to victims of mass casualty events, including mass shootings.
- •Objective Two: Improve community first aid training.

Minimum funding amounts are not prescribed by the Department for these priorities; however grantees are expected to support state, local, and regional efforts in achieving the desired outcomes of one or more of these priorities.

Agency: Department of Emergency and Military Affairs

Grant/Project and Description	CFDA	Grantor	AFIS I		019 eived	2020 Est. Rev.	2021 Est. Rev.	Footnote(s)
Homeland Security Grant Program	97.067	Department of Homeland Security	SHSGP15	50602	0.0	1.5	0.0	2, 6
Performance Measures		<u>2019</u>	<u>2020</u>	<u>2021</u>				
Reimburse agencies eligible for grant monies within 30 days of a supporting documentation. Instructor payments are made in an a days.	•	60 days	N/A	N/A				
Federal funding for this program is specifically for training and throughout Arizona Counties.	exercises related	d to Homeland Security						

Agency: Department of Emergency and Military Affairs

				2019	2020	2021
Grant/Project and Description	CFDA	Grantor	AFIS ID	Received	Est. Rev.	Est. Rev. Footnote(s)
Homeland Security Grant Program	97.067	Department of Homeland Security	SHSGP160602	251.9	9.2	0.0 1, 2, 6

FY 2012 HSGP and THSGP provide grant funding to assist state and local governments in obtaining the resources required to support the National Preparedness Goal's (NPG's) associated mission areas and core capabilities. FY 2012 THSGP provides funding directly to eligible tribes to help strengthen the nation against risks associated with potential terrorist attacks. The FY 2012 HSGP is comprised of three interconnected grant programs:

- State Homeland Security Program (SHSP): SHSP supports the implementation of State Homeland Security Strategies to address the identified planning, organization, equipment, training, and exercise needs to prevent, protect against, mitigate, respond to, and recover from acts of terrorism and other catastrophic events.
- Urban Areas Security Initiative (UASI): The UASI program addresses the unique planning, organization, equipment, training, and exercise needs of high-threat, high-density Urban Areas, and assists them in building an enhanced and sustainable capacity to prevent, protect against, mitigate, respond to, and recover from acts of terrorism.
- Operation Stonegarden (OPSG): OPSG supports enhanced cooperation and coordination among local, tribal, territorial, State, and Federal law enforcement agencies in a joint mission to secure the United States' borders along routes of ingress from international borders to include travel corridors in States bordering Mexico and Canada, as well as States and territories with international water borders.

All three programs are founded on risk-driven, capabilities-based strategic plans. These strategic plans outline capability requirements and inform how available funding may be applied to manage risk. For these plans to be effective, government officials and elected leaders, working with the whole community, must consider how to sustain current capability levels and address potential shortfalls to prevent, protect, mitigate, respond to, and recover from disasters.

The FY 2013 HSGP plays an important role in the implementation of the National Preparedness System (NPS) by supporting the building, sustainment, and delivery of core capabilities essential to achieving the National Preparedness Goal (NPG) of a secure and resilient Nation. Delivering core capabilities requires the combined effort of the whole community, rather than the exclusive effort of any single organization or level of government. The FY 2013 HSGP's allowable costs support efforts to build and sustain core capabilities across the Prevention, Protection, Mitigation, Response, and Recovery mission areas by setting the following priorities and objectives:

Priority One: Implementation of the NPS and a Whole Community Approach to Homeland Security and Emergency Management

Agency: Department of Emergency and Military Affairs

				2019	2020	2021
Grant/Project and Description	CFDA	Grantor	AFIS ID	Received	Est. Rev.	Est. Rev. Footnote(s)
Homeland Security Grant Program	97.067	Department of Homeland Security	SHSGP160602	251.9	9.2	0.0 1, 2, 6

- •Objective One: Completion of the THIRA process in alignment with National Preparedness System guidance to identify the resources required to deliver core capabilities.
- •Objective Two: Conduct risk driven, capabilities-based planning through whole community councils and working groups.
- •Objective Three: Organization Typing of equipment, and credentialing and training of personnel.
- •Objective Four: Sustaining Capabilities.

Priority Two: Building and Sustaining Law Enforcement Terrorism Prevention Capabilities

•Objective One: Nationwide Suspicious Activity Reporting Initiative (NSI)

Priority Three: Maturation and Enhancement of State and Major Urban Area Fusion Centers

Objective One: Baseline Capabilities.Objective Two: Analytic Capabilities.

The Department of Homeland Security Appropriations Act, 2013 (Public Law 113-6) authorized additional funding allocated at the discretion of the Secretary of the Department Homeland Security, to support appropriated programs in FY 2013. DHS has augmented the SHSP and UASI grant programs in FY 2013 by allocating an additional \$163.4 million to support the following priority areas:

Priority Four: Innovation and Sustained Support for the National Campaign for Preparedness

•Objective One: Foster individual and community preparedness and resilience by identifying needs; mobilizing partners; and creating innovative and effective solutions that can be grown, sustained, and replicated.

Priority Five: Improve Immediate Emergency Victim Care at Mass Casualty Events

- •Objective One: Improve emergency care to victims of mass casualty events, including mass shootings.
- •Objective Two: Improve community first aid training.

Minimum funding amounts are not prescribed by the Department for these priorities; however grantees are expected to support state, local, and regional efforts in achieving the desired outcomes of one or more of these priorities.

Agency: Department of Emergency and Military Affairs

Grant/Project and Description	CFDA	Grantor	AFIS I		019 eived	2020 Est. Rev.	2021 Est. Rev.	Footnote(s)
Homeland Security Grant Program	97.067	Department of Homeland Security	SHSGP16	50602	251.9	9.2	0.0	1, 2, 6
Performance Measures		<u>2019</u>	<u>2020</u>	<u>2021</u>				
Reimburse agencies eligible for grant monies within 30 days of r supporting documentation. Instructor payments are made in an a days.		60 days	N/A	N/A				
Federal funding for this program is specifically for training and ethroughout Arizona Counties.	exercises related	d to Homeland Security						

Agency: Department of Emergency and Military Affairs

				2019	2020	2021
Grant/Project and Description	CFDA	Grantor	AFIS ID	Received	Est. Rev.	Est. Rev. Footnote(s)
Homeland Security Grant Program	97.067	Department of Homeland Security	SHSGP1706020	129.3	357.5	0.0 1, 2, 6

FY 2012 HSGP and THSGP provide grant funding to assist state and local governments in obtaining the resources required to support the National Preparedness Goal's (NPG's) associated mission areas and core capabilities. FY 2012 THSGP provides funding directly to eligible tribes to help strengthen the nation against risks associated with potential terrorist attacks. The FY 2012 HSGP is comprised of three interconnected grant programs:

- State Homeland Security Program (SHSP): SHSP supports the implementation of State Homeland Security Strategies to address the identified planning, organization, equipment, training, and exercise needs to prevent, protect against, mitigate, respond to, and recover from acts of terrorism and other catastrophic events.
- Urban Areas Security Initiative (UASI): The UASI program addresses the unique planning, organization, equipment, training, and exercise needs of high-threat, high-density Urban Areas, and assists them in building an enhanced and sustainable capacity to prevent, protect against, mitigate, respond to, and recover from acts of terrorism.
- Operation Stonegarden (OPSG): OPSG supports enhanced cooperation and coordination among local, tribal, territorial, State, and Federal law enforcement agencies in a joint mission to secure the United States' borders along routes of ingress from international borders to include travel corridors in States bordering Mexico and Canada, as well as States and territories with international water borders.

All three programs are founded on risk-driven, capabilities-based strategic plans. These strategic plans outline capability requirements and inform how available funding may be applied to manage risk. For these plans to be effective, government officials and elected leaders, working with the whole community, must consider how to sustain current capability levels and address potential shortfalls to prevent, protect, mitigate, respond to, and recover from disasters.

The FY 2013 HSGP plays an important role in the implementation of the National Preparedness System (NPS) by supporting the building, sustainment, and delivery of core capabilities essential to achieving the National Preparedness Goal (NPG) of a secure and resilient Nation. Delivering core capabilities requires the combined effort of the whole community, rather than the exclusive effort of any single organization or level of government. The FY 2013 HSGP's allowable costs support efforts to build and sustain core capabilities across the Prevention, Protection, Mitigation, Response, and Recovery mission areas by setting the following priorities and objectives:

Priority One: Implementation of the NPS and a Whole Community Approach to Homeland Security and Emergency Management

Agency: Department of Emergency and Military Affairs

				2019	2020	2021
Grant/Project and Description	CFDA	Grantor	AFIS ID	Received	Est. Rev.	Est. Rev. Footnote(s)
Homeland Security Grant Program	97.067	Department of Homeland Security	SHSGP1706020	129.3	357.5	0.0 1, 2, 6

- •Objective One: Completion of the THIRA process in alignment with National Preparedness System guidance to identify the resources required to deliver core capabilities.
- •Objective Two: Conduct risk driven, capabilities-based planning through whole community councils and working groups.
- •Objective Three: Organization Typing of equipment, and credentialing and training of personnel.
- •Objective Four: Sustaining Capabilities.

Priority Two: Building and Sustaining Law Enforcement Terrorism Prevention Capabilities

•Objective One: Nationwide Suspicious Activity Reporting Initiative (NSI)

Priority Three: Maturation and Enhancement of State and Major Urban Area Fusion Centers

Objective One: Baseline Capabilities.Objective Two: Analytic Capabilities.

The Department of Homeland Security Appropriations Act, 2013 (Public Law 113-6) authorized additional funding allocated at the discretion of the Secretary of the Department Homeland Security, to support appropriated programs in FY 2013. DHS has augmented the SHSP and UASI grant programs in FY 2013 by allocating an additional \$163.4 million to support the following priority areas:

Priority Four: Innovation and Sustained Support for the National Campaign for Preparedness

•Objective One: Foster individual and community preparedness and resilience by identifying needs; mobilizing partners; and creating innovative and effective solutions that can be grown, sustained, and replicated.

Priority Five: Improve Immediate Emergency Victim Care at Mass Casualty Events

- •Objective One: Improve emergency care to victims of mass casualty events, including mass shootings.
- •Objective Two: Improve community first aid training.

Minimum funding amounts are not prescribed by the Department for these priorities; however grantees are expected to support state, local, and regional efforts in achieving the desired outcomes of one or more of these priorities.

Agency: Department of Emergency and Military Affairs

Grant/Project and Description	CFDA	Grantor	AFIS I		019 eived	2020 Est. Rev.	2021 Est. Rev.	Footnote(s)
Homeland Security Grant Program	97.067	Department of Homeland Security	SHSGP170	06020	129.3	357.5	0.0	1, 2, 6
Performance Measures		<u>2019</u>	<u>2020</u>	<u>2021</u>				
Reimburse agencies eligible for grant monies within 30 days of resupporting documentation. Instructor payments are made in an a days.		N/A	25 days	30 days				
Federal funding for this program is specifically for training and e throughout Arizona Counties.	exercises related	l to Homeland Security						

Agency: Department of Emergency and Military Affairs

				2019	2020	2021
Grant/Project and Description	CFDA	Grantor	AFIS ID	Received	Est. Rev.	Est. Rev. Footnote(s)
Homeland Security Grant Program	97.067	Department of Homeland Security	SHSGP180602	0.0	507.7	0.0 1, 2, 3, 6

FY 2012 HSGP and THSGP provide grant funding to assist state and local governments in obtaining the resources required to support the National Preparedness Goal's (NPG's) associated mission areas and core capabilities. FY 2012 THSGP provides funding directly to eligible tribes to help strengthen the nation against risks associated with potential terrorist attacks. The FY 2012 HSGP is comprised of three interconnected grant programs:

- State Homeland Security Program (SHSP): SHSP supports the implementation of State Homeland Security Strategies to address the identified planning, organization, equipment, training, and exercise needs to prevent, protect against, mitigate, respond to, and recover from acts of terrorism and other catastrophic events.
- Urban Areas Security Initiative (UASI): The UASI program addresses the unique planning, organization, equipment, training, and exercise needs of high-threat, high-density Urban Areas, and assists them in building an enhanced and sustainable capacity to prevent, protect against, mitigate, respond to, and recover from acts of terrorism.
- Operation Stonegarden (OPSG): OPSG supports enhanced cooperation and coordination among local, tribal, territorial, State, and Federal law enforcement agencies in a joint mission to secure the United States' borders along routes of ingress from international borders to include travel corridors in States bordering Mexico and Canada, as well as States and territories with international water borders.

All three programs are founded on risk-driven, capabilities-based strategic plans. These strategic plans outline capability requirements and inform how available funding may be applied to manage risk. For these plans to be effective, government officials and elected leaders, working with the whole community, must consider how to sustain current capability levels and address potential shortfalls to prevent, protect, mitigate, respond to, and recover from disasters.

The FY 2013 HSGP plays an important role in the implementation of the National Preparedness System (NPS) by supporting the building, sustainment, and delivery of core capabilities essential to achieving the National Preparedness Goal (NPG) of a secure and resilient Nation. Delivering core capabilities requires the combined effort of the whole community, rather than the exclusive effort of any single organization or level of government. The FY 2013 HSGP's allowable costs support efforts to build and sustain core capabilities across the Prevention, Protection, Mitigation, Response, and Recovery mission areas by setting the following priorities and objectives:

Priority One: Implementation of the NPS and a Whole Community Approach to Homeland Security and Emergency Management

Agency: Department of Emergency and Military Affairs

				2019	2020	2021
Grant/Project and Description	CFDA	Grantor	AFIS ID	Received	Est. Rev.	Est. Rev. Footnote(s)
Homeland Security Grant Program	97.067	Department of Homeland Security	SHSGP180602	0.0	507.7	0.0 1, 2, 3, 6

- •Objective One: Completion of the THIRA process in alignment with National Preparedness System guidance to identify the resources required to deliver core capabilities.
- •Objective Two: Conduct risk driven, capabilities-based planning through whole community councils and working groups.
- •Objective Three: Organization Typing of equipment, and credentialing and training of personnel.
- •Objective Four: Sustaining Capabilities.

Priority Two: Building and Sustaining Law Enforcement Terrorism Prevention Capabilities

•Objective One: Nationwide Suspicious Activity Reporting Initiative (NSI)

Priority Three: Maturation and Enhancement of State and Major Urban Area Fusion Centers

Objective One: Baseline Capabilities.Objective Two: Analytic Capabilities.

The Department of Homeland Security Appropriations Act, 2013 (Public Law 113-6) authorized additional funding allocated at the discretion of the Secretary of the Department Homeland Security, to support appropriated programs in FY 2013. DHS has augmented the SHSP and UASI grant programs in FY 2013 by allocating an additional \$163.4 million to support the following priority areas:

Priority Four: Innovation and Sustained Support for the National Campaign for Preparedness

•Objective One: Foster individual and community preparedness and resilience by identifying needs; mobilizing partners; and creating innovative and effective solutions that can be grown, sustained, and replicated.

Priority Five: Improve Immediate Emergency Victim Care at Mass Casualty Events

- •Objective One: Improve emergency care to victims of mass casualty events, including mass shootings.
- •Objective Two: Improve community first aid training.

Minimum funding amounts are not prescribed by the Department for these priorities; however grantees are expected to support state, local, and regional efforts in achieving the desired outcomes of one or more of these priorities.

Agency: Department of Emergency and Military Affairs

Grant/Project and Description	CFDA	Grantor	AFIS		2019 eceived	2020 Est. Rev.	Est. Rev.	Footnote(s)
Homeland Security Grant Program	97.067	Department of Homeland Security	SHSGP1	80602	0.0	507.7	0.0	1, 2, 3, 6
Performance Measures		<u>2019</u>	<u>2020</u>	<u>2021</u>				
Reimburse agencies eligible for grant monies within 30 days of supporting documentation. Instructor payments are made in an adays.		N/A	N/A	30 days	1			
Federal funding for this program is specifically for training and throughout Arizona Counties.	exercises related	d to Homeland Security						

Agency: Department of Emergency and Military Affairs

				2019	2020	2021
Grant/Project and Description	CFDA	Grantor	AFIS ID	Received	Est. Rev.	Est. Rev. Footnote(s)
Homeland Security Grant Program	97.067	Department of Homeland Security	SHSGP190602	0.0	0.0	507.7 1, 2, 5, 6

FY 2012 HSGP and THSGP provide grant funding to assist state and local governments in obtaining the resources required to support the National Preparedness Goal's (NPG's) associated mission areas and core capabilities. FY 2012 THSGP provides funding directly to eligible tribes to help strengthen the nation against risks associated with potential terrorist attacks. The FY 2012 HSGP is comprised of three interconnected grant programs:

- State Homeland Security Program (SHSP): SHSP supports the implementation of State Homeland Security Strategies to address the identified planning, organization, equipment, training, and exercise needs to prevent, protect against, mitigate, respond to, and recover from acts of terrorism and other catastrophic events.
- Urban Areas Security Initiative (UASI): The UASI program addresses the unique planning, organization, equipment, training, and exercise needs of high-threat, high-density Urban Areas, and assists them in building an enhanced and sustainable capacity to prevent, protect against, mitigate, respond to, and recover from acts of terrorism.
- Operation Stonegarden (OPSG): OPSG supports enhanced cooperation and coordination among local, tribal, territorial, State, and Federal law enforcement agencies in a joint mission to secure the United States' borders along routes of ingress from international borders to include travel corridors in States bordering Mexico and Canada, as well as States and territories with international water borders.

All three programs are founded on risk-driven, capabilities-based strategic plans. These strategic plans outline capability requirements and inform how available funding may be applied to manage risk. For these plans to be effective, government officials and elected leaders, working with the whole community, must consider how to sustain current capability levels and address potential shortfalls to prevent, protect, mitigate, respond to, and recover from disasters.

The FY 2013 HSGP plays an important role in the implementation of the National Preparedness System (NPS) by supporting the building, sustainment, and delivery of core capabilities essential to achieving the National Preparedness Goal (NPG) of a secure and resilient Nation. Delivering core capabilities requires the combined effort of the whole community, rather than the exclusive effort of any single organization or level of government. The FY 2013 HSGP's allowable costs support efforts to build and sustain core capabilities across the Prevention, Protection, Mitigation, Response, and Recovery mission areas by setting the following priorities and objectives:

Priority One: Implementation of the NPS and a Whole Community Approach to Homeland Security and Emergency Management

Agency: Department of Emergency and Military Affairs

				2019	2020	2021	
Grant/Project and Description	CFDA	Grantor	AFIS ID	Received	Est. Rev.	Est. Rev.	Footnote(s)
Homeland Security Grant Program	97.067	Department of Homeland Security	SHSGP190602	0.0	0.0	507.7	1, 2, 5, 6

- •Objective One: Completion of the THIRA process in alignment with National Preparedness System guidance to identify the resources required to deliver core capabilities.
- •Objective Two: Conduct risk driven, capabilities-based planning through whole community councils and working groups.
- •Objective Three: Organization Typing of equipment, and credentialing and training of personnel.
- •Objective Four: Sustaining Capabilities.

Priority Two: Building and Sustaining Law Enforcement Terrorism Prevention Capabilities

•Objective One: Nationwide Suspicious Activity Reporting Initiative (NSI)

Priority Three: Maturation and Enhancement of State and Major Urban Area Fusion Centers

Objective One: Baseline Capabilities.Objective Two: Analytic Capabilities.

The Department of Homeland Security Appropriations Act, 2013 (Public Law 113-6) authorized additional funding allocated at the discretion of the Secretary of the Department Homeland Security, to support appropriated programs in FY 2013. DHS has augmented the SHSP and UASI grant programs in FY 2013 by allocating an additional \$163.4 million to support the following priority areas:

Priority Four: Innovation and Sustained Support for the National Campaign for Preparedness

•Objective One: Foster individual and community preparedness and resilience by identifying needs; mobilizing partners; and creating innovative and effective solutions that can be grown, sustained, and replicated.

Priority Five: Improve Immediate Emergency Victim Care at Mass Casualty Events

- •Objective One: Improve emergency care to victims of mass casualty events, including mass shootings.
- •Objective Two: Improve community first aid training.

Minimum funding amounts are not prescribed by the Department for these priorities; however grantees are expected to support state, local, and regional efforts in achieving the desired outcomes of one or more of these priorities.

Agency: Department of Emergency and Military Affairs

Grant/Project and Description	CFDA	Grantor	AFIS I		019 eived	2020 Est. Rev.	2021 Est. Rev.	Footnote(s)
Homeland Security Grant Program	97.067	Department of Homeland Security	SHSGP19	90602	0.0	0.0	507.7	1, 2, 5, 6
Performance Measures		<u>2019</u>	<u>2020</u>	<u>2021</u>				
Reimburse agencies eligible for grant monies within 30 days of a supporting documentation. Instructor payments are made in an a days.		N/A	N/A	N/A				
Federal funding for this program is specifically for training and throughout Arizona Counties.	exercises related	d to Homeland Security						

Agency: Department of Emergency and Military Affairs

				2019	2020	2021	
Grant/Project and Description	CFDA	Grantor	AFIS ID	Received	Est. Rev.	Est. Rev. Foo	otnote(s)
National Guard Military Operations and Maintenance (O&M) Projects	12.401	Department of Defense	W912L2112100	10,145.1	12,409.4	10,522.9 6	

Provide funding for the States through cooperative agreements to support the operations and maintenance of Army National Guard (ARNG) and Air National Guard (ANG) facilities and provide authorized service support activities to National Guard units and personnel through assistance awards listed below.a. ARNG Real Property O&M Projects (RPOMA) provide support for authorized facilities for leases, real property services, real property maintenance, and O & M minor construction projects, b. ARNG Environmental Programs Resources Management - for services provided to accomplish environmental actions such as Environmental Compliance/Corrective Projects, Environmental and Program Management. c. ARNG Security Guard Activities – for security services provided at authorized facilities. d. ARNG Electronic Security System Installation - services to maintain Joint Services Interior Intrusion Detection Systems (J-SIIDS), Commercial Intrusion Detection Systems (CIDS), Exterior Instruction Detection Systems and Closed Circuit Television (CCTV) used for security surveillance and associated on site and off site remote monitoring equipment at authorized facilities, e. ARNG Telecommunications - services provided for installation telecommunication activities, f. ARNG Aviation Training Base Operation - services provided for Air Traffic Control (ATC), Airport Agreements management and Aircraft Rescue Fire Fighting (AFF). g. ARNG Sustainable Range Program - services provided for range operations, range maintenance, leases, rentals and equipment at authorized ranges and training lands. h. ARNG Full Time Dining Facility Operations - services provided for Food Service Operations at authorized ARNG training sites. i. Office of the Chief - Administrative Services Activities - services provided for printing and duplication, mail distribution and records management services. j. ARNG Surface Petroleum – support services provided for ARNG surface vehicle and equipment fuel, k. ARNG Aviation Reimbursable Maintenance Operations - support provided for aviation reimbursable maintenance operations to include the maintenance, fabrication, and/or repair of aircraft, aircraft subassemblies, and systems.

l. ARNG Distributed Learning Program- services provided for the operation and management of linked Distance Learning centers using information technology (audio/video telecommunications) to train National Guard personnel. m. ARNG Anti-Terrorism Program Manager Activities- services provided in support of security and anti-terrorism prevention measures in State ARNG facilities. n. ANG Facilities Operations & Maintenance (FOMA) Activities - services provided at authorized facilities for leases, real property operations, real property maintenance and repair, and O & M minor construction costs. o, ANG Environmental Program Management- services provided to accomplish environmental compliance/corrective projects, environmental services, program management, hazardous waste management, environmental planning activities and natural resources actions. p. ANG Security Guard - services in rendering security guard activities at authorized facilities. q. ANG Fire Protection Activities - services provided for authorized fire protection activities. r. ANG Natural and Cultural Resources Management - for Natural and Cultural resource Management projects to comply with environmental laws,

Agency: Department of Emergency and Military Affairs

				2019	2020	2021	
Grant/Project and Description	CFDA	Grantor	AFIS ID	Received	Est. Rev.	Est. Rev. Footn	ote(s)
National Guard Military Operations and Maintenance (O&M) Projects	12.401	Department of Defense	W912L2112100	10,145.1	12,409.4	10,522.9 6	

conserve and restore the environment.s. ANG Air Traffic Control Activities - service provided to perform non-approach control air traffic control and aviation weather observing/reporting. t. ANG Logistics Facilities - services provided for painting NG aircraft and related administrative support. u. ANG Services Resources Management – services provided by employees for training, lodging and food service activities (cooks, custodial support and food service accounting) at authorized locations. v. ANG Combat Readiness Training Center (CRTC) Base Operating Support- services provided for CRTC operations at authorized ANG centers.

Performance Measures	<u>2019</u>	<u>2020</u>	<u>2021</u>
Execution Rate	97.1%	98%	95%
To execute 95% or more of the entire award.			

Agency: Department of Emergency and Military Affairs

				2019	2020	2021	
Grant/Project and Description	CFDA	Grantor	AFIS ID	Received	Est. Rev.	Est. Rev. F	ootnote(s)
National Guard Military Operations and Maintenance (O&M)	12.401	Department of Defense	W912L2112100	12,657.6	16,825.6	10,787.3	
Projects			1A				

Provide funding for the States through cooperative agreements to support the operations and maintenance of Army National Guard (ARNG) and Air National Guard (ANG) facilities and provide authorized service support activities to National Guard units and personnel through assistance awards listed below.a. ARNG Real Property O&M Projects (RPOMA) provide support for authorized facilities for leases, real property services, real property maintenance, and O & M minor construction projects, b. ARNG Environmental Programs Resources Management - for services provided to accomplish environmental actions such as Environmental Compliance/Corrective Projects, Environmental and Program Management. c. ARNG Security Guard Activities – for security services provided at authorized facilities. d. ARNG Electronic Security System Installation - services to maintain Joint Services Interior Intrusion Detection Systems (J-SIIDS), Commercial Intrusion Detection Systems (CIDS), Exterior Instruction Detection Systems and Closed Circuit Television (CCTV) used for security surveillance and associated on site and off site remote monitoring equipment at authorized facilities, e. ARNG Telecommunications - services provided for installation telecommunication activities, f. ARNG Aviation Training Base Operation - services provided for Air Traffic Control (ATC), Airport Agreements management and Aircraft Rescue Fire Fighting (AFF). g. ARNG Sustainable Range Program - services provided for range operations, range maintenance, leases, rentals and equipment at authorized ranges and training lands. h. ARNG Full Time Dining Facility Operations - services provided for Food Service Operations at authorized ARNG training sites. i. Office of the Chief - Administrative Services Activities - services provided for printing and duplication, mail distribution and records management services. j. ARNG Surface Petroleum – support services provided for ARNG surface vehicle and equipment fuel, k. ARNG Aviation Reimbursable Maintenance Operations - support provided for aviation reimbursable maintenance operations to include the maintenance, fabrication, and/or repair of aircraft, aircraft subassemblies, and systems.

l. ARNG Distributed Learning Program- services provided for the operation and management of linked Distance Learning centers using information technology (audio/video telecommunications) to train National Guard personnel. m. ARNG Anti-Terrorism Program Manager Activities- services provided in support of security and anti-terrorism prevention measures in State ARNG facilities. n. ANG Facilities Operations & Maintenance (FOMA) Activities - services provided at authorized facilities for leases, real property operations, real property maintenance and repair, and O & M minor construction costs. o, ANG Environmental Program Management- services provided to accomplish environmental compliance/corrective projects, environmental services, program management, hazardous waste management, environmental planning activities and natural resources actions. p. ANG Security Guard - services in rendering security guard activities at authorized facilities. q. ANG Fire Protection Activities - services provided for authorized fire protection activities. r. ANG Natural and Cultural Resources Management - for Natural and Cultural resource Management projects to comply with environmental laws,

Agency: Department of Emergency and Military Affairs

				2019	2020	2021
Grant/Project and Description	CFDA	Grantor	AFIS ID	Received	Est. Rev.	Est. Rev. Footnote(s)
National Guard Military Operations and Maintenance (O&M) Projects	12.401	Department of Defense	W912L2112100 1A	12,657.6	16,825.6	10,787.3

conserve and restore the environment.s. ANG Air Traffic Control Activities - service provided to perform non-approach control air traffic control and aviation weather observing/reporting. t. ANG Logistics Facilities - services provided for painting NG aircraft and related administrative support. u. ANG Services Resources Management – services provided by employees for training, lodging and food service activities (cooks, custodial support and food service accounting) at authorized locations. v. ANG Combat Readiness Training Center (CRTC) Base Operating Support- services provided for CRTC operations at authorized ANG centers.

Performance Measures	<u>2019</u>	2020	<u>2021</u>
Execution Rate	96.9%	99.7%	95%
To execute 95% or more of the entire award.			

Agency: Department of Emergency and Military Affairs

				2019	2020	2021	
Grant/Project and Description	CFDA	Grantor	AFIS ID	Received	Est. Rev.	Est. Rev. Footnote	2(s)
National Guard Military Operations and Maintenance (O&M)	12.401	Department of Defense	W912L2112100	1,736.6	4,149.1	5,333.0	
Proiects		•	2	,	ŕ	,	

Provide funding for the States through cooperative agreements to support the operations and maintenance of Army National Guard (ARNG) and Air National Guard (ANG) facilities and provide authorized service support activities to National Guard units and personnel through assistance awards listed below.a. ARNG Real Property O&M Projects (RPOMA) provide support for authorized facilities for leases, real property services, real property maintenance, and O & M minor construction projects, b. ARNG Environmental Programs Resources Management - for services provided to accomplish environmental actions such as Environmental Compliance/Corrective Projects, Environmental and Program Management. c. ARNG Security Guard Activities – for security services provided at authorized facilities. d. ARNG Electronic Security System Installation - services to maintain Joint Services Interior Intrusion Detection Systems (J-SIIDS), Commercial Intrusion Detection Systems (CIDS), Exterior Instruction Detection Systems and Closed Circuit Television (CCTV) used for security surveillance and associated on site and off site remote monitoring equipment at authorized facilities, e. ARNG Telecommunications - services provided for installation telecommunication activities, f. ARNG Aviation Training Base Operation - services provided for Air Traffic Control (ATC), Airport Agreements management and Aircraft Rescue Fire Fighting (AFF). g. ARNG Sustainable Range Program - services provided for range operations, range maintenance, leases, rentals and equipment at authorized ranges and training lands. h. ARNG Full Time Dining Facility Operations - services provided for Food Service Operations at authorized ARNG training sites. i. Office of the Chief - Administrative Services Activities - services provided for printing and duplication, mail distribution and records management services. j. ARNG Surface Petroleum – support services provided for ARNG surface vehicle and equipment fuel, k. ARNG Aviation Reimbursable Maintenance Operations - support provided for aviation reimbursable maintenance operations to include the maintenance, fabrication, and/or repair of aircraft, aircraft subassemblies, and systems.

l. ARNG Distributed Learning Program- services provided for the operation and management of linked Distance Learning centers using information technology (audio/video telecommunications) to train National Guard personnel. m. ARNG Anti-Terrorism Program Manager Activities- services provided in support of security and anti-terrorism prevention measures in State ARNG facilities. n. ANG Facilities Operations & Maintenance (FOMA) Activities - services provided at authorized facilities for leases, real property operations, real property maintenance and repair, and O & M minor construction costs. o, ANG Environmental Program Management- services provided to accomplish environmental compliance/corrective projects, environmental services, program management, hazardous waste management, environmental planning activities and natural resources actions. p. ANG Security Guard - services in rendering security guard activities at authorized facilities. q. ANG Fire Protection Activities - services provided for authorized fire protection activities. r. ANG Natural and Cultural Resources Management - for Natural and Cultural resource Management projects to comply with environmental laws,

Agency: Department of Emergency and Military Affairs

				2019	2020	2021
Grant/Project and Description	CFDA	Grantor	AFIS ID	Received	Est. Rev.	Est. Rev. Footnote(s)
National Guard Military Operations and Maintenance (O&M) Projects	12.401	Department of Defense	W912L2112100	1,736.6	4,149.1	5,333.0

conserve and restore the environment.s. ANG Air Traffic Control Activities - service provided to perform non-approach control air traffic control and aviation weather observing/reporting. t. ANG Logistics Facilities - services provided for painting NG aircraft and related administrative support. u. ANG Services Resources Management – services provided by employees for training, lodging and food service activities (cooks, custodial support and food service accounting) at authorized locations. v. ANG Combat Readiness Training Center (CRTC) Base Operating Support- services provided for CRTC operations at authorized ANG centers.

Performance Measures	<u>2019</u>	2020	<u>2021</u>
Execution Rate	100%	100%	95%
To execute 95% or more of the entire award.			

Agency: Department of Emergency and Military Affairs

				2019	2020	2021
Grant/Project and Description	CFDA	Grantor	AFIS ID	Received	Est. Rev.	Est. Rev. Footnote(s)
National Guard Military Operations and Maintenance (O&M) Projects	12.401	Department of Defense	W912L2112100 2A	1,823.7	728.8	0.0

Provide funding for the States through cooperative agreements to support the operations and maintenance of Army National Guard (ARNG) and Air National Guard (ANG) facilities and provide authorized service support activities to National Guard units and personnel through assistance awards listed below.a. ARNG Real Property O&M Projects (RPOMA) provide support for authorized facilities for leases, real property services, real property maintenance, and O & M minor construction projects, b. ARNG Environmental Programs Resources Management - for services provided to accomplish environmental actions such as Environmental Compliance/Corrective Projects, Environmental and Program Management. c. ARNG Security Guard Activities – for security services provided at authorized facilities. d. ARNG Electronic Security System Installation - services to maintain Joint Services Interior Intrusion Detection Systems (J-SIIDS), Commercial Intrusion Detection Systems (CIDS), Exterior Instruction Detection Systems and Closed Circuit Television (CCTV) used for security surveillance and associated on site and off site remote monitoring equipment at authorized facilities. e. ARNG Telecommunications - services provided for installation telecommunication activities, f. ARNG Aviation Training Base Operation - services provided for Air Traffic Control (ATC), Airport Agreements management and Aircraft Rescue Fire Fighting (AFF). g. ARNG Sustainable Range Program - services provided for range operations, range maintenance, leases, rentals and equipment at authorized ranges and training lands. h. ARNG Full Time Dining Facility Operations - services provided for Food Service Operations at authorized ARNG training sites. i. Office of the Chief - Administrative Services Activities - services provided for printing and duplication, mail distribution and records management services. j. ARNG Surface Petroleum – support services provided for ARNG surface vehicle and equipment fuel, k. ARNG Aviation Reimbursable Maintenance Operations - support provided for aviation reimbursable maintenance operations to include the maintenance, fabrication, and/or repair of aircraft, aircraft subassemblies, and systems.

l. ARNG Distributed Learning Program- services provided for the operation and management of linked Distance Learning centers using information technology (audio/video telecommunications) to train National Guard personnel. m. ARNG Anti-Terrorism Program Manager Activities- services provided in support of security and anti-terrorism prevention measures in State ARNG facilities. n. ANG Facilities Operations & Maintenance (FOMA) Activities - services provided at authorized facilities for leases, real property operations, real property maintenance and repair, and O & M minor construction costs. o, ANG Environmental Program Management- services provided to accomplish environmental compliance/corrective projects, environmental services, program management, hazardous waste management, environmental planning activities and natural resources actions. p. ANG Security Guard - services in rendering security guard activities at authorized facilities. q. ANG Fire Protection Activities - services provided for authorized fire protection activities. r. ANG Natural and Cultural Resources Management - for Natural and Cultural resource Management projects to comply with environmental laws,

Agency: Department of Emergency and Military Affairs

				2019	2020	2021
Grant/Project and Description	<b>CFDA</b>	Grantor	AFIS ID	Received	Est. Rev.	Est. Rev. Footnote(s)
National Guard Military Operations and Maintenance (O&M) Projects	12.401	Department of Defense	W912L2112100 2A	1,823.7	728.8	0.0

conserve and restore the environment.s. ANG Air Traffic Control Activities - service provided to perform non-approach control air traffic control and aviation weather observing/reporting. t. ANG Logistics Facilities - services provided for painting NG aircraft and related administrative support. u. ANG Services Resources Management – services provided by employees for training, lodging and food service activities (cooks, custodial support and food service accounting) at authorized locations. v. ANG Combat Readiness Training Center (CRTC) Base Operating Support- services provided for CRTC operations at authorized ANG centers.

Performance Measures	<u>2019</u>	<u>2020</u>	<u>2021</u>
Execution Rate	100%	98%	95%
To execute 95% or more of the entire award.			

Agency: Department of Emergency and Military Affairs

				2019	2020	2021
Grant/Project and Description	CFDA	Grantor	AFIS ID	Received	Est. Rev.	Est. Rev. Footnote(s)
National Guard Military Operations and Maintenance (O&M) Projects	12.401	Department of Defense	W912L2112100 2N	535.5	404.1	0.0 2,6

Provide funding for the States through cooperative agreements to support the operations and maintenance of Army National Guard (ARNG) and Air National Guard (ANG) facilities and provide authorized service support activities to National Guard units and personnel through assistance awards listed below.a. ARNG Real Property O&M Projects (RPOMA) provide support for authorized facilities for leases, real property services, real property maintenance, and O & M minor construction projects, b. ARNG Environmental Programs Resources Management - for services provided to accomplish environmental actions such as Environmental Compliance/Corrective Projects, Environmental and Program Management. c. ARNG Security Guard Activities – for security services provided at authorized facilities. d. ARNG Electronic Security System Installation - services to maintain Joint Services Interior Intrusion Detection Systems (J-SIIDS), Commercial Intrusion Detection Systems (CIDS), Exterior Instruction Detection Systems and Closed Circuit Television (CCTV) used for security surveillance and associated on site and off site remote monitoring equipment at authorized facilities. e. ARNG Telecommunications - services provided for installation telecommunication activities, f. ARNG Aviation Training Base Operation - services provided for Air Traffic Control (ATC), Airport Agreements management and Aircraft Rescue Fire Fighting (AFF). g. ARNG Sustainable Range Program - services provided for range operations, range maintenance, leases, rentals and equipment at authorized ranges and training lands. h. ARNG Full Time Dining Facility Operations - services provided for Food Service Operations at authorized ARNG training sites. i. Office of the Chief - Administrative Services Activities - services provided for printing and duplication, mail distribution and records management services. j. ARNG Surface Petroleum – support services provided for ARNG surface vehicle and equipment fuel, k. ARNG Aviation Reimbursable Maintenance Operations - support provided for aviation reimbursable maintenance operations to include the maintenance, fabrication, and/or repair of aircraft, aircraft subassemblies, and systems.

l. ARNG Distributed Learning Program- services provided for the operation and management of linked Distance Learning centers using information technology (audio/video telecommunications) to train National Guard personnel. m. ARNG Anti-Terrorism Program Manager Activities- services provided in support of security and anti-terrorism prevention measures in State ARNG facilities. n. ANG Facilities Operations & Maintenance (FOMA) Activities - services provided at authorized facilities for leases, real property operations, real property maintenance and repair, and O & M minor construction costs. o, ANG Environmental Program Management- services provided to accomplish environmental compliance/corrective projects, environmental services, program management, hazardous waste management, environmental planning activities and natural resources actions. p. ANG Security Guard - services in rendering security guard activities at authorized facilities. q. ANG Fire Protection Activities - services provided for authorized fire protection activities. r. ANG Natural and Cultural Resources Management - for Natural and Cultural resource Management projects to comply with environmental laws,

Agency: Department of Emergency and Military Affairs

				2019	2020	2021
Grant/Project and Description	CFDA	Grantor	AFIS ID	Received	Est. Rev.	Est. Rev. Footnote(s)
National Guard Military Operations and Maintenance (O&M) Projects	12.401	Department of Defense	W912L2112100 2N	535.5	404.1	0.0 2,6

conserve and restore the environment.s. ANG Air Traffic Control Activities - service provided to perform non-approach control air traffic control and aviation weather observing/reporting. t. ANG Logistics Facilities - services provided for painting NG aircraft and related administrative support. u. ANG Services Resources Management – services provided by employees for training, lodging and food service activities (cooks, custodial support and food service accounting) at authorized locations. v. ANG Combat Readiness Training Center (CRTC) Base Operating Support- services provided for CRTC operations at authorized ANG centers.

Performance Measures	<u>2019</u>	2020	<u>2021</u>
Execution Rate	78%	99%	99%
To execute 95% or more of the entire award.			

Agency: Department of Emergency and Military Affairs

Grant/Project and Description CFD	A Grantor	AFIS ID	Received	Est. Rev.	Est. Rev. Footnote(s)
National Guard Military Operations and Maintenance (O&M) 12.401 Projects	Department of Defense	W912L2112100	1,374.2	2,195.3	1,842.9 6

Provide funding for the States through cooperative agreements to support the operations and maintenance of Army National Guard (ARNG) and Air National Guard (ANG) facilities and provide authorized service support activities to National Guard units and personnel through assistance awards listed below.a. ARNG Real Property O&M Projects (RPOMA) provide support for authorized facilities for leases, real property services, real property maintenance, and O & M minor construction projects, b. ARNG Environmental Programs Resources Management - for services provided to accomplish environmental actions such as Environmental Compliance/Corrective Projects, Environmental and Program Management. c. ARNG Security Guard Activities – for security services provided at authorized facilities. d. ARNG Electronic Security System Installation - services to maintain Joint Services Interior Intrusion Detection Systems (J-SIIDS), Commercial Intrusion Detection Systems (CIDS), Exterior Instruction Detection Systems and Closed Circuit Television (CCTV) used for security surveillance and associated on site and off site remote monitoring equipment at authorized facilities. e. ARNG Telecommunications - services provided for installation telecommunication activities, f. ARNG Aviation Training Base Operation - services provided for Air Traffic Control (ATC), Airport Agreements management and Aircraft Rescue Fire Fighting (AFF). g. ARNG Sustainable Range Program - services provided for range operations, range maintenance, leases, rentals and equipment at authorized ranges and training lands. h. ARNG Full Time Dining Facility Operations - services provided for Food Service Operations at authorized ARNG training sites. i. Office of the Chief - Administrative Services Activities - services provided for printing and duplication, mail distribution and records management services. j. ARNG Surface Petroleum – support services provided for ARNG surface vehicle and equipment fuel, k. ARNG Aviation Reimbursable Maintenance Operations - support provided for aviation reimbursable maintenance operations to include the maintenance, fabrication, and/or repair of aircraft, aircraft subassemblies, and systems.

l. ARNG Distributed Learning Program- services provided for the operation and management of linked Distance Learning centers using information technology (audio/video telecommunications) to train National Guard personnel. m. ARNG Anti-Terrorism Program Manager Activities- services provided in support of security and anti-terrorism prevention measures in State ARNG facilities. n. ANG Facilities Operations & Maintenance (FOMA) Activities - services provided at authorized facilities for leases, real property operations, real property maintenance and repair, and O & M minor construction costs. o, ANG Environmental Program Management- services provided to accomplish environmental compliance/corrective projects, environmental services, program management, hazardous waste management, environmental planning activities and natural resources actions. p. ANG Security Guard - services in rendering security guard activities at authorized facilities. q. ANG Fire Protection Activities - services provided for authorized fire protection activities. r. ANG Natural and Cultural Resources Management - for Natural and Cultural resource Management projects to comply with environmental laws,

Agency: Department of Emergency and Military Affairs

				2019	2020	2021	
Grant/Project and Description	CFDA	Grantor	AFIS ID	Received	Est. Rev.	Est. Rev. Footr	iote(s)
National Guard Military Operations and Maintenance (O&M) Projects	12.401	Department of Defense	W912L2112100	1,374.2	2,195.3	1,842.9 6	

conserve and restore the environment.s. ANG Air Traffic Control Activities - service provided to perform non-approach control air traffic control and aviation weather observing/reporting. t. ANG Logistics Facilities - services provided for painting NG aircraft and related administrative support. u. ANG Services Resources Management – services provided by employees for training, lodging and food service activities (cooks, custodial support and food service accounting) at authorized locations. v. ANG Combat Readiness Training Center (CRTC) Base Operating Support- services provided for CRTC operations at authorized ANG centers.

Performance Measures	<u>2019</u>	<u>2020</u>	<u>2021</u>
Execution Rate	98.2%	98%	95%
To execute 95% or more of the entire award.			

Agency: Department of Emergency and Military Affairs

				2019	2020	2021
Grant/Project and Description	CFDA	Grantor	AFIS ID	Received	Est. Rev.	Est. Rev. Footnote(s)
National Guard Military Operations and Maintenance (O&M) Projects	12.401	Department of Defense	W912L2112100	308.0	269.5	260.2 6

Provide funding for the States through cooperative agreements to support the operations and maintenance of Army National Guard (ARNG) and Air National Guard (ANG) facilities and provide authorized service support activities to National Guard units and personnel through assistance awards listed below.a. ARNG Real Property O&M Projects (RPOMA) provide support for authorized facilities for leases, real property services, real property maintenance, and O & M minor construction projects, b. ARNG Environmental Programs Resources Management - for services provided to accomplish environmental actions such as Environmental Compliance/Corrective Projects, Environmental and Program Management. c. ARNG Security Guard Activities – for security services provided at authorized facilities. d. ARNG Electronic Security System Installation - services to maintain Joint Services Interior Intrusion Detection Systems (J-SIIDS), Commercial Intrusion Detection Systems (CIDS), Exterior Instruction Detection Systems and Closed Circuit Television (CCTV) used for security surveillance and associated on site and off site remote monitoring equipment at authorized facilities. e. ARNG Telecommunications - services provided for installation telecommunication activities, f. ARNG Aviation Training Base Operation - services provided for Air Traffic Control (ATC), Airport Agreements management and Aircraft Rescue Fire Fighting (AFF). g. ARNG Sustainable Range Program - services provided for range operations, range maintenance, leases, rentals and equipment at authorized ranges and training lands. h. ARNG Full Time Dining Facility Operations - services provided for Food Service Operations at authorized ARNG training sites. i. Office of the Chief - Administrative Services Activities - services provided for printing and duplication, mail distribution and records management services. j. ARNG Surface Petroleum – support services provided for ARNG surface vehicle and equipment fuel, k. ARNG Aviation Reimbursable Maintenance Operations - support provided for aviation reimbursable maintenance operations to include the maintenance, fabrication, and/or repair of aircraft, aircraft subassemblies, and systems.

l. ARNG Distributed Learning Program- services provided for the operation and management of linked Distance Learning centers using information technology (audio/video telecommunications) to train National Guard personnel. m. ARNG Anti-Terrorism Program Manager Activities- services provided in support of security and anti-terrorism prevention measures in State ARNG facilities. n. ANG Facilities Operations & Maintenance (FOMA) Activities - services provided at authorized facilities for leases, real property operations, real property maintenance and repair, and O & M minor construction costs. o, ANG Environmental Program Management- services provided to accomplish environmental compliance/corrective projects, environmental services, program management, hazardous waste management, environmental planning activities and natural resources actions. p. ANG Security Guard - services in rendering security guard activities at authorized facilities. q. ANG Fire Protection Activities - services provided for authorized fire protection activities. r. ANG Natural and Cultural Resources Management - for Natural and Cultural resource Management projects to comply with environmental laws,

Agency: Department of Emergency and Military Affairs

				2019	2020	2021
Grant/Project and Description	CFDA	Grantor	AFIS ID	Received	Est. Rev.	Est. Rev. Footnote(s)
National Guard Military Operations and Maintenance (O&M) Projects	12.401	Department of Defense	W912L2112100	308.0	269.5	260.2 6

conserve and restore the environment.s. ANG Air Traffic Control Activities - service provided to perform non-approach control air traffic control and aviation weather observing/reporting. t. ANG Logistics Facilities - services provided for painting NG aircraft and related administrative support. u. ANG Services Resources Management – services provided by employees for training, lodging and food service activities (cooks, custodial support and food service accounting) at authorized locations. v. ANG Combat Readiness Training Center (CRTC) Base Operating Support- services provided for CRTC operations at authorized ANG centers.

Performance Measures	<u>2019</u>	2020	<u>2021</u>
Execution Rate	97%	94.4%	95%
To execute 95% or more of the entire award.			

Agency: Department of Emergency and Military Affairs

				2019	2020	2021	
Grant/Project and Description	CFDA	Grantor	AFIS ID	Received	Est. Rev.	Est. Rev.	Footnote(s)
National Guard Military Operations and Maintenance (O&M) Projects	12.401	Department of Defense	W912L2112100	1,705.7	1,738.9	1,733.8	

Provide funding for the States through cooperative agreements to support the operations and maintenance of Army National Guard (ARNG) and Air National Guard (ANG) facilities and provide authorized service support activities to National Guard units and personnel through assistance awards listed below.a. ARNG Real Property O&M Projects (RPOMA) provide support for authorized facilities for leases, real property services, real property maintenance, and O & M minor construction projects, b. ARNG Environmental Programs Resources Management - for services provided to accomplish environmental actions such as Environmental Compliance/Corrective Projects, Environmental and Program Management. c. ARNG Security Guard Activities – for security services provided at authorized facilities. d. ARNG Electronic Security System Installation - services to maintain Joint Services Interior Intrusion Detection Systems (J-SIIDS), Commercial Intrusion Detection Systems (CIDS), Exterior Instruction Detection Systems and Closed Circuit Television (CCTV) used for security surveillance and associated on site and off site remote monitoring equipment at authorized facilities. e. ARNG Telecommunications - services provided for installation telecommunication activities, f. ARNG Aviation Training Base Operation - services provided for Air Traffic Control (ATC), Airport Agreements management and Aircraft Rescue Fire Fighting (AFF). g. ARNG Sustainable Range Program - services provided for range operations, range maintenance, leases, rentals and equipment at authorized ranges and training lands. h. ARNG Full Time Dining Facility Operations - services provided for Food Service Operations at authorized ARNG training sites. i. Office of the Chief - Administrative Services Activities - services provided for printing and duplication, mail distribution and records management services. j. ARNG Surface Petroleum – support services provided for ARNG surface vehicle and equipment fuel, k. ARNG Aviation Reimbursable Maintenance Operations - support provided for aviation reimbursable maintenance operations to include the maintenance, fabrication, and/or repair of aircraft, aircraft subassemblies, and systems.

l. ARNG Distributed Learning Program- services provided for the operation and management of linked Distance Learning centers using information technology (audio/video telecommunications) to train National Guard personnel. m. ARNG Anti-Terrorism Program Manager Activities- services provided in support of security and anti-terrorism prevention measures in State ARNG facilities. n. ANG Facilities Operations & Maintenance (FOMA) Activities - services provided at authorized facilities for leases, real property operations, real property maintenance and repair, and O & M minor construction costs. o, ANG Environmental Program Management- services provided to accomplish environmental compliance/corrective projects, environmental services, program management, hazardous waste management, environmental planning activities and natural resources actions. p. ANG Security Guard - services in rendering security guard activities at authorized facilities. q. ANG Fire Protection Activities - services provided for authorized fire protection activities. r. ANG Natural and Cultural Resources Management - for Natural and Cultural resource Management projects to comply with environmental laws,

Agency: Department of Emergency and Military Affairs

				2019	2020	2021
Grant/Project and Description	CFDA	Grantor	AFIS ID	Received	Est. Rev.	Est. Rev. Footnote(s)
National Guard Military Operations and Maintenance (O&M) Projects	12.401	Department of Defense	W912L2112100 5	1,705.7	1,738.9	1,733.8

conserve and restore the environment.s. ANG Air Traffic Control Activities - service provided to perform non-approach control air traffic control and aviation weather observing/reporting. t. ANG Logistics Facilities - services provided for painting NG aircraft and related administrative support. u. ANG Services Resources Management – services provided by employees for training, lodging and food service activities (cooks, custodial support and food service accounting) at authorized locations. v. ANG Combat Readiness Training Center (CRTC) Base Operating Support- services provided for CRTC operations at authorized ANG centers.

Performance Measures	<u>2019</u>	<u>2020</u>	<u>2021</u>
Execution Rate	100%	98%	95%
To execute 95% or more of the entire award.			

Agency: Department of Emergency and Military Affairs

				2019	2020	2021
Grant/Project and Description	CFDA	Grantor	AFIS ID	Received	Est. Rev.	Est. Rev. Footnote(s)
National Guard Military Operations and Maintenance (O&M) Projects	12.401	Department of Defense	W912L2112100	781.9	1,369.1	743.2 6

Provide funding for the States through cooperative agreements to support the operations and maintenance of Army National Guard (ARNG) and Air National Guard (ANG) facilities and provide authorized service support activities to National Guard units and personnel through assistance awards listed below.a. ARNG Real Property O&M Projects (RPOMA) provide support for authorized facilities for leases, real property services, real property maintenance, and O & M minor construction projects, b. ARNG Environmental Programs Resources Management - for services provided to accomplish environmental actions such as Environmental Compliance/Corrective Projects, Environmental and Program Management. c. ARNG Security Guard Activities – for security services provided at authorized facilities. d. ARNG Electronic Security System Installation - services to maintain Joint Services Interior Intrusion Detection Systems (J-SIIDS), Commercial Intrusion Detection Systems (CIDS), Exterior Instruction Detection Systems and Closed Circuit Television (CCTV) used for security surveillance and associated on site and off site remote monitoring equipment at authorized facilities. e. ARNG Telecommunications - services provided for installation telecommunication activities, f. ARNG Aviation Training Base Operation - services provided for Air Traffic Control (ATC), Airport Agreements management and Aircraft Rescue Fire Fighting (AFF). g. ARNG Sustainable Range Program - services provided for range operations, range maintenance, leases, rentals and equipment at authorized ranges and training lands. h. ARNG Full Time Dining Facility Operations - services provided for Food Service Operations at authorized ARNG training sites. i. Office of the Chief - Administrative Services Activities - services provided for printing and duplication, mail distribution and records management services. j. ARNG Surface Petroleum – support services provided for ARNG surface vehicle and equipment fuel, k. ARNG Aviation Reimbursable Maintenance Operations - support provided for aviation reimbursable maintenance operations to include the maintenance, fabrication, and/or repair of aircraft, aircraft subassemblies, and systems.

l. ARNG Distributed Learning Program- services provided for the operation and management of linked Distance Learning centers using information technology (audio/video telecommunications) to train National Guard personnel. m. ARNG Anti-Terrorism Program Manager Activities- services provided in support of security and anti-terrorism prevention measures in State ARNG facilities. n. ANG Facilities Operations & Maintenance (FOMA) Activities - services provided at authorized facilities for leases, real property operations, real property maintenance and repair, and O & M minor construction costs. o, ANG Environmental Program Management- services provided to accomplish environmental compliance/corrective projects, environmental services, program management, hazardous waste management, environmental planning activities and natural resources actions. p. ANG Security Guard - services in rendering security guard activities at authorized facilities. q. ANG Fire Protection Activities - services provided for authorized fire protection activities. r. ANG Natural and Cultural Resources Management - for Natural and Cultural resource Management projects to comply with environmental laws,

Agency: Department of Emergency and Military Affairs

				2019	2020	2021
Grant/Project and Description	CFDA	Grantor	AFIS ID	Received	Est. Rev.	Est. Rev. Footnote(s)
National Guard Military Operations and Maintenance (O&M) Projects	12.401	Department of Defense	W912L2112100	781.9	1,369.1	743.2 6

conserve and restore the environment.s. ANG Air Traffic Control Activities - service provided to perform non-approach control air traffic control and aviation weather observing/reporting. t. ANG Logistics Facilities - services provided for painting NG aircraft and related administrative support. u. ANG Services Resources Management – services provided by employees for training, lodging and food service activities (cooks, custodial support and food service accounting) at authorized locations. v. ANG Combat Readiness Training Center (CRTC) Base Operating Support- services provided for CRTC operations at authorized ANG centers.

Performance Measures	<u>2019</u>	<u>2020</u>	<u>2021</u>
Execution Rate	98.7%	97%	95%
To execute 95% or more of the entire award.			

Agency: Department of Emergency and Military Affairs

				2019	2020	2021
Grant/Project and Description	CFDA	Grantor	AFIS ID	Received	Est. Rev.	Est. Rev. Footnote(s)
National Guard Military Operations and Maintenance (O&M) Projects	12.401	Department of Defense	W912L2112100 7A	728.1	580.0	301.7 6

Provide funding for the States through cooperative agreements to support the operations and maintenance of Army National Guard (ARNG) and Air National Guard (ANG) facilities and provide authorized service support activities to National Guard units and personnel through assistance awards listed below.a. ARNG Real Property O&M Projects (RPOMA) provide support for authorized facilities for leases, real property services, real property maintenance, and O & M minor construction projects, b. ARNG Environmental Programs Resources Management - for services provided to accomplish environmental actions such as Environmental Compliance/Corrective Projects, Environmental and Program Management. c. ARNG Security Guard Activities – for security services provided at authorized facilities. d. ARNG Electronic Security System Installation - services to maintain Joint Services Interior Intrusion Detection Systems (J-SIIDS), Commercial Intrusion Detection Systems (CIDS), Exterior Instruction Detection Systems and Closed Circuit Television (CCTV) used for security surveillance and associated on site and off site remote monitoring equipment at authorized facilities. e. ARNG Telecommunications - services provided for installation telecommunication activities, f. ARNG Aviation Training Base Operation - services provided for Air Traffic Control (ATC), Airport Agreements management and Aircraft Rescue Fire Fighting (AFF). g. ARNG Sustainable Range Program - services provided for range operations, range maintenance, leases, rentals and equipment at authorized ranges and training lands. h. ARNG Full Time Dining Facility Operations - services provided for Food Service Operations at authorized ARNG training sites. i. Office of the Chief - Administrative Services Activities - services provided for printing and duplication, mail distribution and records management services. j. ARNG Surface Petroleum – support services provided for ARNG surface vehicle and equipment fuel, k. ARNG Aviation Reimbursable Maintenance Operations - support provided for aviation reimbursable maintenance operations to include the maintenance, fabrication, and/or repair of aircraft, aircraft subassemblies, and systems.

l. ARNG Distributed Learning Program- services provided for the operation and management of linked Distance Learning centers using information technology (audio/video telecommunications) to train National Guard personnel. m. ARNG Anti-Terrorism Program Manager Activities- services provided in support of security and anti-terrorism prevention measures in State ARNG facilities. n. ANG Facilities Operations & Maintenance (FOMA) Activities - services provided at authorized facilities for leases, real property operations, real property maintenance and repair, and O & M minor construction costs. o, ANG Environmental Program Management- services provided to accomplish environmental compliance/corrective projects, environmental services, program management, hazardous waste management, environmental planning activities and natural resources actions. p. ANG Security Guard - services in rendering security guard activities at authorized facilities. q. ANG Fire Protection Activities - services provided for authorized fire protection activities. r. ANG Natural and Cultural Resources Management - for Natural and Cultural resource Management projects to comply with environmental laws,

Agency: Department of Emergency and Military Affairs

				2019	2020	2021
Grant/Project and Description	CFDA	Grantor	AFIS ID	Received	Est. Rev.	Est. Rev. Footnote(s)
National Guard Military Operations and Maintenance (O&M) Projects	12.401	Department of Defense	W912L2112100 7A	728.1	580.0	301.7 6

conserve and restore the environment.s. ANG Air Traffic Control Activities - service provided to perform non-approach control air traffic control and aviation weather observing/reporting. t. ANG Logistics Facilities - services provided for painting NG aircraft and related administrative support. u. ANG Services Resources Management – services provided by employees for training, lodging and food service activities (cooks, custodial support and food service accounting) at authorized locations. v. ANG Combat Readiness Training Center (CRTC) Base Operating Support- services provided for CRTC operations at authorized ANG centers.

Performance Measures	<u>2019</u>	<u>2020</u>	<u>2021</u>
Execution Rate	99.1%	99%	95%
To execute 95% or more of the entire award.			

Agency: Department of Emergency and Military Affairs

				2019	2020	2021
Grant/Project and Description	CFDA	Grantor	AFIS ID	Received	Est. Rev.	Est. Rev. Footnote(s)
National Guard Military Operations and Maintenance (O&M) Projects	12.401	Department of Defense	W912L2112101	85.8	85.7	78.6 <sup>6</sup>

Provide funding for the States through cooperative agreements to support the operations and maintenance of Army National Guard (ARNG) and Air National Guard (ANG) facilities and provide authorized service support activities to National Guard units and personnel through assistance awards listed below.a. ARNG Real Property O&M Projects (RPOMA) provide support for authorized facilities for leases, real property services, real property maintenance, and O & M minor construction projects, b. ARNG Environmental Programs Resources Management - for services provided to accomplish environmental actions such as Environmental Compliance/Corrective Projects, Environmental and Program Management. c. ARNG Security Guard Activities – for security services provided at authorized facilities. d. ARNG Electronic Security System Installation - services to maintain Joint Services Interior Intrusion Detection Systems (J-SIIDS), Commercial Intrusion Detection Systems (CIDS), Exterior Instruction Detection Systems and Closed Circuit Television (CCTV) used for security surveillance and associated on site and off site remote monitoring equipment at authorized facilities. e. ARNG Telecommunications - services provided for installation telecommunication activities, f. ARNG Aviation Training Base Operation - services provided for Air Traffic Control (ATC), Airport Agreements management and Aircraft Rescue Fire Fighting (AFF). g. ARNG Sustainable Range Program - services provided for range operations, range maintenance, leases, rentals and equipment at authorized ranges and training lands. h. ARNG Full Time Dining Facility Operations - services provided for Food Service Operations at authorized ARNG training sites. i. Office of the Chief - Administrative Services Activities - services provided for printing and duplication, mail distribution and records management services. j. ARNG Surface Petroleum – support services provided for ARNG surface vehicle and equipment fuel, k. ARNG Aviation Reimbursable Maintenance Operations - support provided for aviation reimbursable maintenance operations to include the maintenance, fabrication, and/or repair of aircraft, aircraft subassemblies, and systems.

l. ARNG Distributed Learning Program- services provided for the operation and management of linked Distance Learning centers using information technology (audio/video telecommunications) to train National Guard personnel. m. ARNG Anti-Terrorism Program Manager Activities- services provided in support of security and anti-terrorism prevention measures in State ARNG facilities. n. ANG Facilities Operations & Maintenance (FOMA) Activities - services provided at authorized facilities for leases, real property operations, real property maintenance and repair, and O & M minor construction costs. o, ANG Environmental Program Management- services provided to accomplish environmental compliance/corrective projects, environmental services, program management, hazardous waste management, environmental planning activities and natural resources actions. p. ANG Security Guard - services in rendering security guard activities at authorized facilities. q. ANG Fire Protection Activities - services provided for authorized fire protection activities. r. ANG Natural and Cultural Resources Management - for Natural and Cultural resource Management projects to comply with environmental laws,

Agency: Department of Emergency and Military Affairs

				2019	2020	2021
Grant/Project and Description	CFDA	Grantor	AFIS ID	Received	Est. Rev.	Est. Rev. Footnote(s)
National Guard Military Operations and Maintenance (O&M) Projects	12.401	Department of Defense	W912L2112101	85.8	85.7	78.6 <sup>6</sup>

conserve and restore the environment.s. ANG Air Traffic Control Activities - service provided to perform non-approach control air traffic control and aviation weather observing/reporting. t. ANG Logistics Facilities - services provided for painting NG aircraft and related administrative support. u. ANG Services Resources Management – services provided by employees for training, lodging and food service activities (cooks, custodial support and food service accounting) at authorized locations. v. ANG Combat Readiness Training Center (CRTC) Base Operating Support- services provided for CRTC operations at authorized ANG centers.

Performance Measures	<u>2019</u>	<u>2020</u>	<u>2021</u>
Execution Rate	96.3%	88%	95%
To execute 95% or more of the entire award.			

Agency: Department of Emergency and Military Affairs

				2019	2020	2021
Grant/Project and Description	CFDA	Grantor	AFIS ID	Received	Est. Rev.	Est. Rev. Footnote(s)
National Guard Military Operations and Maintenance (O&M)	12.401	Department of Defense	W912L2112101	131.7	232.3	211.5
Projects			4			

Provide funding for the States through cooperative agreements to support the operations and maintenance of Army National Guard (ARNG) and Air National Guard (ANG) facilities and provide authorized service support activities to National Guard units and personnel through assistance awards listed below.a. ARNG Real Property O&M Projects (RPOMA) provide support for authorized facilities for leases, real property services, real property maintenance, and O & M minor construction projects, b. ARNG Environmental Programs Resources Management - for services provided to accomplish environmental actions such as Environmental Compliance/Corrective Projects, Environmental and Program Management. c. ARNG Security Guard Activities – for security services provided at authorized facilities. d. ARNG Electronic Security System Installation - services to maintain Joint Services Interior Intrusion Detection Systems (J-SIIDS), Commercial Intrusion Detection Systems (CIDS), Exterior Instruction Detection Systems and Closed Circuit Television (CCTV) used for security surveillance and associated on site and off site remote monitoring equipment at authorized facilities. e. ARNG Telecommunications - services provided for installation telecommunication activities, f. ARNG Aviation Training Base Operation - services provided for Air Traffic Control (ATC), Airport Agreements management and Aircraft Rescue Fire Fighting (AFF). g. ARNG Sustainable Range Program - services provided for range operations, range maintenance, leases, rentals and equipment at authorized ranges and training lands. h. ARNG Full Time Dining Facility Operations - services provided for Food Service Operations at authorized ARNG training sites. i. Office of the Chief - Administrative Services Activities - services provided for printing and duplication, mail distribution and records management services. j. ARNG Surface Petroleum – support services provided for ARNG surface vehicle and equipment fuel, k. ARNG Aviation Reimbursable Maintenance Operations - support provided for aviation reimbursable maintenance operations to include the maintenance, fabrication, and/or repair of aircraft, aircraft subassemblies, and systems.

l. ARNG Distributed Learning Program- services provided for the operation and management of linked Distance Learning centers using information technology (audio/video telecommunications) to train National Guard personnel. m. ARNG Anti-Terrorism Program Manager Activities- services provided in support of security and anti-terrorism prevention measures in State ARNG facilities. n. ANG Facilities Operations & Maintenance (FOMA) Activities - services provided at authorized facilities for leases, real property operations, real property maintenance and repair, and O & M minor construction costs. o, ANG Environmental Program Management- services provided to accomplish environmental compliance/corrective projects, environmental services, program management, hazardous waste management, environmental planning activities and natural resources actions. p. ANG Security Guard - services in rendering security guard activities at authorized facilities. q. ANG Fire Protection Activities - services provided for authorized fire protection activities. r. ANG Natural and Cultural Resources Management - for Natural and Cultural resource Management projects to comply with environmental laws,

Agency: Department of Emergency and Military Affairs

				2019	2020	2021
Grant/Project and Description	CFDA	Grantor	AFIS ID	Received	Est. Rev.	Est. Rev. Footnote(s)
National Guard Military Operations and Maintenance (O&M) Projects	12.401	Department of Defense	W912L2112101	131.7	232.3	211.5

conserve and restore the environment.s. ANG Air Traffic Control Activities - service provided to perform non-approach control air traffic control and aviation weather observing/reporting. t. ANG Logistics Facilities - services provided for painting NG aircraft and related administrative support. u. ANG Services Resources Management – services provided by employees for training, lodging and food service activities (cooks, custodial support and food service accounting) at authorized locations. v. ANG Combat Readiness Training Center (CRTC) Base Operating Support- services provided for CRTC operations at authorized ANG centers.

Performance Measures	<u>2019</u>	<u>2020</u>	<u>2021</u>
Execution Rate	89.6%	91%	95%
To execute 95% or more of the entire award.			

Agency: Department of Emergency and Military Affairs

				2019	2020	2021	
Grant/Project and Description	CFDA	Grantor	AFIS ID	Received	Est. Rev.	Est. Rev. Footno	te(s)
National Guard Military Operations and Maintenance (O&M)	12.401	Department of Defense	W912L2112102	941.8	1,358.1	1,138.2	
Projects		_	1A				

Provide funding for the States through cooperative agreements to support the operations and maintenance of Army National Guard (ARNG) and Air National Guard (ANG) facilities and provide authorized service support activities to National Guard units and personnel through assistance awards listed below.a. ARNG Real Property O&M Projects (RPOMA) provide support for authorized facilities for leases, real property services, real property maintenance, and O & M minor construction projects, b. ARNG Environmental Programs Resources Management - for services provided to accomplish environmental actions such as Environmental Compliance/Corrective Projects, Environmental and Program Management. c. ARNG Security Guard Activities – for security services provided at authorized facilities. d. ARNG Electronic Security System Installation - services to maintain Joint Services Interior Intrusion Detection Systems (J-SIIDS), Commercial Intrusion Detection Systems (CIDS), Exterior Instruction Detection Systems and Closed Circuit Television (CCTV) used for security surveillance and associated on site and off site remote monitoring equipment at authorized facilities. e. ARNG Telecommunications - services provided for installation telecommunication activities, f. ARNG Aviation Training Base Operation - services provided for Air Traffic Control (ATC), Airport Agreements management and Aircraft Rescue Fire Fighting (AFF). g. ARNG Sustainable Range Program - services provided for range operations, range maintenance, leases, rentals and equipment at authorized ranges and training lands. h. ARNG Full Time Dining Facility Operations - services provided for Food Service Operations at authorized ARNG training sites. i. Office of the Chief - Administrative Services Activities - services provided for printing and duplication, mail distribution and records management services. j. ARNG Surface Petroleum – support services provided for ARNG surface vehicle and equipment fuel, k. ARNG Aviation Reimbursable Maintenance Operations - support provided for aviation reimbursable maintenance operations to include the maintenance, fabrication, and/or repair of aircraft, aircraft subassemblies, and systems.

l. ARNG Distributed Learning Program- services provided for the operation and management of linked Distance Learning centers using information technology (audio/video telecommunications) to train National Guard personnel. m. ARNG Anti-Terrorism Program Manager Activities- services provided in support of security and anti-terrorism prevention measures in State ARNG facilities. n. ANG Facilities Operations & Maintenance (FOMA) Activities - services provided at authorized facilities for leases, real property operations, real property maintenance and repair, and O & M minor construction costs. o, ANG Environmental Program Management- services provided to accomplish environmental compliance/corrective projects, environmental services, program management, hazardous waste management, environmental planning activities and natural resources actions. p. ANG Security Guard - services in rendering security guard activities at authorized facilities. q. ANG Fire Protection Activities - services provided for authorized fire protection activities. r. ANG Natural and Cultural Resources Management - for Natural and Cultural resource Management projects to comply with environmental laws,

Agency: Department of Emergency and Military Affairs

				2019	2020	2021	
Grant/Project and Description	CFDA	Grantor	AFIS ID	Received	Est. Rev.	Est. Rev. Foot	note(s)
National Guard Military Operations and Maintenance (O&M) Projects	12.401	Department of Defense	W912L2112102 1A	941.8	1,358.1	1,138.2	

conserve and restore the environment.s. ANG Air Traffic Control Activities - service provided to perform non-approach control air traffic control and aviation weather observing/reporting. t. ANG Logistics Facilities - services provided for painting NG aircraft and related administrative support. u. ANG Services Resources Management – services provided by employees for training, lodging and food service activities (cooks, custodial support and food service accounting) at authorized locations. v. ANG Combat Readiness Training Center (CRTC) Base Operating Support- services provided for CRTC operations at authorized ANG centers.

w. State Family Program Activities- services provided to ARNG and ANG families preparing for deployment, during deployment and upon return from deployment to include orientation workshops, conferences and social service activities briefings, counseling and assistance.

Performance Measures	<u>2019</u>	<u>2020</u>	<u>2021</u>
Execution Rate	97.7%	94%	95%
To execute 95% or more of the entire award.			

Agency: Department of Emergency and Military Affairs

				2019	2020	2021	
Grant/Project and Description	CFDA	Grantor	AFIS ID	Received	Est. Rev.	Est. Rev.	Footnote(s)
National Guard Military Operations and Maintenance (O&M)	12.401	Department of Defense	W912L2112102	3,152.6	6,080.7	3,412.7	6
Projects			1B				

Provide funding for the States through cooperative agreements to support the operations and maintenance of Army National Guard (ARNG) and Air National Guard (ANG) facilities and provide authorized service support activities to National Guard units and personnel through assistance awards listed below.a. ARNG Real Property O&M Projects (RPOMA) provide support for authorized facilities for leases, real property services, real property maintenance, and O & M minor construction projects, b. ARNG Environmental Programs Resources Management - for services provided to accomplish environmental actions such as Environmental Compliance/Corrective Projects, Environmental and Program Management. c. ARNG Security Guard Activities – for security services provided at authorized facilities. d. ARNG Electronic Security System Installation - services to maintain Joint Services Interior Intrusion Detection Systems (J-SIIDS), Commercial Intrusion Detection Systems (CIDS), Exterior Instruction Detection Systems and Closed Circuit Television (CCTV) used for security surveillance and associated on site and off site remote monitoring equipment at authorized facilities, e. ARNG Telecommunications - services provided for installation telecommunication activities, f. ARNG Aviation Training Base Operation - services provided for Air Traffic Control (ATC), Airport Agreements management and Aircraft Rescue Fire Fighting (AFF). g. ARNG Sustainable Range Program - services provided for range operations, range maintenance, leases, rentals and equipment at authorized ranges and training lands. h. ARNG Full Time Dining Facility Operations - services provided for Food Service Operations at authorized ARNG training sites. i. Office of the Chief - Administrative Services Activities - services provided for printing and duplication, mail distribution and records management services. j. ARNG Surface Petroleum – support services provided for ARNG surface vehicle and equipment fuel, k. ARNG Aviation Reimbursable Maintenance Operations - support provided for aviation reimbursable maintenance operations to include the maintenance, fabrication, and/or repair of aircraft, aircraft subassemblies, and systems.

l. ARNG Distributed Learning Program- services provided for the operation and management of linked Distance Learning centers using information technology (audio/video telecommunications) to train National Guard personnel. m. ARNG Anti-Terrorism Program Manager Activities- services provided in support of security and anti-terrorism prevention measures in State ARNG facilities. n. ANG Facilities Operations & Maintenance (FOMA) Activities - services provided at authorized facilities for leases, real property operations, real property maintenance and repair, and O & M minor construction costs. o, ANG Environmental Program Management- services provided to accomplish environmental compliance/corrective projects, environmental services, program management, hazardous waste management, environmental planning activities and natural resources actions. p. ANG Security Guard - services in rendering security guard activities at authorized facilities. q. ANG Fire Protection Activities - services provided for authorized fire protection activities. r. ANG Natural and Cultural Resources Management - for Natural and Cultural resource Management projects to comply with environmental laws,

Agency: Department of Emergency and Military Affairs

				2019	2020	2021	
Grant/Project and Description	CFDA	Grantor	AFIS ID	Received	Est. Rev.	Est. Rev. Footn	ote(s)
National Guard Military Operations and Maintenance (O&M) Projects	12.401	Department of Defense	W912L2112102 1B	3,152.6	6,080.7	3,412.7 6	

conserve and restore the environment.s. ANG Air Traffic Control Activities - service provided to perform non-approach control air traffic control and aviation weather observing/reporting. t. ANG Logistics Facilities - services provided for painting NG aircraft and related administrative support. u. ANG Services Resources Management – services provided by employees for training, lodging and food service activities (cooks, custodial support and food service accounting) at authorized locations. v. ANG Combat Readiness Training Center (CRTC) Base Operating Support- services provided for CRTC operations at authorized ANG centers.

w. State Family Program Activities- services provided to ARNG and ANG families preparing for deployment, during deployment and upon return from deployment to include orientation workshops, conferences and social service activities briefings, counseling and assistance.

Performance Measures	<u>2019</u>	<u>2020</u>	<u>2021</u>
Execution Rate	87.9%	97%	95%
To execute 95% or more of the entire award.			

Agency: Department of Emergency and Military Affairs

				2019	2020	2021	
Grant/Project and Description	CFDA	Grantor	AFIS ID	Received	Est. Rev.	Est. Rev. Footno	te(s)
National Guard Military Operations and Maintenance (O&M) Projects	12.401	Department of Defense	W912L2112102 2A	35.5	51.5	45.9 6	

Provide funding for the States through cooperative agreements to support the operations and maintenance of Army National Guard (ARNG) and Air National Guard (ANG) facilities and provide authorized service support activities to National Guard units and personnel through assistance awards listed below.a. ARNG Real Property O&M Projects (RPOMA) provide support for authorized facilities for leases, real property services, real property maintenance, and O & M minor construction projects, b. ARNG Environmental Programs Resources Management - for services provided to accomplish environmental actions such as Environmental Compliance/Corrective Projects, Environmental and Program Management. c. ARNG Security Guard Activities – for security services provided at authorized facilities. d. ARNG Electronic Security System Installation - services to maintain Joint Services Interior Intrusion Detection Systems (J-SIIDS), Commercial Intrusion Detection Systems (CIDS), Exterior Instruction Detection Systems and Closed Circuit Television (CCTV) used for security surveillance and associated on site and off site remote monitoring equipment at authorized facilities, e. ARNG Telecommunications - services provided for installation telecommunication activities, f. ARNG Aviation Training Base Operation - services provided for Air Traffic Control (ATC), Airport Agreements management and Aircraft Rescue Fire Fighting (AFF). g. ARNG Sustainable Range Program - services provided for range operations, range maintenance, leases, rentals and equipment at authorized ranges and training lands. h. ARNG Full Time Dining Facility Operations - services provided for Food Service Operations at authorized ARNG training sites. i. Office of the Chief - Administrative Services Activities - services provided for printing and duplication, mail distribution and records management services. j. ARNG Surface Petroleum – support services provided for ARNG surface vehicle and equipment fuel, k. ARNG Aviation Reimbursable Maintenance Operations - support provided for aviation reimbursable maintenance operations to include the maintenance, fabrication, and/or repair of aircraft, aircraft subassemblies, and systems.

l. ARNG Distributed Learning Program- services provided for the operation and management of linked Distance Learning centers using information technology (audio/video telecommunications) to train National Guard personnel. m. ARNG Anti-Terrorism Program Manager Activities- services provided in support of security and anti-terrorism prevention measures in State ARNG facilities. n. ANG Facilities Operations & Maintenance (FOMA) Activities - services provided at authorized facilities for leases, real property operations, real property maintenance and repair, and O & M minor construction costs. o, ANG Environmental Program Management- services provided to accomplish environmental compliance/corrective projects, environmental services, program management, hazardous waste management, environmental planning activities and natural resources actions. p. ANG Security Guard - services in rendering security guard activities at authorized facilities. q. ANG Fire Protection Activities - services provided for authorized fire protection activities. r. ANG Natural and Cultural Resources Management - for Natural and Cultural resource Management projects to comply with environmental laws,

Agency: Department of Emergency and Military Affairs

				2019	2020	2021
Grant/Project and Description	CFDA	Grantor	AFIS ID	Received	Est. Rev.	Est. Rev. Footnote(s)
National Guard Military Operations and Maintenance (O&M) Projects	12.401	Department of Defense	W912L2112102 2A	35.5	51.5	45.9 6

conserve and restore the environment.s. ANG Air Traffic Control Activities - service provided to perform non-approach control air traffic control and aviation weather observing/reporting. t. ANG Logistics Facilities - services provided for painting NG aircraft and related administrative support. u. ANG Services Resources Management – services provided by employees for training, lodging and food service activities (cooks, custodial support and food service accounting) at authorized locations. v. ANG Combat Readiness Training Center (CRTC) Base Operating Support- services provided for CRTC operations at authorized ANG centers.

w. State Family Program Activities- services provided to ARNG and ANG families preparing for deployment, during deployment and upon return from deployment to include orientation workshops, conferences and social service activities briefings, counseling and assistance.

Performance Measures	<u>2019</u>	2020	<u>2021</u>
Execution Rate		38%	95%
To execute 95% or more of the entire award.			

Agency: Department of Emergency and Military Affairs

				2019	2020	2021
Grant/Project and Description	CFDA	Grantor	AFIS ID	Received	Est. Rev.	Est. Rev. Footnote(s)
National Guard Military Operations and Maintenance (O&M) Projects	12.401	Department of Defense	W912L2112102 2B	(0.8)	52.0	58.9 6

Provide funding for the States through cooperative agreements to support the operations and maintenance of Army National Guard (ARNG) and Air National Guard (ANG) facilities and provide authorized service support activities to National Guard units and personnel through assistance awards listed below.a. ARNG Real Property O&M Projects (RPOMA) provide support for authorized facilities for leases, real property services, real property maintenance, and O & M minor construction projects, b. ARNG Environmental Programs Resources Management - for services provided to accomplish environmental actions such as Environmental Compliance/Corrective Projects, Environmental and Program Management. c. ARNG Security Guard Activities – for security services provided at authorized facilities. d. ARNG Electronic Security System Installation - services to maintain Joint Services Interior Intrusion Detection Systems (J-SIIDS), Commercial Intrusion Detection Systems (CIDS), Exterior Instruction Detection Systems and Closed Circuit Television (CCTV) used for security surveillance and associated on site and off site remote monitoring equipment at authorized facilities, e. ARNG Telecommunications - services provided for installation telecommunication activities, f. ARNG Aviation Training Base Operation - services provided for Air Traffic Control (ATC), Airport Agreements management and Aircraft Rescue Fire Fighting (AFF). g. ARNG Sustainable Range Program - services provided for range operations, range maintenance, leases, rentals and equipment at authorized ranges and training lands. h. ARNG Full Time Dining Facility Operations - services provided for Food Service Operations at authorized ARNG training sites. i. Office of the Chief - Administrative Services Activities - services provided for printing and duplication, mail distribution and records management services. j. ARNG Surface Petroleum – support services provided for ARNG surface vehicle and equipment fuel, k. ARNG Aviation Reimbursable Maintenance Operations - support provided for aviation reimbursable maintenance operations to include the maintenance, fabrication, and/or repair of aircraft, aircraft subassemblies, and systems.

l. ARNG Distributed Learning Program- services provided for the operation and management of linked Distance Learning centers using information technology (audio/video telecommunications) to train National Guard personnel. m. ARNG Anti-Terrorism Program Manager Activities- services provided in support of security and anti-terrorism prevention measures in State ARNG facilities. n. ANG Facilities Operations & Maintenance (FOMA) Activities - services provided at authorized facilities for leases, real property operations, real property maintenance and repair, and O & M minor construction costs. o, ANG Environmental Program Management- services provided to accomplish environmental compliance/corrective projects, environmental services, program management, hazardous waste management, environmental planning activities and natural resources actions. p. ANG Security Guard - services in rendering security guard activities at authorized facilities. q. ANG Fire Protection Activities - services provided for authorized fire protection activities. r. ANG Natural and Cultural Resources Management - for Natural and Cultural resource Management projects to comply with environmental laws,

Agency: Department of Emergency and Military Affairs

				2019	2020	2021
Grant/Project and Description	<b>CFDA</b>	Grantor	AFIS ID	Received	Est. Rev.	Est. Rev. Footnote(s)
National Guard Military Operations and Maintenance (O&M) Projects	12.401	Department of Defense	W912L2112102 2B	(0.8)	52.0	58.9 6

conserve and restore the environment.s. ANG Air Traffic Control Activities - service provided to perform non-approach control air traffic control and aviation weather observing/reporting. t. ANG Logistics Facilities - services provided for painting NG aircraft and related administrative support. u. ANG Services Resources Management – services provided by employees for training, lodging and food service activities (cooks, custodial support and food service accounting) at authorized locations. v. ANG Combat Readiness Training Center (CRTC) Base Operating Support- services provided for CRTC operations at authorized ANG centers.

w. State Family Program Activities- services provided to ARNG and ANG families preparing for deployment, during deployment and upon return from deployment to include orientation workshops, conferences and social service activities briefings, counseling and assistance.

Performance Measures	<u>2019</u>	<u>2020</u>	<u>2021</u>
Execution Rate	100%	99%	95%
To execute 95% or more of the entire award.			

Agency: Department of Emergency and Military Affairs

				2019	2020	2021	
Grant/Project and Description	CFDA	Grantor	AFIS ID	Received	Est. Rev.	Est. Rev. Fo	otnote(s)
National Guard Military Operations and Maintenance (O&M)	12.401	Department of Defense	W912L2112102	1,792.3	2,465.5	2,217.5 6	
Projects			4				

Provide funding for the States through cooperative agreements to support the operations and maintenance of Army National Guard (ARNG) and Air National Guard (ANG) facilities and provide authorized service support activities to National Guard units and personnel through assistance awards listed below.a. ARNG Real Property O&M Projects (RPOMA) provide support for authorized facilities for leases, real property services, real property maintenance, and O & M minor construction projects, b. ARNG Environmental Programs Resources Management - for services provided to accomplish environmental actions such as Environmental Compliance/Corrective Projects, Environmental and Program Management. c. ARNG Security Guard Activities – for security services provided at authorized facilities. d. ARNG Electronic Security System Installation - services to maintain Joint Services Interior Intrusion Detection Systems (J-SIIDS), Commercial Intrusion Detection Systems (CIDS), Exterior Instruction Detection Systems and Closed Circuit Television (CCTV) used for security surveillance and associated on site and off site remote monitoring equipment at authorized facilities, e. ARNG Telecommunications - services provided for installation telecommunication activities, f. ARNG Aviation Training Base Operation - services provided for Air Traffic Control (ATC), Airport Agreements management and Aircraft Rescue Fire Fighting (AFF). g. ARNG Sustainable Range Program - services provided for range operations, range maintenance, leases, rentals and equipment at authorized ranges and training lands. h. ARNG Full Time Dining Facility Operations - services provided for Food Service Operations at authorized ARNG training sites. i. Office of the Chief - Administrative Services Activities - services provided for printing and duplication, mail distribution and records management services. j. ARNG Surface Petroleum – support services provided for ARNG surface vehicle and equipment fuel, k. ARNG Aviation Reimbursable Maintenance Operations - support provided for aviation reimbursable maintenance operations to include the maintenance, fabrication, and/or repair of aircraft, aircraft subassemblies, and systems.

l. ARNG Distributed Learning Program- services provided for the operation and management of linked Distance Learning centers using information technology (audio/video telecommunications) to train National Guard personnel. m. ARNG Anti-Terrorism Program Manager Activities- services provided in support of security and anti-terrorism prevention measures in State ARNG facilities. n. ANG Facilities Operations & Maintenance (FOMA) Activities - services provided at authorized facilities for leases, real property operations, real property maintenance and repair, and O & M minor construction costs. o, ANG Environmental Program Management- services provided to accomplish environmental compliance/corrective projects, environmental services, program management, hazardous waste management, environmental planning activities and natural resources actions. p. ANG Security Guard - services in rendering security guard activities at authorized facilities. q. ANG Fire Protection Activities - services provided for authorized fire protection activities. r. ANG Natural and Cultural Resources Management - for Natural and Cultural resource Management projects to comply with environmental laws,

Agency: Department of Emergency and Military Affairs

				2019	2020	2021
Grant/Project and Description	CFDA	Grantor	AFIS ID	Received	Est. Rev.	Est. Rev. Footnote(s)
National Guard Military Operations and Maintenance (O&M) Projects	12.401	Department of Defense	W912L2112102	1,792.3	2,465.5	2,217.5 6

conserve and restore the environment.s. ANG Air Traffic Control Activities - service provided to perform non-approach control air traffic control and aviation weather observing/reporting. t. ANG Logistics Facilities - services provided for painting NG aircraft and related administrative support. u. ANG Services Resources Management – services provided by employees for training, lodging and food service activities (cooks, custodial support and food service accounting) at authorized locations. v. ANG Combat Readiness Training Center (CRTC) Base Operating Support- services provided for CRTC operations at authorized ANG centers.

w. State Family Program Activities- services provided to ARNG and ANG families preparing for deployment, during deployment and upon return from deployment to include orientation workshops, conferences and social service activities briefings, counseling and assistance.

Performance Measures	<u>2019</u>	<u>2020</u>	<u>2021</u>
Execution Rate	99.5%	98%	95%
To execute 95% or more of the entire award.			

Agency: Department of Emergency and Military Affairs

				2019	2020	2021
Grant/Project and Description	CFDA	Grantor	AFIS ID	Received	Est. Rev.	Est. Rev. Footnote(s)
National Guard Military Operations and Maintenance (O&M) Projects	12.401	Department of Defense	W912L2112104	200.0	252.7	221.6 6

Provide funding for the States through cooperative agreements to support the operations and maintenance of Army National Guard (ARNG) and Air National Guard (ANG) facilities and provide authorized service support activities to National Guard units and personnel through assistance awards listed below.a. ARNG Real Property O&M Projects (RPOMA) provide support for authorized facilities for leases, real property services, real property maintenance, and O & M minor construction projects, b. ARNG Environmental Programs Resources Management - for services provided to accomplish environmental actions such as Environmental Compliance/Corrective Projects, Environmental and Program Management. c. ARNG Security Guard Activities – for security services provided at authorized facilities. d. ARNG Electronic Security System Installation - services to maintain Joint Services Interior Intrusion Detection Systems (J-SIIDS), Commercial Intrusion Detection Systems (CIDS), Exterior Instruction Detection Systems and Closed Circuit Television (CCTV) used for security surveillance and associated on site and off site remote monitoring equipment at authorized facilities, e. ARNG Telecommunications - services provided for installation telecommunication activities, f. ARNG Aviation Training Base Operation - services provided for Air Traffic Control (ATC), Airport Agreements management and Aircraft Rescue Fire Fighting (AFF). g. ARNG Sustainable Range Program - services provided for range operations, range maintenance, leases, rentals and equipment at authorized ranges and training lands. h. ARNG Full Time Dining Facility Operations - services provided for Food Service Operations at authorized ARNG training sites. i. Office of the Chief - Administrative Services Activities - services provided for printing and duplication, mail distribution and records management services. j. ARNG Surface Petroleum – support services provided for ARNG surface vehicle and equipment fuel, k. ARNG Aviation Reimbursable Maintenance Operations - support provided for aviation reimbursable maintenance operations to include the maintenance, fabrication, and/or repair of aircraft, aircraft subassemblies, and systems.

l. ARNG Distributed Learning Program- services provided for the operation and management of linked Distance Learning centers using information technology (audio/video telecommunications) to train National Guard personnel. m. ARNG Anti-Terrorism Program Manager Activities- services provided in support of security and anti-terrorism prevention measures in State ARNG facilities. n. ANG Facilities Operations & Maintenance (FOMA) Activities - services provided at authorized facilities for leases, real property operations, real property maintenance and repair, and O & M minor construction costs. o, ANG Environmental Program Management- services provided to accomplish environmental compliance/corrective projects, environmental services, program management, hazardous waste management, environmental planning activities and natural resources actions. p. ANG Security Guard - services in rendering security guard activities at authorized facilities. q. ANG Fire Protection Activities - services provided for authorized fire protection activities. r. ANG Natural and Cultural Resources Management - for Natural and Cultural resource Management projects to comply with environmental laws,

Agency: Department of Emergency and Military Affairs

				2019	2020	2021
Grant/Project and Description	CFDA	Grantor	AFIS ID	Received	Est. Rev.	Est. Rev. Footnote(s)
National Guard Military Operations and Maintenance (O&M) Projects	12.401	Department of Defense	W912L2112104	200.0	252.7	221.6 6

conserve and restore the environment.s. ANG Air Traffic Control Activities - service provided to perform non-approach control air traffic control and aviation weather observing/reporting. t. ANG Logistics Facilities - services provided for painting NG aircraft and related administrative support. u. ANG Services Resources Management – services provided by employees for training, lodging and food service activities (cooks, custodial support and food service accounting) at authorized locations. v. ANG Combat Readiness Training Center (CRTC) Base Operating Support- services provided for CRTC operations at authorized ANG centers.

w. State Family Program Activities- services provided to ARNG and ANG families preparing for deployment, during deployment and upon return from deployment to include orientation workshops, conferences and social service activities briefings, counseling and assistance.

Performance Measures	<u>2019</u>	<u>2020</u>	<u>2021</u>
Execution Rate	97%	94%	95%
To execute 95% or more of the entire award.			

Agency: Department of Emergency and Military Affairs

				2019	2020	2021
Grant/Project and Description	CFDA	Grantor	AFIS ID	Received	Est. Rev.	Est. Rev. Footnote(s)
National Guard Military Operations and Maintenance (O&M) Projects	12.401	Department of Defense	W912L2112307	37.9	43.2	52.2 6

Provide funding for the States through cooperative agreements to support the operations and maintenance of Army National Guard (ARNG) and Air National Guard (ANG) facilities and provide authorized service support activities to National Guard units and personnel through assistance awards listed below.a. ARNG Real Property O&M Projects (RPOMA) provide support for authorized facilities for leases, real property services, real property maintenance, and O & M minor construction projects, b. ARNG Environmental Programs Resources Management - for services provided to accomplish environmental actions such as Environmental Compliance/Corrective Projects, Environmental and Program Management. c. ARNG Security Guard Activities – for security services provided at authorized facilities. d. ARNG Electronic Security System Installation - services to maintain Joint Services Interior Intrusion Detection Systems (J-SIIDS), Commercial Intrusion Detection Systems (CIDS), Exterior Instruction Detection Systems and Closed Circuit Television (CCTV) used for security surveillance and associated on site and off site remote monitoring equipment at authorized facilities, e. ARNG Telecommunications - services provided for installation telecommunication activities, f. ARNG Aviation Training Base Operation - services provided for Air Traffic Control (ATC), Airport Agreements management and Aircraft Rescue Fire Fighting (AFF). g. ARNG Sustainable Range Program - services provided for range operations, range maintenance, leases, rentals and equipment at authorized ranges and training lands. h. ARNG Full Time Dining Facility Operations - services provided for Food Service Operations at authorized ARNG training sites. i. Office of the Chief - Administrative Services Activities - services provided for printing and duplication, mail distribution and records management services. j. ARNG Surface Petroleum – support services provided for ARNG surface vehicle and equipment fuel, k. ARNG Aviation Reimbursable Maintenance Operations - support provided for aviation reimbursable maintenance operations to include the maintenance, fabrication, and/or repair of aircraft, aircraft subassemblies, and systems.

l. ARNG Distributed Learning Program- services provided for the operation and management of linked Distance Learning centers using information technology (audio/video telecommunications) to train National Guard personnel. m. ARNG Anti-Terrorism Program Manager Activities- services provided in support of security and anti-terrorism prevention measures in State ARNG facilities. n. ANG Facilities Operations & Maintenance (FOMA) Activities - services provided at authorized facilities for leases, real property operations, real property maintenance and repair, and O & M minor construction costs. o, ANG Environmental Program Management- services provided to accomplish environmental compliance/corrective projects, environmental services, program management, hazardous waste management, environmental planning activities and natural resources actions. p. ANG Security Guard - services in rendering security guard activities at authorized facilities. q. ANG Fire Protection Activities - services provided for authorized fire protection activities. r. ANG Natural and Cultural Resources Management - for Natural and Cultural resource Management projects to comply with environmental laws,

Agency: Department of Emergency and Military Affairs

				2019	2020	2021
Grant/Project and Description	<b>CFDA</b>	Grantor	AFIS ID	Received	Est. Rev.	Est. Rev. Footnote(s)
National Guard Military Operations and Maintenance (O&M) Projects	12.401	Department of Defense	W912L2112307	37.9	43.2	52.2 6

conserve and restore the environment.s. ANG Air Traffic Control Activities - service provided to perform non-approach control air traffic control and aviation weather observing/reporting. t. ANG Logistics Facilities - services provided for painting NG aircraft and related administrative support. u. ANG Services Resources Management – services provided by employees for training, lodging and food service activities (cooks, custodial support and food service accounting) at authorized locations. v. ANG Combat Readiness Training Center (CRTC) Base Operating Support- services provided for CRTC operations at authorized ANG centers.

w. State Family Program Activities- services provided to ARNG and ANG families preparing for deployment, during deployment and upon return from deployment to include orientation workshops, conferences and social service activities briefings, counseling and assistance.

Performance Measures	<u>2019</u>	<u>2020</u>	<u>2021</u>
Execution Rate	79.8%	95%	95%
To execute 95% or more of the entire award.			

Agency: Department of Emergency and Military Affairs

Grant/Project and Description	CFDA Grantor	AFIS ID	2019 Received	2020 Est. Rev.	2021 Est. Rev. Footnote(s)
	Total (Available/Received)	_	45,521.3	63,744.1	49,837.0
	2019 Uses of Funds	2019 Uses of Funds			
	FTE		278.0		
	Personal Services		11,362.4		
	Employee-Related Expenditures		5,097.2		
	All Other Operating Expenditures		26,929.4		
	Subtotal		43,389.0		
	Land Acquisition and Capital Projects		931.7		
	Pass-Through Funds		4,493.7		
	<b>Total Uses of Funds</b>		48,814.4		

Agency: Department of Environmental Quality

				2019	2020	2021
Grant/Project and Description	CFDA	Grantor	AFIS ID	Received	Est. Rev.	Est. Rev. Footnote(s)
Water Pollution Control State, Interstate, and Tribal Program Support	66.419	Environmental Protection Agency	106WPC5	52.5	0.0	0.0 6,8

To assist States (including territories, the District of Columbia, and Indian Tribes qualified under CWA Section 518(e)), and interstate agencies in establishing and maintaining adequate measures for prevention and control of surface and ground water pollution from both point and nonpoint sources.

Funding Priority - Fiscal Year 2013: States and Tribes will continue to focus on fulfilling their basic responsibilities under the CWA and, based upon a shared understanding with EPA of the environmental progress expected, will identify program activities that will best support attaining targeted environmental improvements. State priority efforts will include: (1) implementing monitoring strategies and the statistically-valid surveys to determine water quality status and trends; (2) fostering a watershed approach, including total maximum daily loads (TMDLs) and watershed plans designed to meet water quality standards; and (3) implementing concentrated animal feeding operations (CAFOs) and storm water permitting programs. States and Tribes will work toward adoption of nutrient criteria for fresh water for state water quality standards. States NPDES Programs will support EPA in: (1) developing and strengthening systems to ensure the integrity of the program; (2) achieving and measuring environmental results; and (3) incorporating efficiencies in permitting program operations. Water quality programs will also target actions to strengthen permitting and enforcement efforts. States will also conduct source water protection actions to protect both ground water and surface waters used for drinking water. Tribes will continue to conduct watershed assessments and will maintain and improve their capacity to implement water quality programs through monitoring, assessments, planning, data management and standards development.

Performance Measures	<u>2019</u>	<u>2020</u>	<u>2021</u>
----------------------	-------------	-------------	-------------

Substantial adherence to grant work plan.

ADEQ will measure progress against the work plan deliverables in each grant/federal fund.

Agency: Department of Environmental Quality

				2019	2020	2021
Grant/Project and Description	CFDA	Grantor	AFIS ID	Received	Est. Rev.	Est. Rev. Footnote(s)
Water Pollution Control State, Interstate, and Tribal Program Support	66.419	Environmental Protection Agency	106WPC6	270.9	0.0	0.0 6,8

To assist States (including territories, the District of Columbia, and Indian Tribes qualified under CWA Section 518(e)), and interstate agencies in establishing and maintaining adequate measures for prevention and control of surface and ground water pollution from both point and nonpoint sources.

Funding Priority - Fiscal Year 2013: States and Tribes will continue to focus on fulfilling their basic responsibilities under the CWA and, based upon a shared understanding with EPA of the environmental progress expected, will identify program activities that will best support attaining targeted environmental improvements. State priority efforts will include: (1) implementing monitoring strategies and the statistically-valid surveys to determine water quality status and trends; (2) fostering a watershed approach, including total maximum daily loads (TMDLs) and watershed plans designed to meet water quality standards; and (3) implementing concentrated animal feeding operations (CAFOs) and storm water permitting programs. States and Tribes will work toward adoption of nutrient criteria for fresh water for state water quality standards. States NPDES Programs will support EPA in: (1) developing and strengthening systems to ensure the integrity of the program; (2) achieving and measuring environmental results; and (3) incorporating efficiencies in permitting program operations. Water quality programs will also target actions to strengthen permitting and enforcement efforts. States will also conduct source water protection actions to protect both ground water and surface waters used for drinking water. Tribes will continue to conduct watershed assessments and will maintain and improve their capacity to implement water quality programs through monitoring, assessments, planning, data management and standards development.

Performance Measures	<u>2019</u>	<u>2020</u>	<u>2021</u>
Substantial adherence to grant work plan			
ADEQ will measure progress against the work plan deliverables in each grant/federal fun	d.		

Agency: Department of Environmental Quality

				2019	2020	2021
Grant/Project and Description	CFDA	Grantor	AFIS ID	Received	Est. Rev.	Est. Rev. Footnote(s)
Water Pollution Control State, Interstate, and Tribal Program Support	66.419	Environmental Protection Agency	106WPC7	0.0	223.8	223.8 3,6

To assist States (including territories, the District of Columbia, and Indian Tribes qualified under CWA Section 518(e)), and interstate agencies in establishing and maintaining adequate measures for prevention and control of surface and ground water pollution from both point and nonpoint sources.

Funding Priority - Fiscal Year 2013: States and Tribes will continue to focus on fulfilling their basic responsibilities under the CWA and, based upon a shared understanding with EPA of the environmental progress expected, will identify program activities that will best support attaining targeted environmental improvements. State priority efforts will include: (1) implementing monitoring strategies and the statistically-valid surveys to determine water quality status and trends; (2) fostering a watershed approach, including total maximum daily loads (TMDLs) and watershed plans designed to meet water quality standards; and (3) implementing concentrated animal feeding operations (CAFOs) and storm water permitting programs. States and Tribes will work toward adoption of nutrient criteria for fresh water for state water quality standards. States NPDES Programs will support EPA in: (1) developing and strengthening systems to ensure the integrity of the program; (2) achieving and measuring environmental results; and (3) incorporating efficiencies in permitting program operations. Water quality programs will also target actions to strengthen permitting and enforcement efforts. States will also conduct source water protection actions to protect both ground water and surface waters used for drinking water. Tribes will continue to conduct watershed assessments and will maintain and improve their capacity to implement water quality programs through monitoring, assessments, planning, data management and standards development.

Performance Measures	<u>2019</u>	<u>2020</u>	<u>2021</u>

Substantial adherence to grant work plan

ADEQ will measure progress against the work plan deliverables in each grant/federal fund.

Agency: Department of Environmental Quality

Substantial adherence to grant work plan

Grant/Project and Description	CFDA	Grantor	AFIS ID	2019 Received	2020 Est. Rev.	2021 Est. Rev.	Footnote(s)
Water Quality Management Planning	66.454	Environmental Protection Agency	604B16	52.2	0.0	0.0	2, 6, 8
To assist States (including territories and the District of Columbia) (RPCPOs), and Interstate Organizations (IOs) in carrying out water Priority - Fiscal Year 2013: Funds are allotted by state in accordant funds are used to determine the nature and extent of point and non-management plans. States are encouraged to give priority to waters emphasize a watershed approach in developing their state workplate effort as stated in the Agency's Strategic Plan.	or quality manag nee with Section point source w shed restoration	gement (WQM) planning n 604(b) of the Clean Wa rater pollution and to dev n planning. EPA is reque	g. Funding ater Act. Grant relop water qualit sting states to	y			
Performance Measures		<u>2019</u>	<u>2020</u>	<u>2021</u>			

**Protection Agency** 

Water Quality Management Planning 66.454 Environmental 604B18 27.2 110.0 110.0 2.6

To assist States (including territories and the District of Columbia), Regional Public Comprehensive Planning Organizations (RPCPOs), and Interstate Organizations (IOs) in carrying out water quality management (WQM) planning. Funding Priority - Fiscal Year 2013: Funds are allotted by state in accordance with Section 604(b) of the Clean Water Act. Grant funds are used to determine the nature and extent of point and non-point source water pollution and to develop water quality management plans. States are encouraged to give priority to watershed restoration planning. EPA is requesting states to emphasize a watershed approach in developing their state workplans. This will complement the Agency's overall watershed effort as stated in the Agency's Strategic Plan.

Performance Measures	<u>2019</u>	<u>2020</u>	<u>2021</u>
Substantial adherence to grant work plan			

Agency: Department of Environmental Quality

				2019	2020	2021
Grant/Project and Description	CFDA	Grantor	AFIS ID	Received	Est. Rev.	Est. Rev. Footnote(s)
Air Pollution Control Program Support	66.001	Environmental Protection Agency	APC	392.4	0.0	0.0 2, 6, 8

The objectives of the §105 program are to assist State, Tribal, Municipal, Intermunicipal, and Interstate agencies in planning, developing, establishing, improving, and maintaining adequate programs for the continuing prevention and control of air pollution and/or in the implementation of national primary and secondary air quality standards.

Projects should also focus on addressing environmental justice (EJ) concerns in communities. EJ is the fair treatment and meaningful involvement of all people regardless of race, color, national origin, or income with respect to the development, implementation, and enforcement of environmental laws, regulations, and policies.

Funding Priority - Fiscal Year 2013: By nature, much of the work occurring in FY 2012, including the implementation of mobile, area and stationary source pollution controls, will continue into FY 2013. However, several new developments will alter the priorities for the program across the country in FY 2013 - the response to the revised national ambient air quality standards (NAAOS) for ozone, lead, fine particulates (PM2.5), nitrogen dioxide (NO2), CO and sulfur dioxide (SO2). Recipients will continue to review air quality reports and take appropriate actions dealing with new violating areas with any of the NAAQS; submit re-designation requests including maintenance plans for areas with clean air quality data as appropriate; work with local area stakeholders to support innovative and local initiatives; continue to implement 1997 8-hr ozone NAAQS by submitting State Implementation Plans (SIPs); begin SIP planning for attaining the 2008 8-hr ozone NAAQS standards; and submitting any outstanding ozone SIP elements (including prior commitments). Although not required to do so, recipients may also choose to prepare recommendations on designations for the revised 2012 PM2.5 NAAQS. For PM2.5, recipients will submit any outstanding PM2.5 SIP elements as needed and implement PM2.5 plans designed to attain the 1997 and 2006 NAAQS, states will work with local agencies to implement woodstove change-out programs in areas where change-outs could significantly reduce ambient particle concentrations. Areas may also explore feasibility of changing out existing outdoor wood-fired boilers to significantly reduce PM2.5 concentrations. Recipients will also work on monitoring and SIP planning to attain the Lead (Pb) NAAQS. As in FY 2012, for ambient monitoring, all state/local primary quality assurance organizations operate monitors and submit NAAOS pollutant data, Photochemical Assessment Monitoring Stations (PAMS), and quality assurance (QA) data to AQS directly or indirectly through another organization according to schedule in 40 CFR Part 58. Data must also meet quality assurance requirements according to Appendix A to 40 CFR Part 58. These organizations will also submit their required annual (monitoring) network plans by July 1, 2013. They must also certify their 2011 NAAQS pollutant data in AQS and provide supporting documentation by May 1, 2013 (state/local only, unless tribal work plan requirement). Additionally, monitoring organizations will report real

Agency: Department of Environmental Quality

				2019	2020	2021
Grant/Project and Description	CFDA	Grantor	AFIS ID	Received	Est. Rev.	Est. Rev. Footnote(s)
Air Pollution Control Program Support	66.001	Environmental Protection Agency	APC	392.4	0.0	0.0 2, 6, 8

time ozone and PM2.5 data to the AirNOW system for cities required to report the Air Quality Index (AQI) (state/local only). Air quality reporting, including particle pollution forecasting, will be expanded to additional cities. States affected by CAIR continue to contribute a portion of their grant funds to support a centrally-administered emissions budget and trading program as part of their PM and NOx State Implementation Plans. For regional haze, states and other stakeholders will continue to work with EPA on issues related to submitted regional haze SIPs and will continue to implement Best Available Retrofit Technology (BART) requirements. As in FY 2012, funds for air toxics purposes are provided to: operate existing air toxics monitoring networks operated by state, tribal, and local agencies in order to better characterize air toxics risks and assess the effectiveness of control strategies. Recipients will collect data for the annual integrated emissions inventory; implement delegated or approved section 112, 111(d) and 129 standards, as appropriate, for major sources and area sources; implement delegated residual risk standards; and work with communities to develop and implement local air toxics programs that address outdoor, indoor, and mobile sources with emphasis on areas with potential environmental justice concerns. State and local air pollution control agencies work with EPA to operate the national fine particulate (PM2.5) monitoring network to accurately assess and characterize the nature and extent of fine particulates (PM2.5) across the country. This assessment is necessary to determine the air quality status of an area in relation to the national PM2.5 ambient air quality standard. At least three years of quality-assured data are required in order to determine an area's attainment status. The air quality status of an area will determine the nature and complexity of its attainment plan, its associated control strategies, and its implementation schedule. The immediate goals of this multi-year program are: appropriate spatial characterization of PM2.5 NAAOS; public reporting of PM2.5 in the Air Quality Index; characterization of PM2.5 chemical speciation data for long term trends; development and accountability of emission control programs and tracking of regional haze, and limited support of health studies; implementation of NCore CO, SO2, NO2/NOy trace-level monitoring to support characterization of PM precursors; assessment of PM2.5 data quality; and procurement and testing of PM2.5 filters. Grant funds are used to provide support to eligible state and local air agencies for continued operation of high value federal reference method (FRM) and speciation monitoring sites; additional investments in PM2.5 mass and speciation continuous monitoring and associated data management systems for timely reporting of high quality data; and continued investments in precursor gas analyzers, data analyses, and quality assurance activities that will support better understanding of particle formation.

**Agency:** Department of Environmental Quality

Grant/Project and Description	CFDA	Grantor	AFIS ID	2019 Received	2020 Est. Rev.	2021 Est. Rev.	Footnote(s)
Air Pollution Control Program Support	66.001	Environmental Protection Agency	APC	392.4	0.0	0.0	2, 6, 8
Performance Measures		<u>2019</u>	<u>2020</u>	<u>2021</u>			
Substantial adherence to grant work plan							
ADEQ will measure progress against the work plan deliverables in	n each grant/f	ederal fund.					
Superfund State, Political Subdivision, and Indian Tribe Site- Specific Cooperative Agreements	66.802	Environmental Protection Agency	DOD	0.0	0.0	0.0	2, 6

To (1) conduct site characterization activities at potential or confirmed hazardous waste sites; (2) undertake response planning and implementation actions at sites on the National Priorities List (NPL) to clean up the hazardous waste sites that are found to pose hazards to human health; and (3) effectively implement the statutory requirements of CERCLA 121(f) which mandates substantial and meaningful State involvement.

Funding Priority - Fiscal Year 2013: Funding must be used at specific hazardous waste sites to: (1) conduct non time critical removal actions; (2) perform site characterization activities such as preliminary assessments, site inspections, remedial investigations, feasibility studies, and remedial design activities at potential or confirmed hazardous waste sites; (3) conduct remedial actions (i.e., clean up) at uncontrolled hazardous waste sites as listed on the National Priorities List (40 CFR 300); (4) support CERCLA implementation activities; (5) identify Potentially Responsible Parties (PRPs); (6) conduct settlement negotiations; (7) take enforcement actions against PRPs; and (8) oversee PRP cleanups.

Performance Measures	<u>2019</u>	<u>2020</u>	<u>2021</u>
Substantial adherence to grant work plan			

**Agency:** Department of Environmental Quality

				2019	2020	2021
Grant/Project and Description	CFDA	Grantor	AFIS ID	Received	Est. Rev.	Est. Rev. Footnote(s)
Superfund State, Political Subdivision, and Indian Tribe Site- Specific Cooperative Agreements	66.802	Environmental Protection Agency	DOD-2	870.5	2,200.9	2,200.9 6

To (1) conduct site characterization activities at potential or confirmed hazardous waste sites; (2) undertake response planning and implementation actions at sites on the National Priorities List (NPL) to clean up the hazardous waste sites that are found to pose hazards to human health; and (3) effectively implement the statutory requirements of CERCLA 121(f) which mandates substantial and meaningful State involvement.

Funding Priority - Fiscal Year 2013: Funding must be used at specific hazardous waste sites to: (1) conduct non time critical removal actions; (2) perform site characterization activities such as preliminary assessments, site inspections, remedial investigations, feasibility studies, and remedial design activities at potential or confirmed hazardous waste sites; (3) conduct remedial actions (i.e., clean up) at uncontrolled hazardous waste sites as listed on the National Priorities List (40 CFR 300); (4) support CERCLA implementation activities; (5) identify Potentially Responsible Parties (PRPs); (6) conduct settlement negotiations; (7) take enforcement actions against PRPs; and (8) oversee PRP cleanups.

Performance Measures	<u>2019</u>	<u>2020</u>	<u>2021</u>
Substantial adherence to grant work plan			

### Interagency Hazardous Materials Public Sector Training and Planning Grants Department of Transportation HMEP 207.5 256.6 256

To increase State, local, territorial and Native American tribal effectiveness to safely and efficiently handle hazardous materials accidents and incidents; enhance implementation of the Emergency Planning and Community Right-to-Know Act of 1986 (EPCRA); and encourage a comprehensive approach to emergency planning and training by incorporating response to transportation standards.

Performance Measures	<u>2019</u>	<u>2020</u>	<u>2021</u>		
Substantial adherence to grant work plan					
ADEQ will measure progress against the work plan deliverables in each grant/federal fund.					

**Agency:** Department of Environmental Quality

				2019	2020	2021
Grant/Project and Description	CFDA	Grantor	AFIS ID	Received	Est. Rev.	Est. Rev. Footnote(s)
Leaking Underground Storage Tank Trust Fund Corrective Action Program	66.805	Environmental Protection Agency	LUST	784.2	1,560.5	1,560.5 6

To support State (including Territories that are included in the definition of 'State' in the Solid Waste Disposal Act) and Tribal corrective action programs that address releases from underground storage tanks.

Funding Priorities - Fiscal Year 2013: Assistance agreements to states and Tribes will support activities in making progress in cleaning up petroleum leaks by initiating and completing cleanups, and reducing the backlog of sites not yet cleaned up. In FY 2013, not less than 80 percent of LUST cleanup appropriated funds will be provided to states to carry out the LUST cleanup program. High priority tasks include better site characterization efforts, remedy selection review, other technical assistance and management, oversight and enforcement activities at unaddressed LUST sites.

The LUST program received funding in the FY 2009 American Recovery and Reinvestment Act (ARRA) of 2009. All of these funds were obligated; however, \$9.2 million was returned by one state and subsequently rescinded by Congress. The ARRA funds were outlayed through mid-FY 2013. Additional details can be found at http://www.epa.gov/recovery/ and http://www.recovery.gov/Pages/default.aspx.

Performance Measures	<u>2019</u>	<u>2020</u>	<u>2021</u>
Substantial adherence to grant work plan			
ADEQ will measure progress against the work plan deliverables in each grant/federal	fund.		

**Agency:** Department of Environmental Quality

				2019	2020	2021
Grant/Project and Description	CFDA	Grantor	AFIS ID	Received	Est. Rev.	Est. Rev. Footnote(s)
Superfund State, Political Subdivision, and Indian Tribe Site- Specific Cooperative Agreements	66.802	Environmental Protection Agency	MSCA	0.0	0.0	0.0 2,6

To (1) conduct site characterization activities at potential or confirmed hazardous waste sites; (2) undertake response planning and implementation actions at sites on the National Priorities List (NPL) to clean up the hazardous waste sites that are found to pose hazards to human health; and (3) effectively implement the statutory requirements of CERCLA 121(f) which mandates substantial and meaningful State involvement.

Funding Priority - Fiscal Year 2013: Funding must be used at specific hazardous waste sites to: (1) conduct non time critical removal actions; (2) perform site characterization activities such as preliminary assessments, site inspections, remedial investigations, feasibility studies, and remedial design activities at potential or confirmed hazardous waste sites; (3) conduct remedial actions (i.e., clean up) at uncontrolled hazardous waste sites as listed on the National Priorities List (40 CFR 300); (4) support CERCLA implementation activities; (5) identify Potentially Responsible Parties (PRPs); (6) conduct settlement negotiations; (7) take enforcement actions against PRPs; and (8) oversee PRP cleanups.

Performance Measures	2019	<u>2020</u>	<u>2021</u>
Substantial adherence to grant work plan			

**Agency:** Department of Environmental Quality

				2019	2020	2021
Grant/Project and Description	CFDA	Grantor	AFIS ID	Received	Est. Rev.	Est. Rev. Footnote(s)
Superfund State, Political Subdivision, and Indian Tribe Site- Specific Cooperative Agreements	66.802	Environmental Protection Agency	MSCA-2	288.4	612.6	612.6 6

To (1) conduct site characterization activities at potential or confirmed hazardous waste sites; (2) undertake response planning and implementation actions at sites on the National Priorities List (NPL) to clean up the hazardous waste sites that are found to pose hazards to human health; and (3) effectively implement the statutory requirements of CERCLA 121(f) which mandates substantial and meaningful State involvement.

Funding Priority - Fiscal Year 2013: Funding must be used at specific hazardous waste sites to: (1) conduct non time critical removal actions; (2) perform site characterization activities such as preliminary assessments, site inspections, remedial investigations, feasibility studies, and remedial design activities at potential or confirmed hazardous waste sites; (3) conduct remedial actions (i.e., clean up) at uncontrolled hazardous waste sites as listed on the National Priorities List (40 CFR 300); (4) support CERCLA implementation activities; (5) identify Potentially Responsible Parties (PRPs); (6) conduct settlement negotiations; (7) take enforcement actions against PRPs; and (8) oversee PRP cleanups.

Performance Measures	<u>2019</u>	2020	<u>2021</u>
Substantial adherence to grant work plan			

Agency: Department of Environmental Quality

				2019	2020	2021
Grant/Project and Description	CFDA	Grantor	AFIS ID	Received	Est. Rev.	Est. Rev. Footnote(s)
Surveys, Studies, Research, Investigations, Demonstrations, and Special Purpose Activities Relating to the Clean Air Act	66.034	Environmental Protection Agency	NATTS	55.7	49.4	49.4 6

To support Surveys, Studies, Research, Investigations, Demonstrations and Special Purpose assistance relating to the causes, effects (including health and welfare effects), extent, prevention, and control of air pollution to include such topics as air quality, acid deposition, climate change, global programs, indoor environments, radiation, mobile source technology and community-driven approaches to transportation and emissions reduction.

Projects should also focus on addressing environmental justice (EJ) concerns in communities. EJ is the fair treatment and meaningful involvement of all people regardless of race, color, national origin, or income with respect to the development, implementation, and enforcement of environmental laws, regulations, and policies.

- (1) Indoor Environments. Activities will support surveys, studies, research, training, outreach, education, investigations or demonstrations performed by organizations that lead to effective outreach strategies to educate key audiences about indoor air pollutants, their associated health risks and encourage effective mitigation and control strategies. Currently, the Program focuses on several critical aspects of indoor air quality that pose significant risks to public health, and in particular, to children and other disproportionately impacted segments of society. Program focus includes, but is not limited to, reducing the exposure of children and others with asthma to indoor triggers that worsen their condition; promoting the adoption of operation and maintenance practices in schools, homes and other buildings throughout the nation to reduce the harmful effects of poor indoor air quality on the health of the public, students and staff; promoting voluntary radon testing by homeowners to identify elevated levels and fix them when they are found; as well as working with homebuilders to incorporate radon resistant construction features into new homes; and encouraging adult smokers to protect their children from the adverse health effects of environmental exposure to secondhand smoke by making a conscious decision to smoke outside and keep their homes and cars smokefree.
- (2) Radiation. Activities support technical, outreach, and educational projects relating to environmental radiation. Activities also support the national environmental radiation monitoring program. This program prepares for and responds to incidents involving nuclear or radiological material, oversees the safe disposal of radioactive waste, maintains two laboratories that perform radiological sampling and analyses, and provides standards for protecting human health and the environment from radioactive material. Program focus includes, but is not limited, to the following activities: performance testing and evaluation, development of analytical procedures, purchasing of radiation laboratory equipment and support and enhancement of radiological laboratory capability and capacity across the nation to reduce the gap in analyzing

Agency: Department of Environmental Quality

				2019	2020	2021
Grant/Project and Description	CFDA	Grantor	AFIS ID	Received	Est. Rev.	Est. Rev. Footnote(s)
Surveys, Studies, Research, Investigations, Demonstrations, and Special Purpose Activities Relating to the Clean Air Act	66.034	Environmental Protection Agency	NATTS	55.7	49.4	49.4 6
environmental samples following a significant national radiological in	ncident.					

- (3) Community-Scale Air Toxics Ambient Monitoring (CSATAM). The CSATAM Grant Program results in two-year projects designed to assist state, local and tribal communities in identifying and profiling air toxics sources, characterizing the degree and extent of local air toxics problems and tracking progress of air toxics reduction activities in specific local areas without reliance on often uncertain estimates of emissions and air dispersion models. Further, projects typically allow the recipient state, local and tribal air pollution control agencies to establish or enhance hazardous air pollutant monitoring networks, thus providing long term capability to investigate and assess specific local air quality scenarios of concern. The program will continue working with grant recipients that received funding in previous years.
- (4) Mobile Sources Technologies. Projects encompass studies and investigations utilizing state-of-the-art experimental techniques in advanced engine development technology, including hydraulic hybrid drive-trains, to optimize fuel economy, reduce exhaust emissions (including PM and NOx) and improve performance. In addition, projects may support studies identifying barriers to technological innovation, analyzing innovative strategies for overcoming these barriers, encouraging the development and adoption of new vehicle and fuel technologies for the control of emissions.
- (5) Heavy Duty Truck Fuel Consumption and Emissions Reductions. This program studies and analyzes fuel consumption and emissions reductions associated with the use of innovative technologies for heavy duty diesel trucks. Projects involve truck fleets that operate under varying conditions in order to evaluate the effectiveness of the various technologies.
- (6) National Internet-based On-Board Diagnostic (OBD) Information Exchange. This program supports activities that maintain, update and improve the Internet-based information clearinghouse to facilitate accurate and timely exchange of technical information related to on-board diagnostic (OBD) between state inspection/maintenance programs, the automotive industry and the general public.
- (7) Integrated Assessment of Transportation-Related Policies on Greenhouse Gases, Land Use Change, and Other Economy-Wide Impacts (Integrated Assessment). This program is designed to improve the public data underlying well-established integrated assessment models used to analyze both climate change impacts and the linkages between renewable fuels and climate change. Additionally, projects are intended to further the public's understanding of the interaction of the economic,

Agency: Department of Environmental Quality

				2019	2020	2021
Grant/Project and Description	CFDA	Grantor	AFIS ID	Received	Est. Rev.	Est. Rev. Footnote(s)
Surveys, Studies, Research, Investigations, Demonstrations, and Special Purpose Activities Relating to the Clean Air Act	66.034	Environmental Protection Agency	NATTS	55.7	49.4	49.4 6

energy, and environmental impacts of increased renewable fuel usage in the U.S. transportation sector using a robust modeling framework.

- (8) Climate Change. The Climate Change Division (CCD) supports activities relating to improving economic, technical and programmatic understanding of climate change. CCD supports technical, outreach, and education projects regarding climate change impacts, mitigation and adaptation options in order for private and public sectors may more effectively and comprehensively address their climate goals. Additionally, CCD supports projects that break down market barriers that may limit investment in technologies that reduce methane and non-CO2 greenhouse gases; address the technical issues surrounding sequestration and carbon storage; address collection and analyses of economic data relating to climate change; and the Global Methane Initiative (GMI) that support climate technology transfer in developing and transition countries. The Global Methane Initiative is an international public-private initiative that advances cost effective, near-term methane recovery and use as a clean energy source in four sectors: agriculture, coal mines, landfills, and oil and gas systems. GMI projects reduce greenhouse gas emissions in the near term and provide a number of important environmental and economic co-benefits. Co-benefits include stimulating local economic growth, creating new sources of affordable alternative energy, improving local air and water quality with associated public health benefits and increasing industrial worker safety. CCD also supports the Greenhouse Gas Reporting program that will help facilities that participate in voluntary, state-based and federal GHG reporting programs better understand the requirements of voluntary and state GHG reporting programs in comparison to the federal rule, and identify options for how data collected through state and federal reporting requirements may be used to inform state GHG programs and facility-level efforts to identify emissions-reduction opportunities. Climate Economics Program objective is to advance the field of climate economic and integrated assessment modeling through a regular series of studies on GHG emissions and approaches to mitigating emissions and climate impacts. Climate Science Impacts objectives include leveraging studies which focus on climate impacts on environmental justice issues and tribal communities, and inform adaptation policy development and planning for tribal and environmental justice communities.
- (9) Climate Protection Partnerships. EPA funds Global Climate Change programs which are voluntary government/industry partnership programs designed to capitalize on the opportunities that consumers, businesses, and organizations have for making sound investments in efficient equipment, policies and practices. The Global Climate Change program will manage a number of efforts to remove barriers in the marketplace and to deploy technology faster in the residential, commercial, and industrial sectors of the economy. Our programs work by overcoming widely acknowledged barriers to energy efficiency:

Agency: Department of Environmental Quality

				2019	2020	2021
Grant/Project and Description	<b>CFDA</b>	Grantor	AFIS ID	Received	Est. Rev.	Est. Rev. Footnote(s)
Surveys, Studies, Research, Investigations, Demonstrations, and Special Purpose Activities Relating to the Clean Air Act	66.034	Environmental Protection Agency	NATTS	55.7	49.4	49.4 6

lack of clear, reliable information on technology opportunities; lack of awareness of energy efficient products and services; lack of financing options to turn lifecycle energy savings into initial cost savings for consumers; and low incentives to manufacturers for efficiency research and development. In addition, our Global Climate Change programs will provide technical assistance, training, information exchange and other forms of cooperation to enhance the capabilities of governments and other stakeholders to protect human health and the environment regionally and globally.

(10) Near-road Nitrogen Dioxide (NO2) Monitoring. In accordance with the final NO2 National Ambient Air Quality Standards (NAAQS), state and local air pollution control agencies (grantees) are required to establish near-road monitoring stations to ensure the collection of data necessary for determining compliance with the standard as well as to protect human health and the environment. Grantees will purchase capital equipment and work with local Department of Transportation agencies to ensure unique siting criteria are met in the establishment of the new monitoring stations.

Performance Measures	2019	2020 2021

Substantial adherence to grant work plan

ADEQ will measure progress against the work plan deliverables in each grant/federal fund. The fiscal year 2015 grant work plan outputs were related to the operation of an air quality monitoring network for certain chemical constituents, and are not mutua

Agency: Department of Environmental Quality

				2019	2020	2021
Grant/Project and Description	CFDA	Grantor	AFIS ID	Received	Est. Rev.	Est. Rev. Footnote(s)
Environmental Information Exchange Network Grant Program and Related Assistance	66.608	Environmental Protection Agency	NEIEN-18	0.0	200.0	200.0 2, 3, 6

EPA, states, territories, and tribes are working together to develop the National Environmental Information Exchange Network, a secure, Internet- and standards-based way to support electronic data reporting, sharing, and integration of both regulatory and non-regulatory environmental data. States, tribes and territories exchanging data with each other or with EPA should make the Exchange Network (EN) and the Agency's connection to it, the Central Data Exchange (CDX), the standard way they exchange data and should phase out any legacy methods they have been using. More information on the Exchange Network is available at www.exchangenetwork.net. The EN Grant Program provides funding to states, territories, tribes, and inter-tribal consortia to develop the information technology and information management capabilities they need to actively participate in the Exchange Network. This program supports the exchange of data; mentoring, planning and training activities; and collaborative work within the Exchange Network. This grant program may also be used to fund the standardization, exchange and integration of geospatial information to address environmental, natural resource, and humanhealth challenges.

Funding Priority - Fiscal Year 2013: STAG (competitive): Projects supported by the FY 2013 EN Grant Program, which are funded through EPA's STAG account, must address at least one priority activity from one of the following tiers: Tier 1activities that lead to the creation of services that make subsets of data available as XML or JSON. This should include the REpresentational State Transfer (REST)-based services that conform to the EN REST Standard (completed at the end of 2012) or EN SOAP services. Specific areas of focus for publishing proposals include: 1. Supporting mobile and desktop applications and publishing/accessing environmental information sources; 2. Integrating with web applications; 3. Publishing data to publicly accessible web pages; and 4. Developing a high-level Dashboard for program managers and Agency executives. Phase 2 Flows. New flows that advance Phase 2 Network priorities. Possible flows include: 1. Air Facility System (AFS); 2. Safe Drinking Water Information System (SDWIS) Compliance data; 3. Electronic Notice of Intent (eNOI) flow to Integrated Compliance Information System - National Pollutant Discharge Elimination System (ICIS-NPDES); Use of the EN for Virtual Sharing (especially cross-state, cross-tribal, or state-tribal) of data, including institutional controls at contamination sites, data on cleanup sites, data sets of national significance to tribes (e.g., open dumps), UST data, and data that support environmental management of multi-state or regional airsheds, watersheds, and water bodies of priority concern (e.g., Great Lakes, Chesapeake Bay). Virtual Node Implementation Support for States, Tribes, and Territories: 1. Support transitioning from nodes to virtual nodes; 2. Create data publishing services and new data flows on virtual nodes; 3. Support virtual node related security analyses and plans; Shared CROMERR Services and Components; Design systems to utilize new EPA web services that provide CROMERR compliant functionality (e.g.,

Agency: Department of Environmental Quality

	2019	2020	2021
AFIS ID	Received	Est. Rev.	Est. Rev. Footnote(s)
NEIEN-18	0.0	200.0	200.0 2, 3, 6
	NEIEN-18	NEIEN-18 0.0	NEIEN-18 0.0 200.0

electronic signature), minimizing redundant development by partners and streamlining Technical Review Committee (TRC) application reviews/approvals. Examples of specific potential projects related to these broad topics include the following: 1. Collaborative Opportunity: A partnership proposal that includes joint state and/or tribal efforts to develop an application that uses EN web services (e.g., solicit services) to enable a user to query databases for information related to remediation sites (e.g., underground storage tanks, hazardous waste sites) such as institutional controls, displaying and accessing site data through a spatial view, presenting data in tabular format, and enabling users to download data in a variety of formats. To power this application, the partners would need to define and/or implement schemas and EN web services to make the data available to the application; Collaborative Opportunity: A partnership proposal that builds an eReporting system integrating one or more EPA web services that provide CROMERR compliant functionality (e.g., electronic signature). In order for this proposal to be eligible for funding, applicants must commit to flowing the reported data to EPA using the EN, thus providing a complete end-to-end electronic reporting solution for environmental data; Geo-enabled Field Data Collection Tool: Development and sharing of source code for a field data collection tool for emergency response, inspection, compliance verification, or other activities. The tool will use GIS visualization and integrated GPS, allow updates to be made in the field, and then flow data back to back-end systems via the EN. This project will utilize key strengths of the EN program by enabling the flow of secure data, in near real-time, to multiple locations. The project could include developing EN standards and services which could plug into other tools such as Scribe for emergency response or other existing applications used in field deployment. The grantee can utilize EPA's FRS web service, that will provide subfacility data and their locations from multiple media programs, as well as submitting to other systems as appropriate. In addition, EPA will enable the data service to filter data by specific source(s), such as real-time emergency response data, or a subset of data from a specific state. The grantee can also collaborate with EPA to develop additional FRS web services as necessary. To ensure close collaboration between EPA and state, tribal, and territorial partners, any assistance agreements to develop this tool will be awarded as cooperative agreements. Tier 2 Phase 1-10 Priority Flows: Additional funding for completing 10 priority flows: 1. implementation by an EN partner (or partners) of one of the 10 flows that they currently have not completed; 2. Addition of entirely new modules to existing data flows. For example, adding an entire class of UIC reporting, adding a new RCRAInfo module, or adding a new data family under ICIS-NPDES. Operations and maintenance of flows is not an eligible activity for funding; Development and deployment of CROMERR upgrades to an existing electronic reporting system, described in a CROMERR application previously approved by EPA, to bring it into compliance with the regulatory standards. Collaborative Opportunity: Partnership to develop multi-program CROMERR application for states that currently do not have an enterprise-wide approach; application should seek to leverage solutions implemented by

Agency: Department of Environmental Quality

				2019	2020	2021
Grant/Project and Description	CFDA	Grantor	AFIS ID	Received	Est. Rev.	Est. Rev. Footnote(s)
Environmental Information Exchange Network Grant Program and Related Assistance	66.608	Environmental Protection Agency	NEIEN-18	0.0	200.0	200.0 2, 3, 6

other states already approved by EPA. Collaborative Tribal Opportunity: Tribal governments and inter-tribal consortia are eligible to apply for EN grants to build tribal capacity that will result in enhancing environmental programs on tribal lands and the ability to share environmental data electronically with EN partners. Collaborative tribal capacity building proposals must include multiple tribes and identify tribes with existing capacity that can serve as mentors. Collaborative tribal capacity proposals must identify specific outputs and outcomes that result in the increased ability to share environmental information/data electronically with EPA and/or other EN partners (e.g., developing a back-end database for a priority data system). Tier 3 -- Phase 1-10 Priority Flows: Funds for partners already flowing one or more of the 10 priority flows, that will upgrade one or more of these data flows by: 1. Adding historical data; 2. Adding new data elements; 3. Changing processes; 4. Modifying XML schema; 5. Adding new parameters; and 6. Creating geo-enabled data. Development and deployment of other innovative data exchanges (e.g., emergency response, open dump, surface coal mining data integration and reporting, support for sustainable development through sharing data related to transit, zoning/master plan, building permits and LEED buildings and infrastructure initiatives such as water quality laboratory data reporting) that are applicable to multiple partners. Updating large national data sets: Schema development effort that will enable states to flow data through the EN to update large national datasets that fall under Appendix E of OMB Circular A-16: 'Coordination of Geographic Information and Related Spatial Data Activities.' These datasets can include: the National Hydrography Dataset (NHD), National Watershed Boundary dataset, National Wetland Inventory Dataset, National Elevation Dataset, Geographic Names Dataset, and other datasets.

STAG (associated program support): EN governance, support for shared services, technical assistance to EN partners, hosting EN national meetings.

EPM (competitive): expanding tribal participation in the EN outreach to federally recognized tribes through hosting the national tribal users meeting: design and maintenance of a website and publication of a regular newsletter: support tribal participation on EN governance groups: promote collaboration, mentoring and information sharing among tribal stakeholders: through development of a mentoring program.

Agency: Department of Environmental Quality

				20	19	2020	2021	
Grant/Project and Description	CFDA	Grantor	AFIS ID	Reco	eived	Est. Rev.	Est. Rev.	Footnote(s)
<b>Environmental Information Exchange Network Grant Program</b> and Related Assistance	66.608	Environmental Protection Agency	NEIEN-1	8	0.0	200.0	200.0	2, 3, 6
Performance Measures		<u>2019</u>	<u>2020</u>	<u>2021</u>				
Substantial Adherence to grant work plan								
ADEQ will measure progress against the work plan deliverables in	each grant/fe	ederal fund.						

Agency: Department of Environmental Quality

				2019	2020	2021
Grant/Project and Description	CFDA	Grantor	AFIS ID	Received	Est. Rev.	Est. Rev. Footnote(s)
Environmental Information Exchange Network Grant Program and Related Assistance	66.608	Environmental Protection Agency	NIEN15	121.4	0.0	0.0 2, 6, 8

EPA, states, territories, and tribes are working together to develop the National Environmental Information Exchange Network, a secure, Internet- and standards-based way to support electronic data reporting, sharing, and integration of both regulatory and non-regulatory environmental data. States, tribes and territories exchanging data with each other or with EPA should make the Exchange Network (EN) and the Agency's connection to it, the Central Data Exchange (CDX), the standard way they exchange data and should phase out any legacy methods they have been using. More information on the Exchange Network is available at www.exchangenetwork.net. The EN Grant Program provides funding to states, territories, tribes, and inter-tribal consortia to develop the information technology and information management capabilities they need to actively participate in the Exchange Network. This program supports the exchange of data; mentoring, planning and training activities; and collaborative work within the Exchange Network. This grant program may also be used to fund the standardization, exchange and integration of geospatial information to address environmental, natural resource, and humanhealth challenges.

Funding Priority - Fiscal Year 2013: STAG (competitive): Projects supported by the FY 2013 EN Grant Program, which are funded through EPA's STAG account, must address at least one priority activity from one of the following tiers: Tier 1activities that lead to the creation of services that make subsets of data available as XML or JSON. This should include the REpresentational State Transfer (REST)-based services that conform to the EN REST Standard (completed at the end of 2012) or EN SOAP services. Specific areas of focus for publishing proposals include: 1. Supporting mobile and desktop applications and publishing/accessing environmental information sources; 2. Integrating with web applications; 3. Publishing data to publicly accessible web pages; and 4. Developing a high-level Dashboard for program managers and Agency executives. Phase 2 Flows. New flows that advance Phase 2 Network priorities. Possible flows include: 1. Air Facility System (AFS); 2. Safe Drinking Water Information System (SDWIS) Compliance data; 3. Electronic Notice of Intent (eNOI) flow to Integrated Compliance Information System - National Pollutant Discharge Elimination System (ICIS-NPDES); Use of the EN for Virtual Sharing (especially cross-state, cross-tribal, or state-tribal) of data, including institutional controls at contamination sites, data on cleanup sites, data sets of national significance to tribes (e.g., open dumps), UST data, and data that support environmental management of multi-state or regional airsheds, watersheds, and water bodies of priority concern (e.g., Great Lakes, Chesapeake Bay). Virtual Node Implementation Support for States, Tribes, and Territories: 1. Support transitioning from nodes to virtual nodes; 2. Create data publishing services and new data flows on virtual nodes; 3. Support virtual node related security analyses and plans; Shared CROMERR Services and Components; Design systems to utilize new EPA web services that provide CROMERR compliant functionality (e.g.,

**Agency:** Department of Environmental Quality

				2019	2020	2021
Grant/Project and Description	CFDA	Grantor	AFIS ID	Received	Est. Rev.	Est. Rev. Footnote(s)
Environmental Information Exchange Network Grant Program	66.608	Environmental	NIEN15	121.4	0.0	0.0 2, 6, 8
and Related Assistance	00.000	Protection Agency	MILMIS	121.4	0.0	0.0

electronic signature), minimizing redundant development by partners and streamlining Technical Review Committee (TRC) application reviews/approvals. Examples of specific potential projects related to these broad topics include the following: 1. Collaborative Opportunity: A partnership proposal that includes joint state and/or tribal efforts to develop an application that uses EN web services (e.g., solicit services) to enable a user to query databases for information related to remediation sites (e.g., underground storage tanks, hazardous waste sites) such as institutional controls, displaying and accessing site data through a spatial view, presenting data in tabular format, and enabling users to download data in a variety of formats. To power this application, the partners would need to define and/or implement schemas and EN web services to make the data available to the application; Collaborative Opportunity: A partnership proposal that builds an eReporting system integrating one or more EPA web services that provide CROMERR compliant functionality (e.g., electronic signature). In order for this proposal to be eligible for funding, applicants must commit to flowing the reported data to EPA using the EN, thus providing a complete end-to-end electronic reporting solution for environmental data; Geo-enabled Field Data Collection Tool: Development and sharing of source code for a field data collection tool for emergency response, inspection, compliance verification, or other activities. The tool will use GIS visualization and integrated GPS, allow updates to be made in the field, and then flow data back to back-end systems via the EN. This project will utilize key strengths of the EN program by enabling the flow of secure data, in near real-time, to multiple locations. The project could include developing EN standards and services which could plug into other tools such as Scribe for emergency response or other existing applications used in field deployment. The grantee can utilize EPA's FRS web service, that will provide subfacility data and their locations from multiple media programs, as well as submitting to other systems as appropriate. In addition, EPA will enable the data service to filter data by specific source(s), such as real-time emergency response data, or a subset of data from a specific state. The grantee can also collaborate with EPA to develop additional FRS web services as necessary. To ensure close collaboration between EPA and state, tribal, and territorial partners, any assistance agreements to develop this tool will be awarded as cooperative agreements. Tier 2 Phase 1-10 Priority Flows: Additional funding for completing 10 priority flows: 1. implementation by an EN partner (or partners) of one of the 10 flows that they currently have not completed; 2. Addition of entirely new modules to existing data flows. For example, adding an entire class of UIC reporting, adding a new RCRAInfo module, or adding a new data family under ICIS-NPDES. Operations and maintenance of flows is not an eligible activity for funding; Development and deployment of CROMERR upgrades to an existing electronic reporting system, described in a CROMERR application previously approved by EPA, to bring it into compliance with the regulatory standards. Collaborative Opportunity: Partnership to develop multi-program CROMERR application for states that currently do not have an enterprise-wide approach; application should seek to leverage solutions implemented by

Agency: Department of Environmental Quality

Grant/Project and Description	CFDA	Grantor	AFIS ID	2019 Received	2020 Est. Rev.	Est. Rev. Footnote(s)
<b>Environmental Information Exchange Network Grant Program</b> and Related Assistance	66.608	Environmental Protection Agency	NIEN15	121.4	0.0	0.0 2, 6, 8

other states already approved by EPA. Collaborative Tribal Opportunity: Tribal governments and inter-tribal consortia are eligible to apply for EN grants to build tribal capacity that will result in enhancing environmental programs on tribal lands and the ability to share environmental data electronically with EN partners. Collaborative tribal capacity building proposals must include multiple tribes and identify tribes with existing capacity that can serve as mentors. Collaborative tribal capacity proposals must identify specific outputs and outcomes that result in the increased ability to share environmental information/data electronically with EPA and/or other EN partners (e.g., developing a back-end database for a priority data system). Tier 3 -- Phase 1-10 Priority Flows: Funds for partners already flowing one or more of the 10 priority flows, that will upgrade one or more of these data flows by: 1. Adding historical data; 2. Adding new data elements; 3. Changing processes; 4. Modifying XML schema; 5. Adding new parameters; and 6. Creating geo-enabled data. Development and deployment of other innovative data exchanges (e.g., emergency response, open dump, surface coal mining data integration and reporting, support for sustainable development through sharing data related to transit, zoning/master plan, building permits and LEED buildings and infrastructure initiatives such as water quality laboratory data reporting) that are applicable to multiple partners. Updating large national data sets: Schema development effort that will enable states to flow data through the EN to update large national datasets that fall under Appendix E of OMB Circular A-16: 'Coordination of Geographic Information and Related Spatial Data Activities.' These datasets can include: the National Hydrography Dataset (NHD), National Watershed Boundary dataset, National Wetland Inventory Dataset, National Elevation Dataset, Geographic Names Dataset, and other datasets.

STAG (associated program support): EN governance, support for shared services, technical assistance to EN partners, hosting EN national meetings.

EPM (competitive): expanding tribal participation in the EN outreach to federally recognized tribes through hosting the national tribal users meeting: design and maintenance of a website and publication of a regular newsletter: support tribal participation on EN governance groups: promote collaboration, mentoring and information sharing among tribal stakeholders: through development of a mentoring program.

**Agency:** Department of Environmental Quality

Grant/Project and Description	CFDA	Grantor	AFIS ID	201 Recei	-	2020 Est. Rev.	2021 Est. Rev.	Footnote(s)
<b>Environmental Information Exchange Network Grant Program</b> and Related Assistance	66.608	Environmental Protection Agency	NIEN15	1	21.4	0.0	0.0	2, 6, 8
Performance Measures		<u>2019</u>	2020	<u>2021</u>				
Substantial Adherence to grant work plan								
ADEQ will measure progress against the work plan deliverables in	each grant/f	ederal fund.						
Nonpoint Source Implementation Grants	66.460	Environmental Protection Agency	NPS24		44.0	0.0	0.0	2, 6, 8

To assist States, the District of Columbia, American Samoa, Guam, Northern Marianas, Puerto Rico, Virgin Islands (hereinafter referred to as States), and qualified Indian Tribes and intertribal consortia in implementing EPA-approved Section 319 nonpoint source management programs. Funding Priority - Fiscal Year 2013: EPA's funding priority is to award grants that promote the development and implementation of watershed-based plans, focusing on watersheds with water quality impairments caused by nonpoint sources, which result in improved water quality in impaired waters. These watershed plans are a mechanism to coordinate monitoring and planning on a watershed basis and will build a foundation for effective implementation actions using federal and other funding. Nonpoint Source implementation projects include best management practice (BMP) installation for animal wastes, sediment, pesticide and fertilizer control, a variety of other structural and non-structural practices, watershed planning, monitoring, watershed coordinators, technology demonstration, and a variety of education/outreach programs, among others.

Performance Measures	2019	<u>2020</u>	<u>2021</u>				
Substantial adherence to grant work plan							
ADEQ will measure progress against the work plan deliverables in each grant/federal fund.							

**Agency:** Department of Environmental Quality

				2019	2020	2021
Grant/Project and Description	CFDA	Grantor	AFIS ID	Received	Est. Rev.	Est. Rev. Footnote(s)
Nonpoint Source Implementation Grants	66.460	Environmental Protection Agency	NPS25	35.9	0.0	0.0 2, 6, 8

To assist States, the District of Columbia, American Samoa, Guam, Northern Marianas, Puerto Rico, Virgin Islands (hereinafter referred to as States), and qualified Indian Tribes and intertribal consortia in implementing EPA-approved Section 319 nonpoint source management programs. Funding Priority - Fiscal Year 2013: EPA's funding priority is to award grants that promote the development and implementation of watershed-based plans, focusing on watersheds with water quality impairments caused by nonpoint sources, which result in improved water quality in impaired waters. These watershed plans are a mechanism to coordinate monitoring and planning on a watershed basis and will build a foundation for effective implementation actions using federal and other funding. Nonpoint Source implementation projects include best management practice (BMP) installation for animal wastes, sediment, pesticide and fertilizer control, a variety of other structural and non-structural practices, watershed planning, monitoring, watershed coordinators, technology demonstration, and a variety of education/outreach programs, among others.

Performance Measures	<u>2019</u>	<u>2020</u>	<u>2021</u>
----------------------	-------------	-------------	-------------

Substantial adherence to grant work plan

ADEQ will measure progress against the work plan deliverables in each grant/federal fund.

**Agency:** Department of Environmental Quality

				2019	2020	2021
Grant/Project and Description	CFDA	Grantor	AFIS ID	Received	Est. Rev.	Est. Rev. Footnote(s)
Nonpoint Source Implementation Grants	66.460	Environmental Protection Agency	NPS26	94.9	100.0	100.0 2, 6

To assist States, the District of Columbia, American Samoa, Guam, Northern Marianas, Puerto Rico, Virgin Islands (hereinafter referred to as States), and qualified Indian Tribes and intertribal consortia in implementing EPA-approved Section 319 nonpoint source management programs. Funding Priority - Fiscal Year 2013: EPA's funding priority is to award grants that promote the development and implementation of watershed-based plans, focusing on watersheds with water quality impairments caused by nonpoint sources, which result in improved water quality in impaired waters. These watershed plans are a mechanism to coordinate monitoring and planning on a watershed basis and will build a foundation for effective implementation actions using federal and other funding. Nonpoint Source implementation projects include best management practice (BMP) installation for animal wastes, sediment, pesticide and fertilizer control, a variety of other structural and non-structural practices, watershed planning, monitoring, watershed coordinators, technology demonstration, and a variety of education/outreach programs, among others.

Performance Measures	<u>2019</u>	<u>2020</u>	<u>2021</u>
Substantial adherence to grant work plan			

**Agency:** Department of Environmental Quality

				2019	2020	2021
Grant/Project and Description	CFDA	Grantor	AFIS ID	Received	Est. Rev.	Est. Rev. Footnote(s)
Nonpoint Source Implementation Grants	66.460	Environmental Protection Agency	NPS27	536.1	222.0	222.0 <sup>2, 6</sup>

To assist States, the District of Columbia, American Samoa, Guam, Northern Marianas, Puerto Rico, Virgin Islands (hereinafter referred to as States), and qualified Indian Tribes and intertribal consortia in implementing EPA-approved Section 319 nonpoint source management programs. Funding Priority - Fiscal Year 2013: EPA's funding priority is to award grants that promote the development and implementation of watershed-based plans, focusing on watersheds with water quality impairments caused by nonpoint sources, which result in improved water quality in impaired waters. These watershed plans are a mechanism to coordinate monitoring and planning on a watershed basis and will build a foundation for effective implementation actions using federal and other funding. Nonpoint Source implementation projects include best management practice (BMP) installation for animal wastes, sediment, pesticide and fertilizer control, a variety of other structural and non-structural practices, watershed planning, monitoring, watershed coordinators, technology demonstration, and a variety of education/outreach programs, among others.

Performance Measures	<u>2019</u>	<u>2020</u>	<u>2021</u>
Substantial adherence to grant work plan			

**Agency:** Department of Environmental Quality

				2019	2020	2021
Grant/Project and Description	CFDA	Grantor	AFIS ID	Received	Est. Rev.	Est. Rev. Footnote(s)
Nonpoint Source Implementation Grants	66.460	Environmental Protection Agency	NPS28	32.6	650.0	650.0 <sup>2, 6</sup>

To assist States, the District of Columbia, American Samoa, Guam, Northern Marianas, Puerto Rico, Virgin Islands (hereinafter referred to as States), and qualified Indian Tribes and intertribal consortia in implementing EPA-approved Section 319 nonpoint source management programs. Funding Priority - Fiscal Year 2013: EPA's funding priority is to award grants that promote the development and implementation of watershed-based plans, focusing on watersheds with water quality impairments caused by nonpoint sources, which result in improved water quality in impaired waters. These watershed plans are a mechanism to coordinate monitoring and planning on a watershed basis and will build a foundation for effective implementation actions using federal and other funding. Nonpoint Source implementation projects include best management practice (BMP) installation for animal wastes, sediment, pesticide and fertilizer control, a variety of other structural and non-structural practices, watershed planning, monitoring, watershed coordinators, technology demonstration, and a variety of education/outreach programs, among others.

Performance Measures	<u>2019</u>	<u>2020</u>	<u>2021</u>
----------------------	-------------	-------------	-------------

Substantial adherence to grant work plan.

ADEQ will measure progress against the work plan deliverables in each grant/federal fund.

**Agency:** Department of Environmental Quality

				2019	2020	2021
Grant/Project and Description	CFDA	Grantor	AFIS ID	Received	Est. Rev.	Est. Rev. Footnote(s)
Nonpoint Source Implementation Grants	66.460	Environmental Protection Agency	NPS29	0.0	315.0	315.0 2, 3, 6

To assist States, the District of Columbia, American Samoa, Guam, Northern Marianas, Puerto Rico, Virgin Islands (hereinafter referred to as States), and qualified Indian Tribes and intertribal consortia in implementing EPA-approved Section 319 nonpoint source management programs. Funding Priority - Fiscal Year 2013: EPA's funding priority is to award grants that promote the development and implementation of watershed-based plans, focusing on watersheds with water quality impairments caused by nonpoint sources, which result in improved water quality in impaired waters. These watershed plans are a mechanism to coordinate monitoring and planning on a watershed basis and will build a foundation for effective implementation actions using federal and other funding. Nonpoint Source implementation projects include best management practice (BMP) installation for animal wastes, sediment, pesticide and fertilizer control, a variety of other structural and non-structural practices, watershed planning, monitoring, watershed coordinators, technology demonstration, and a variety of education/outreach programs, among others.

Performance Measures	<u>2019</u>	<u>2020</u>	<u>2021</u>
----------------------	-------------	-------------	-------------

Substantial adherence to grant work plan.

ADEQ will measure progress against the work plan deliverables in each grant/federal fund.

**Agency:** Department of Environmental Quality

				2019	2020	2021
Grant/Project and Description	CFDA	Grantor	AFIS ID	Received	Est. Rev.	Est. Rev. Footnote(s)
Pollution Prevention Grants Program	66.708	Environmental Protection Agency	P2.2	36.4	0.0	0.0 2, 6, 8

This CFDA announcement applies to the Pollution Prevention (P2) and the Pollution Prevention Information Network (PPIN) grant programs.

Both programs were enacted under the Pollution Prevention Act of 1990. The P2 grant program funds grants/cooperative agreements that implement pollution prevention technical assistance services and/or training for businesses. The PPIN grant program funds grants/cooperative agreements through a national network of Pollution Prevention Resource Exchange (P2Rx) Centers. The Centers work to deliver pollution prevention information, resources and tools to state technical assistance providers, businesses and industry sectors. Under both grant programs, EPA is authorized to support projects that utilize pollution prevention techniques to reduce and/or eliminate pollution from air, water and/or land.

#### Funding Priority - Fiscal Year 2013:

- 1. To help businesses adopt P2 techniques into their day-to-day operations as a means for reducing or eliminating harmful pollutants from entering the air, water or land;
- 2. To encourage education and training in P2/source reduction techniques and applications; and
- 3. Support P2 information sharing among State, local technical assistance programs and businesses.

Performance Measures	<u>2019</u>	<u>2020</u>	<u>2021</u>
Substantial adherence to grant work plan			
ADEQ will measure progress against the work plan deliverables in each grant/feder	al fund.		

**Agency:** Department of Environmental Quality

				2019	2020	2021
Grant/Project and Description	CFDA	Grantor	AFIS ID	Received	Est. Rev.	Est. Rev. Footnote(s)
Surveys, Studies, Research, Investigations, Demonstrations, and Special Purpose Activities Relating to the Clean Air Act	66.034	Environmental Protection Agency	PM2.5	256.4	251.0	251.0 6

To support Surveys, Studies, Research, Investigations, Demonstrations and Special Purpose assistance relating to the causes, effects (including health and welfare effects), extent, prevention, and control of air pollution to include such topics as air quality, acid deposition, climate change, global programs, indoor environments, radiation, mobile source technology and community-driven approaches to transportation and emissions reduction.

Projects should also focus on addressing environmental justice (EJ) concerns in communities. EJ is the fair treatment and meaningful involvement of all people regardless of race, color, national origin, or income with respect to the development, implementation, and enforcement of environmental laws, regulations, and policies.

- (1) Indoor Environments. Activities will support surveys, studies, research, training, outreach, education, investigations or demonstrations performed by organizations that lead to effective outreach strategies to educate key audiences about indoor air pollutants, their associated health risks and encourage effective mitigation and control strategies. Currently, the Program focuses on several critical aspects of indoor air quality that pose significant risks to public health, and in particular, to children and other disproportionately impacted segments of society. Program focus includes, but is not limited to, reducing the exposure of children and others with asthma to indoor triggers that worsen their condition; promoting the adoption of operation and maintenance practices in schools, homes and other buildings throughout the nation to reduce the harmful effects of poor indoor air quality on the health of the public, students and staff; promoting voluntary radon testing by homeowners to identify elevated levels and fix them when they are found; as well as working with homebuilders to incorporate radon resistant construction features into new homes; and encouraging adult smokers to protect their children from the adverse health effects of environmental exposure to secondhand smoke by making a conscious decision to smoke outside and keep their homes and cars smokefree.
- (2) Radiation. Activities support technical, outreach, and educational projects relating to environmental radiation. Activities also support the national environmental radiation monitoring program. This program prepares for and responds to incidents involving nuclear or radiological material, oversees the safe disposal of radioactive waste, maintains two laboratories that perform radiological sampling and analyses, and provides standards for protecting human health and the environment from radioactive material. Program focus includes, but is not limited, to the following activities: performance testing and evaluation, development of analytical procedures, purchasing of radiation laboratory equipment and support and enhancement of radiological laboratory capability and capacity across the nation to reduce the gap in analyzing

Agency: Department of Environmental Quality

				2019	2020	2021
Grant/Project and Description	CFDA	Grantor	AFIS ID	Received	Est. Rev.	Est. Rev. Footnote(s)
Surveys, Studies, Research, Investigations, Demonstrations, and Special Purpose Activities Relating to the Clean Air Act	66.034	Environmental Protection Agency	PM2.5	256.4	251.0	251.0 6
environmental samples following a significant national radiological in	ncident.					

- (3) Community-Scale Air Toxics Ambient Monitoring (CSATAM). The CSATAM Grant Program results in two-year projects designed to assist state, local and tribal communities in identifying and profiling air toxics sources, characterizing the degree and extent of local air toxics problems and tracking progress of air toxics reduction activities in specific local areas without reliance on often uncertain estimates of emissions and air dispersion models. Further, projects typically allow the recipient state, local and tribal air pollution control agencies to establish or enhance hazardous air pollutant monitoring networks, thus providing long term capability to investigate and assess specific local air quality scenarios of concern. The program will continue working with grant recipients that received funding in previous years.
- (4) Mobile Sources Technologies. Projects encompass studies and investigations utilizing state-of-the-art experimental techniques in advanced engine development technology, including hydraulic hybrid drive-trains, to optimize fuel economy, reduce exhaust emissions (including PM and NOx) and improve performance. In addition, projects may support studies identifying barriers to technological innovation, analyzing innovative strategies for overcoming these barriers, encouraging the development and adoption of new vehicle and fuel technologies for the control of emissions.
- (5) Heavy Duty Truck Fuel Consumption and Emissions Reductions. This program studies and analyzes fuel consumption and emissions reductions associated with the use of innovative technologies for heavy duty diesel trucks. Projects involve truck fleets that operate under varying conditions in order to evaluate the effectiveness of the various technologies.
- (6) National Internet-based On-Board Diagnostic (OBD) Information Exchange. This program supports activities that maintain, update and improve the Internet-based information clearinghouse to facilitate accurate and timely exchange of technical information related to on-board diagnostic (OBD) between state inspection/maintenance programs, the automotive industry and the general public.
- (7) Integrated Assessment of Transportation-Related Policies on Greenhouse Gases, Land Use Change, and Other Economy-Wide Impacts (Integrated Assessment). This program is designed to improve the public data underlying well-established integrated assessment models used to analyze both climate change impacts and the linkages between renewable fuels and climate change. Additionally, projects are intended to further the public's understanding of the interaction of the economic,

Agency: Department of Environmental Quality

				2019	2020	2021
Grant/Project and Description	CFDA	Grantor	AFIS ID	Received	Est. Rev.	Est. Rev. Footnote(s)
Surveys, Studies, Research, Investigations, Demonstrations, and Special Purpose Activities Relating to the Clean Air Act	66.034	Environmental Protection Agency	PM2.5	256.4	251.0	251.0 6

energy, and environmental impacts of increased renewable fuel usage in the U.S. transportation sector using a robust modeling framework.

- (8) Climate Change. The Climate Change Division (CCD) supports activities relating to improving economic, technical and programmatic understanding of climate change. CCD supports technical, outreach, and education projects regarding climate change impacts, mitigation and adaptation options in order for private and public sectors may more effectively and comprehensively address their climate goals. Additionally, CCD supports projects that break down market barriers that may limit investment in technologies that reduce methane and non-CO2 greenhouse gases; address the technical issues surrounding sequestration and carbon storage; address collection and analyses of economic data relating to climate change; and the Global Methane Initiative (GMI) that support climate technology transfer in developing and transition countries. The Global Methane Initiative is an international public-private initiative that advances cost effective, near-term methane recovery and use as a clean energy source in four sectors: agriculture, coal mines, landfills, and oil and gas systems. GMI projects reduce greenhouse gas emissions in the near term and provide a number of important environmental and economic co-benefits. Co-benefits include stimulating local economic growth, creating new sources of affordable alternative energy, improving local air and water quality with associated public health benefits and increasing industrial worker safety. CCD also supports the Greenhouse Gas Reporting program that will help facilities that participate in voluntary, state-based and federal GHG reporting programs better understand the requirements of voluntary and state GHG reporting programs in comparison to the federal rule, and identify options for how data collected through state and federal reporting requirements may be used to inform state GHG programs and facility-level efforts to identify emissions-reduction opportunities. Climate Economics Program objective is to advance the field of climate economic and integrated assessment modeling through a regular series of studies on GHG emissions and approaches to mitigating emissions and climate impacts. Climate Science Impacts objectives include leveraging studies which focus on climate impacts on environmental justice issues and tribal communities, and inform adaptation policy development and planning for tribal and environmental justice communities.
- (9) Climate Protection Partnerships. EPA funds Global Climate Change programs which are voluntary government/industry partnership programs designed to capitalize on the opportunities that consumers, businesses, and organizations have for making sound investments in efficient equipment, policies and practices. The Global Climate Change program will manage a number of efforts to remove barriers in the marketplace and to deploy technology faster in the residential, commercial, and industrial sectors of the economy. Our programs work by overcoming widely acknowledged barriers to energy efficiency:

Agency: Department of Environmental Quality

				2019	2020	2021
Grant/Project and Description	CFDA	Grantor	AFIS ID	Received	Est. Rev.	Est. Rev. Footnote(s)
Surveys, Studies, Research, Investigations, Demonstrations, and Special Purpose Activities Relating to the Clean Air Act	66.034	Environmental Protection Agency	PM2.5	256.4	251.0	251.0 6

lack of clear, reliable information on technology opportunities; lack of awareness of energy efficient products and services; lack of financing options to turn lifecycle energy savings into initial cost savings for consumers; and low incentives to manufacturers for efficiency research and development. In addition, our Global Climate Change programs will provide technical assistance, training, information exchange and other forms of cooperation to enhance the capabilities of governments and other stakeholders to protect human health and the environment regionally and globally.

(10) Near-road Nitrogen Dioxide (NO2) Monitoring. In accordance with the final NO2 National Ambient Air Quality Standards (NAAQS), state and local air pollution control agencies (grantees) are required to establish near-road monitoring stations to ensure the collection of data necessary for determining compliance with the standard as well as to protect human health and the environment. Grantees will purchase capital equipment and work with local Department of Transportation agencies to ensure unique siting criteria are met in the establishment of the new monitoring stations.

Performance Measures 2019	2020	2021
---------------------------	------	------

Substantial adherence to grant work plan

ADEQ will measure progress against the work plan deliverables in each grant/federal fund. The fiscal year 2015 grant work plan outputs were related to the operation of an air quality monitoring network for certain chemical constituents, and are not mutua

Agency: Department of Environmental Quality

				2019	2020	2021
Grant/Project and Description	CFDA	Grantor	AFIS ID	Received	Est. Rev.	Est. Rev. Footnote(s)
Performance Partnership Grants	66.605	Environmental Protection Agency	PPG	0.0	0.0	0.0 2,6

Improving EPA's partnership with the States and Tribes is critical to accelerating environmental outcomes. Performance Partnership Grants (PPGs) are the cornerstone of the National Environmental Performance Partnership System (NEPPS) -- EPA's strategy to strengthen partnerships and build a results-based management system. PPGs are innovative grant delivery tools that allow States and Tribes to combine up to 18 eligible State and Tribal Assistance Grants (STAG) grants into a single grant with a single budget. PPGs can reduce administrative transaction costs, provide the flexibility to direct resources toward the highest priority environmental problems, and support cross-media approaches and initiatives. EPA's overarching goal is to optimize the leveraging power of PPGs to focus strategically on the joint priorities of EPA, States and Tribes. PPGs do not include any funding in addition to the state and tribal assistance grants provided under other statutory authorities.

Funding Priority - Fiscal Year 2013: Many state environmental agencies are experiencing severe budget cuts and will be challenged to maintain core programs. In this climate, EPA's regional offices will give priority to flexibility and opportunities to work collaboratively with States and Tribes. The Agency will continue to focus on our ongoing goals for the PPG program, which are: (1) strengthen partnerships between EPA, the States, Tribes, and interstate agencies through joint planning and priority setting to deploy resources more effectively; (2) provide States, Tribes, and interstate agencies with the flexibility to direct resources where they are needed most to address environmental and public health priorities; (3) link program activities more effectively with environmental and public health goals and environmental outcomes; (4) foster implementation of innovative approaches such as pollution prevention, ecosystem management, and community-based environmental protection strategies; and (5) provide savings by streamlining administrative requirements.

Performance Measures	<u>2019</u>	<u>2020</u>	<u>2021</u>
Substantial adherence to grant work plan	Yes		
ADEQ will measure progress against the work plan deliverables in each grant/federa	l fund.		

Agency: Department of Environmental Quality

				2019	2020	2021
Grant/Project and Description	CFDA	Grantor	AFIS ID	Received	Est. Rev.	Est. Rev. Footnote(s)
Performance Partnership Grants	66.605	Environmental Protection Agency	PPG-Cross Programs	9,402.6	9,466.3	9,466.3 6

Improving EPA's partnership with the States and Tribes is critical to accelerating environmental outcomes. Performance Partnership Grants (PPGs) are the cornerstone of the National Environmental Performance Partnership System (NEPPS) -- EPA's strategy to strengthen partnerships and build a results-based management system. PPGs are innovative grant delivery tools that allow States and Tribes to combine up to 18 eligible State and Tribal Assistance Grants (STAG) grants into a single grant with a single budget. PPGs can reduce administrative transaction costs, provide the flexibility to direct resources toward the highest priority environmental problems, and support cross-media approaches and initiatives. EPA's overarching goal is to optimize the leveraging power of PPGs to focus strategically on the joint priorities of EPA, States and Tribes. PPGs do not include any funding in addition to the state and tribal assistance grants provided under other statutory authorities.

Funding Priority - Fiscal Year 2013: Many state environmental agencies are experiencing severe budget cuts and will be challenged to maintain core programs. In this climate, EPA's regional offices will give priority to flexibility and opportunities to work collaboratively with States and Tribes. The Agency will continue to focus on our ongoing goals for the PPG program, which are: (1) strengthen partnerships between EPA, the States, Tribes, and interstate agencies through joint planning and priority setting to deploy resources more effectively; (2) provide States, Tribes, and interstate agencies with the flexibility to direct resources where they are needed most to address environmental and public health priorities; (3) link program activities more effectively with environmental and public health goals and environmental outcomes; (4) foster implementation of innovative approaches such as pollution prevention, ecosystem management, and community-based environmental protection strategies; and (5) provide savings by streamlining administrative requirements.

Performance Measures	<u>2019</u>	<u>2020</u>	<u>2021</u>
Substantial adherence to grant work plan			

Agency: Department of Environmental Quality

				2019	2020	2021
Grant/Project and Description	CFDA	Grantor	AFIS ID	Received	Est. Rev.	Est. Rev. Footnote(s)
Hazardous Waste Management State Program Support	66.801	Environmental Protection Agency	RCRA-2	29.3	0.0	0.0 2, 6, 8

To assist State governments in the development and implementation of an authorized hazardous waste management program for the purpose of controlling the generation, transportation, treatment, storage and disposal of hazardous wastes.

Funding Priority - Fiscal Year 2013: Assistance to State governments in the development and implementation of an authorized hazardous waste management program for the purpose of controlling the generation, transportation, treatment, storage and disposal of hazardous waste.

Performance Measures 2019 2020 2021

Substantial adherence to grant work plan

ADEQ will measure progress against the work plan deliverables in each grant/federal fund.

Agency: Department of Environmental Quality

				2019	2020	2021
Grant/Project and Description	CFDA	Grantor	AFIS ID	Received	Est. Rev.	Est. Rev. Footnote(s)
State and Tribal Response Program Grants	66.817	Environmental Protection Agency	SRG	0.0	0.0	0.0 2, 6

EPA's CERCLA Section 128(a) grant program funds activities that establish or enhance state and tribal response program capacity, capitalize revolving loan funds (RLFs), and support insurance mechanisms. The goal of this funding is to provide financial support to establish and enhance the four elements of an effective state or tribal response program as specified in CERCLA Section 128 and to ensure that states and tribes maintain a public record of sites included in their programs.

Funding Priority - Fiscal Year 2013: In FY 2013, funding will be prioritized as follows: (1) Funding for program development activities to establish or enhance the four elements of a state or tribal response program and to enable states and tribes to comply with the public record requirement, including activities related to institutional controls. (States and tribes that have established one or more of the four elements will not be prejudiced in funding distributions if their work plan includes activities that enhance the four elements. States with Voluntary Cleanup Program Memorandum of Agreement will not be prejudiced in funding distributions if their work plan does not include tasks related to establishing or enhancing the four elements.) (2) Funding for program development activities to enhance the response program or the cleanup capacity of a state or tribal response program. (3) Funding for site-specific activities at eligible brownfields sites. (4) Funding for environmental insurance mechanisms. (5) Funding to capitalize brownfields cleanup RLFs.

Performance Measures	2019	2020	<u>2021</u>				
Substantial adherence to grant work plan							
ADEQ will measure progress against the work plan deliverables in each grant/federal fund.							

Agency: Department of Environmental Quality

				2019	2020	2021
Grant/Project and Description	CFDA	Grantor	AFIS ID	Received	Est. Rev.	Est. Rev. Footnote(s)
State and Tribal Response Program Grants	66.817	Environmental Protection Agency	SRG-2	632.3	751.2	751.2 <sup>6</sup>

EPA's CERCLA Section 128(a) grant program funds activities that establish or enhance state and tribal response program capacity, capitalize revolving loan funds (RLFs), and support insurance mechanisms. The goal of this funding is to provide financial support to establish and enhance the four elements of an effective state or tribal response program as specified in CERCLA Section 128 and to ensure that states and tribes maintain a public record of sites included in their programs.

Funding Priority - Fiscal Year 2013: In FY 2013, funding will be prioritized as follows: (1) Funding for program development activities to establish or enhance the four elements of a state or tribal response program and to enable states and tribes to comply with the public record requirement, including activities related to institutional controls. (States and tribes that have established one or more of the four elements will not be prejudiced in funding distributions if their work plan includes activities that enhance the four elements. States with Voluntary Cleanup Program Memorandum of Agreement will not be prejudiced in funding distributions if their work plan does not include tasks related to establishing or enhancing the four elements.) (2) Funding for program development activities to enhance the response program or the cleanup capacity of a state or tribal response program. (3) Funding for site-specific activities at eligible brownfields sites. (4) Funding for environmental insurance mechanisms. (5) Funding to capitalize brownfields cleanup RLFs.

Performance Measures	<u>2019</u>	2020	<u>2021</u>
Substantial adherence to grant work plan			

Agency: Department of Environmental Quality

				2019	2020	2021
Grant/Project and Description	CFDA	Grantor	AFIS ID	Received	Est. Rev.	Est. Rev. Footnote(s)
Underground Storage Tank Prevention, Detection and Compliance Program	66.804	Environmental Protection Agency	UST	394.6	542.9	542.9 6

To assist States, Territories, Tribes and/or Intertribal Consortia (LUST Prevention only for Tribes and/or Intertribal Consortia) that meet the requirements at 40 CFR 35.504 in the development and implementation of underground storage tank (UST) programs and for leak prevention, compliance and other activities authorized by the Energy Policy Act (EPAct) of 2005, Public Law 105-276, and EPA's annual appropriations acts.

Funding Priority - Fiscal Year 2013: Assistance agreements to states under Section 2007 of the Solid Waste and Disposal Act will support core program underground storage tank (UST) activities, implement their leak prevention and detection programs, as well as the 2005 Energy Policy Act (EPAct) leak prevention activities. High priority tasks include providing financial assistance to states for: 1) approving specific technologies to detect leaks from tank systems; 2) ensuring that tank owners and operators are complying with notification and other requirements; 3) ensuring equipment compatibility; 4) conducting UST inspections; 5) implementing operator training; 6) prohibiting delivery for non-complying facilities; 7) seeking state program approval to operate the UST program in lieu of the Federal program; and 8) requiring secondary containment or financial responsibility for tank manufacturers and installers.

LUST Prevention assistance agreements to states and tribes, and/or intertribal consortia for activities authorized by EPAct will support states with inspections and other release prevention and compliance assurance activities for Federally-regulated UST systems, as well as for enforcement activities related to release prevention. A main cause of releases is the lack of proper operation and maintenance of UST systems, which is why the EPA proposed revisions to the UST regulations in FY 2012 that address these and other important issues. Any changes that result from a final rule will require subsequent state adoption, applicable updates to state regulations, and updates to state program approval.

For tribes, the LUST Prevention assistance agreements will assist with all aspects of the Tribal programs, e.g., inspection capacity. High priority tasks include providing financial assistance to states and tribes for: 1) inspecting UST facilities to complete the three-year inspection requirement; 2) developing inspection capacity for Tribes; 3) assisting states in adopting measures (e.g., delivery prohibition, secondary containment, operator training, etc.), as required by EPAct and EPA's grant guidelines; 4) enforcement activities related to release prevention; 5) development of leak prevention regulations and other program infrastructure; 6) helping tribes develop the capacity to administer UST programs, such as providing funding to support training for Tribal staff and educating owners and operators in Indian Country about UST requirements. These activities are geared toward bringing all UST systems into compliance with release detection and release prevention

Agency: Department of Environmental Quality

Grant/Project and Description	CFDA	Grantor	AFIS ID	2019 Received	2020 Est. Rev.	2021 Est. Rev. Footnote(s)
Underground Storage Tank Prevention, Detection and Compliance Program	66.804	Environmental Protection Agency	UST	394.6	542.9	542.9 6
requirements and minimizing future releases. Priority will be given responsibilities under Title XV, Subtitle B of the Energy Policy A agreements with EPA must have the authority to inspect and take oprevent releases from USTs.	ct of 2005. Stat	es that have entered into	assistance			
Performance Measures		<u>2019</u>	2020	<u>2021</u>		
Substantial adherence to grant work plan						
ADEQ will measure progress against the work plan deliverables	in each grant/fe	ederal fund.				
	Total (Avai	ilable/Received)		14,618.0	17,512.2	17,512.2
20	19 Uses of Fu	nds				
F	ΓΕ			80.2		
Pe	ersonal Services	3		4,853.6		
Er	nployee-Relate	d Expenditures		1,804.7		
Al	ll Other Operati	ng Expenditures		5,652.5		
	Subtotal			12,310.8		
La	and Acquisition	and Capital Projects		0.0		
Pa	ss-Through Fu	nds		2,307.2		
	Total Uses	of Funds	_	14,618.0		

**Agency:** Office of Economic Opportunity

				2019	2020	2021
Grant/Project and Description	CFDA	Grantor	AFIS ID	Received	Est. Rev.	Est. Rev. Footnote(s)
Capitalization Grants for Clean Water State Revolving Funds	66.458	Environmental Protection Agency	4000116	1,127.6	493.1	0.0 2,6

Performance Measures	<u>2019</u>	<u>2020</u>	<u>2021</u>
Number of weeks to process a loan	1.5	1.5	1.5
The number of weeks to process a loan is measured from the Board approval to the dat documents go to the borrower.	e draft loan		

**Agency:** Office of Economic Opportunity

				2019	2020	2021
Grant/Project and Description	CFDA	Grantor	AFIS ID	Received	Est. Rev.	Est. Rev. Footnote(s)
Capitalization Grants for Clean Water State Revolving Funds	66.458	Environmental Protection Agency	4000117	2,622.2	5,267.6	0.0

Performance Measures	<u>2019</u>	<u>2020</u>	<u>2021</u>
Number of weeks to process a loan	1.5	1.5	1.5
The number of weeks to process a loan is measured from the Board approval to the dat documents go to the borrower.	e draft loan		

**Agency:** Office of Economic Opportunity

				2019	2020	2021
Grant/Project and Description	CFDA	Grantor	AFIS ID	Received	Est. Rev.	Est. Rev. Footnote(s)
Capitalization Grants for Clean Water State Revolving Funds	66.458	Environmental Protection Agency	4000118	1,044.2	779.4	4,828.2 6

Performance Measures	<u>2019</u>	2020	<u>2021</u>
The number of weeks to process a loan	na	1.5	1.5
The number of weeks to process a loan is measured from the Board approval to the da documents go to the borrower. This grant should be completely spent in FY22.	te of the draft lo	an	

**Agency:** Office of Economic Opportunity

				2019	2020	2021
Grant/Project and Description	CFDA	Grantor	AFIS ID	Received	Est. Rev.	Est. Rev. Footnote(s)
Capitalization Grants for Clean Water State Revolving Funds	66.458	Environmental Protection Agency	4000119	0.0	236.7	1,736.0 3,6

Performance Measures	<u>2019</u>	<u>2020</u>	<u>2021</u>
Number of weeks to process a loan	NA	NA	1.5
The number of weeks to process a loan is measured from the Board approval to the documents go to the borrower. This grant should be completely spent by FY23.	e date of the draft lo	an	

**Agency:** Office of Economic Opportunity

				2019	2020	2021
Grant/Project and Description	CFDA	Grantor	AFIS ID	Received	Est. Rev.	Est. Rev. Footnote(s)
Capitalization Grants for Clean Water State Revolving Funds	66.458	Environmental Protection Agency	4000120	0.0	0.0	211.5 5,6

Performance Measures	<u>2019</u>	<u>2020</u>	<u>2021</u>
Number of weeks to process a loan	NA	NA	NA
Number of weeks to process a loan is measured from the board approval to the dat documents going to the borrower.	e of the draft loan		

Agency: Office of Economic Opportunity

				2019	2020	2021
Grant/Project and Description	CFDA	Grantor	AFIS ID	Received	Est. Rev.	Est. Rev. Footnote(s)
Capitalization Grants for Drinking Water State Revolving Funds	66.468	Environmental Protection Agency	99990216	1,873.4	0.0	0.0 2, 6, 8

Grants are made to States and Puerto Rico to capitalize their Drinking Water State Revolving Funds (DWSRFs) which will provide a long-term source of financing for the costs of drinking water infrastructure. Grants are also made to the District of Columbia, U.S. Territories (Virgin Islands, Mariana Islands American Samoa, and Guam), and Indian Tribes.

Performance Measures	2019	2020	<u>2021</u>
Number of weeks to process a loan	1.5	1.5	NA
The number of weeks to process a loan is measured from the Board approval to the documents go to the borrower.	late draft loan		

Agency: Office of Economic Opportunity

Grant/Project and Description	CFDA	Grantor	AFIS ID	2019 Received	2020 Est. Rev.	2021 Est. Rev. Footnote(s)
Capitalization Grants for Drinking Water State Revolving Funds	66.468	Environmental Protection Agency	99990217	2,567.0	3,924.1	0.0 2,6

Grants are made to States and Puerto Rico to capitalize their Drinking Water State Revolving Funds (DWSRFs) which will provide a long-term source of financing for the costs of drinking water infrastructure. Grants are also made to the District of Columbia, U.S. Territories (Virgin Islands, Mariana Islands American Samoa, and Guam), and Indian Tribes.

Performance Measures	<u>2019</u>	<u>2020</u>	<u>2021</u>
Number of weeks to process a loan	1.5	1.5	1.5
The number of weeks to process a loan is measured from the Board approval to the documents go to the borrower.	ate draft loan		

**Agency:** Office of Economic Opportunity

				2019	2020	2021
Grant/Project and Description	CFDA	Grantor	AFIS ID	Received	Est. Rev.	Est. Rev. Footnote(s)
Capitalization Grants for Drinking Water State Revolving Funds	66.468	Environmental Protection Agency	99990218	5,560.8	4,575.9	7,714.8 6

Grants are made to States and Puerto Rico to capitalize their Drinking Water State Revolving Funds (DWSRFs) which will provide a long-term source of financing for the costs of drinking water infrastructure. Grants are also made to the District of Columbia, U.S. Territories (Virgin Islands, Mariana Islands American Samoa, and Guam), and Indian Tribes.

Performance Measures	<u>2019</u>	<u>2020</u>	<u>2021</u>
Number of weeks to process a loan	NA	1.5	1.5
The number of weeks to process a loan is measured from the Board approval to the documents go to the borrower.	ate of draft loan		

Agency: Office of Economic Opportunity

				2019	2020	2021	
Grant/Project and Description	CFDA	Grantor	AFIS ID	Received	Est. Rev.	Est. Rev. Footno	ote(s)
Capitalization Grants for Drinking Water State Revolving Funds	66.468	Environmental Protection Agency	99990219	0.0	5,887.9	785.2 <sup>3, 6</sup>	

Grants are made to States and Puerto Rico to capitalize their Drinking Water State Revolving Funds (DWSRFs) which will provide a long-term source of financing for the costs of drinking water infrastructure. Grants are also made to the District of Columbia, U.S. Territories (Virgin Islands, Mariana Islands American Samoa, and Guam), and Indian Tribes.

Performance Measures	<u>2019</u>	2020	<u>2021</u>
Number of weeks to process a loan	NA	NA	1.5
The number of weeks to process a loan is measured from the Board approval to the go to the borrower. This grant should be completely spent by FY	date loan documer	nts	

**Agency:** Office of Economic Opportunity

				2019	2020	2021
Grant/Project and Description	CFDA	Grantor	AFIS ID	Received	Est. Rev.	Est. Rev. Footnote(s)
Capitalization Grants for Drinking Water State Revolving Funds	66.468	Environmental Protection Agency	99990220	0.0	0.0	5,887.9 5,6

Grants are made to States and Puerto Rico to capitalize their Drinking Water State Revolving Funds (DWSRFs) which will provide a long-term source of financing for the costs of drinking water infrastructure. Grants are also made to the District of Columbia, U.S. Territories (Virgin Islands, Mariana Islands American Samoa, and Guam), and Indian Tribes.

Funding Priority - Fiscal Year 2013: The funding priority established by the SDWA are for capitalization grants to each state for infrastructure improvement projects that are needed to achieve or maintain compliance with SDWA requirements, protect public health, and assist systems with economic need. A state may use a portion of the capitalization grant funds for programs that emphasize preventing contamination problems through source water protection and enhancing water system management. States and EPA Regions determine priorities for funding in accordance with SDWA. The program supports the Agency's strategic goal of ensuring clean and safe water.

Performance Measures	<u>2019</u>	2020	<u>2021</u>
Number of weeks to process a loan	NA	NA	NA
The number of weeks to process a loan is measured from the Board approval to the documents go to the borrower.	late draft loan		

#### **Employment Service/Wagner-Peyser Funded Activities** 17.207 **Department of Labor** ADA16005 624.6 638.6 638.6 6

To assist persons to secure employment and workforce information by providing a variety of job search assistance and information services without charge to job seekers, including persons with disabilities and to employers seeking qualified individuals to fill job openings.

Performance Measures	<u> 2019</u>	<u>2020</u>	<u>2021</u>
Partner and consult on a continuing basis with Workforce Investment Boards and Key Talent Development Partners and stakeholders.	100	100	100

Agency: Office of Economic Opportunity

				2019	2020	2021
Grant/Project and Description	CFDA	Grantor	AFIS ID	Received	Est. Rev.	Est. Rev. Footnote(s)
			_			
Labor Force Statistics	17.002	<b>Department of Labor</b>	EOA17001	847.9	672.5	896.6 6

To provide statistical data on employment, hours, wages, unemployment, and layoffs by occupation and industry for the nation, States, metropolitan areas, and counties. Data can be monthly, quarterly, or annual.

Performance Measures	<u>2019</u>	<u>2020</u>	<u>2021</u>
Collect and enter unemployment's claims data. Contact employers to verify potential layoff events and reasons, and transmit reports to Bureau of Labor Statistics by Federal deadlines.	100	100	100
Used by federal, state, and local governments and the private sector for planning, fund purposes.	ding and other		

**Agency:** Office of Economic Opportunity

				2019	2020	2021
Grant/Project and Description	CFDA	Grantor	AFIS ID	Received	Est. Rev.	Est. Rev. Footnote(s)
Unemployment Insurance	17.225	Department of Labor	NA	30.0	30.0	30.0 6

To oversee unemployment insurance programs for eligible workers through federal and state cooperation, including unemployment compensation for federal employees or ex-service members, disaster unemployment assistance, and to assist in the oversight of trade adjustment assistance and alternative trade adjustment assistance, and reemployment trade adjustment assistance programs.

Performance Measures	<u>2019</u>	<u>2020</u>	<u>2021</u>
Number of WAC Policies completed	3	3	1
Performance Measures	<u>2019</u>	<u>2020</u>	<u>2021</u>
Provide unemployment claims appeals projections	100	100	100
Compute the required income rate and adjusted tax rates on behalf of the UI	100	100	100
program			
Performance Measures	<u>2019</u>	<u>2020</u>	<u>2021</u>
Number of WAC Policies completed	6	6	7

**Agency:** Office of Economic Opportunity

				2019	2020	2021
Grant/Project and Description	CFDA	Grantor	AFIS ID	Received	Est. Rev.	Est. Rev. Footnote(s)
WIA Dislocated Worker Formula Grants	17.278	Department of Labor	NA	200.0	336.6	336.6 6

The purpose of the WIA Dislocated Worker program is to help dislocated workers become reemployed through job search assistance and/or training that builds their occupational skills to meet labor market needs. This program's success is measured by participants' entry into unsubsidized employment, retention in unsubsidized employment, and average earnings.

Performance Measures	<u>2019</u>	2020	<u>2021</u>
Number of WAC Policies completed	3	3	1
Performance Measures	<u>2019</u>	<u>2020</u>	<u>2021</u>
Provide unemployment claims appeals projections	100	100	100
Compute the required income rate and adjusted tax rates on behalf of the UI	100	100	100
program			
Performance Measures	<u>2019</u>	<u>2020</u>	<u>2021</u>
Number of WAC Policies completed	6	6	7

**Agency:** Office of Economic Opportunity

				2019	2020	2021
Grant/Project and Description	CFDA	Grantor	AFIS ID	Received	Est. Rev.	Est. Rev. Footnote(s)
Workforce Innovation Fund	17.283	Department of Labor	NA	458.0	458.0	458.0 <sup>6</sup>

The Workforce Innovation Fund will fund projects that demonstrate innovative strategies or replicate effective evidence-based strategies that align and strengthen the workforce investment system in order to improve program delivery and education and employment outcomes for program beneficiaries.

Performance Measures	2019	<u>2020</u>	<u>2021</u>
Number of WAC Policies completed	3	3	1
Performance Measures	<u>2019</u>	<u>2020</u>	<u>2021</u>
Provide unemployment claims appeals projections	100	100	100
	100	100	100
Compute the required income rate and adjusted tax rates on behalf of the UI program	100	100	100
Performance Measures	<u>2019</u>	<u>2020</u>	<u>2021</u>
Number of WAC Policies completed	6	6	7

**Agency:** Office of Economic Opportunity

Grant/Project and Description	CFDA Grantor	AFIS ID	2019 Received	2020 Est. Rev.	2021 Est. Rev. Footnote(s)
	Total (Available/Received)	_	16,955.7	23,300.4	23,523.4
	2019 Uses of Funds				
	FTE		39.9	•	
	Personal Services		1,950.6		
	Employee-Related Expenditures		667.7		
	All Other Operating Expenditures		11,896.1		
	Subtotal		14,514.4		
	Land Acquisition and Capital Projects		0.0		
	Pass-Through Funds		2,420.4		
	<b>Total Uses of Funds</b>		16,934.8		

**Agency:** Department of Forestry and Fire Management

				2019	2020	2021
Grant/Project and Description	CFDA	Grantor	AFIS ID	Received	Est. Rev.	Est. Rev. Footnote(s)
Cooperative Forestry Assistance	10.664	Department of Agriculture	FOA14001	0.0	0.0	0.0 4, 6

With respect to nonfederal forest and other rural lands to assist in the advancement of forest resources management and conservation; the encouragement of the production of timber; the control of insects and diseases affecting trees and forests; the control of rural fires; the efficient utilization of wood and wood residues, including the recycling of wood fiber; the improvement and maintenance of fish and wildlife habitat; and the planning and conduct of urban and community forestry programs; broaden existing programs on non-federal forest lands to meet the multiple use objectives of landowners; provide opportunities to private landowners to protect ecologically valuable and threatened non-Federal forest land; and strengthen educational, technical, and financial assistance programs that provide assistance to owners of non-Federal forest lands.

Performance Measures	<u>2019</u>	<u>2020</u>	<u>2021</u>		
Maintain interagency dispatch	0	0	0		
Program funds used to support operations of interagency wildland fire dispatch center to provide statewide response. The funding for this PM is normally only during the first year or two of the grant.					
Percentage of funding expended	95%	98%	100%		
Program funds to be used to support statewide forestry and fire management activities and to assist communities with forestry and fire management resources. Measure is to fully expend funding before grant expires (bulk of spending is in the first year of					

Agency: Department of Forestry and Fire Management

Remove hazardous fuels from state and private lands.

Grant/Project and Description	CFDA	Grantor	AFIS ID	2019 Received	2020 Est. Rev.	2021 Est. Rev.	Footnote(s)
Cooperative Forestry Assistance	10.664	Department of Agriculture	FOA15001	0.0	0.0	0.0	2, 4
With respect to nonfederal forest and other rural lands to assist in the conservation; the encouragement of the production of timber; the control of rural fires; the efficient utilization of wood and wood improvement and maintenance of fish and wildlife habitat; and the programs; broaden existing programs on non-federal forest lands to opportunities to private landowners to protect ecologically valuable educational, technical, and financial assistance programs that provide	ontrol of insect residues, inclu- planning and co- meet the mult and threatene	s and diseases affecting ading the recycling of wo onduct of urban and con iple use objectives of land d non-Federal forest land	trees and forests; bod fiber; the nmunity forestry ndowners; provide d; and strengthen				
Performance Measures		<u>2019</u>	<u>2020</u>	2021			
Acres Treated				289			

Cooperative Forestry Assistance
10.664
Department of Agriculture
FOA15010
0.0
0.0
0.0
0.0
0.0
0.0

With respect to nonfederal forest and other rural lands to assist in the advancement of forest resources management and conservation; the encouragement of the production of timber; the control of insects and diseases affecting trees and forests; the control of rural fires; the efficient utilization of wood and wood residues, including the recycling of wood fiber; the improvement and maintenance of fish and wildlife habitat; and the planning and conduct of urban and community forestry programs; broaden existing programs on non-federal forest lands to meet the multiple use objectives of landowners; provide opportunities to private landowners to protect ecologically valuable and threatened non-Federal forest land; and strengthen educational, technical, and financial assistance programs that provide assistance to owners of non-Federal forest lands.

Performance Measures	<u>2019</u>	<u>2020</u>	<u>2021</u>	
Acres treated.				
Project funds to be used to reduce hazardous forestry fuel loads on state and private lands in high risk				
areas.				

**Agency:** Department of Forestry and Fire Management

Grant/Project and Description	CFDA	Grantor	AFIS ID	2019 Received	2020 Est. Rev.	2021 Est. Rev.	Footnote(s)
Forest Products Lab: Technology Marketing Unit (TMU)	10.674	Department of Agriculture	FOA15011	0.0	0.0	0.0	4, 6
Provide direct technical assistance to Forest Service and state fore effectively manage forests and extend the most efficient and effect Technology Marketing Unit staff provides expertise in science-bautilization, biofuels production, and woody biomass utilization that Program may include: (1) development of potential new products; diameter and low-valued hardwoods and softwoods; (3) reducing	ive economic of ased management uses material 1 (2) projects that	pportunities to forest lan int decisions concerning removed for ecosystem in t showcase innovative u	ndowners. The forest products management goals. ses for small				

Performance Measures	<u>2019</u>	<u>2020</u>	<u>2021</u>
Outreach Program			
Program funds to be used for ongoing outreach to support wood products industry.			

Forest Legacy Program

10.676

Department of FOA16001

Agriculture

FOA16001

0.0

0.0

0.0

4.8

To effectively protect and conserve environmentally important forest areas threatened by conversion to nonforest uses, through conservation easements or fee simple purchase. The Forest Legacy Program (FLP) is a voluntary private land conservation partnership between the Forest Service, participating States, land trusts, private landowners, and others. The Program works with State partners and operates on a willing seller and willing buyer basis and is completely nonregulatory in its approach. No eminent domain authority or adverse condemnation is authorized for this Program.

of the material (4) provide seed money and gap funding for demonstration projects and (5) facilitate the creation/expansion of harvesting/processing/transporting enterprises around wildland urban interface areas threatened by catastrophic wildfires.

Performance Measures	<u>2019</u>	<u>2020</u>	<u>2021</u>
Maintain Outreach Program			
Program funds to be used for ongoing outreach to identify potential project areas and to partner organizations on development of proposals. (measure: maintain outreach program)			

**Agency:** Department of Forestry and Fire Management

				2019	2020	2021
Grant/Project and Description	CFDA	Grantor	AFIS ID	Received	Est. Rev.	Est. Rev. Footnote(s)
Cooperative Forestry Assistance	10.664	Department of Agriculture	FOA16003	0.0	0.0	0.0 2,4

With respect to nonfederal forest and other rural lands to assist in the advancement of forest resources management and conservation; the encouragement of the production of timber; the control of insects and diseases affecting trees and forests; the control of rural fires; the efficient utilization of wood and wood residues, including the recycling of wood fiber; the improvement and maintenance of fish and wildlife habitat; and the planning and conduct of urban and community forestry programs; broaden existing programs on non-federal forest lands to meet the multiple use objectives of landowners; provide opportunities to private landowners to protect ecologically valuable and threatened non-Federal forest land; and strengthen educational, technical, and financial assistance programs that provide assistance to owners of non-Federal forest lands.

Performance Measures	<u>2019</u>	<u>2020</u>	<u>2021</u>
Acres Treated			153
Project funds to be used to reduce hazardous forestry fuel loads on	state and private lands in high risk		
areas.			

**Agency:** Department of Forestry and Fire Management

				2019	2020	2021
Grant/Project and Description	CFDA	Grantor	AFIS ID	Received	Est. Rev.	Est. Rev. Footnote(s)
Cooperative Forestry Assistance	10.664	Department of Agriculture	FOA16004	0.0	0.0	0.0 4,6

With respect to nonfederal forest and other rural lands to assist in the advancement of forest resources management and conservation; the encouragement of the production of timber; the control of insects and diseases affecting trees and forests; the control of rural fires; the efficient utilization of wood and wood residues, including the recycling of wood fiber; the improvement and maintenance of fish and wildlife habitat; and the planning and conduct of urban and community forestry programs; broaden existing programs on non-federal forest lands to meet the multiple use objectives of landowners; provide opportunities to private landowners to protect ecologically valuable and threatened non-Federal forest land; and strengthen educational, technical, and financial assistance programs that provide assistance to owners of non-Federal forest lands.

Performance Measures	2019	<u>2020</u>	<u>2021</u>
Maintain interagency dispatch	0	0	0
Program funds used to support operations of interagency wildland fire dispatch center to statewide response. The funding for this PM is normally only during the first year or two			
Percentage of funding expended.	88%	94%	100%
Program funds to be used to support statewide forestry and fire management activities ar communities with forestry and fire management resources. Measure is to fully expend furgrant expires (bulk of spending is in the first year of			

**Agency:** Department of Forestry and Fire Management

				2019	2020	2021
Grant/Project and Description	CFDA	Grantor	AFIS ID	Received	Est. Rev.	Est. Rev. Footnote(s)
Cooperative Forestry Assistance	10.664	Department of Agriculture	FOA16006	0.0	0.0	0.0 4, 6

With respect to nonfederal forest and other rural lands to assist in the advancement of forest resources management and conservation; the encouragement of the production of timber; the control of insects and diseases affecting trees and forests; the control of rural fires; the efficient utilization of wood and wood residues, including the recycling of wood fiber; the improvement and maintenance of fish and wildlife habitat; and the planning and conduct of urban and community forestry programs; broaden existing programs on non-federal forest lands to meet the multiple use objectives of landowners; provide opportunities to private landowners to protect ecologically valuable and threatened non-Federal forest land; and strengthen educational, technical, and financial assistance programs that provide assistance to owners of non-Federal forest lands.

Performance Measures	<u>2019</u>	<u>2020</u>	<u>2021</u>
Maintain interagency dispatch	0	0	0
Program funds used to support operations of interagency wildland fire dispatch center to statewide response. The funding for this PM is normally only during the first year or two	-		
Percentage of funding expended.	83%	99%	100%
Program funds to be used to support statewide forestry and fire management activities and communities with forestry and fire management resources. Measure is to fully expend furgrant expires (bulk of spending is in the first year of			

Agency: Department of Forestry and Fire Management

				2019	2020	2021	
Grant/Project and Description	CFDA	Grantor	AFIS ID	Received	Est. Rev.	Est. Rev. Footnote(	s)
Forest Products Lab: Technology Marketing Unit (TMU)	10.674	Department of Agriculture	FOA16007	0.0	0.0	0.0 4,6	

Provide direct technical assistance to Forest Service and state foresters regarding new and emerging clean technologies to effectively manage forests and extend the most efficient and effective economic opportunities to forest landowners. The Technology Marketing Unit staff provides expertise in science-based management decisions concerning forest products utilization, biofuels production, and woody biomass utilization that uses material removed for ecosystem management goals. Program may include: (1) development of potential new products; (2) projects that showcase innovative uses for small diameter and low-valued hardwoods and softwoods; (3) reducing the challenge to economic and market barriers to the use of the material (4) provide seed money and gap funding for demonstration projects and (5) facilitate the creation/expansion of harvesting/processing/transporting enterprises around wildland urban interface areas threatened by catastrophic wildfires.

Performance Measures	<u>2019</u>	<u>2020</u>	<u>2021</u>
N/A			
Stand alone project			

Agency: Department of Forestry and Fire Management

Grant/Project and Description	CFDA	Grantor	AFIS ID	2019 Received	2020 Est. Rev.	2021 Est. Rev.	Footnote(s)
Cooperative Forestry Assistance	10.664	Department of Agriculture	FOA16008	0.0	0.0	0.0	2, 4
With respect to nonfederal forest and other rural lands to assist in to conservation; the encouragement of the production of timber; the control of rural fires; the efficient utilization of wood and wood improvement and maintenance of fish and wildlife habitat; and the programs; broaden existing programs on non-federal forest lands to opportunities to private landowners to protect ecologically valuable educational, technical, and financial assistance programs that provides	ontrol of insect I residues, inclu planning and c o meet the mult e and threatene	ts and diseases affecting uding the recycling of w onduct of urban and con iple use objectives of la d non-Federal forest lar	g trees and forests; rood fiber; the mmunity forestry andowners; provide ad; and strengthen				
Performance Measures		2019	<u>2020</u> <u>2</u>	021			
Acres Treated				16			
Project funds to be used to reduce hazardous forestry fuel loads of areas.	n state and priv	vate lands in high risk					
Soil and Water Conservation	10.902	Department of Agriculture	FOA17001	0.0	0.0	0.0	2, 4, 6, 8
Provide conservation technical assistance to private landowners, continuously a national network of locally-respected, technically-skilled conserving, improving and sustaining our natural resources and entropy of the conserving of the content of the content of the conserving of the content	, professional o						
Performance Measures		<u>2019</u>	<u>2020</u> <u>2</u>	021			
Grant Measure							

**Agency:** Department of Forestry and Fire Management

		-		2019		2020	2021	
Grant/Project and Description	CFDA	Grantor	AFIS ID	Receive	ed	Est. Rev.	Est. Rev.	Footnote(s)
Community Economic Adjustment Assistance for Compatible Use and Joint Land Use Studies	12.610	Department of Defense	FOA17003	(	0.0	0.0	0.0	4, 6
Assist State and local governments in preparing and adopting a plan land use/activity that is likely to impair the continued operational utinstallation. Grantees and participating governments are expected to	ility of a De	partment of Defense (DoD)	) military					
Performance Measures		<u>2019</u>	<u>2020</u>	<u>2021</u>				
Available staff for technical assistance.			.1	.3				
Provide staff for technical assistance.								
Hazard Mitigation Grant	97.039	Department of Homeland Security	FOA17004	(	0.0	0.0	0.0	4, 6

To provide funding support to states, Indian tribal governments, territories, communities, and other eligible applicants to implement mitigation planning and hazard mitigation measures that are cost effective and which substantially reduce the risk of future damage, hardship, loss or suffering in any area affected by a major disaster. This program also conforms to the definitions of the term "Mitigation" as defined in the National Preparedness Goal (NPG), in that this program supports those capabilities that are necessary to reduce loss of life and property by lessening the impact of disasters. Mitigation capabilities include, but are not limited to, community-wide risk reduction projects; efforts to improve the resilience of critical infrastructure and key resource lifelines; risk reduction for specific vulnerabilities from natural hazards; and initiatives to reduce future risks after a disaster has occurred.

Performance Measures	<u>2019</u>	<u>2020</u>	<u>2021</u>
Grant Measure			

Agency: Department of Forestry and Fire Management

Grant/Project and Description	CFDA	Grantor	AFIS ID	2019 Received	2020 Est. Rev.	2021 Est. Rev.	Footnote(s)
Hazard Mitigation Grant	97.039	Department of Homeland Security	FOA17005	0.0	0.0	0.0	2, 4, 8
To provide funding support to states, Indian tribal governments, terr implement mitigation planning and hazard mitigation measures that of future damage, hardship, loss or suffering in any area affected by definitions of the term "Mitigation" as defined in the National Prepa capabilities that are necessary to reduce loss of life and property by include, but are not limited to, community-wide risk reduction proje infrastructure and key resource lifelines; risk reduction for specific veduce future risks after a disaster has occurred.	are cost effect a major disast aredness Goal lessening the cts; efforts to	tive and which substantiater. This program also con (NPG), in that this programpact of disasters. Mitigating improve the resilience of	ally reduce the risk performs to the ram supports those gation capabilities f critical				
Performance Measures		2019	2020 2	021			

Cooperative Forestry Assistance	10.664	Department of	FOA18001	0.0	0.0	0.0 2,4
Grant ivieasure						

Agriculture

With respect to nonfederal forest and other rural lands to assist in the advancement of forest resources management and conservation; the encouragement of the production of timber; the control of insects and diseases affecting trees and forests; the control of rural fires; the efficient utilization of wood and wood residues, including the recycling of wood fiber; the improvement and maintenance of fish and wildlife habitat; and the planning and conduct of urban and community forestry programs; broaden existing programs on non-federal forest lands to meet the multiple use objectives of landowners; provide opportunities to private landowners to protect ecologically valuable and threatened non-Federal forest land; and strengthen educational, technical, and financial assistance programs that provide assistance to owners of non-Federal forest lands.

Performance Measures	<u>2019</u>	<u>2020</u>	<u>2021</u>
Acres Treated			2873
Project funds to be used to reduce hazardous forestry fuel loads on state and private la	ands in high risk		
areas.			

**Agency:** Department of Forestry and Fire Management

				2019	2020	2021
Grant/Project and Description	CFDA	Grantor	AFIS ID	Received	Est. Rev.	Est. Rev. Footnote(s)
Cooperative Forestry Assistance	10.664	Department of Agriculture	FOA18002	0.0	0.0	0.0 2, 4, 6

With respect to nonfederal forest and other rural lands to assist in the advancement of forest resources management and conservation; the encouragement of the production of timber; the control of insects and diseases affecting trees and forests; the control of rural fires; the efficient utilization of wood and wood residues, including the recycling of wood fiber; the improvement and maintenance of fish and wildlife habitat; and the planning and conduct of urban and community forestry programs; broaden existing programs on non-federal forest lands to meet the multiple use objectives of landowners; provide opportunities to private landowners to protect ecologically valuable and threatened non-Federal forest land; and strengthen educational, technical, and financial assistance programs that provide assistance to owners of non-Federal forest lands.

Performance Measures	<u>2019</u>	<u>2020</u>	<u>2021</u>
Completed assessments of AZ Community Wildfire Protection Plans (CWPP).			

Agency: Department of Forestry and Fire Management

				2019	2020	2021
Grant/Project and Description	CFDA	Grantor	AFIS ID	Received	Est. Rev.	Est. Rev. Footnote(s)
Cooperative Forestry Assistance	10.664	Department of Agriculture	FOA18003	0.0	0.0	0.0 4, 6

With respect to nonfederal forest and other rural lands to assist in the advancement of forest resources management and conservation; the encouragement of the production of timber; the control of insects and diseases affecting trees and forests; the control of rural fires; the efficient utilization of wood and wood residues, including the recycling of wood fiber; the improvement and maintenance of fish and wildlife habitat; and the planning and conduct of urban and community forestry programs; broaden existing programs on non-federal forest lands to meet the multiple use objectives of landowners; provide opportunities to private landowners to protect ecologically valuable and threatened non-Federal forest land; and strengthen educational, technical, and financial assistance programs that provide assistance to owners of non-Federal forest lands.

Performance Measures	<u>2019</u>	<u>2020</u>	<u>2021</u>
Maintain Agency Dispatch	0	0	0
Program funds used to support operations of interagency wildland fire dispatch center to statewide response. The funding for this PM is normally only during the first year or tw	1		
Percentage of funding expended.	44%	76%	100%
Program funds to be used to support statewide forestry and fire management activities at communities with forestry and fire management resources. Measure is to fully expend for grant expires (bulk of spending is in the first year of			

**Agency:** Department of Forestry and Fire Management

				2019	2020	2021	
Grant/Project and Description	CFDA	Grantor	AFIS ID	Received	Est. Rev.	Est. Rev.	Footnote(s)
Forest Legacy Program	10.676	Department of Agriculture	FOA18004	0.0	0.0	0.0	4, 6
To effectively protect and conserve environmentally important forest through conservation easements or fee simple purchase. The Forest conservation partnership between the Forest Service, participating Service program works with State partners and operates on a willing seller as in its approach. No eminent domain authority or adverse condemnates	Legacy Progra States, land tru and willing buy	am (FLP) is a voluntary sts, private landowners yer basis and is comple	y private land , and others. The				
Performance Measures		<u>2019</u>	<u>2020</u>	2021			
Forest Legacy projects administered							
Number of Forest Legacy projects administered							
Forest Products Lab: Technology Marketing Unit (TMU)	10.674	Department of	FOA19001	0.0	0.0	0.0	4, 6

Agriculture

Provide direct technical assistance to Forest Service and state foresters regarding new and emerging clean technologies to effectively manage forests and extend the most efficient and effective economic opportunities to forest landowners. The Technology Marketing Unit staff provides expertise in science-based management decisions concerning forest products utilization, biofuels production, and woody biomass utilization that uses material removed for ecosystem management goals. Program may include: (1) development of potential new products; (2) projects that showcase innovative uses for small diameter and low-valued hardwoods and softwoods; (3) reducing the challenge to economic and market barriers to the use of the material (4) provide seed money and gap funding for demonstration projects and (5) facilitate the creation/expansion of harvesting/processing/transporting enterprises around wildland urban interface areas threatened by catastrophic wildfires.

Performance Measures	<u>2019</u>	<u>2020</u>	<u>2021</u>
----------------------	-------------	-------------	-------------

Demonstration project completed.

The Upper Verde Watershed Protection Coalition will complete a demonstration project using Juniper chip wattles with bio-char for filtration and stormwater management in open pit mining operations.

**Agency:** Department of Forestry and Fire Management

				2019	2020	2021
Grant/Project and Description	CFDA	Grantor	AFIS ID	Received	Est. Rev.	Est. Rev. Footnote(s)
<b>Environmental Quality Incentives Program</b>	10.912	Department of Agriculture	FOA19002	0.0	0.0	0.0 4,6

Promotes agricultural production, forest management, and environmental quality as compatible national goals and optimizes environmental benefits on eligible land with farmers, ranchers, and non-industrial private forest land owners. It is a voluntary program using partnerships with local, State, Tribal and Federal agencies, producer associations, and nonprofit organizations to provide flexible technical and financial assistance to install and maintain conservation practices include those related to organic production, that sustain food and fiber production. The purpose of this program is achieved through the implementation of structural, vegetative, and land management practices on eligible land. This program is funded through the Commodity Credit Corporation (CCC). NRCS provides overall program administration and management.

Performance Measures	<u>2019</u>	2020	<u>2021</u>
Technical assistance.	N/A	0.2	1.50
Provide staff for technical assistance.			

Agency: Department of Forestry and Fire Management

				2019	2020	2021
Grant/Project and Description	CFDA	Grantor	AFIS ID	Received	Est. Rev.	Est. Rev. Footnote(s)
Cooperative Forestry Assistance	10.664	Department of Agriculture	FOA19003	0.0	0.0	0.0 4

With respect to nonfederal forest and other rural lands to assist in the advancement of forest resources management and conservation; the encouragement of the production of timber; the control of insects and diseases affecting trees and forests; the control of rural fires; the efficient utilization of wood and wood residues, including the recycling of wood fiber; the improvement and maintenance of fish and wildlife habitat; and the planning and conduct of urban and community forestry programs; broaden existing programs on non-federal forest lands to meet the multiple use objectives of landowners; provide opportunities to private landowners to protect ecologically valuable and threatened non-Federal forest land; and strengthen educational, technical, and financial assistance programs that provide assistance to owners of non-Federal forest lands.

Performance Measures	2019	<u>2020</u>	<u>2021</u>
Maintain Agency Dispatch	N/A	1	1
Program funds used to support operations of interagency wildland fire dispatch center to statewide response. The funding for this PM is normally only during the first year or two			
Percentage of funding expended.	N/A	42%	96%
Program funds to be used to support statewide forestry and fire management activities ar communities with forestry and fire management resources. Measure is to fully expend fu grant expires (bulk of spending is in the first year of			

Agency: Department of Forestry and Fire Management

Grant/Project and Description	CFDA	Grantor	AFIS ID	2019 Received	2020 Est. Rev.	2021 Est. Rev.	Footnote(s)
Forest Legacy Program	10.676	Department of Agriculture	FOA19005	0.0	0.0	0.0	2, 4, 6
To effectively protect and conserve environmentally important for through conservation easements or fee simple purchase. The Forest conservation partnership between the Forest Service, participating Program works with State partners and operates on a willing seller in its approach. No eminent domain authority or adverse condemna-	t Legacy Progr States, land tru and willing bu	am (FLP) is a voluntary asts, private landowners yer basis and is comple	private land, and others. The				
Performance Measures		<u>2019</u>	<u>2020</u>	2021			
Forest Legacy projects completed							
Number of forest legacy projects completed for this grant.							
Good Neighbor Authority	10.691	Department of Agriculture	FOA19006	0.0	0.0	0.0	2
To permit the State Forester of the states of Colorado and Utah to services on National Forest System Lands in the states of Colorado		rangeland, and watersh	ned restoration				
Performance Measures		<u>2019</u>	2020	2021			
Number of technical supports.							
Provide technical support to the US Forest Service in northern A forest restoration.	rizona to increa	ase the pace and scale of	f				

**Agency:** Department of Forestry and Fire Management

				2019	2020	2021	
Grant/Project and Description	CFDA	Grantor	AFIS ID	Received	Est. Rev.	Est. Rev.	Footnote(s)
Good Neighbor Authority	10.691	Department of Agriculture	FOA19007	0.0	0.0	0.0	2, 6
To permit the State Forester of the states of Colorado and Utah to services on National Forest System Lands in the states of Colorado		, rangeland, and watershe	ed restoration				
Performance Measures		<u>2019</u>	<u>2020</u>	<u>2021</u>			
Number of technical assists.							
Assist the Coconino National Forest to complete forest restoration	n work around	l Flagstaff Arizona.					
National Fire Plan - Wildland Urban Interface Community Fir Assistance	re 15.228	Department of the Interior	FOA19008	0.0	0.0	0.0	2, 4

To implement the National Fire Plan and assist communities at risk from catastrophic wildland fires by providing assistance in the following areas: Provide community programs that develop local capability including; assessment and planning, mitigation activities, and community and homeowner education and action; plan and implement hazardous fuels reduction activities, including the training, monitoring or maintenance associated with such hazardous fuels reduction activities, on federal land, or on adjacent nonfederal land for activities that mitigate the threat of catastrophic fire to communities and natural resources in high risk areas; enhance local and small business employment opportunities for rural communities; enhance the knowledge and fire protection capability of rural fire districts by providing assistance in education and training, protective clothing and equipment purchase, and mitigation methods on a cost share basis.

Performance Measures	<u>2019</u>	<u>2020</u>	<u>2021</u>
Acres treated.			50
Project funds to be used to reduce hazardous forestry fuel loads on state and private lan	nds in high risk		
areas.			

Agency: Department of Forestry and Fire Management

Grant/Project and Description	CFDA Grantor	AFIS ID	2019 Received	2020 Est. Rev.	2021 Est. Rev.	Footnote(s)
	Total (Available/Received)	_	0.0	0.0		0.0
	2019 Uses of Funds					
	FTE		15.2	-		
	Personal Services		837.0			
	Employee-Related Expenditures		358.4			
	All Other Operating Expenditures		2,332.7			
	Subtotal		3,528.1			
	Land Acquisition and Capital Projects		0.0			
	Pass-Through Funds		1,706.3			
	<b>Total Uses of Funds</b>		5,234.4			

Agency: Game and Fish Department

Grant/Project and Description	CFDA	Grantor	AFIS ID	2019 Received	2020 Est. Rev.	2021 Est. Rev.	Footnote(s)
State Wildlife Grants	15.634	Department of the Interior	20020913	728.3	0.0	0.0	2, 6, 8
This program funds the development and implementation of projection including species that are not hunted or fished. Priority is placed concern.							
Performance Measures		<u>2019</u>	<u>2020</u>	<u>2021</u>			
Number of state wildlife Grant restoration and conservation prog	grams delivered	l.	4	4			
"Conduct wildlife management actions for the Native Aquatics p Program, Nongame Terrestrial Wildlife Program and Aquatic Res is the outcome of using the dollars supposed to be: Maintain, Co	search Conserv						
Boating Safety Financial Assistance	97.012	Department of Homeland Security	309113	1,434.5	1,556.9	0.0	2, 6

To encourage greater State participation and uniformity in boating safety, permit the States to assume the greater share of boating safety education, assistance, and enforcement activities, and to assist the States in developing, carrying out and financing their recreational boating safety programs. Awards are also made available to national nonprofit public service organizations to support national recreational boating safety activities.

Performance Measures	<u>2019</u>	2020	<u>2021</u>
Boating Safety compliance checks	5553	6105	7500
Provide a measure of boating safety to Arizona waterways through compliance checks, campaigns and education.	boating safety		

Agency: Game and Fish Department

Grant/Project and Description	CFDA	Grantor	AFIS		019 ceived	2020 Est. Rev.	2021 Est. Rev.	Footnote(s)
Cooperative Endangered Species Conservation Fund	15.615	Department of the Interior	50000	0529	24.9	4.5	0.0	2, 6
To provide Federal financial assistance to any State or Territory (he territorial agency, to assist in the development of programs for the content of the co				S.				
Performance Measures		<u>2019</u>	<u>2020</u>	<u>2021</u>				
Number of Mexican Wolves in overall population			131	CLOSED				
To assist in development of reintroduction efforts for the Mexican of the Mexican wolf population, conducting end-of-year population translocation and management activities.								
Endangered Species Conservation-Wolf Livestock Loss Compensation and Prevention	15.666	Department of the Interior	500038	S10D1	112.0	7.9	0.0	2, 6

To provide federal financial assistance to livestock producers undertaking proactive, non-lethal activities to reduce the risk of livestock loss due to predation by wolves and to compensate livestock producers for livestock losses due to such predation.

Performance Measures	2019	<u>2020</u>	<u>2021</u>
Total grant funds approved for payment to AZ livestock producers for Conflict Prevention projects		110000	120000
Total Conflict Prevention grant funds approved for payment to AZ livestock produce implementation of proactive measures	rs for		

Agency: Game and Fish Department

Grant/Project and Description	CFDA	Grantor	AFIS ID	2019 Received	2020 Est. Rev.	2021 Est. Rev.	Footnote(s)
Endangered Species Conservation-Wolf Livestock Loss Compensation and Prevention	15.666	Department of the Interior	500038S11D1	22.5	16.6	0.0	2, 6
To provide federal financial assistance to livestock producers under of livestock loss due to predation by wolves and to compensate livestock.	0 1						
Performance Measures		<u>2019</u>	<u>2020</u> <u>2</u>	021			
Number of AZ livestock producer applications for depredation c payments	ompensation		25	30			
Number of AZ livestock producer applications approved for pay funds through the AZ Livestock Loss Board	ment of depred	ation compensation gran	t				
Sport Fish Restoration Program	15.605	Department of the Interior	600018D11	0.6	15.1	0.0	2, 6

Sport Fish Restoration funds support activities designed to restore, conserve, manage, or enhance sport fish populations; the public use and benefits from these resources; and activities that provide boat access to public waters. Sport fisheries research and management activities; boating access development and maintenance; aquatic resource education activities; lake construction and maintenance; land acquisition; technical assistance; planning; habitat enhancement; administration; coordination; and hatchery construction are eligible under the Act.

Performance Measures	<u>2019</u>	<u>2020</u>	<u>2021</u>
Dispose of Page Springs Cellars in Yavapai County	N/A	100%	CLOSED
Dispose of Page Springs Cellars in Yavapai CountyDisposal of the 0.24 acre tract; gra 6/30/2019.	nt closes		

Agency: Game and Fish Department

Grant/Project and Description	CFDA	Grantor	AFIS ID	2019 Received	2020 Est. Rev.	2021 Est. Rev.	Footnote(s)
Sport Fish Restoration Program	15.605	Department of the Interior	60001918	304.0	342.6	0.0	2, 6
Sport Fish Restoration funds support activities designed to restore, public use and benefits from these resources; and activities that pro research and management activities; boating access development at lake construction and maintenance; land acquisition; technical assist coordination; and hatchery construction are eligible under the Act.	vide boat accend maintenance	ess to public waters. Spo ee; aquatic resource educa	ort fisheries ation activities;	e			
Performance Measures		<u>2019</u>	2020	<u>2021</u>			
Boating Access Development			1	3			
Large Scale Construction Projects							
Sport Fish Restoration Program	15.605	Department of the	60001919	964.5	164.0	0.0	2, 6

Interior

Sport Fish Restoration funds support activities designed to restore, conserve, manage, or enhance sport fish populations; the public use and benefits from these resources; and activities that provide boat access to public waters. Sport fisheries research and management activities; boating access development and maintenance; aquatic resource education activities; lake construction and maintenance; land acquisition; technical assistance; planning; habitat enhancement; administration; coordination; and hatchery construction are eligible under the Act.

Performance Measures	<u>2019</u>	<u>2020</u>	<u>2021</u>
Number of Apache Trout Fish Barriers Modified		1	CLOSED

**Game and Fish Department** Agency:

Cuant/Duaisat and Description	CEDA	Grantor	AFIS ID	2019 Received	2020	2021	Eastrata(s)
Grant/Project and Description	CFDA	Grantor	AFIS ID	Received	Est. Rev.	Est. Kev.	Footnote(s)
Sport Fish Restoration Program	15.605	Department of the Interior	60001920	0.0	786.0	0.0	2, 3, 6
Sport Fish Restoration funds support activities designed to restore, or public use and benefits from these resources; and activities that proversearch and management activities; boating access development and lake construction and maintenance; land acquisition; technical assist coordination; and hatchery construction are eligible under the Act.	vide boat accord maintenance	ess to public waters. Spo ce; aquatic resource educ	ort fisheries ation activities;	ne			
Performance Measures		<u>2019</u>	2020	2021			
Complete public facility maintenance improvement projects		N/A	N/A	10			
Number of completed public facility maintenance improvement pr	rojects.						
Sport Fish Restoration Program	15.605	Department of the	64000017	7,955.5	6,940.3	0.0	2, 6

Interior

Sport Fish Restoration funds support activities designed to restore, conserve, manage, or enhance sport fish populations; the public use and benefits from these resources; and activities that provide boat access to public waters. Sport fisheries research and management activities; boating access development and maintenance; aquatic resource education activities; lake construction and maintenance; land acquisition; technical assistance; planning; habitat enhancement; administration; coordination; and hatchery construction are eligible under the Act.

Performance Measures	<u>2019</u>	2020	<u>2021</u>
Angler satisfaction level	80%	80%	80%
Provide a variety of angling opportunities in the state with targets for high catch rates at satisfactory experiences for our customers.	and goals target	ed	

Agency: Game and Fish Department

Grant/Project and Description	CFDA	Grantor	AFIS ID	2019 Received	2020 Est. Rev.	2021 Est. Rev.	Footnote(s)
<b>Enhanced Hunter Education and Safety Program</b>	15.626	Department of the Interior	660000_17	218.2	241.4	0.0	2, 6
This program provides funds for the enhancement of hunter and a construction of firearm shooting ranges and archery ranges.	rchery educatio	n programs and the enha	ncement or				
Performance Measures		<u>2019</u>	<u>2020</u>	<u>2021</u>			
Number of schools participating in the Archery in the Schools Pa	rogram	116	112	140			
Indication of what the dollars are used for: Develop and maintain primary grades, middle schools, high schools statewide. What is t supposed to be: Educate the public to safely and proficient	•	1 0					
Wildlife Restoration and Basic Hunter Education	15.611	Department of the Interior	67000017	17,573.6	19,820.6	0.0	2, 6

The Act provides grants to State, Commonwealth, and territorial fish and wildlife agencies for projects to restore, conserve, manage, and enhance wild birds and mammals and their habitat. Projects also include providing public use and access to wildlife resources; hunter education and safety; and the development and management of shooting ranges.

Performance Measures	<u>2019</u>	<u>2020</u>	<u>2021</u>
Number of wildlife restoration and conservation programs delivered.		3	3
Conduct wildlife management actions for the Terrestrial Wildlife program, Wildlife Resea and Habitat Protection, Evaluation and Lands Program. What is the outcome of using the supposed to be: Maintain and enhance game and nongame wi	_	1	

Agency: Game and Fish Department

Grant/Project and Description	CFDA	Grantor	AFIS ID	2019 Received	2020 Est. Rev.	2021 Est. Rev.	Footnote(s)		
Wildlife Restoration and Basic Hunter Education	15.611	Department of the Interior	670000SEC4	7,254.8	8,571.6	0.0	2, 6		
The Act provides grants to State, Commonwealth, and territorial fish and wildlife agencies for projects to restore, conserve, manage, and enhance wild birds and mammals and their habitat. Projects also include providing public use and access to wildlife resources; hunter education and safety; and the development and management of shooting ranges.									
Performance Measures		<u>2019</u>	2020	2021					
Number of public shooting range facilities where we performed maintenance.	l operations or	10	10	10					

Indication of what the dollars are used for: Administration and funding for operation and maintenance at AZGFD ranges and provide technical assistance and grant funding to other shooting range operators. What is the outcome of using these dollars suppos

Desert and Southern Rockies Landscape Conservation	15.557	Department of the	C004306	0.0	5.3	$0.0^{-2, 3, 6}$
Cooperatives		Interior				

The objective of the Desert and Southern Rockies LCCs is to enhance the management of natural and cultural resources that have a nexus to water resource management. This includes developing tools to assess and adapt to the impacts of climate change and other landscape scale stressors within the geographic boundaries of the Desert and Southern Rockies LCC and adapt to those stressors.

0	52
0	32

Agency: Game and Fish Department

				2019	2020	2021
Grant/Project and Description	CFDA	Grantor	AFIS ID	Received	Est. Rev.	Est. Rev. Footnote(s)
Fish, Wildlife and Plant Conservation Resource Management	15.231	Department of the	C005586	3.0	0.0	0.0 2, 6, 8

To manage fish, wildlife and plant conservation resources on the public lands administered by the Bureau of Land Management. This will help restore and protect lands containing noteworthy resource values for regionally significant species of management concern or wetland and riparian areas; restore and protect crucial habitat through vegetation treatments, installation of wildlife friendly fences, and creating fish passages or barriers to protect aquatic species. Restoration of wildlife habitat to restore and protect sage grouse, desert tortoise, and other upland habitats for special species as well as riparian habitat for endangered or special status fish and aquatic species. For Recovery Act funded projects, in addition to the program objectives above, section 3 of the Act states the following objectives: to preserve and create jobs and promote economic recovery; to assist those most impacted by the recession; to provide investments needed to increase economic efficiency by spurring technological advances in science and health; to invest in transportation, environmental protection, and other infrastructure that will provide long-term economic benefits; and to stabilize State and local governments budgets, in order to minimize and avoid reductions in essential services and counterproductive state and local tax increases.

Performance Measures	<u>2019</u>	<u>2020</u>	<u>2021</u>
Days Monitoring	43	CLOSED	CLOSED
Days monitoring at \$230/day			

Agency: Game and Fish Department

Grant/Project and Description	CFDA	Grantor	AFIS ID	2019 Received	2020 Est. Rev.	2021 Est. Rev. Footnote(s)
Olimbria Police and Po		01,111,111	111 10 12			
National Fish and Wildlife Foundation	10.683	Department of Agriculture	C006647	36.9	0.4	0.0 2, 6
Created by Congress in 1984, National Fish and Wildlife Foundation most pressing environmental needs and matches those investments and effective to work with a full complement of individuals, foundato identify and fund the Nation's most intractable conservation chall	with private functions, government	nds. The Foundation's m	ethod is simple			

Performance Measures	<u>2019</u>	<u>2020</u>	<u>2021</u>
Barrier Maintenance	0	2	CLOSED
"Performance of barrier maintenance & Habitat surveys on Apache Trout recovery s funding: USFWS \$168,560 CFDA 15.608 USFS \$337,060 CFDA 10.683 Set up in major programs C006648 & C006647"			

Fish and Wildlife Management Assistance	15.608	Department of the	C050018	181.5	0.9	$0.0^{-2, 6}$
		Interior				

To provide technical and financial assistance to other federal agencies, states, local governments, native American tribes, non-governmental organizations, citizen groups, and land owners on the conservation and management of fish and wildlife resources, including minimizing the establishment, spread, and impact of aquatic invasive species. This includes comanagement of marine mammals by Alaskan natives for subsistence use.

Performance Measures	<u>2019</u>	2020	<u>2021</u>
Fish barrier, habitat, and fish population surveys on Apache Trout recovery streams	2	2	CLOSED
Surveys conductedSplit funding:USFWS \$265,200 CFDA 15.608 USFS \$250,000 CFDA 10.683Set up in AFIS with 2 major programs C050017 & C050018	A		

Agency: Game and Fish Department

				2019	2020	2021	
Grant/Project and Description	CFDA	Grantor	AFIS ID	Received	Est. Rev.	Est. Rev. F	Tootnote(s)
Fish, Wildlife and Plant Conservation Resource Management	15.231	Department of the	C050094	71.3	0.0	0.0	2, 6, 8

To manage fish, wildlife and plant conservation resources on the public lands administered by the Bureau of Land Management. This will help restore and protect lands containing noteworthy resource values for regionally significant species of management concern or wetland and riparian areas; restore and protect crucial habitat through vegetation treatments, installation of wildlife friendly fences, and creating fish passages or barriers to protect aquatic species. Restoration of wildlife habitat to restore and protect sage grouse, desert tortoise, and other upland habitats for special species as well as riparian habitat for endangered or special status fish and aquatic species. For Recovery Act funded projects, in addition to the program objectives above, section 3 of the Act states the following objectives: to preserve and create jobs and promote economic recovery; to assist those most impacted by the recession; to provide investments needed to increase economic efficiency by spurring technological advances in science and health; to invest in transportation, environmental protection, and other infrastructure that will provide long-term economic benefits; and to stabilize State and local governments budgets, in order to minimize and avoid reductions in essential services and counterproductive state and local tax increases.

Performance Measures	<u>2019</u>	<u>2020</u>	<u>2021</u>
Hours of Aerial Eagle Nest Surveys	78	78	CLOSED
Hours of surveys			

Agency: Game and Fish Department

				2019	2020	2021
Grant/Project and Description	CFDA	Grantor	AFIS ID	Received	Est. Rev.	Est. Rev. Footnote(s)
National Fish and Wildlife Foundation	10.683	Department of Agriculture	C050107	11.5	0.0	0.0 2, 6, 8

Created by Congress in 1984, National Fish and Wildlife Foundation (NFWF) directs public conservation dollars to the most pressing environmental needs and matches those investments with private funds. The Foundation's method is simple and effective to work with a full complement of individuals, foundations, government agencies, nonprofits, and corporations to identify and fund the Nation's most intractable conservation challenges.

Performance Measures	<u>2019</u>	<u>2020</u>	<u>2021</u>
Trout streams surveyed	2	2	CLOSED
Surveys of Apache trout streamsSplit funding:USFWS \$50,000 CFDA 15.608 CFDA 10.683Set up in AFIS with 2 major programs C050107 & C050108	USFS \$207,000		

Agency: Game and Fish Department

				2019	2020	2021
Grant/Project and Description	CFDA	Grantor	AFIS ID	Received	Est. Rev.	Est. Rev. Footnote(s)
Fish, Wildlife and Plant Conservation Resource Management	15.231	Department of the	C050180	5.8	0.0	0.0 2, 6, 8

To manage fish, wildlife and plant conservation resources on the public lands administered by the Bureau of Land Management. This will help restore and protect lands containing noteworthy resource values for regionally significant species of management concern or wetland and riparian areas; restore and protect crucial habitat through vegetation treatments, installation of wildlife friendly fences, and creating fish passages or barriers to protect aquatic species. Restoration of wildlife habitat to restore and protect sage grouse, desert tortoise, and other upland habitats for special species as well as riparian habitat for endangered or special status fish and aquatic species. For Recovery Act funded projects, in addition to the program objectives above, section 3 of the Act states the following objectives: to preserve and create jobs and promote economic recovery; to assist those most impacted by the recession; to provide investments needed to increase economic efficiency by spurring technological advances in science and health; to invest in transportation, environmental protection, and other infrastructure that will provide long-term economic benefits; and to stabilize State and local governments budgets, in order to minimize and avoid reductions in essential services and counterproductive state and local tax increases.

Performance Measures	<u>2019</u>	<u>2020</u>	<u>2021</u>
Central Arizona Grasslands Restoration	280	0	CLOSED
Acres treated with mechanical methods and prescribed fire			

Agency: Game and Fish Department

**National Fish and Wildlife Foundation** 

				2019	2020	2021	
Grant/Project and Description	CFDA	Grantor	AFIS ID	Received	Est. Rev.	Est. Rev.	Footnote(s)
National Fish and Wildlife Foundation	15.663	Department of the Interior	C050196	73.9	0.0	0.0	2, 6, 8
Created by Congress in 1984, NFWF directs public conservation matches those investments with private funds. NFWF's method i individuals, foundations, government agencies, non-profits, and challenges throughout the nation where a focused investment is li	s simple and eff corporations to i	fective: to work with a fudentify and fund targeted	all complement of conservation	f			
Performance Measures		<u>2019</u>	2020	<u>2021</u>			
Trout streams surveyed		2	2	Closed			
Number of Apache trout streams surveyedSplit funding:USFWS \$100,000 CFDA 10.683Set up in AFIS with 2 major programs C							

Department of

Agriculture

C050197

57.0

0.0

 $0.0^{2, 6, 8}$ 

Created by Congress in 1984, National Fish and Wildlife Foundation (NFWF) directs public conservation dollars to the most pressing environmental needs and matches those investments with private funds. The Foundation's method is simple and effective to work with a full complement of individuals, foundations, government agencies, nonprofits, and corporations

to identify and fund the Nation's most intractable conservation challenges.

| Performance Measures | 2019 | 2020 | 2021 |
| Number of barriers maintained | 1 | CLOSED |
| Number of Apache trout barriers maintained |

10.683

**Agency:** Game and Fish Department

				2019	2020	2021
Grant/Project and Description	CFDA	Grantor	AFIS ID	Received	Est. Rev.	Est. Rev. Footnote(s)
Fish, Wildlife and Plant Conservation Resource Management	15.231	Department of the	C050206	32.5	0.0	0.0 2, 6, 8

To manage fish, wildlife and plant conservation resources on the public lands administered by the Bureau of Land Management. This will help restore and protect lands containing noteworthy resource values for regionally significant species of management concern or wetland and riparian areas; restore and protect crucial habitat through vegetation treatments, installation of wildlife friendly fences, and creating fish passages or barriers to protect aquatic species. Restoration of wildlife habitat to restore and protect sage grouse, desert tortoise, and other upland habitats for special species as well as riparian habitat for endangered or special status fish and aquatic species. For Recovery Act funded projects, in addition to the program objectives above, section 3 of the Act states the following objectives: to preserve and create jobs and promote economic recovery; to assist those most impacted by the recession; to provide investments needed to increase economic efficiency by spurring technological advances in science and health; to invest in transportation, environmental protection, and other infrastructure that will provide long-term economic benefits; and to stabilize State and local governments budgets, in order to minimize and avoid reductions in essential services and counterproductive state and local tax increases.

Performance Measures	<u>2019</u>	2020	<u>2021</u>
Abandoned Mine and Hazard Mitigation Surveys	0	25	20
Number of Mines gated, fenced or treated with safety and wildlife considerations			

Voluntary Public Access and Habitat Incentive Program	10.093	Department of	C050211	663.4	334.4	$0.0^{-2, 6}$
		Agriculture				

The primary objective of the VPA-HIP is to encourage owners and operators of privately-held farm, ranch, and forest land to voluntarily make that land available for access by the public for wildlife-dependent recreation, including hunting or fishing, under programs implemented by state or tribal governments.

Performance Measures	<u>2019</u>	<u>2020</u>	2021
Number of positions funded	2	2	CLOSED
Number of FTEs			

**Agency:** Game and Fish Department

				2019	2020	2021
Grant/Project and Description	CFDA	Grantor	AFIS ID	Received	Est. Rev.	Est. Rev. Footnote(s)
Fish and Wildlife Coordination Act	15.517	Department of the Interior	C050215	20.2	0.0	0.0 2, 6, 8

To provide financial assistance, through grants or cooperative agreements, to public or private organizations for the improvement of fish and wildlife habitats associated with water systems or water supplies affected by Bureau of Reclamation projects.

#### FOR RECOVERY ACT:

For ARRA funded projects and in addition to the program objectives above, the section 3 of the ARRA states the following objectives:

- (1)To preserve and create jobs and promote economic recovery.
- (2)To assist those most impacted by the recession.
- (3)To provide investments needed to increase economic efficiency by spurring technological advances in science and health.
- (4)To invest in transportation, environmental protection, and other infrastructure that will provide long-term economic benefits.
- (5)To stabilize State and local government budgets, in order to minimize and avoid reductions in essential services and counterproductive state and local tax increases.

Performance Measures	<u>2019</u>	<u>2020</u>	<u>2021</u>
Bald Eagles Monitoring	130	130	130
Days of monitoring			

Agency: Game and Fish Department

				2019	2020	2021
Grant/Project and Description	CFDA	Grantor	AFIS ID	Received	Est. Rev.	Est. Rev. Footnote(s)
Partners for Fish and Wildlife	15.631	Department of the Interior	C050220	67.6	0.0	0.0 2, 6, 8

Provide technical and financial assistance to private landowners and Native American Tribes interested in voluntarily restoring or otherwise improving native habitats for fish and wildlife on their lands.

Performance Measures	<u>2019</u>	<u>2020</u>	<u>2021</u>
Partner payments	2	1	CLOSED
Partners participating			

**Agency:** Game and Fish Department

				2019	2020	2021
Grant/Project and Description	CFDA	Grantor	AFIS ID	Received	Est. Rev.	Est. Rev. Footnote(s)
Fish, Wildlife and Plant Conservation Resource Management	15.231	Department of the Interior	C050221	50.0	0.0	0.0 2, 6, 8

To manage fish, wildlife and plant conservation resources on the public lands administered by the Bureau of Land Management. This will help restore and protect lands containing noteworthy resource values for regionally significant species of management concern or wetland and riparian areas; restore and protect crucial habitat through vegetation treatments, installation of wildlife friendly fences, and creating fish passages or barriers to protect aquatic species. Restoration of wildlife habitat to restore and protect sage grouse, desert tortoise, and other upland habitats for special species as well as riparian habitat for endangered or special status fish and aquatic species. For Recovery Act funded projects, in addition to the program objectives above, section 3 of the Act states the following objectives: to preserve and create jobs and promote economic recovery; to assist those most impacted by the recession; to provide investments needed to increase economic efficiency by spurring technological advances in science and health; to invest in transportation, environmental protection, and other infrastructure that will provide long-term economic benefits; and to stabilize State and local governments budgets, in order to minimize and avoid reductions in essential services and counterproductive state and local tax increases.

$     \underline{2019} \qquad \underline{2020} \qquad \underline{2021} $	<u>2021</u>
ment AGFD #313, BLM #9753, AGFD #646, BLM 0 8000 CLOSED	CLOSED

Redevelopment and new construction of wildlife water developments culminating in approximately 8,000 acres of wildlife habitat improved per project

Agency: Game and Fish Department

				2019	2020	2021
Grant/Project and Description	CFDA	Grantor	AFIS ID	Received	Est. Rev.	Est. Rev. Footnote(s)
Highway Planning and Construction	20.205	Department of Transportation	C050224	63.7	33.7	0.0 2,6

Federal-aid Highway Program: To assist State transportation agencies in the planning and development of an integrated, interconnected transportation system important to interstate commerce and travel by constructing and rehabilitating the National Highway System (NHS), including the Eisenhower Interstate System; for transportation improvements to many other public roads; to provide aid for the repair of Federal-aid highways following disasters; to foster safe highway design; to replace or rehabilitate deficient or obsolete bridges; and to provide for other special purposes. This program also provides for the improvement of roads in Puerto Rico, Guam, the U.S. Virgin Islands, American Samoa, and the Commonwealth of the Northern Mariana Islands. The Federal Lands Transportation Program (FLTP) provides assistance to the Federal Land Management Agencies (FLMAs) for Federally-owned roads and trails. It provides transportation engineering services and funding for planning, design, construction, and rehabilitation of the highways and bridges providing access to and on federally owned lands. The Federal Lands Highway organization also provides training, technology, deployment, engineering services, and products to other customers.

Performance Measures	<u>2019</u>	<u>2020</u>	<u>2021</u>			
To evaluate the relative functionality of various crossing guard and escape measures.	365	136	CLOSED			
Number of days for which video monitoring of elk test site and camera monitoring of cattle guards, jump outs, escape ramps, electro mats, etc. was performed.						

Agency: Game and Fish Department

				2019	2020	2021
Grant/Project and Description	CFDA	Grantor	AFIS ID	Received	Est. Rev.	Est. Rev. Footnote(s)
Endangered Species Conservation – Recovery Implementation Funds	15.657	Department of the Interior	C050228	5.9	0.2	0.0 2,6

To provide federal financial assistance to secure endangered or threatened species information, undertake restoration actions that will lead to delisting of a species; help prevent extinction of a species, or aid in the recovery of species. The purpose of the Endangered Species Act is to provide a means by which the ecosystems upon which endangered and threatened species depend may be conserved, to provide a program for the conservation of these species, and to take appropriate steps to achieve the purposes of treaties and conventions set forth in the law.

Performance Measures	<u>2019</u>	<u>2020</u>	<u>2021</u>
Interns outreach	8	8	CLOSED
Number of interns utilized			

Agency: Game and Fish Department

				2019	2020	2021
Grant/Project and Description	CFDA	Grantor	AFIS ID	Received	Est. Rev.	Est. Rev. Footnote(s)
Fish, Wildlife and Plant Conservation Resource Management	15.231	Department of the	C050238	34.5	4.8	0.0 2, 6

To manage fish, wildlife and plant conservation resources on the public lands administered by the Bureau of Land Management. This will help restore and protect lands containing noteworthy resource values for regionally significant species of management concern or wetland and riparian areas; restore and protect crucial habitat through vegetation treatments, installation of wildlife friendly fences, and creating fish passages or barriers to protect aquatic species. Restoration of wildlife habitat to restore and protect sage grouse, desert tortoise, and other upland habitats for special species as well as riparian habitat for endangered or special status fish and aquatic species. For Recovery Act funded projects, in addition to the program objectives above, section 3 of the Act states the following objectives: to preserve and create jobs and promote economic recovery; to assist those most impacted by the recession; to provide investments needed to increase economic efficiency by spurring technological advances in science and health; to invest in transportation, environmental protection, and other infrastructure that will provide long-term economic benefits; and to stabilize State and local governments budgets, in order to minimize and avoid reductions in essential services and counterproductive state and local tax increases.

Performance Measures	<u>2019</u>	<u>2020</u>	<u>2021</u>
Mittry Lake Habitat Enhancement	0	0	CLOSED
Number of acres of habitat improvement performed			

Agency: Game and Fish Department

				2019	2020	2021
Grant/Project and Description	CFDA	Grantor	AFIS ID	Received	Est. Rev.	Est. Rev. Footnote(s)
Fish, Wildlife and Plant Conservation Resource Management	15.231	Department of the	C050239	39.6	19.3	0.0 2, 6

To manage fish, wildlife and plant conservation resources on the public lands administered by the Bureau of Land Management. This will help restore and protect lands containing noteworthy resource values for regionally significant species of management concern or wetland and riparian areas; restore and protect crucial habitat through vegetation treatments, installation of wildlife friendly fences, and creating fish passages or barriers to protect aquatic species. Restoration of wildlife habitat to restore and protect sage grouse, desert tortoise, and other upland habitats for special species as well as riparian habitat for endangered or special status fish and aquatic species. For Recovery Act funded projects, in addition to the program objectives above, section 3 of the Act states the following objectives: to preserve and create jobs and promote economic recovery; to assist those most impacted by the recession; to provide investments needed to increase economic efficiency by spurring technological advances in science and health; to invest in transportation, environmental protection, and other infrastructure that will provide long-term economic benefits; and to stabilize State and local governments budgets, in order to minimize and avoid reductions in essential services and counterproductive state and local tax increases.

Performance Measures	<u>2019</u>	<u>2020</u>	<u>2021</u>
Tortoise Surveys in Eagle Tail Mountains	120	120	20
Number of survey days completed			

Agency: Game and Fish Department

				2019	2020	2021	
Grant/Project and Description	CFDA	Grantor	AFIS ID	Received	Est. Rev.	Est. Rev.	Footnote(s)
U.S. Geological Survey_ Research and Data Collection	15.808	Department of the Interior	C050241	65.4	8.6	0.0	2, 6

To support research complementary to USGS program efforts in classification of the public lands and examination of the geological structure, water, mineral, and biological resources, and products of the national domain. This entry covers a variety of USGS assistance awards not covered by any other CFDA program entries. Awards are typically supported by funding from internal projects and programs, and funds are not separately budgeted or reserved for external projects or proposals under this entry.

Performance Measures	<u>2019</u>	<u>2020</u>	<u>2021</u>
Long term monitoring of the Rainbow Trout fishery at Lees Ferry	2	2	CLOSED
Monitor Lees Ferry fishery via electrofishing and angler surveys. Conducted sampling spring, fall).	trips (summer,		

Agency: Game and Fish Department

				2019	2020	2021
Grant/Project and Description	CFDA	Grantor	AFIS ID	Received	Est. Rev.	Est. Rev. Footnote(s)
Nonpoint Source Implementation Grants	66.460	Environmental Protection Agency	C050242	100.0	0.2	0.0 2,6

To assist States, the District of Columbia, American Samoa, Guam, Northern Marianas, Puerto Rico, Virgin Islands (hereinafter referred to as States), and qualified Indian Tribes and intertribal consortia in implementing EPA-approved Section 319 nonpoint source management programs. Funding Priority - Fiscal Year 2013: EPA's funding priority is to award grants that promote the development and implementation of watershed-based plans, focusing on watersheds with water quality impairments caused by nonpoint sources, which result in improved water quality in impaired waters. These watershed plans are a mechanism to coordinate monitoring and planning on a watershed basis and will build a foundation for effective implementation actions using federal and other funding. Nonpoint Source implementation projects include best management practice (BMP) installation for animal wastes, sediment, pesticide and fertilizer control, a variety of other structural and non-structural practices, watershed planning, monitoring, watershed coordinators, technology demonstration, and a variety of education/outreach programs, among others.

Performance Measures	<u>2019</u>	2020	<u>2021</u>
Partners	1	1	CLOSED
Partners created			

**Agency:** Game and Fish Department

				2019	2020	2021
Grant/Project and Description	CFDA	Grantor	AFIS ID	Received	Est. Rev.	Est. Rev. Footnote(s)
Natural Resource Stewardship	15.944	Department of the	C050246	4.4	21.4	0.0 2, 6

As a steward of the Nation's natural and cultural heritage, the primary responsibility of the NPS is to preserve and protect park resources and values. The NPS actively manages and conducts research on natural resources in the national park system to meet its statutory responsibility to preserve these resources unimpaired for future generations.

The Natural Resource Stewardship program is the principle means through which the NPS evaluates and improves the health of watersheds, landscapes, and marine and coastal resources, sustains biological communities on the lands and waters in parks, and actively endeavors to improve the resiliency of these natural resources and adapt them to the effects of climate change.

The National Park Service (NPS) conducts natural resource stewardship largely at the park level, utilizing park personnel and contractor or cooperative support. To carry out and further this stewardship responsibility, the Service implements programs that encompass a broad range of research, operational, and educational activities. The NPS inventories, evaluates, documents, preserves, protects, monitors, maintains, and interprets the natural resources at 392 park units, 21 trails and 58 wild and scenic rivers. NPS stewardship helps to perpetuate resources and allows for their continued appreciation, understanding, and enjoyment.

Performance Measures	<u>2019</u>	<u>2020</u>	<u>2021</u>
Collar Pronghorn	25	61	10
Number of Pronghorn collared			

Agency: Game and Fish Department

				2019	2020	2021
Grant/Project and Description	CFDA	Grantor	AFIS ID	Received	Est. Rev.	Est. Rev. Footnote(s)
Fish, Wildlife and Plant Conservation Resource Management	15.231	Department of the	C050247	26.6	13.4	0.0 2,6

To manage fish, wildlife and plant conservation resources on the public lands administered by the Bureau of Land Management. This will help restore and protect lands containing noteworthy resource values for regionally significant species of management concern or wetland and riparian areas; restore and protect crucial habitat through vegetation treatments, installation of wildlife friendly fences, and creating fish passages or barriers to protect aquatic species. Restoration of wildlife habitat to restore and protect sage grouse, desert tortoise, and other upland habitats for special species as well as riparian habitat for endangered or special status fish and aquatic species. For Recovery Act funded projects, in addition to the program objectives above, section 3 of the Act states the following objectives: to preserve and create jobs and promote economic recovery; to assist those most impacted by the recession; to provide investments needed to increase economic efficiency by spurring technological advances in science and health; to invest in transportation, environmental protection, and other infrastructure that will provide long-term economic benefits; and to stabilize State and local governments budgets, in order to minimize and avoid reductions in essential services and counterproductive state and local tax increases.

Performance Measures	<u>2019</u>	<u>2020</u>	<u>2021</u>
Aquatic Invasive Species Outreach Opportunities	1436	1625	1600
Number of public contacts and possible boat inspections and decontaminations for AIS			

Agency: Game and Fish Department

				2019	2020	2021
Grant/Project and Description	CFDA	Grantor	AFIS ID	Received	Est. Rev.	Est. Rev. Footnote(s)
Fish and Wildlife Coordination Act	15.517	Department of the Interior	C050253	28.6	50.8	0.0 2,6

To provide financial assistance, through grants or cooperative agreements, to public or private organizations for the improvement of fish and wildlife habitats associated with water systems or water supplies affected by Bureau of Reclamation projects.

#### FOR RECOVERY ACT:

- (1)To preserve and create jobs and promote economic recovery.
- (2)To assist those most impacted by the recession.
- (3)To provide investments needed to increase economic efficiency by spurring technological advances in science and health.
- (4)To invest in transportation, environmental protection, and other infrastructure that will provide long-term economic benefits.
- (5)To stabilize State and local government budgets, in order to minimize and avoid reductions in essential services and counterproductive state and local tax increases.

Performance Measures	2019	2020	<u>2021</u>
Razorback and flannelmouth sucker hybridization study.	2	2	2
Number of identified project tasks (milestones) being implemented. FY2019: 1) contexperiment, and 2) conducted a flume experiment. FY2020: 1) conduct an affiliation conduct a back-cross experiment of fish, if they are	•		

Agency: Game and Fish Department

				2019	2020	2021
Grant/Project and Description	CFDA	Grantor	AFIS ID	Received	Est. Rev.	Est. Rev. Footnote(s)
Fish and Wildlife Coordination Act	15.517	Department of the Interior	C050254	14.5	0.0	0.0 2, 6, 8

To provide financial assistance, through grants or cooperative agreements, to public or private organizations for the improvement of fish and wildlife habitats associated with water systems or water supplies affected by Bureau of Reclamation projects.

#### FOR RECOVERY ACT:

- (1)To preserve and create jobs and promote economic recovery.
- (2)To assist those most impacted by the recession.
- (3)To provide investments needed to increase economic efficiency by spurring technological advances in science and health.
- (4)To invest in transportation, environmental protection, and other infrastructure that will provide long-term economic benefits.
- (5)To stabilize State and local government budgets, in order to minimize and avoid reductions in essential services and counterproductive state and local tax increases.

Performance Measures	<u>2019</u>	<u>2020</u>	<u>2021</u>
Bat Inventory at Del Cielo Site	2	1	CLOSED
Number of bat sampling events			

**Agency:** Game and Fish Department

				2019	2020	2021
Grant/Project and Description	CFDA	Grantor	AFIS ID	Received	Est. Rev.	Est. Rev. Footnote(s)
Lower Colorado River Multi-Species Conservation Program.	15.538	Department of the Interior	C050259	301.1	293.7	0.0 2,6

The MSCP's purposes are (1) Protect the lower Colorado River environment while ensuring the certainty of existing river water and power operations, (2) Address the needs of threatened and endangered wildlife under the Endangered Species Act, and (3) Reduce the likelihood of listing additional species along the lower Colorado River. FOR RECOVERY ACT: For ARRA funded projects and in addition to the program objectives above, the section 3 of the ARRA states the following objectives:

- (1)To preserve and create jobs and promote economic recovery.
- (2)To assist those most impacted by the recession.
- (3)To provide investments needed to increase economic efficiency by spurring technological advances in science and health.
- (4)To invest in transportation, environmental protection, and other infrastructure that will provide long-term economic benefits.
- (5)To stabilize State and local government budgets, in order to minimize and avoid reductions in essential services and counterproductive state and local tax increases.

Performance Measures	<u>2019</u>	2020	<u>2021</u>			
Bubbling Ponds Hatchery, razorback sucker production	12705	12695	12000			
Produce and release Razorback Suckers into the lower Colorado River with a minimum size of 305 mm.						

#### **Basic and Applied Scientific Research**

12.300 Department of Defense

C050261

342.6

 $0.0^{-2, 6, 8}$ 

0.0

To support and stimulate basic and applied research and technology at educational institutions, non-profits and other research organizations, which have potential for superiority in the improvement of naval operations, and to train and motivate future researchers in science and engineering disciplines.

Performance Measures	<u>2019</u>	<u>2020</u>	<u>2021</u>
Number of Flat-Tailed Horned-Lizard Survey days	342	250	CLOSED
Number of survey days inventorying			

**Agency:** Game and Fish Department

Grant/Project and Description	CFDA	Grantor	AFIS ID	2019 Received	2020 Est. Rev.	Est. Rev. Footnote(s)
Basic and Applied Scientific Research	12.300	Department of Defense	e C050265	94.7	52.7	0.0 2,6
To support and stimulate basic and applied research and technology a research organizations, which have potential for superiority in the importivate future researchers in science and engineering disciplines.						
Performance Measures		<u>2019</u>	<u>2020</u>	<u>2021</u>		
Number of Pronghorn Released			18	45		
Fish, Wildlife and Plant Conservation Resource Management	15.231	Department of the Interior	C050272	24.8	35.7	0.0 2, 6

To manage fish, wildlife and plant conservation resources on the public lands administered by the Bureau of Land Management. This will help restore and protect lands containing noteworthy resource values for regionally significant species of management concern or wetland and riparian areas; restore and protect crucial habitat through vegetation treatments, installation of wildlife friendly fences, and creating fish passages or barriers to protect aquatic species. Restoration of wildlife habitat to restore and protect sage grouse, desert tortoise, and other upland habitats for special species as well as riparian habitat for endangered or special status fish and aquatic species. For Recovery Act funded projects, in addition to the program objectives above, section 3 of the Act states the following objectives: to preserve and create jobs and promote economic recovery; to assist those most impacted by the recession; to provide investments needed to increase economic efficiency by spurring technological advances in science and health; to invest in transportation, environmental protection, and other infrastructure that will provide long-term economic benefits; and to stabilize State and local governments budgets, in order to minimize and avoid reductions in essential services and counterproductive state and local tax increases.

Performance Measures	<u>2019</u>	<u>2020</u>	<u>2021</u>
Mitty Lake Watershed Restoration Region IV	2	1	0
Waters developed and/or enhanced			

Agency: Game and Fish Department

				2019	2020	2021
Grant/Project and Description	CFDA	Grantor	AFIS ID	Received	Est. Rev.	Est. Rev. Footnote(s
Fish, Wildlife and Plant Conservation Resource Management	15.231	Department of the Interior	C050273	0.0	0.0	0.0 2,6

To manage fish, wildlife and plant conservation resources on the public lands administered by the Bureau of Land Management. This will help restore and protect lands containing noteworthy resource values for regionally significant species of management concern or wetland and riparian areas; restore and protect crucial habitat through vegetation treatments, installation of wildlife friendly fences, and creating fish passages or barriers to protect aquatic species. Restoration of wildlife habitat to restore and protect sage grouse, desert tortoise, and other upland habitats for special species as well as riparian habitat for endangered or special status fish and aquatic species. For Recovery Act funded projects, in addition to the program objectives above, section 3 of the Act states the following objectives: to preserve and create jobs and promote economic recovery; to assist those most impacted by the recession; to provide investments needed to increase economic efficiency by spurring technological advances in science and health; to invest in transportation, environmental protection, and other infrastructure that will provide long-term economic benefits; and to stabilize State and local governments budgets, in order to minimize and avoid reductions in essential services and counterproductive state and local tax increases.

Performance Measures	<u>2019</u>	2020	<u>2021</u>
Flat-tailed Horned Lizard Monitoring	1	CLOSED	CLOSED
Analyze data sets to determine the status of Flat-tailed Horned Lizard monitored over AZ and CA	its habitat rang	ge in	

Agency: Game and Fish Department

				2019	2020	2021
Grant/Project and Description	CFDA	Grantor	AFIS ID	Received	Est. Rev.	Est. Rev. Footnote(s)
Fish, Wildlife and Plant Conservation Resource Management	15.231	Department of the	C050278	27.8	1.0	0.0 2,6

To manage fish, wildlife and plant conservation resources on the public lands administered by the Bureau of Land Management. This will help restore and protect lands containing noteworthy resource values for regionally significant species of management concern or wetland and riparian areas; restore and protect crucial habitat through vegetation treatments, installation of wildlife friendly fences, and creating fish passages or barriers to protect aquatic species. Restoration of wildlife habitat to restore and protect sage grouse, desert tortoise, and other upland habitats for special species as well as riparian habitat for endangered or special status fish and aquatic species. For Recovery Act funded projects, in addition to the program objectives above, section 3 of the Act states the following objectives: to preserve and create jobs and promote economic recovery; to assist those most impacted by the recession; to provide investments needed to increase economic efficiency by spurring technological advances in science and health; to invest in transportation, environmental protection, and other infrastructure that will provide long-term economic benefits; and to stabilize State and local governments budgets, in order to minimize and avoid reductions in essential services and counterproductive state and local tax increases.

Performance Measures	<u>2019</u>	<u>2020</u>	<u>2021</u>
Gartersnakes and Cuckoo Survey	13	12	CLOSED
Number of surveys completed			

**Agency:** Game and Fish Department

				2019	2020	2021
Grant/Project and Description	CFDA	Grantor	AFIS ID	Received	Est. Rev.	Est. Rev. Footnote(s)
Cooperative Research and Training Programs – Resources of	15.945	Department of the	C050289	0.0	12.2	0.0 2, 3, 6
the National Park System		Interior				

To develop adequate, coordinated cooperative research, offer training programs and/or develop information products and to create, through cooperative agreements, cooperative study units to conduct multidisciplinary research to provide a solid science basis for the management of the National Park System or the larger region of which parks are a part as necessary to form the basis of sound park management. To establish cooperative study units to conduct multi-disciplinary research and develop integrated information products on the resources of the National Park System, or the larger region of which parks are a part. The establishment of a comprehensive network of such college and university based cooperative study units as will provide full geographic and topical coverage for research on the resources contained in units of the National Park System and their larger regions. (16 USC 5933). To more effectively achieve the mission of the National Park Service; to enhance management and protection of national park resources by providing clear authority and direction for the conduct of scientific study in the National Park System and to use the information gathered for management purposes; to ensure appropriate documentation of resource conditions in the National Park System; to encourage others to use the National Park System for study to the benefit of park management as well as broader scientific value; to encourage the publication and dissemination of information derived from studies in the National Park System. The objectives of the units' (cooperative ecosystem study units) are to: Provide resource managers with high-quality scientific research, technical assistance, and education; provide resource managers with solid natural resource information; deliver research and technical assistance that is timely, relevant to resource managers, and needed to develop and implement sound adaptive management approaches; ensure the independence and objectivity of research; create and maintain effective partnerships among federal agencies and universities to share resources and expertise; take full advantage of university resources while benefiting faculty and students; provide research, technical assistance, and educational functions within the context of cultural, social, biological, and physical sciences; enhance the ability of Federal natural and cultural resource managers to generate, acquire, synthesize, act upon, and articulate to the public sound research and scientific information; encourage professional development of federal scientists and enhance their ability to manage federal science resources efficiently.

Performance Measures	<u>2019</u>	2020	<u>2021</u>					
Surveys for springsnails in NM	FINAL	CLOSED	CLOSED					
	REPORT							
Number of survey areas completed50234 & 50289 are the same grant (combined in AFIS)								

Agency: Game and Fish Department

				2019	2020	2021
Grant/Project and Description	CFDA	Grantor	AFIS ID	Received	Est. Rev.	Est. Rev. Footnote(s)
U.S. Geological Survey_ Research and Data Collection	15.808	Department of the Interior	C050290	60.4	0.5	0.0 2, 6

To support research complementary to USGS program efforts in classification of the public lands and examination of the geological structure, water, mineral, and biological resources, and products of the national domain. This entry covers a variety of USGS assistance awards not covered by any other CFDA program entries. Awards are typically supported by funding from internal projects and programs, and funds are not separately budgeted or reserved for external projects or proposals under this entry.

Performance Measures	<u>2019</u>	<u>2020</u>	<u>2021</u>
Long term monitoring of fish in the Colorado River, Grand Canyon	3	1	CLOSED
Sample Colorado River between Lee's Ferry and Lake Mead via electrofishing and oth downstream trips.	er gear. Number	r of	

**Agency:** Game and Fish Department

				2019	2020	2021
Grant/Project and Description	CFDA	Grantor	AFIS ID	Received	Est. Rev.	Est. Rev. Footnote(s)
Fish and Wildlife Coordination Act	15.517	Department of the Interior	C050295	413.6	1,091.6	0.0 2,6

To provide financial assistance, through grants or cooperative agreements, to public or private organizations for the improvement of fish and wildlife habitats associated with water systems or water supplies affected by Bureau of Reclamation projects.

#### FOR RECOVERY ACT:

- (1)To preserve and create jobs and promote economic recovery.
- (2)To assist those most impacted by the recession.
- (3)To provide investments needed to increase economic efficiency by spurring technological advances in science and health.
- (4)To invest in transportation, environmental protection, and other infrastructure that will provide long-term economic benefits.
- (5)To stabilize State and local government budgets, in order to minimize and avoid reductions in essential services and counterproductive state and local tax increases.

Performance Measures	<u>2019</u>	<u>2020</u>	<u>2021</u>
Populations Monitored	45	46	44
Number of populations monitored to assess if populations have established after stocking	Ţ <b>.</b>		

Agency: Game and Fish Department

				2019	2020	2021
Grant/Project and Description	CFDA	Grantor	AFIS ID	Received	Est. Rev.	Est. Rev. Footnote(s)
Fish and Wildlife Coordination Act	15.517	Department of the Interior	C050302	69.7	17.2	0.0 2,6

To provide financial assistance, through grants or cooperative agreements, to public or private organizations for the improvement of fish and wildlife habitats associated with water systems or water supplies affected by Bureau of Reclamation projects.

#### FOR RECOVERY ACT:

- (1)To preserve and create jobs and promote economic recovery.
- (2)To assist those most impacted by the recession.
- (3)To provide investments needed to increase economic efficiency by spurring technological advances in science and health.
- (4)To invest in transportation, environmental protection, and other infrastructure that will provide long-term economic benefits.
- (5)To stabilize State and local government budgets, in order to minimize and avoid reductions in essential services and counterproductive state and local tax increases.

Performance Measures	<u>2019</u>	<u>2020</u>	<u>2021</u>
Post Development Bat Acoustic Monitoring	6	0	CLOSED
Number of sampling sites			

Agency: Game and Fish Department

				2019	2020	2021	
Grant/Project and Description	CFDA	Grantor	AFIS ID	Received	Est. Rev.	Est. Rev. Foo	otnote(s)
Visitor Facility Enhancements - Refuges and Wildlife	15.654	Department of the Interior	C050308	33.7	44.7	0.0 2,6	5

To provide technical and financial assistance to identify, protect, conserve, manage, enhance, or restore the ecological condition of the National Wildlife Refuge System (NWRS) trust resources through work on and off NWRS lands.

<u>2019</u>	<u>2020</u>	<u>2021</u>
29.5	30	30

Agency: Game and Fish Department

				2019	2020	2021
Grant/Project and Description	CFDA	Grantor	AFIS ID	Received	Est. Rev.	Est. Rev. Footnote(s)
Fish and Wildlife Coordination Act	15.517	Department of the Interior	C050317	20.6	17.2	0.0 2,6

To provide financial assistance, through grants or cooperative agreements, to public or private organizations for the improvement of fish and wildlife habitats associated with water systems or water supplies affected by Bureau of Reclamation projects.

#### FOR RECOVERY ACT:

- (1)To preserve and create jobs and promote economic recovery.
- (2)To assist those most impacted by the recession.
- (3)To provide investments needed to increase economic efficiency by spurring technological advances in science and health.
- (4)To invest in transportation, environmental protection, and other infrastructure that will provide long-term economic benefits.
- (5)To stabilize State and local government budgets, in order to minimize and avoid reductions in essential services and counterproductive state and local tax increases.

Performance Measures	<u>2019</u>	<u>2020</u>	<u>2021</u>
Monthly monitoring of perimeter fencing and associated trail maintenance	1	2	0
Monthly monitoring of perimeter fencing and associated trail maintenance to provide throughout the property.	management acc	cess	

Agency: Game and Fish Department

Grant/Project and Description	CFDA	Grantor	AFIS 1	ID Rece	19 eived	2020 Est. Rev.	2021 Est. Rev.	Footnote(s)
National Fish and Wildlife Foundation	15.663	Department of the Interior	C0503	323	38.4	32.1	0.0	2, 6
Created by Congress in 1984, NFWF directs public conservation do matches those investments with private funds. NFWF's method is sindividuals, foundations, government agencies, non-profits, and corporallenges throughout the nation where a focused investment is likely	imple and effortions to ic	ective: to work with a full lentify and fund targeted	ıll complemer d conservation	nt of				
Performance Measures		<u>2019</u>	2020	2021				
Number of larval Spikedace produced		9250	14757	CLOSED				
Forestry Research	10.652	Department of	C0503	324	154.5	155.1	0.0	2, 6
		Agriculture						

To extend fundamental research activities of the Forest Service by awarding grants and cooperative agreements to nonprofit organizations, institutions of higher education, and organizations engaged in renewable resources research.

Performance Measures	<u>2019</u>	2020	<u>2021</u>
Conduct botanical surveys on S. Kaibab NF		14K Acres	10K Acres
Number of acres surveys for sensitive species on S. Kaibab National Forest			

Agency: Game and Fish Department

				2019	2020	2021
Grant/Project and Description	CFDA	Grantor	AFIS ID	Received	Est. Rev.	Est. Rev. Footnote(s)
Fish and Wildlife Coordination Act	15.517	Department of the Interior	C050327	58.1	236.4	0.0 2,6

To provide financial assistance, through grants or cooperative agreements, to public or private organizations for the improvement of fish and wildlife habitats associated with water systems or water supplies affected by Bureau of Reclamation projects.

#### FOR RECOVERY ACT:

- (1)To preserve and create jobs and promote economic recovery.
- (2)To assist those most impacted by the recession.
- (3)To provide investments needed to increase economic efficiency by spurring technological advances in science and health.
- (4)To invest in transportation, environmental protection, and other infrastructure that will provide long-term economic benefits.
- (5)To stabilize State and local government budgets, in order to minimize and avoid reductions in essential services and counterproductive state and local tax increases.

Performance Measures	<u>2019</u>	<u>2020</u>	2021
Razorback and Bonytail Predator Recognition Phase II	1	2	1
Number of Predator Recognition experiments completed			

**Agency:** Game and Fish Department

	CEDA		A EIG ID	2019	2020	2021	E ( ( ( )
Grant/Project and Description	CFDA	Grantor	AFIS ID	Received	Est. Rev.	Est. Rev.	Footnote(s)
Cooperative Endangered Species Conservation Fund	15.615	Department of the Interior	C050329	15.9	0.0	0.0	2, 6, 8
To provide Federal financial assistance to any State or Territory territorial agency, to assist in the development of programs for the							
Performance Measures		<u>2019</u>	2020	<u>2021</u>			
Number of Aerial Surveys Completed		1	1	2			
number of aerial surveys completed.							
Basic, Applied, and Advanced Research in Science and Engineering	12.630	Department of Defense	e C050330	33.5	6.3	0.0	2, 6

To: (1) Support basic, applied, or advanced research (technology development) in mathematical, physical, engineering, environmental, and life sciences, and other fields with good, long-term potential for contributing to technology for Department of Defense missions; (2) facilitate transition of research results to practical application for defense needs; (3) improve linkages between defense research and the civilian technology and industrial bases, to promote commercial application of the results of defense research and commercial availability of technology for defense needs; (4) foster education of future scientists and engineers in disciplines critical to defense; and (5) strengthen the infrastructure for research and related science and engineering education in those disciplines.

Performance Measures	<u>2019</u>	<u>2020</u>	<u>2021</u>
Tularosa Spring Snail surveys at known sites	24	56	CLOSED
Surveys at known sites			

Agency: Game and Fish Department

				20	019	2020	2021	
Grant/Project and Description	CFDA	Grantor	AFIS	ID Rec	eived	Est. Rev.	Est. Rev.	Footnote(s)
National Fish and Wildlife Foundation	10.683	Department of Agriculture	C050	332	90.1	9.8	0.0	2, 6
Created by Congress in 1984, National Fish and Wildlife Foundamost pressing environmental needs and matches those investment and effective to work with a full complement of individuals, four to identify and fund the Nation's most intractable conservation of	nts with private fundations, governm	nds. The Foundation's r	method is si	mple				
Performance Measures		<u>2019</u>	2020	<u>2021</u>				
Number of Apache Trout Fish Barriers Modified		0	1	CLOSED				
Barriers Modified								
Legacy Resource Management Program	12.632	Department of Defens	se C050	333	77.5	4.8	0.0	2, 6

The purpose of the DoD Legacy Program is to provide funding to help manage and sustain DoD land in the United States. Legacy is tasked with funding high priority national and regional natural and cultural resources projects that support military readiness; enhance conservation objectives; and help DOD fulfill the guiding principles of stewardship, leadership, and partnership. Legacy funds projects that go beyond federal regulatory and statutory compliance requirements to protect and manage approximately 28 million acres of DoD land.

Performance Measures	<u>2019</u>	<u>2020</u>	<u>2021</u>
Pronghorn areas monitored	1	1	CLOSED

**Agency:** Game and Fish Department

				2019	2020	2021
Grant/Project and Description	CFDA	Grantor	AFIS ID	Received	Est. Rev.	Est. Rev. Footnote(s)
Fish, Wildlife and Plant Conservation Resource Management	15.231	Department of the	C050337	10.0	12.7	0.0 2, 6

To manage fish, wildlife and plant conservation resources on the public lands administered by the Bureau of Land Management. This will help restore and protect lands containing noteworthy resource values for regionally significant species of management concern or wetland and riparian areas; restore and protect crucial habitat through vegetation treatments, installation of wildlife friendly fences, and creating fish passages or barriers to protect aquatic species. Restoration of wildlife habitat to restore and protect sage grouse, desert tortoise, and other upland habitats for special species as well as riparian habitat for endangered or special status fish and aquatic species. For Recovery Act funded projects, in addition to the program objectives above, section 3 of the Act states the following objectives: to preserve and create jobs and promote economic recovery; to assist those most impacted by the recession; to provide investments needed to increase economic efficiency by spurring technological advances in science and health; to invest in transportation, environmental protection, and other infrastructure that will provide long-term economic benefits; and to stabilize State and local governments budgets, in order to minimize and avoid reductions in essential services and counterproductive state and local tax increases.

	019	<u>2020</u>	<u>2021</u>
Fringe-tailed Horned Lizard Monitoring	2	1	CLOSED
Number of plots monitored			

Partners for Fish and Wildlife 15.631 Department of the C050345 72.8 24.1 0.0 <sup>2,6</sup> Interior

Provide technical and financial assistance to private landowners and Native American Tribes interested in voluntarily restoring or otherwise improving native habitats for fish and wildlife on their lands.

Performance Measures	<u>2019</u>	<u>2020</u>	<u>2021</u>
Partner	1	2	1
Partners recreated			

Agency: Game and Fish Department

Grant/Project and Description	CFDA	Grantor	AFIS	ID Receiv			Footnote(s)
Fish and Wildlife Management Assistance	15.608	Department of the Interior	C0503	346 2	3.5 90	0.7	) 2,6
To provide technical and financial assistance to other federal agence non-governmental organizations, citizen groups, and land owners or resources, including minimizing the establishment, spread, and important management of marine mammals by Alaskan natives for subsistences.	n the conserva act of aquatic	ation and management of	f fish and wil				
Performance Measures Number of Educational Contacts, including inspections and decor	ntaminations o	2019 f n/a	2020 1790	2021 CLOSED			
watercraft for AIS							

#### **Highway Planning and Construction**

20.205 Department of Transportation

epartment of C050357

13.1

41.8

 $0.0^{-2,6}$ 

Federal-aid Highway Program: To assist State transportation agencies in the planning and development of an integrated, interconnected transportation system important to interstate commerce and travel by constructing and rehabilitating the National Highway System (NHS), including the Eisenhower Interstate System; for transportation improvements to many other public roads; to provide aid for the repair of Federal-aid highways following disasters; to foster safe highway design; to replace or rehabilitate deficient or obsolete bridges; and to provide for other special purposes. This program also provides for the improvement of roads in Puerto Rico, Guam, the U.S. Virgin Islands, American Samoa, and the Commonwealth of the Northern Mariana Islands. The Federal Lands Transportation Program (FLTP) provides assistance to the Federal Land Management Agencies (FLMAs) for Federally-owned roads and trails. It provides transportation engineering services and funding for planning, design, construction, and rehabilitation of the highways and bridges providing access to and on federally owned lands. The Federal Lands Highway organization also provides training, technology, deployment, engineering services, and products to other customers.

Performance Measures	<u>2019</u>	2020	<u>2021</u>
Monitor installed tags quarterly	1	4	Closed

Agency: Game and Fish Department

Grant/Project and Description	CFDA	Grantor	AFIS	ID Rece		2020 Est. Rev.	2021 Est. Rev.	Footnote(s)
Partners for Fish and Wildlife	15.631	Department of the Interior	C0503	368	5.0	0.0	0.0	2, 6, 8
Provide technical and financial assistance to private landowners and restoring or otherwise improving native habitats for fish and wildlift			voluntarily					
Performance Measures		<u>2019</u>	2020	<u>2021</u>				
Grassland bird surveys			18	CLOSED				
Days of bird monitoring								
Legacy Resource Management Program	12.632	Department of Defense	e C0503	369	120.4	42.1	0.0	2, 6

The purpose of the DoD Legacy Program is to provide funding to help manage and sustain DoD land in the United States. Legacy is tasked with funding high priority national and regional natural and cultural resources projects that support military readiness; enhance conservation objectives; and help DOD fulfill the guiding principles of stewardship, leadership, and partnership. Legacy funds projects that go beyond federal regulatory and statutory compliance requirements to protect and manage approximately 28 million acres of DoD land.

Performance Measures	<u>2019</u>	<u>2020</u>	<u>2021</u>
Bat monitoring		19	0
Number of bat acoustic stations installed			

Agency: Game and Fish Department

				2019	2020	2021
Grant/Project and Description	CFDA	Grantor	AFIS ID	Received	Est. Rev.	Est. Rev. Footnote(s)
Fish and Wildlife Management Assistance	15.608	Department of the Interior	C050374	0.2	193.5	0.0 2, 6

To provide technical and financial assistance to other federal agencies, states, local governments, native American tribes, non-governmental organizations, citizen groups, and land owners on the conservation and management of fish and wildlife resources, including minimizing the establishment, spread, and impact of aquatic invasive species. This includes comanagement of marine mammals by Alaskan natives for subsistence use.

Performance Measures	<u>2019</u>	2020	<u>2021</u>
Aquatic Invasive Species (AIS) decontaminations and seals		200	250
number of decons performed			

Agency: Game and Fish Department

				2019	2020	2021
Grant/Project and Description	CFDA	Grantor	AFIS ID	Received	Est. Rev.	Est. Rev. Footnote(s)
Fish, Wildlife and Plant Conservation Resource Management	15.231	Department of the	C050375	76.1	45.9	0.0 2, 6

To manage fish, wildlife and plant conservation resources on the public lands administered by the Bureau of Land Management. This will help restore and protect lands containing noteworthy resource values for regionally significant species of management concern or wetland and riparian areas; restore and protect crucial habitat through vegetation treatments, installation of wildlife friendly fences, and creating fish passages or barriers to protect aquatic species. Restoration of wildlife habitat to restore and protect sage grouse, desert tortoise, and other upland habitats for special species as well as riparian habitat for endangered or special status fish and aquatic species. For Recovery Act funded projects, in addition to the program objectives above, section 3 of the Act states the following objectives: to preserve and create jobs and promote economic recovery; to assist those most impacted by the recession; to provide investments needed to increase economic efficiency by spurring technological advances in science and health; to invest in transportation, environmental protection, and other infrastructure that will provide long-term economic benefits; and to stabilize State and local governments budgets, in order to minimize and avoid reductions in essential services and counterproductive state and local tax increases.

Performance Measures	<u>2019</u>	<u>2020</u>	<u>2021</u>
Abandoned Mine Bat Gating Fence Survey	0	1	CLOSED
Review Abandoned Mile Lands (AML) hazards for possible closures			

Agency: Game and Fish Department

Cuant/Dusiast and Description	CFDA	Cuantan	A EIG		019 eived	2020	2021	Essaturato(s)
Grant/Project and Description	CFDA	Grantor	AFIS	ID Rec	eiveu	Est. Rev.	Est. Rev.	Footnote(s)
Legacy Resource Management Program	12.632	Department of Defens	e C050	381	75.5	32.4	0.0	2, 6
The purpose of the DoD Legacy Program is to provide funding to h Legacy is tasked with funding high priority national and regional na readiness; enhance conservation objectives; and help DOD fulfill the partnership. Legacy funds projects that go beyond federal regulator manage approximately 28 million acres of DoD land.	ntural and cul	ltural resources projects the inciples of stewardship, le	nat support r eadership, ar	nilitary nd				
Performance Measures		<u>2019</u>	<u>2020</u>	<u>2021</u>				
Desert Tortoise surveys and monitoring			3	CLOSED				
Number of survey periods completed								
U.S. Geological Survey_ Research and Data Collection	15.808	Department of the Interior	C050	385	150.1	59.9	0.0	2, 6
To support research complementary to USGS program efforts in cla	assification o	of the public lands and exa	mination of	the				

To support research complementary to USGS program efforts in classification of the public lands and examination of the geological structure, water, mineral, and biological resources, and products of the national domain. This entry covers a variety of USGS assistance awards not covered by any other CFDA program entries. Awards are typically supported by funding from internal projects and programs, and funds are not separately budgeted or reserved for external projects or proposals under this entry.

Performance Measures	<u>2019</u>	2020	<u>2021</u>
Long term monitoring of fish in the Colorado River, Grand Canyon		2	2
Sample Colorado River between Lee's Ferry and Lake Mead via electrofishing and oth downstream trips.	er gear. Numbe	er of	

Agency: Game and Fish Department

	CED A		A EIG ID	20		2020 F. ( D	2021	
Grant/Project and Description	CFDA	CFDA Grantor AFIS ID	Rece	eived	Est. Rev.	Est. Kev.	Footnote(s)	
U.S. Geological Survey_ Research and Data Collection	15.808	Department of the Interior	C050388		60.8	38.8	0.0	2, 6
To support research complementary to USGS program efforts in cla geological structure, water, mineral, and biological resources, and prairiety of USGS assistance awards not covered by any other CFDA funding from internal projects and programs, and funds are not sepaproposals under this entry.	products of the program enti	e national domain. This ries. Awards are typicall	entry covers a y supported by					
Performance Measures		<u>2019</u>	<u>2020</u>	<u>2021</u>				
Long term monitoring of the Rainbow Trout fishery at Lees Ferry			1	3				
Monitor Lees Ferry fishery via electrofishing and angler surveys.	Conducted sa	mpling trips.						
Fish and Wildlife Management Assistance	15.608	Department of the Interior	C050389		35.1	12.3	0.0	2, 6

To provide technical and financial assistance to other federal agencies, states, local governments, native American tribes, non-governmental organizations, citizen groups, and land owners on the conservation and management of fish and wildlife resources, including minimizing the establishment, spread, and impact of aquatic invasive species. This includes comanagement of marine mammals by Alaskan natives for subsistence use.

Performance Measures	<u>2019</u>	2020	<u>2021</u>
Aquatic Invasive Species (AIS) decontaminations and seals		200	250
number of decons performed			

Agency: Game and Fish Department

Grant/Project and Description	CFDA	Grantor	AFIS II	20: Rece		2020 Est. Rev.	2021 Est. Rev.	Footnote(s)
Legacy Resource Management Program	12.632	Department of Defens	e C05039	1	5.9	23.4	0.0	2, 6
The purpose of the DoD Legacy Program is to provide funding to hel Legacy is tasked with funding high priority national and regional natureadiness; enhance conservation objectives; and help DOD fulfill the partnership. Legacy funds projects that go beyond federal regulatory manage approximately 28 million acres of DoD land.	ural and cul guiding pr	ltural resources projects thinciples of stewardship, le	nat support mileadership, and	litary				
Performance Measures		<u>2019</u>	<u>2020</u>	<u>2021</u>				
Monitor Lees Ferry fishery via electrofishing and angler surveys. Cosampling trips.	onducted		3	3				
Number of game surveys completed								
Fish and Wildlife Management Assistance	15.608	Department of the Interior	C05039	93	1.0	198.9	0.0	2, 6

To provide technical and financial assistance to other federal agencies, states, local governments, native American tribes, non-governmental organizations, citizen groups, and land owners on the conservation and management of fish and wildlife resources, including minimizing the establishment, spread, and impact of aquatic invasive species. This includes comanagement of marine mammals by Alaskan natives for subsistence use.

Performance Measures	<u>2019</u>	<u>2020</u>	<u>2021</u>
Aquatic Invasive Species (AIS) decontaminations and seals		200	250
Number of decons performed			

Agency: Game and Fish Department

Number of survey polygons completed

Grant/Project and Description	CFDA	Grantor	AFIS ID	2019 Received	2020 Est. Rev.	2021 Est. Rev.	Footnote(s)
<b>Endangered Species Conservation – Recovery Implementation Funds</b>	15.657	Department of the Interior	C050394	219.4	8.1	0.0	2, 6
To provide federal financial assistance to secure endangered or threa actions that will lead to delisting of a species; help prevent extinction purpose of the Endangered Species Act is to provide a means by whi threatened species depend may be conserved, to provide a program f appropriate steps to achieve the purposes of treaties and conventions	of a specie of the ecos for the cons	es, or aid in the recovery of ystems upon which endang ervation of these species, a	f species. The gered and				
Performance Measures		<u>2019</u>	<u>2020</u>	<u>2021</u>			
Number of Mexican Wolves in overall population			131	140			
To assist in development of reintroduction efforts for the Mexican of the Mexican wolf population, conducting end-of-year population translocation and management activities.							
Basic and Applied Scientific Research	12.300	Department of Defense	c C050396	267.8	7.6	0.0	2, 6
To support and stimulate basic and applied research and technology research organizations, which have potential for superiority in the immotivate future researchers in science and engineering disciplines.		-					
Performance Measures		<u>2019</u>	<u>2020</u>	<u>2021</u>			
Acuna cactus surveys			17	0			

**Agency:** Game and Fish Department

Grant/Project and Description	CFDA	Grantor	AFIS ID	2019 Received	2020 Est. Rev.	2021 Est. Rev.	Footnote(s)
Basic and Applied Scientific Research	12.300	Department of Defens	e C050397	120.9	37.1	0.0	2, 6
To support and stimulate basic and applied research and techno research organizations, which have potential for superiority in t motivate future researchers in science and engineering disciplin	he improvement						
Performance Measures		<u>2019</u>	<u>2020</u>	<u>2021</u>			
Public access to wildlife			21	0			
Number of monitoring stations installed							
Nonpoint Source Implementation Grants	66.460	Environmental Protection Agency	C050410	5.0	1.6	0.0	2, 6

To assist States, the District of Columbia, American Samoa, Guam, Northern Marianas, Puerto Rico, Virgin Islands (hereinafter referred to as States), and qualified Indian Tribes and intertribal consortia in implementing EPA-approved Section 319 nonpoint source management programs. Funding Priority - Fiscal Year 2013: EPA's funding priority is to award grants that promote the development and implementation of watershed-based plans, focusing on watersheds with water quality impairments caused by nonpoint sources, which result in improved water quality in impaired waters. These watershed plans are a mechanism to coordinate monitoring and planning on a watershed basis and will build a foundation for effective implementation actions using federal and other funding. Nonpoint Source implementation projects include best management practice (BMP) installation for animal wastes, sediment, pesticide and fertilizer control, a variety of other structural and non-structural practices, watershed planning, monitoring, watershed coordinators, technology demonstration, and a variety of education/outreach programs, among others.

Performance Measures	<u>2019</u>	<u>2020</u>	<u>2021</u>
Number of monitoring stations installed		6	CLOSED
Water quality samples at Alvord and Chaparral Lakes			

Agency: Game and Fish Department

				2019	2020	2021
Grant/Project and Description	CFDA	Grantor	AFIS ID	Received	Est. Rev.	Est. Rev. Footnote(s)
Fish and Wildlife Management Assistance	15.608	Department of the Interior	C050412	11.8	8.0	0.0 2,6

To provide technical and financial assistance to other federal agencies, states, local governments, native American tribes, non-governmental organizations, citizen groups, and land owners on the conservation and management of fish and wildlife resources, including minimizing the establishment, spread, and impact of aquatic invasive species. This includes comanagement of marine mammals by Alaskan natives for subsistence use.

Performance Measures	<u>2019</u>	2020	<u>2021</u>
Number of topminnow springs protected		1	1

Agency: Game and Fish Department

				2019	2020	2021
Grant/Project and Description	CFDA	Grantor	AFIS ID	Received	Est. Rev.	Est. Rev. Footnote(s)
Fish and Wildlife Coordination Act	15.517	Department of the Interior	C050414	37.0	12.6	0.0 2,6

To provide financial assistance, through grants or cooperative agreements, to public or private organizations for the improvement of fish and wildlife habitats associated with water systems or water supplies affected by Bureau of Reclamation projects.

#### FOR RECOVERY ACT:

- (1)To preserve and create jobs and promote economic recovery.
- (2)To assist those most impacted by the recession.
- (3)To provide investments needed to increase economic efficiency by spurring technological advances in science and health.
- (4)To invest in transportation, environmental protection, and other infrastructure that will provide long-term economic benefits.
- (5)To stabilize State and local government budgets, in order to minimize and avoid reductions in essential services and counterproductive state and local tax increases.

Performance Measures	<u>2019</u>	2020	<u>2021</u>
Survey Long-Term Demographic Monitoring Plots	0	2	CLOSED
Number of plots surveyed			

Agency: Game and Fish Department

				2019	2020	2021
Grant/Project and Description	CFDA	Grantor	AFIS ID	Received	Est. Rev.	Est. Rev. Footnote(s)
Legacy Resource Management Program	12.632	<b>Department of Defense</b>	C050415	31.8	24.5	$0.0^{-2, 6}$

The purpose of the DoD Legacy Program is to provide funding to help manage and sustain DoD land in the United States. Legacy is tasked with funding high priority national and regional natural and cultural resources projects that support military readiness; enhance conservation objectives; and help DOD fulfill the guiding principles of stewardship, leadership, and partnership. Legacy funds projects that go beyond federal regulatory and statutory compliance requirements to protect and manage approximately 28 million acres of DoD land.

Performance Measures	<u>2019</u>	2020	<u>2021</u>
Bald Eagles Monitoring		57	65
Days of monitoring			

Agency: Game and Fish Department

				2019	2020	2021
Grant/Project and Description	CFDA	Grantor	AFIS ID	Received	Est. Rev.	Est. Rev. Footnote(s)
Fish and Wildlife Coordination Act	15.517	Department of the Interior	C050418	16.7	63.3	0.0 2,6

To provide financial assistance, through grants or cooperative agreements, to public or private organizations for the improvement of fish and wildlife habitats associated with water systems or water supplies affected by Bureau of Reclamation projects.

#### FOR RECOVERY ACT:

- (1)To preserve and create jobs and promote economic recovery.
- (2)To assist those most impacted by the recession.
- (3)To provide investments needed to increase economic efficiency by spurring technological advances in science and health.
- (4)To invest in transportation, environmental protection, and other infrastructure that will provide long-term economic benefits.
- (5)To stabilize State and local government budgets, in order to minimize and avoid reductions in essential services and counterproductive state and local tax increases.

Performance Measures	<u>2019</u>	<u>2020</u>	<u>2021</u>
Acoustic Bat Monitoring Stations Analyzed	0	8	8
Acoustic Bat Monitoring Stations Analyzed Data			

Agency: Game and Fish Department

				2019	2020	2021
Grant/Project and Description	CFDA	Grantor	AFIS ID	Received	Est. Rev.	Est. Rev. Footnote(s)
Fish and Wildlife Coordination Act	15.517	Department of the Interior	C050420	69.6	7.0	0.0 2,6

To provide financial assistance, through grants or cooperative agreements, to public or private organizations for the improvement of fish and wildlife habitats associated with water systems or water supplies affected by Bureau of Reclamation projects.

#### FOR RECOVERY ACT:

- (1)To preserve and create jobs and promote economic recovery.
- (2)To assist those most impacted by the recession.
- (3)To provide investments needed to increase economic efficiency by spurring technological advances in science and health.
- (4)To invest in transportation, environmental protection, and other infrastructure that will provide long-term economic benefits.
- (5)To stabilize State and local government budgets, in order to minimize and avoid reductions in essential services and counterproductive state and local tax increases.

Performance Measures	<u>2019</u>	2020	<u>2021</u>
Bald eagle nestwatch monitoring	0	130	130
Days of monitoring			

Agency: Game and Fish Department

				2019	2020	2021
Grant/Project and Description	CFDA	Grantor	AFIS ID	Received	Est. Rev.	Est. Rev. Footnote(s)
State Wildlife Grants	15.634	Department of the Interior	C050423	23.2	6.9	0.0 2, 6

This program funds the development and implementation of projects for the benefit of fish and wildlife and their habitats, including species that are not hunted or fished. Priority is placed on projects that benefit species of greatest conservation concern.

Performance Measures	<u>2019</u>	2020	<u>2021</u>
Number of acres protected from disease.		250	4250
Number of acres that have been managed for disease.			

**Agency:** Game and Fish Department

				2019	2020	2021
Grant/Project and Description	<b>CFDA</b>	Grantor	AFIS ID	Received	Est. Rev.	Est. Rev. Footnote(s)
National Guard Military Operations and Maintenance (O&M) Projects	12.401	Department of Defense	C057148	18.0	0.0	0.0 2, 6, 8

Provide funding for the States through cooperative agreements to support the operations and maintenance of Army National Guard (ARNG) and Air National Guard (ANG) facilities and provide authorized service support activities to National Guard units and personnel through assistance awards listed below.a. ARNG Real Property O&M Projects (RPOMA) provide support for authorized facilities for leases, real property services, real property maintenance, and O & M minor construction projects. b. ARNG Environmental Programs Resources Management - for services provided to accomplish environmental actions such as Environmental Compliance/Corrective Projects, Environmental and Program Management, c. ARNG Security Guard Activities – for security services provided at authorized facilities. d. ARNG Electronic Security System Installation - services to maintain Joint Services Interior Intrusion Detection Systems (J-SIIDS), Commercial Intrusion Detection Systems (CIDS), Exterior Instruction Detection Systems and Closed Circuit Television (CCTV) used for security surveillance and associated on site and off site remote monitoring equipment at authorized facilities, e. ARNG Telecommunications - services provided for installation telecommunication activities. f. ARNG Aviation Training Base Operation – services provided for Air Traffic Control (ATC), Airport Agreements management and Aircraft Rescue Fire Fighting (AFF), g. ARNG Sustainable Range Program - services provided for range operations, range maintenance, leases, rentals and equipment at authorized ranges and training lands. h. ARNG Full Time Dining Facility Operations - services provided for Food Service Operations at authorized ARNG training sites, i. Office of the Chief - Administrative Services Activities - services provided for printing and duplication, mail distribution and records management services. j. ARNG Surface Petroleum – support services provided for ARNG surface vehicle and equipment fuel. k. ARNG Aviation Reimbursable Maintenance Operations - support provided for aviation reimbursable maintenance operations to include the maintenance, fabrication, and/or repair of aircraft, aircraft subassemblies, and systems.

l. ARNG Distributed Learning Program- services provided for the operation and management of linked Distance Learning centers using information technology (audio/video telecommunications) to train National Guard personnel. m. ARNG Anti-Terrorism Program Manager Activities- services provided in support of security and anti-terrorism prevention measures in State ARNG facilities. n. ANG Facilities Operations & Maintenance (FOMA) Activities - services provided at authorized facilities for leases, real property operations, real property maintenance and repair, and O & M minor construction costs. o, ANG Environmental Program Management- services provided to accomplish environmental compliance/corrective projects, environmental services, program management, hazardous waste management, environmental planning activities and natural resources actions. p. ANG Security Guard - services in rendering security guard activities at authorized facilities. q. ANG Fire Protection Activities - services provided for authorized fire protection activities. r. ANG Natural and Cultural Resources Management - for Natural and Cultural resource Management projects to comply with environmental laws,

Agency: Game and Fish Department

				2019	2020	2021
Grant/Project and Description	CFDA	Grantor	AFIS ID	Received	Est. Rev.	Est. Rev. Footnote(s)
National Guard Military Operations and Maintenance (O&M) Projects	12.401	Department of Defense	C057148	18.0	0.0	0.0 2, 6, 8

conserve and restore the environment.s. ANG Air Traffic Control Activities - service provided to perform non-approach control air traffic control and aviation weather observing/reporting. t. ANG Logistics Facilities - services provided for painting NG aircraft and related administrative support. u. ANG Services Resources Management – services provided by employees for training, lodging and food service activities (cooks, custodial support and food service accounting) at authorized locations. v. ANG Combat Readiness Training Center (CRTC) Base Operating Support- services provided for CRTC operations at authorized ANG centers.

w. State Family Program Activities- services provided to ARNG and ANG families preparing for deployment, during deployment and upon return from deployment to include orientation workshops, conferences and social service activities briefings, counseling and assistance.

Performance Measures	<u>2019</u>	<u>2020</u>	<u>2021</u>
Tortoise tracking	9	10	CLOSED
Number of Tortoises tracked			

**Agency:** Game and Fish Department

				2019	2020	2021
Grant/Project and Description	CFDA	Grantor	AFIS ID	Received	Est. Rev.	Est. Rev. Footnote(s)
National Guard Military Operations and Maintenance (O&M) Projects	12.401	Department of Defense	C057149	34.0	30.5	0.0 2, 6

Provide funding for the States through cooperative agreements to support the operations and maintenance of Army National Guard (ARNG) and Air National Guard (ANG) facilities and provide authorized service support activities to National Guard units and personnel through assistance awards listed below.a. ARNG Real Property O&M Projects (RPOMA) provide support for authorized facilities for leases, real property services, real property maintenance, and O & M minor construction projects. b. ARNG Environmental Programs Resources Management - for services provided to accomplish environmental actions such as Environmental Compliance/Corrective Projects, Environmental and Program Management, c. ARNG Security Guard Activities – for security services provided at authorized facilities. d. ARNG Electronic Security System Installation - services to maintain Joint Services Interior Intrusion Detection Systems (J-SIIDS), Commercial Intrusion Detection Systems (CIDS), Exterior Instruction Detection Systems and Closed Circuit Television (CCTV) used for security surveillance and associated on site and off site remote monitoring equipment at authorized facilities, e. ARNG Telecommunications - services provided for installation telecommunication activities. f. ARNG Aviation Training Base Operation – services provided for Air Traffic Control (ATC), Airport Agreements management and Aircraft Rescue Fire Fighting (AFF), g. ARNG Sustainable Range Program - services provided for range operations, range maintenance, leases, rentals and equipment at authorized ranges and training lands. h. ARNG Full Time Dining Facility Operations - services provided for Food Service Operations at authorized ARNG training sites, i. Office of the Chief - Administrative Services Activities - services provided for printing and duplication, mail distribution and records management services. j. ARNG Surface Petroleum – support services provided for ARNG surface vehicle and equipment fuel. k. ARNG Aviation Reimbursable Maintenance Operations - support provided for aviation reimbursable maintenance operations to include the maintenance, fabrication, and/or repair of aircraft, aircraft subassemblies, and systems.

l. ARNG Distributed Learning Program- services provided for the operation and management of linked Distance Learning centers using information technology (audio/video telecommunications) to train National Guard personnel. m. ARNG Anti-Terrorism Program Manager Activities- services provided in support of security and anti-terrorism prevention measures in State ARNG facilities. n. ANG Facilities Operations & Maintenance (FOMA) Activities - services provided at authorized facilities for leases, real property operations, real property maintenance and repair, and O & M minor construction costs. o, ANG Environmental Program Management- services provided to accomplish environmental compliance/corrective projects, environmental services, program management, hazardous waste management, environmental planning activities and natural resources actions. p. ANG Security Guard - services in rendering security guard activities at authorized facilities. q. ANG Fire Protection Activities - services provided for authorized fire protection activities. r. ANG Natural and Cultural Resources Management - for Natural and Cultural resource Management projects to comply with environmental laws,

Agency: Game and Fish Department

				2019	2020	2021
Grant/Project and Description	CFDA	Grantor	AFIS ID	Received	Est. Rev.	Est. Rev. Footnote(s)
National Guard Military Operations and Maintenance (O&M) Projects	12.401	Department of Defense	C057149	34.0	30.5	0.0 2,6

conserve and restore the environment.s. ANG Air Traffic Control Activities - service provided to perform non-approach control air traffic control and aviation weather observing/reporting. t. ANG Logistics Facilities - services provided for painting NG aircraft and related administrative support. u. ANG Services Resources Management – services provided by employees for training, lodging and food service activities (cooks, custodial support and food service accounting) at authorized locations. v. ANG Combat Readiness Training Center (CRTC) Base Operating Support- services provided for CRTC operations at authorized ANG centers.

w. State Family Program Activities- services provided to ARNG and ANG families preparing for deployment, during deployment and upon return from deployment to include orientation workshops, conferences and social service activities briefings, counseling and assistance.

Performance Measures	<u>2019</u>	2020	<u>2021</u>
FMR Tortoise Telemetry	17	20	20
Number of Tortoises tracked			

Agency: Game and Fish Department

				2019	2020	2021
Grant/Project and Description	CFDA	Grantor	AFIS ID	Received	Est. Rev.	Est. Rev. Footnote(s)
Highway Planning and Construction	20.205	Department of Transportation	C057174	11.7	116.6	0.0 2, 6

Federal-aid Highway Program: To assist State transportation agencies in the planning and development of an integrated, interconnected transportation system important to interstate commerce and travel by constructing and rehabilitating the National Highway System (NHS), including the Eisenhower Interstate System; for transportation improvements to many other public roads; to provide aid for the repair of Federal-aid highways following disasters; to foster safe highway design; to replace or rehabilitate deficient or obsolete bridges; and to provide for other special purposes. This program also provides for the improvement of roads in Puerto Rico, Guam, the U.S. Virgin Islands, American Samoa, and the Commonwealth of the Northern Mariana Islands. The Federal Lands Transportation Program (FLTP) provides assistance to the Federal Land Management Agencies (FLMAs) for Federally-owned roads and trails. It provides transportation engineering services and funding for planning, design, construction, and rehabilitation of the highways and bridges providing access to and on federally owned lands. The Federal Lands Highway organization also provides training, technology, deployment, engineering services, and products to other customers.

Performance Measures	<u>2019</u>	<u>2020</u>	<u>2021</u>
Road Structures Monitored	5500	5256	5256

**Agency:** Game and Fish Department

				2019	2020	2021
Grant/Project and Description	CFDA	Grantor	AFIS ID	Received	Est. Rev.	Est. Rev. Footnote(s)
Highway Planning and Construction	20.205	Department of Transportation	C057176	64.7	110.5	0.0 2, 6

Federal-aid Highway Program: To assist State transportation agencies in the planning and development of an integrated, interconnected transportation system important to interstate commerce and travel by constructing and rehabilitating the National Highway System (NHS), including the Eisenhower Interstate System; for transportation improvements to many other public roads; to provide aid for the repair of Federal-aid highways following disasters; to foster safe highway design; to replace or rehabilitate deficient or obsolete bridges; and to provide for other special purposes. This program also provides for the improvement of roads in Puerto Rico, Guam, the U.S. Virgin Islands, American Samoa, and the Commonwealth of the Northern Mariana Islands. The Federal Lands Transportation Program (FLTP) provides assistance to the Federal Land Management Agencies (FLMAs) for Federally-owned roads and trails. It provides transportation engineering services and funding for planning, design, construction, and rehabilitation of the highways and bridges providing access to and on federally owned lands. The Federal Lands Highway organization also provides training, technology, deployment, engineering services, and products to other customers.

State Wildlife Grants	15.634	Department of the Interior	C057188	12	2.7 0.0	0.0 2, 6, 8
Burros Collared		9	11	0		
Performance Measures		<u>2019</u>	<u>2020</u>	<u>2021</u>		

This program funds the development and implementation of projects for the benefit of fish and wildlife and their habitats, including species that are not hunted or fished. Priority is placed on projects that benefit species of greatest conservation concern.

Performance Measures	<u>2019</u>	<u>2020</u>	<u>2021</u>
Completion of final billing and report submission		1	CLOSED

Agency: Game and Fish Department

				2019	2020	2021	
Grant/Project and Description	CFDA	Grantor	AFIS ID	Received	Est. Rev.	Est. Rev.	Footnote(s)
Wildlife Restoration and Basic Hunter Education	15.611	Department of the Interior	C060243	45.2	3.5	0.0	2, 6
The Act provides grants to State, Commonwealth, and territorial fis manage, and enhance wild birds and mammals and their habitat. Pr wildlife resources; hunter education and safety; and the development	rojects also inc	clude providing public us	se and access to	2,			
Performance Measures		<u>2019</u>	<u>2020</u>	<u>2021</u>			
Deer Collared			15	0			
Wildlife Restoration and Basic Hunter Education	15.611	Department of the Interior	C060245	47.9	8.6	0.0	2, 6

The Act provides grants to State, Commonwealth, and territorial fish and wildlife agencies for projects to restore, conserve, manage, and enhance wild birds and mammals and their habitat. Projects also include providing public use and access to wildlife resources; hunter education and safety; and the development and management of shooting ranges.

Performance Measures	<u>2019</u>	<u>2020</u>	<u>2021</u>
Deer Collared		20	0

Agency: Game and Fish Department

Grant/Project and Description	CFDA	Grantor	AFIS ID	2019 Received	2020 Est. Rev.	2021 Est. Rev. Footnote(s)
Cooperative Endangered Species Conservation Fund	15.615	Department of the Interior	C060249	91.4	11.5	0.0 2,6
To provide Federal financial assistance to any State or Territory (I territorial agency, to assist in the development of programs for the						
Performance Measures		<u>2019</u>	<u>2020</u>	<u>2021</u>		
Number of Mexican Wolves in overall population			131	140		
To assist in development of reintroduction efforts for the Mexica of the Mexican wolf population, conducting end-of-year populat translocation and management activities.			g			
Endangered Species Conservation – Recovery Implementation Funds	ı 15.657	Department of the Interior	F18AP00564	3.3	21.1	0.0 2,6

To provide federal financial assistance to secure endangered or threatened species information, undertake restoration actions that will lead to delisting of a species; help prevent extinction of a species, or aid in the recovery of species. The purpose of the Endangered Species Act is to provide a means by which the ecosystems upon which endangered and threatened species depend may be conserved, to provide a program for the conservation of these species, and to take appropriate steps to achieve the purposes of treaties and conventions set forth in the law.

Performance Measures	2019	<u>2020</u>	<u>2021</u>
Myotis roost records review and prioritization		4	4
Conduct roost records review, coordinate with resource managers to obtain additional daroosts by significance and survey needs, develop proposed monitoring schedule, survey roosts.	/ I	i	

Agency: Game and Fish Department

				2019	2020	2021
Grant/Project and Description	CFDA	Grantor	AFIS ID	Received	Est. Rev.	Est. Rev. Footnote(s)
State Wildlife Grants	15.634	Department of the Interior	SWGMJR	529.3	1,269.8	1,269.8 <sup>2,6</sup>

This program funds the development and implementation of projects for the benefit of fish and wildlife and their habitats, including species that are not hunted or fished. Priority is placed on projects that benefit species of greatest conservation concern.

Performance Measures	<u>2019</u>	<u>2020</u>	<u>2021</u>
Number of state wildlife Grant restoration and conservation programs delivered.	CLOSED	4	4
"Conduct wildlife management actions for the Native Aquatics program, Reptiles and Program, Nongame Terrestrial Wildlife Program and Aquatic Research Conservation is the outcome of using the dollars supposed to be: Maintain, Con			

Agency: Game and Fish Department

Grant/Project and Description	CFDA Grantor	AFIS ID	2019 Received	2020 Est. Rev.	2021 Est. Rev. Footnote(s)
	Total (Available/Received)	_	42,419.1	43,537.2	1,269.8
	2019 Uses of Funds	2019 Uses of Funds			
	FTE		0.0		
	Personal Services		13,731.5		
	Employee-Related Expenditures		6,000.5		
	All Other Operating Expenditures		20,042.8		
	Subtotal		39,774.8		
	Land Acquisition and Capital Projects		2,644.4		
	Pass-Through Funds		0.0		
	<b>Total Uses of Funds</b>		42,419.1		

**Agency:** Office of the Governor

Grant/Project and Description	CFDA	Grantor	AFIS ID	2019 Received	2020 Est. Rev.	2021 Est. Rev.	Footnote(s)
Grants to Encourage Arrest Policies and Enforcement of Protection Orders Program	16.590	Department of Justice	ARREST	77.5	0.0	0.0	6, 8
To encourage States, Indian tribal governments, State and local colocal government to treat domestic violence, dating violence, sexulaw.							
Performance Measures		<u>2019</u>	2020	2021			
Submittal of timely and accurate reports		4					
Promoting Readiness of Minors in Supplemental Security Income	84.418	Department of Education	ASPIRE	1,737.4	230.4	0.0	6

To foster improved health, education, and post-secondary outcomes for children ages 14-16 (at the time they begin to receive services) who receive Supplemental Security Income (SSI), as well as their families, by supporting improved coordination of various services, such as those available through the Individuals with Disabilities Education Act, the Vocational Rehabilitation State Grants program, Medicaid health and home and community-based services, Job Corps, Temporary Assistance for Needy Families (TANF), and Workforce Investment Act programs. PROMISE also seeks to facilitate the increased use of such services, ensuring that families are tied into programs for which they might be eligible, but are not yet participating.

Performance Measures	<u>2019</u>	<u>2020</u>	<u>2021</u>
Submit Federal progress reports timely.	1		

**Agency:** Office of the Governor

				2019	2020	2021
Grant/Project and Description	CFDA	Grantor	AFIS ID	Received	Est. Rev.	Est. Rev. Footnote(s)
Child Care and Development Block Grant	93.575	Department of Health and Human Services	CCDF	207.9	245.0	245.0 1,6

The Child Care and Development Block Grant (CCDBG or Discretionary Funds) is a part of the Child Care and Development Fund (CCDF) program, along with the Child Care Mandatory and Matching Funds (see CFDA 93.596). The CCDBG provides grants to States, Territories, Tribes, and tribal organizations serving federally-recognized tribes (public institutions of higher education and hospitals are not eligible applicants) for child care assistance for low-income families. The goals are to: (1) allow each State maximum flexibility in developing child care programs and policies that best suit the needs of children and parents within such State; (2) promote parental choice to empower working parents to make their own decisions on the child care that best suits their family's needs; (3) encourage States to provide consumer education information to help parents make informed choices about child care; (4) assist States to provide child care to parents trying to achieve independence from public assistance; and (5) assist States in implementing the health, safety, licensing, and registration standards established in State regulations. Current priorities include: making systemic investments in quality child care to promote child development and health and safety; and creating a system that is child focused, family friendly, and fair to providers.

Performance Measures	<u>2019</u>	<u>2020</u>	<u>2021</u>
submit timely financial reports	1		
We will submit timely financial reports.			

**Agency:** Office of the Governor

Grant/Project and Description	CFDA	Grantor	AFIS ID	2019 Receive	<u>d</u> _	2020 Est. Rev.	2021 Est. Rev.	Footnote(s)
Children's Justice Grants to States	93.643	Department of Health and Human Services	CJA	378	3.2	361.1	361.1	
To encourage States to enact reforms which are designed to improve abuse and neglect cases, including cases of suspected child sexual at trauma to the child and the child's family; (2) the assessment and inv fatalities and suspected child neglect-related fatalities; (3) the investing neglect, including child sexual abuse and exploitation; and (4) the as with disabilities or serious health-related problems who are suspected.	ouse and expestigation of igation and sessment ar	ploitation, in a manner that I f cases of suspected child at prosecution of cases of child investigation of cases investigation of cases investigation.	imits additional buse-related d abuse and					
Performance Measures		<u>2019</u>	<u>2020</u> <u>2</u>	2021				

Performance Measures

1

We will complete all quarterly financial reports on a timely basis.

State Commissions

94.003 Corporation for CNCS AD 335.3 361.9 361.9 6

National and
Community Service

To develop a State plan; to assist States in the application process; and to provide oversight of funded AmeriCorps programs within each State. The funds enable States to form a 15 to 25 member, independent, bipartisan commission appointed by a governor to implement service programs in their State.

Performance Measures	<u>2019</u>	<u>2020</u>	<u>2021</u>
Number of federal financial reports submitted during the state fiscal year	2		

**Agency:** Office of the Governor

		-		2019	2020	2021
Grant/Project and Description	CFDA	Grantor	AFIS ID	Received	Est. Rev.	Est. Rev. Footnote(s)
AmeriCorps	94.006	Corporation for National and Community Service	CNCS CO	1,707.7	2,119.0	2,119.0 <sup>2,6</sup>

For more than fifteen years, the Corporation for National and Community Service—through its Senior Corps, AmeriCorps, and Learn and Serve America programs—has mobilized a new generation of engaged citizens. This year, more than 1.8 million individuals of all ages and backgrounds will serve through these programs. They will help thousands of national and community non-profit organizations, faith-based groups, schools, and local agencies meet local needs in education, the environment, health, veterans, economic opportunity, and other critical areas.

AmeriCorps grants are awarded to eligible organizations that identify an unmet need in their community that will be addressed by AmeriCorps members that the organization recruits, trains, and manages. An AmeriCorps member is an individual who is enrolled in an approved national service position and engages in community service. Members may receive a living allowance and other benefits while serving. Upon successful completion of their service, members receive an education award from the National Service Trust.

AmeriCorps grant funding is distributed to Governor-appointed State Commissions and multi-state grantees. State Commissions award subgrants to organizations in their states, and the multi-state grantees work through operating sites in more than one state. These organizations recruit AmeriCorps members to respond to local needs.

Additional funding opportunities are available to existing AmeriCorps Programs under the American Recovery and Reinvestment Act (Recovery Act) funds to utilize service and volunteerism to stimulate the economy and meet the needs of those negatively impacted by the current economic crisis. Through AmeriCorps Recovery grants, individuals currently unemployed will gain work experience and valuable skills, and nonprofit organizations and communities negatively affected by the economic crisis will gain critical human resources. Eligible activities include providing job counseling and skills training to the unemployed, constructing or rehabilitating housing, assisting nonprofits facing increased need and decreased resources, recruiting volunteers, making housing resource referrals for and providing legal services to those experiencing eviction or foreclosure, connecting children and families to health care, and allowing after-school centers that have lost funding to stay open.

**Agency:** Office of the Governor

				2019	2020	2021	
Grant/Project and Description	CFDA	Grantor	AFIS ID	Received	Est. Rev.	Est. Rev. Foot	tnote(s)
AmeriCorps	94.006	Corporation for National and Community Service	CNCS CO	1,707.7	2,119.0	2,119.0 <sup>2,6</sup>	
Performance Measures		<u>2019</u>	2020	<u>2021</u>			
Submit Federal Financial Reports Timely		2					
Submit Federal Financial Reports Timely on a semi-annual basis							

**Agency:** Office of the Governor

				2019	2020	2021
Grant/Project and Description	CFDA	Grantor	AFIS ID	Received	Est. Rev.	Est. Rev. Footnote(s)
AmeriCorps	94.006	Corporation for National and Community Service	CNCS FI	164.2	341.9	341.9 2.6

For more than fifteen years, the Corporation for National and Community Service—through its Senior Corps, AmeriCorps, and Learn and Serve America programs—has mobilized a new generation of engaged citizens. This year, more than 1.8 million individuals of all ages and backgrounds will serve through these programs. They will help thousands of national and community non-profit organizations, faith-based groups, schools, and local agencies meet local needs in education, the environment, health, veterans, economic opportunity, and other critical areas.

AmeriCorps grants are awarded to eligible organizations that identify an unmet need in their community that will be addressed by AmeriCorps members that the organization recruits, trains, and manages. An AmeriCorps member is an individual who is enrolled in an approved national service position and engages in community service. Members may receive a living allowance and other benefits while serving. Upon successful completion of their service, members receive an education award from the National Service Trust.

AmeriCorps grant funding is distributed to Governor-appointed State Commissions and multi-state grantees. State Commissions award subgrants to organizations in their states, and the multi-state grantees work through operating sites in more than one state. These organizations recruit AmeriCorps members to respond to local needs.

Additional funding opportunities are available to existing AmeriCorps Programs under the American Recovery and Reinvestment Act (Recovery Act) funds to utilize service and volunteerism to stimulate the economy and meet the needs of those negatively impacted by the current economic crisis. Through AmeriCorps Recovery grants, individuals currently unemployed will gain work experience and valuable skills, and nonprofit organizations and communities negatively affected by the economic crisis will gain critical human resources. Eligible activities include providing job counseling and skills training to the unemployed, constructing or rehabilitating housing, assisting nonprofits facing increased need and decreased resources, recruiting volunteers, making housing resource referrals for and providing legal services to those experiencing eviction or foreclosure, connecting children and families to health care, and allowing after-school centers that have lost funding to stay open.

**Agency:** Office of the Governor

Grant/Project and Description	CFDA	Grantor	AFIS ID	2019 Received	2020 Est. Rev.	2021 Est. Rev. Footnote(s)
AmeriCorps	94.006	Corporation for National and Community Service	CNCS FI	164.2	341.9	341.9 <sup>2,6</sup>
Performance Measures Submit FFRs in a timely manner.		2019 2	2020	2021		
·						

**Agency:** Office of the Governor

				2019	2020	2021
Grant/Project and Description	CFDA	Grantor	AFIS ID	Received	Est. Rev.	Est. Rev. Footnote(s)
AmeriCorps	94.006	Corporation for National and Community Service	CNCS FO	1,399.1	2,704.9	2,704.9 2,6

For more than fifteen years, the Corporation for National and Community Service—through its Senior Corps, AmeriCorps, and Learn and Serve America programs—has mobilized a new generation of engaged citizens. This year, more than 1.8 million individuals of all ages and backgrounds will serve through these programs. They will help thousands of national and community non-profit organizations, faith-based groups, schools, and local agencies meet local needs in education, the environment, health, veterans, economic opportunity, and other critical areas.

AmeriCorps grants are awarded to eligible organizations that identify an unmet need in their community that will be addressed by AmeriCorps members that the organization recruits, trains, and manages. An AmeriCorps member is an individual who is enrolled in an approved national service position and engages in community service. Members may receive a living allowance and other benefits while serving. Upon successful completion of their service, members receive an education award from the National Service Trust.

AmeriCorps grant funding is distributed to Governor-appointed State Commissions and multi-state grantees. State Commissions award subgrants to organizations in their states, and the multi-state grantees work through operating sites in more than one state. These organizations recruit AmeriCorps members to respond to local needs.

Additional funding opportunities are available to existing AmeriCorps Programs under the American Recovery and Reinvestment Act (Recovery Act) funds to utilize service and volunteerism to stimulate the economy and meet the needs of those negatively impacted by the current economic crisis. Through AmeriCorps Recovery grants, individuals currently unemployed will gain work experience and valuable skills, and nonprofit organizations and communities negatively affected by the economic crisis will gain critical human resources. Eligible activities include providing job counseling and skills training to the unemployed, constructing or rehabilitating housing, assisting nonprofits facing increased need and decreased resources, recruiting volunteers, making housing resource referrals for and providing legal services to those experiencing eviction or foreclosure, connecting children and families to health care, and allowing after-school centers that have lost funding to stay open.

**Agency:** Office of the Governor

Grant/Project and Description	CFDA	Grantor	AFIS ID	2019 Received	2020 Est. Rev.	2021 Est. Rev.	Footnote(s)
AmeriCorps	94.006	Corporation for National and Community Service	CNCS FO	1,399.1	2,704.9	2,704.9	2, 6
Performance Measures		<u>2019</u>	<u>2020</u>	2021			
Complete Semi-Annual Financial Reports in timely manner		2					
We will submit our financial reports accurately and timely to the	funding agenc	y.					
Training and Technical Assistance	94.009	Corporation for National and Community Service	CNCS SRG	1.1	67.0	0.0	2, 6
To provide training and technical assistance to national service pro Service, as well as to State Commissions or alternative entities.	ograms support	ted by the Corporation for	r National				
Performance Measures		<u>2019</u>	2020	2021			
Submittal of timely and accurate reports		2					
Training and Technical Assistance	94.009	Corporation for National and Community Service	CNCS TTA	115.7	169.1	169.1	6
To provide training and technical assistance to national service pro Service, as well as to State Commissions or alternative entities.	ograms support	ted by the Corporation for	r National				
Performance Measures		<u>2019</u>	2020	2021			
Submit Semi-Annual FFRs in a timely manner		2					

**Agency:** Office of the Governor

Grant/Project and Description	CFDA	Grantor	AFIS ID	2019 Received	2020 Est. Rev.	2021 Est. Rev. Footnote(s)
Volunteer Generation Fund	94.021	Corporation for National and Community Service	CNCS VGF	68.9	157.7	157.7 2,6

The Volunteer Generation Fund will increase the number of people who serve in meaningful roles as volunteers dedicated to addressing important needs in communities across America. More specifically, the Fund will support efforts that expand the capacity of volunteer connector organizations to recruit, manage, support and retain individuals to serve in high quality assignments, including those that are aligned with special days of service such as Martin Luther King, Jr. Day and the 9-11 Day of Service and Remembrance.

Performance Measures	<u>2019</u>	2020	<u>2021</u>
Submittal of timely and accurate reports	2	2	2

**Agency:** Office of the Governor

Grantor	AFIS ID	ъ			
01411101	Aris ID	Received	Est. Rev.	Est. Rev.	Footnote(s)
Department of Health	EPI	90.0	0.0	0.0	2, 6, 8
		Department of Health EPI	Department of Health EPI 90.0	Department of Health EPI 90.0 0.0	Department of Health EPI 90.0 0.0 0.0

Substance Abuse and Mental Health Service Administration (SAMHSA) was reauthorized by the Children's Health Action of 2000, Public law 106-310. Under this reauthorization, SAMHSA was given the authority to address priority substance abuse treatment, prevention and mental health needs of regional and national significance through assistance (grants and cooperative agreements) to States, political subdivisions of States, Indian tribes and tribal organizations, and other public or nonprofit private entities. Under these sections, CSAT, CMHS and CSAP seek to expand the availability of effective substance abuse treatment and recovery services available to Americans to improve the lives of those affected by alcohol and drug additions, and to reduce the impact of alcohol and drug abuse on individuals, families, communities and societies and to address priority mental health needs of regional and national significance and assist children in dealing with violence and traumatic events through by funding grant and cooperative agreement projects. Grants and cooperative agreements may be for (1) knowledge and development and application projects for treatment and rehabilitation and the conduct or support of evaluations of such projects; (2) training and technical assistance; (3) targeted capacity response programs (4) systems change grants including statewide family network grants and client-oriented and consumer run self-help activities and (5) programs to foster health and development of children; (6) coordination and integration of primary care services into publicly-funded community mental health centers and other community-based behavioral health settings funded under Affordable Care Act (ACA).

Performance Measures	<u>2019</u>	<u>2020</u>	<u>2021</u>
Submit accurate and timely reports	1		
We will submit our financial reports accurately and timely to the funding agency.			

**Agency:** Office of the Governor

				2019	2020	2021
Grant/Project and Description	CFDA	Grantor	AFIS ID	Received	Est. Rev.	Est. Rev. Footnote(s)
AmeriCorps	94.006	Corporation for National and Community Service	NCSFI	297.1	228.0	228.0 2,6

For more than fifteen years, the Corporation for National and Community Service—through its Senior Corps, AmeriCorps, and Learn and Serve America programs—has mobilized a new generation of engaged citizens. This year, more than 1.8 million individuals of all ages and backgrounds will serve through these programs. They will help thousands of national and community non-profit organizations, faith-based groups, schools, and local agencies meet local needs in education, the environment, health, veterans, economic opportunity, and other critical areas.

AmeriCorps grants are awarded to eligible organizations that identify an unmet need in their community that will be addressed by AmeriCorps members that the organization recruits, trains, and manages. An AmeriCorps member is an individual who is enrolled in an approved national service position and engages in community service. Members may receive a living allowance and other benefits while serving. Upon successful completion of their service, members receive an education award from the National Service Trust.

AmeriCorps grant funding is distributed to Governor-appointed State Commissions and multi-state grantees. State Commissions award subgrants to organizations in their states, and the multi-state grantees work through operating sites in more than one state. These organizations recruit AmeriCorps members to respond to local needs.

Additional funding opportunities are available to existing AmeriCorps Programs under the American Recovery and Reinvestment Act (Recovery Act) funds to utilize service and volunteerism to stimulate the economy and meet the needs of those negatively impacted by the current economic crisis. Through AmeriCorps Recovery grants, individuals currently unemployed will gain work experience and valuable skills, and nonprofit organizations and communities negatively affected by the economic crisis will gain critical human resources. Eligible activities include providing job counseling and skills training to the unemployed, constructing or rehabilitating housing, assisting nonprofits facing increased need and decreased resources, recruiting volunteers, making housing resource referrals for and providing legal services to those experiencing eviction or foreclosure, connecting children and families to health care, and allowing after-school centers that have lost funding to stay open.

**Agency:** Office of the Governor

Grant/Project and Description	CFDA	Grantor	AFIS ID	2019 Received	2020 Est. Rev.	2021 Est. Rev.	Footnote(s)
AmeriCorps	94.006	Corporation for National and Community Service	NCSFI	297.1	228.0	228.0	2, 6
Performance Measures		<u>2019</u>	<u>2020</u>	<u>2021</u>			
Submittal of timely and accurate reports		2	2				
Pregnancy Assistance Fund Program	93.500	Department of Health and Human Services	PAF	554.8	954.5	0.0	6
Competitive Grants to States to assist pregnant and parenting teens at	nd women.						
Performance Measures		<u>2019</u>	<u>2020</u>	2021			
Submittal of timely and accurate reports		4	4				
<b>Block Grants for Prevention and Treatment of Substance Abuse</b>	93.959	Department of Health and Human Services	PBGUD	3,654.1	5,906.3	5,906.3	6
To provide financial assistance to States and Territories to support prevention, treatment and rehabilitation activities directed to the dise	•		mentation of				
Performance Measures		<u>2019</u>	<u>2020</u>	<u>2021</u>			
Submit reports in a timely manner.		1					

**Agency:** Office of the Governor

				2019	2020	2021
Grant/Project and Description	CFDA	Grantor	AFIS ID	Received	Est. Rev.	Est. Rev. Footnote(s)
Substance Abuse and Mental Health Services_Projects of Regional and National Significance	93.243	Department of Health and Human Services	PFS	812.0	2,017.3	2,017.3 1,6

Substance Abuse and Mental Health Service Administration (SAMHSA) was reauthorized by the Children's Health Action of 2000, Public law 106-310. Under this reauthorization, SAMHSA was given the authority to address priority substance abuse treatment, prevention and mental health needs of regional and national significance through assistance (grants and cooperative agreements) to States, political subdivisions of States, Indian tribes and tribal organizations, and other public or nonprofit private entities. Under these sections, CSAT, CMHS and CSAP seek to expand the availability of effective substance abuse treatment and recovery services available to Americans to improve the lives of those affected by alcohol and drug additions, and to reduce the impact of alcohol and drug abuse on individuals, families, communities and societies and to address priority mental health needs of regional and national significance and assist children in dealing with violence and traumatic events through by funding grant and cooperative agreement projects. Grants and cooperative agreements may be for (1) knowledge and development and application projects for treatment and rehabilitation and the conduct or support of evaluations of such projects; (2) training and technical assistance; (3) targeted capacity response programs (4) systems change grants including statewide family network grants and client-oriented and consumer run self-help activities and (5) programs to foster health and development of children; (6) coordination and integration of primary care services into publicly-funded community mental health centers and other community-based behavioral health settings funded under Affordable Care Act (ACA).

Performance Measures	<u>2019</u>	<u>2020</u>	<u>2021</u>
Complete 1 annual report	1		
We will complete all annual financial reports in a timely fashion.			

#### Sexual Assault Services Formula Program

16.017 Department of Justice

420.2

SASP

443.4 443.4 6

To increase intervention, advocacy, accompaniment, support services, and related assistance for adult, youth, and child victims of sexual assault; family and household members of such victims; and those collaterally affected by the victimization, except for the perpetrator of such victimization.

Performance Measures	<u>2019</u>	<u>2020</u>	<u>2021</u>
Submittal of timely and accurate reports	4	4	4

**Agency:** Office of the Governor

rigency. Office of the dovernor						
				2019	2020	2021
Grant/Project and Description	CFDA	Grantor	AFIS ID	Received	Est. Rev.	Est. Rev. Footnote(s)
Violence Against Women Formula Grants	16.588	Department of Justice	STOP	2,495.4	3,156.4	3,156.4 6
To assist States, Indian tribal governments, tribal courts, State and and strengthen effective law enforcement and prosecution strategiand strengthen victim services in cases involving crimes against wimplementation of effective, victim-centered law enforcement, proagainst women and the development and enhancement of victim states.	es to combat vomen. The Prosecution, and	violent crimes against wom rogram encourages the dev court strategies to address	en, and develop elopment and violent crimes			
Performance Measures		<u>2019</u>	2020	<u>2021</u>		
Submit FFRs in a timely manner.		4				
Number of community member who received training to improve to violence against women.  STOP trainings and services were provided primarily in the Coc Santa Cruz, Yavapai and Yuma Counties by local governments of community service providers.	hise, La Paz, Nor non-governi	Maricopa, Pima, Pinal,				
Number of primary and secondary victims who received service		Demonstrate of Lordina	Tial- II	727.5	004.2	0042 6
Juvenile Justice and Delinquency Prevention_Allocation to States	16.540	Department of Justice	Title II	737.5	904.2	904.2 6
To increase the capacity of State and local governments to suppo and reduction, juvenile justice system improvement, research, eva assistance.				on		
Performance Measures		<u>2019</u>	<u>2020</u>	<u>2021</u>		
Submit FFRs in a timely manner.		4				

**Agency:** Office of the Governor

Grant/Project and Description	CFDA	Grantor	AFIS ID	2019 Received	2020 Est. Rev.	Est. Rev. Footnote(s)
Employment Service/Wagner-Peyser Funded Activities	17.207	Department of Labor	WAGNER	1,149.3	1,316.6	1,316.6 6
To assist persons to secure employment and workforce information information services without charge to job seekers, including person individuals to fill job openings.						
Performance Measures		<u>2019</u>	2020	<u>2021</u>		
Submittal of timely and accurate reports		1				
WIA Adult Program	17.258	Department of Labor	WIA	4,794.2	6,755.1	6,755.1 6

To prepare workers -- particularly disadvantaged, low-skilled, and underemployed adults -- for good jobs by providing job search assistance and training. Program performance is measured by entry into unsubsidized employment, retention in unsubsidized employment, and earnings. The program serves individuals and helps employers meet their workforce needs. The employment goals will be measured using the Unemployment Insurance Wage Records Information System and customer satisfaction goals will be measured by sampling.

Performance Measures	<u>2019</u>	<u>2020</u>	<u>2021</u>
Submittal of timely and accurate reports	1		
Submit Federal Reports Timely			

**Agency:** Office of the Governor

Grant/Project and Description	CFDA Grantor	AFIS ID	2019 Received	2020 Est. Rev.	2021 Est. Rev. Footnote(s)
	Total (Available/Received)	_	21,197.6	28,439.8	27,187.9
	2019 Uses of Funds				
	FTE		18.6	•	
	Personal Services		1,188.9		
	Employee-Related Expenditures		434.9		
	All Other Operating Expenditures		2,471.2		
	Subtotal				
	Land Acquisition and Capital Projects		0.0		
	Pass-Through Funds		17,102.0		
	<b>Total Uses of Funds</b>		<b>21,197.0</b> 16		

**Agency:** Department of Health Services

Grant/Project and Description	CFDA	Grantor	AFIS ID	2019 Received	2020 Est. Rev.	2021 Est. Rev.	Footnote(s)
<b>Epidemiology and Laboratory Capacity for Infectious Diseases</b> (ELC)	93.323	Department of Health and Human Services	HSA14026	3,179.4	3,179.4	3,179.4	6
The purpose of this program is to protect the public health and safety public health agencies to effectively detect, respond, prevent and con diseases. This is accomplished by providing financial and technical reenhance laboratory capacity; (3) improve information systems; and (4 laboratory, and information systems components of public health dep	trol known esources to 4) enhance	and emerging (or re-emerging) and emerging (or re-emerging) strengthen epidemiological epidemi	ging) infectious gic capacity; (2)				
Performance Measures		<u>2019</u>	<u>2020</u>	<u>2021</u>			
Percentage of funding utilized in the budget period (Funding Utiliza	ation Ratio)	62%	88%	88%			
The funding utilization ratio is used to measure the administrative excompares the percentage of grant expenditure and encumbrance as of percentage of budget period elapsed by the end of fiscal	•	0					
Grants to States for Loan Repayment Program	93.165	Department of Health and Human Services	HSA15023	92.0	92.0	92.0	2, 6

To increase the availability of primary health care in health professional shortage areas (HPSAs) by assisting States in operating programs for the repayment of educational loans of health professionals in return for their practice in HPSAs.

Performance Measures	<u>2019</u>	<u>2020</u>	<u>2021</u>
Percentage of funding utilized in the budget period (Funding Utilization Ratio)	104%	46%	N/A
The funding utilization ratio is used to measure the administrative efficiency of the gracompares the percentage of grant expenditure and encumbrance as of the fiscal year erpercentage of budget period elapsed by the end of fiscal			

**Agency:** Department of Health Services

				2019	2020	2021
Grant/Project and Description	CFDA	Grantor	AFIS ID	Received	Est. Rev.	Est. Rev. Footnote(s)
WIC Grants To States (WGS)	10.578	Department of Agriculture	HSA15056	50.2	50.2	50.2 2

To provide grants to WIC State agencies to plan, design and implement WIC electronic benefit transfer (EBT) systems so that Program benefits can be provided electronically. To provide grants to WIC State agencies to fund, implement, and evaluate innovative technology projects that improve WIC services. To provide grants to WIC State agencies to plan, design, implement, enhance or transfer management information (MIS) systems. Please note the following grant activities:

- 1. WIC EBT Amendments (non-competitive). Grant funds for WIC EBT amendments are provided to WIC State agencies to support on-going EBT planning or implementation projects. These projects were originally funded through a competitive process using WIC technology or American Recovery and Reinvestment Act funds. Many WIC State agencies received only partial funding in their original grant award and amendments provide the additional funds needed to ensure all activities are completed and projects are successful.
- 2. WIC EBT Implementation (non-competitive). Implementation grant funds are provided to WIC State agencies to enhance and modify current management information systems to support EBT, conduct cost evaluations, and develop retailer management plans.
- 3. WIC State Agency Model (SAM) Amendments (non-competitive). Grant funds for WIC SAM amendments are provided to support WIC State agencies that are either part of the original SAM consortia, or those that need additional funding to complete implementation of a SAM transfer system. These funds are used by WIC State agencies for implementation completion as well as system enhancements through the SAM user group process.
- 4. WIC EBT Planning Grants (non-competitive). EBT Planning grants funds are provided to WIC State agencies to assess the feasibility of EBT for their State, as well as to perform a cost analysis to verify EBT affordability. The planning process is a WIC requirement prior to EBT implementation and looks at WIC Information System capabilities, retailer capabilities, and baseline paper cost compared to EBT operational cost within the State to better prepare for the challenges of EBT implementation. WIC State agencies must analyze both on-line and off-line EBT technologies to assess the most cost-effective solution.
- 5. WIC Technical Innovation Grants (competitive). WIC Technical Innovation grant funds are provided to WIC State agencies for the development of standardized reporting, retailer certification test scripts, and development of a web-based Internet system that will allow WIC participants to access grocer's websites, select WIC approved foods and purchase them with their EBT card from the convenience of their homes.
- 6. WIC SAM Transfers Grants (non-competitive). SAM Transfer grant funds are provided to WIC State agencies that have completed their planning activities, and have an approved Alternatives Analysis document that justifies a SAM as their choice of system transfer. Funds are used for implementation activities.

**Agency:** Department of Health Services

				2019	2020	2021
Grant/Project and Description	CFDA	Grantor	AFIS ID	Received	Est. Rev.	Est. Rev. Footnote(s)
WIC Grants To States (WGS)	10.578	Department of Agriculture	HSA15056	50.2	50.2	50.2 2

- 7. WIC MIS Amendments (non-competitive). Grant funds for WIC MIS amendments are provided to support WIC State agencies that have already received grant funding for their MIS projects. This includes planning for and transferring of an existing system, or developing a new system.
- 8. WIC MIS Implementation (non-competitive). WIC MIS Implementation grant funds are provided to WIC State agencies that are implementing a new MIS, or are upgrading/enhancing their current MIS. Activities included are design and development, testing, training and data conversion.
- 9. WIC MIS Planning (non-competitive). WIC MIS Planning grant funds are provided to WIC State agencies to assess their current system, complete a feasibility study and cost analysis as well as prepare a Request for Proposal for an implementation contractor.

To provide grants to WIC State agencies that improve and/or enhance nutrition services of the WIC program. WIC awards State agencies the following grants:

- 1. WIC Breastfeeding Peer Counseling Funds (discretionary). WIC Breastfeeding Peer Counseling Funds are intended to enable State agencies to implement or maintain effective breastfeeding peer counselor programs. Combining peer counseling with the on-going breastfeeding promotion efforts in WIC agencies has the potential to significantly impact breastfeeding rates among WIC participants. The Food and Nutrition Service's long-range vision is to institutionalize peer counseling as a core service in WIC.
- 2. WIC Special Projects Grants (discretionary). WIC Special Projects Grants are awarded to state agencies for special State projects of regional or national significance to improve the services of the program. Current projects focused on FNS' Revitalizing Quality Nutrition Services (RQNS) in WIC initiatives. The goal is to improve and strengthen the effectiveness of WIC nutrition services. Full grants are awarded to States to evaluate ongoing initiatives aimed at improving these services. Full Project grants and WIC Concept Papers grants are awarded to States under the WIC Special Project Funds.

	-	•	
Performance Measures	<u>2019</u>	2020	<u>2021</u>
Percentage of funding utilized in the budget period (Funding Utilization Ratio)	82%	1%	N/A
The funding utilization ratio is used to measure the administrative efficiency of the grant compares the percentage of grant expenditure and encumbrance as of the fiscal year end percentage of budget period elapsed by the end of fiscal			

**Agency:** Department of Health Services

				2019	2020	2021
Grant/Project and Description	CFDA	Grantor	AFIS ID	Received	Est. Rev.	Est. Rev. Footnote(s)
Behavioral Risk Factor Surveillance System	93.336	Department of Health and Human Services	HSA15076	66.5	66.5	66.5

The purpose of this program is to provide assistance to State and Territorial Health Departments to maintain and expand:

- 1) Specific health surveillance on the behaviors of the general adult population that contribute to the occurrences and prevention of chronic diseases, injuries, and other public health threats through the Behavioral Risk Factor Surveillance System (BRFSS), and
- 2) Collection, analysis, and dissemination of BRFSS data to State and Territorial Health Department categorical programs for their use in assessing trends, directing program planning, evaluating program priorities, developing policy, and targeting relevant population groups.

Performance Measures	<u>2019</u>	<u>2020</u>	<u>2021</u>
Percentage of funding utilized in the budget period (Funding Utilization Ratio)	111%	72%	72%
The funding utilization ratio is used to measure the administrative efficiency of the gran compares the percentage of grant expenditure and encumbrance as of the fiscal year enceptage of budget period elapsed by the end of fiscal			

#### 

The purpose of this program is to educate adolescents and young adults on both abstinence and contraception for the prevention of pregnancy and sexually transmitted infections, including HIV/AIDS. The Affordable Care Act was established and provided funding for this program through FY 2014.

Performance Measures	<u>2019</u>	<u>2020</u>	<u>2021</u>
Percentage of funding utilized in the budget period (Funding Utilization Ratio)	N/A	0%	N/A
The funding utilization ratio is used to measure the administrative efficiency of the gran compares the percentage of grant expenditure and encumbrance as of the fiscal year end percentage of budget period elapsed by the end of fiscal			

**Agency:** Department of Health Services

				2019	2020	2021
Grant/Project and Description	CFDA	Grantor	AFIS ID	Received	Est. Rev.	Est. Rev. Footnote(s)
Maternal and Child Health Services Block Grant to the States	93.994	Department of Health and Human Services	HSA15085	0.0	0.0	0.0 2, 4, 6

To enable States to maintain and strengthen their leadership in planning, promoting, coordinating and evaluating health care for pregnant women, mothers, infants, and children, children with special health care needs (CSHCN) and families in providing health services for maternal and child health populations who do not have access to adequate health care.

Performance Measures	<u>2019</u>	<u>2020</u>	<u>2021</u>
Percentage of funding utilized in the budget period (Funding Utilization Ratio)	N/A	0%	N/A
The funding utilization ratio is used to measure the administrative efficiency of the gracompares the percentage of grant expenditure and encumbrance as of the fiscal year enpercentage of budget period elapsed by the end of fiscal			

**Agency:** Department of Health Services

				2019	2020	2021
Grant/Project and Description	CFDA	Grantor	AFIS ID	Received	Est. Rev.	Est. Rev. Footnote(s)
WIC Grants To States (WGS)	10.578	Department of Agriculture	HSA15086	16.8	16.8	16.8 2,6

To provide grants to WIC State agencies to plan, design and implement WIC electronic benefit transfer (EBT) systems so that Program benefits can be provided electronically. To provide grants to WIC State agencies to fund, implement, and evaluate innovative technology projects that improve WIC services. To provide grants to WIC State agencies to plan, design, implement, enhance or transfer management information (MIS) systems. Please note the following grant activities:

- 1. WIC EBT Amendments (non-competitive). Grant funds for WIC EBT amendments are provided to WIC State agencies to support on-going EBT planning or implementation projects. These projects were originally funded through a competitive process using WIC technology or American Recovery and Reinvestment Act funds. Many WIC State agencies received only partial funding in their original grant award and amendments provide the additional funds needed to ensure all activities are completed and projects are successful.
- 2. WIC EBT Implementation (non-competitive). Implementation grant funds are provided to WIC State agencies to enhance and modify current management information systems to support EBT, conduct cost evaluations, and develop retailer management plans.
- 3. WIC State Agency Model (SAM) Amendments (non-competitive). Grant funds for WIC SAM amendments are provided to support WIC State agencies that are either part of the original SAM consortia, or those that need additional funding to complete implementation of a SAM transfer system. These funds are used by WIC State agencies for implementation completion as well as system enhancements through the SAM user group process.
- 4. WIC EBT Planning Grants (non-competitive). EBT Planning grants funds are provided to WIC State agencies to assess the feasibility of EBT for their State, as well as to perform a cost analysis to verify EBT affordability. The planning process is a WIC requirement prior to EBT implementation and looks at WIC Information System capabilities, retailer capabilities, and baseline paper cost compared to EBT operational cost within the State to better prepare for the challenges of EBT implementation. WIC State agencies must analyze both on-line and off-line EBT technologies to assess the most cost-effective solution.
- 5. WIC Technical Innovation Grants (competitive). WIC Technical Innovation grant funds are provided to WIC State agencies for the development of standardized reporting, retailer certification test scripts, and development of a web-based Internet system that will allow WIC participants to access grocer's websites, select WIC approved foods and purchase them with their EBT card from the convenience of their homes.
- 6. WIC SAM Transfers Grants (non-competitive). SAM Transfer grant funds are provided to WIC State agencies that have completed their planning activities, and have an approved Alternatives Analysis document that justifies a SAM as their choice of system transfer. Funds are used for implementation activities.

**Agency:** Department of Health Services

				2019	2020	2021
Grant/Project and Description	CFDA	Grantor	AFIS ID	Received	Est. Rev.	Est. Rev. Footnote(s)
WIC Grants To States (WGS)	10.578	Department of Agriculture	HSA15086	16.8	16.8	16.8 2,6

- 7. WIC MIS Amendments (non-competitive). Grant funds for WIC MIS amendments are provided to support WIC State agencies that have already received grant funding for their MIS projects. This includes planning for and transferring of an existing system, or developing a new system.
- 8. WIC MIS Implementation (non-competitive). WIC MIS Implementation grant funds are provided to WIC State agencies that are implementing a new MIS, or are upgrading/enhancing their current MIS. Activities included are design and development, testing, training and data conversion.
- 9. WIC MIS Planning (non-competitive). WIC MIS Planning grant funds are provided to WIC State agencies to assess their current system, complete a feasibility study and cost analysis as well as prepare a Request for Proposal for an implementation contractor.

To provide grants to WIC State agencies that improve and/or enhance nutrition services of the WIC program. WIC awards State agencies the following grants:

- 1. WIC Breastfeeding Peer Counseling Funds (discretionary). WIC Breastfeeding Peer Counseling Funds are intended to enable State agencies to implement or maintain effective breastfeeding peer counselor programs. Combining peer counseling with the on-going breastfeeding promotion efforts in WIC agencies has the potential to significantly impact breastfeeding rates among WIC participants. The Food and Nutrition Service's long-range vision is to institutionalize peer counseling as a core service in WIC.
- 2. WIC Special Projects Grants (discretionary). WIC Special Projects Grants are awarded to state agencies for special State projects of regional or national significance to improve the services of the program. Current projects focused on FNS' Revitalizing Quality Nutrition Services (RQNS) in WIC initiatives. The goal is to improve and strengthen the effectiveness of WIC nutrition services. Full grants are awarded to States to evaluate ongoing initiatives aimed at improving these services. Full Project grants and WIC Concept Papers grants are awarded to States under the WIC Special Project Funds.

	_	=	
Performance Measures	<u>2019</u>	2020	<u>2021</u>
Percentage of funding utilized in the budget period (Funding Utilization Ratio)	85%	4%	N/A
The funding utilization ratio is used to measure the administrative efficiency of the gran compares the percentage of grant expenditure and encumbrance as of the fiscal year end percentage of budget period elapsed by the end of fiscal			

**Agency:** Department of Health Services

				2019	2020	2021
Grant/Project and Description	CFDA	Grantor	AFIS ID	Received	Est. Rev.	Est. Rev. Footnote(s)
Children's Health Insurance Program	93.767	Department of Health	HSA15088	113.6	113.6	113.6 6

To provide funds to States to enable them to maintain and expand child health assistance to uninsured, low-income children, and at a state option, low-income pregnant women and legal immigrants, primarily by three methods: (1) obtain health insurance coverage that meets the requirements in Section 2103 relating to the amount, duration, and scope of benefits; (2) expand eligibility for children under the State's Medicaid program; or (3) a combination of the two.

This solicitation seeks applications for Connecting Kids to Coverage Outreach and Enrollment Grants Focused on Increasing Enrollmnet of American Indian/Alaska Native Children (AI/AN grants, provided under the Section 2113 of the Social Security Act, as amended by section 10203(d)(2)(E)(i) of the Patient Protection and Affordable Care Act (ACA) (Pu. L 111-148). A total of \$4 million is available for grants to eligible entities, including the Indian Health Service (IHS), Tribes and Tribal organizations operating health programs under the Indian Self-Determination and Education Assistance Act (ISDEAA) (P.L. 93-638, as amended), and Urban Indian organizations operating health programs under title V of the Indian Health Care Improvement Act (IHCIA) (P.L. 94-437, as amended.) Coalitions headed by eligible entities may also receive grants. These grants will support outreach strategies aimed at increasing enrollment of eligible AI/AN children in Medicaid and the Children's Health Insurance Program (CHIP), emphasizing activities tailored to communities where AI/AN children and families reside and enlisting community leaders and programs that serve eligible children and families. They also will fund activities designed to help families understand new application procedures and health coverage opportunities, including Medicaid, CHIP and insurance affordability programs under the ACA. Refer to the funding opportunity announcement (Agency Funding Opportunity Number: CMS-XXX-XXX-XXXX, Competition ID Number: CMS-XXX-XXX-XXXXX) for additional information.

Performance Measures	<u>2019</u>	<u>2020</u>	<u>2021</u>
Percentage of funding utilized in the budget period (Funding Utilization Ratio)	N/A	69%	69%
The funding utilization ratio is used to measure the administrative efficiency of the gracompares the percentage of grant expenditure and encumbrance as of the fiscal year enpercentage of budget period elapsed by the end of fiscal			

**Agency:** Department of Health Services

				2019	2020	2021	
Grant/Project and Description	CFDA	Grantor	AFIS ID	Received	Est. Rev.	Est. Rev. I	Footnote(s)
Children's Health Insurance Program	93.767	Department of Health and Human Services	HSA15095	2,039.1	2,039.1	2,039.1	2, 6

To provide funds to States to enable them to maintain and expand child health assistance to uninsured, low-income children, and at a state option, low-income pregnant women and legal immigrants, primarily by three methods: (1) obtain health insurance coverage that meets the requirements in Section 2103 relating to the amount, duration, and scope of benefits; (2) expand eligibility for children under the State's Medicaid program; or (3) a combination of the two.

This solicitation seeks applications for Connecting Kids to Coverage Outreach and Enrollment Grants Focused on Increasing Enrollmnet of American Indian/Alaska Native Children (AI/AN grants, provided under the Section 2113 of the Social Security Act, as amended by section 10203(d)(2)(E)(i) of the Patient Protection and Affordable Care Act (ACA) (Pu. L 111-148). A total of \$4 million is available for grants to eligible entities, including the Indian Health Service (IHS), Tribes and Tribal organizations operating health programs under the Indian Self-Determination and Education Assistance Act (ISDEAA) (P.L. 93-638, as amended), and Urban Indian organizations operating health programs under title V of the Indian Health Care Improvement Act (IHCIA) (P.L. 94-437, as amended.) Coalitions headed by eligible entities may also receive grants. These grants will support outreach strategies aimed at increasing enrollment of eligible AI/AN children in Medicaid and the Children's Health Insurance Program (CHIP), emphasizing activities tailored to communities where AI/AN children and families reside and enlisting community leaders and programs that serve eligible children and families. They also will fund activities designed to help families understand new application procedures and health coverage opportunities, including Medicaid, CHIP and insurance affordability programs under the ACA. Refer to the funding opportunity announcement (Agency Funding Opportunity Number: CMS-XXX-XXX-XXX, Competition ID Number: CMS-XXX-XXX-XXXXX) for additional information.

Performance Measures	<u>2019</u>	2020	<u>2021</u>
Percentage of funding utilized in the budget period (Funding Utilization Ratio)	N/A	21%	21%
The funding utilization ratio is used to measure the administrative efficiency of the gran compares the percentage of grant expenditure and encumbrance as of the fiscal year energer percentage of budget period elapsed by the end of fiscal			

**Agency:** Department of Health Services

Grant/Project and Description	CFDA	Grantor	AFIS ID	2019 Receiv		2020 Est. Rev.	2021 Est. Rev.	Footnote(s)
State Public Health Actions to Prevent and Control Diabetes, Heart Disease, Obesity and Associated Risk Factors and Promote School Health financed in part by Prevention and Public Health Funding (PPHF)	93.757	Department of Health and Human Services	HSA15508	70	2.1	702.1	702.1	2, 6
The purpose of this program is to support statewide implementation health and prevent and control chronic diseases and their risk factors efforts aimed at diabetes and heart disease/stroke prevention efforts, their resources are redirected to local entities to accomplish their obcomponents building on existing evidence-based strategies.	s. The focus Grantees a	of this effort involves pring re required to assure that a	nary prevention percentage of	te				
Performance Measures		<u>2019</u>	<u>2020</u>	2021				
Percentage of funding utilized in the budget period (Funding Utiliz	zation Ratio)	56%	37%	N/A				
The funding utilization ratio is used to measure the administrative compares the percentage of grant expenditure and encumbrance as percentage of budget period elapsed by the end of fiscal	•	0						
Family Violence Prevention and Services/Battered Women's Shelters Grants to States and Indian Tribes	93.671	Department of Health and Human Services	HSA15520		0.2	0.2	0.2	2, 6

To assist States and Native American Tribes (including Alaska Native Villages) and Tribal Organizations [Tribes] in efforts to increase public awareness about, and primary and secondary prevention of family violence, domestic violence, and dating violence; and assist States and Tribes in efforts to provide immediate shelter and supportive services for victims of family violence, domestic violence, or dating violence, and their dependents.

Performance Measures	<u>2019</u>	2020	<u>2021</u>
Percentage of funding utilized in the budget period (Funding Utilization Ratio)	N/A	0%	N/A
The funding utilization ratio is used to measure the administrative efficiency of the gran compares the percentage of grant expenditure and encumbrance as of the fiscal year enceptropercentage of budget period elapsed by the end of fiscal			

Federal Operating Budget Detail
Page 685

**Agency:** Department of Health Services

				2019	2020	2021
Grant/Project and Description	<b>CFDA</b>	Grantor	AFIS ID	Received	Est. Rev.	Est. Rev. Footnote(s)
Injury Prevention and Control Research and State and Community Based Programs	93.136	Department of Health and Human Services	HSA15522	967.8	967.8	967.8 6

RESEARCH GRANTS: (1) To support injury control research on priority issues; (2) to integrate aspects of engineering, public health, behavioral sciences, medicine, engineering, health policy, economics and other disciplines in order to prevent and control injuries more effectively; (3) to rigorously apply and evaluate current and new interventions, methods, and strategies that focus on the prevention and control of injuries; (4) to stimulate and support Injury Control Research Centers (ICRCs) in academic institutions which will develop a comprehensive and integrated approach to injury control research and training; and (5) to bring the knowledge and expertise of ICRCs to bear on the development of effective public health programs for injury control. STATE AND COMMUNITY PROGRAM GRANTS/COOPERATIVE AGREEMENTS: (1) To develop and evaluate new methods or to evaluate existing methods and techniques used in injury surveillance by public health agencies; and (2) to develop, expand, or improve injury control programs to reduce morbidity, mortality, severity, disability, and cost from injuries.

Performance Measures	<u>2019</u>	<u>2020</u>	<u>2021</u>
Percentage of funding utilized in the budget period (Funding Utilization Ratio)	86%	83%	83%
The funding utilization ratio is used to measure the administrative efficiency of the gracompares the percentage of grant expenditure and encumbrance as of the fiscal year er percentage of budget period elapsed by the end of fiscal			

**Agency:** Department of Health Services

				2019	2020	2021
Grant/Project and Description	CFDA	Grantor	AFIS ID	Received	Est. Rev.	Est. Rev. Footnote(s)
Immunization Cooperative Agreements	93.268	Department of Health and Human Services	HSA15524	2,834.5	2,834.5	2,834.5 6

To assist states and communities in establishing and maintaining preventive health service programs to immunize individuals against vaccine-preventable diseases (including measles, rubella, poliomyelitis, diphtheria, pertussis, tetanus, hepatitis B, hepatitis A, varicella, mumps, haemophilus influenza type b, influenza, and pneumococcal pneumonia).

Performance Measures	<u>2019</u>	2020	<u>2021</u>
Percentage of funding utilized in the budget period (Funding Utilization Ratio)	85%	87%	87%
The funding utilization ratio is used to measure the administrative efficiency of the grant compares the percentage of grant expenditure and encumbrance as of the fiscal year end percentage of budget period elapsed by the end of fiscal			

#### 

To support and enhance surveillance capacity at the state and city level to prevent and eliminate childhood lead poisoning.

Performance Measures	<u>2019</u>	<u>2020</u>	<u>2021</u>
Percentage of funding utilized in the budget period (Funding Utilization Ratio)	102%	26%	N/A
The funding utilization ratio is used to measure the administrative efficiency of the gr compares the percentage of grant expenditure and encumbrance as of the fiscal year e percentage of budget period elapsed by the end of fiscal			

**Agency:** Department of Health Services

				2019	2020	2021
Grant/Project and Description	CFDA	Grantor	AFIS ID	Received	Est. Rev.	Est. Rev. Footnote(s)
State Capacity Building	93.240	Department of Health and Human Services	HSA15526	0.9	0.9	0.9 2

To fulfill the mandated objectives of the Comprehensive Environmental Response, Compensation, and Liability Act of 1980 (CERCLA) and the Superfund Amendments and Reauthorization Act (SARA) of 1986, as amended, in coordination with Agency for Toxic Substances and Disease Registry (ATSDR), by assisting public health agencies to build capacity to conduct (1) Health consultations, (2) public health assessments, (3) exposure investigations, (4) community involvement, (5) health education, and (6) public health studies.

Performance Measures	<u>2019</u>	<u>2020</u>	<u>2021</u>
Percentage of funding utilized in the budget period (Funding Utilization Ratio)	23%	0%	N/A
The funding utilization ratio is used to measure the administrative efficiency of the gracompares the percentage of grant expenditure and encumbrance as of the fiscal year enpercentage of budget period elapsed by the end of fiscal			

**Agency:** Department of Health Services

				2019	2020	2021	
Grant/Project and Description	CFDA	Grantor	AFIS ID	Received	Est. Rev.	Est. Rev. F	Footnote(s)
The Affordable Care Act: Building Epidemiology, Laboratory, and Health Information Systems Capacity in the Epidemiology and Laboratory Capacity for Infectious Disease (ELC) and Emerging Infections Program (EIP) Cooperative Agreements; PPHF	93.521	Department of Health and Human Services	HSA15558	138.0	138.0	138.0	2, 6

The Prevention and Public Health Fund (Title IV, Section 4002) was established under the Patient Protection and Affordable Care Act to provide for expanded and sustained national investment in prevention and public health programs to improve health and help restrain the rate of growth in private and public sector health care costs. The Epidemiology and Laboratory Capacity for Infectious Diseases (ELC) and Emerging Infections Program (EIP) cooperative agreements were formed in 1995 as key components of CDC's national strategy to address and reduce emerging infectious disease (EID) threats. The programs play a critical role in strengthening national infectious disease infrastructure by serving as collaborative platforms for state and local health departments, CDC programs, and academic and various other public health partners to improve the ability to detect and respond to EIDs and other public health threats. Specifically, the programs build epidemiology, laboratory, and information systems capacity, integrate epidemiology and laboratory practice, implement active surveillance, and conduct targeted research aimed at improving methods and informing national surveillance and response activities. Overall, additional funds from multiple sources including PPHF will allow ELC and EIP partner agencies to substantially address gaps in EID epidemiology and laboratory capacity (e.g. number and training level of epi and lab staff, efficient/functional information systems, etc).

Performance Measures	<u>2019</u>	2020	<u>2021</u>
Percentage of funding utilized in the budget period (Funding Utilization Ratio)	94%	8%	N/A
The funding utilization ratio is used to measure the administrative efficiency of the gracompares the percentage of grant expenditure and encumbrance as of the fiscal year enpercentage of budget period elapsed by the end of fiscal			

**Agency:** Department of Health Services

				2019	2020	2021
Grant/Project and Description	CFDA	Grantor	AFIS ID	Received	Est. Rev.	Est. Rev. Footnote(s)
Assistance Programs for Chronic Disease Prevention and Control	93.945	Department of Health and Human Services	HSA15560	0.0	0.0	0.0 2, 4, 6

To work with State health agencies and other public and private nonprofit organizations in planning, developing, integrating, coordinating, or evaluating programs to prevent and control chronic diseases; assist in monitoring the major behavioral risks associated with the 10 leading causes of premature death and disability in the United States including cardiovascular diseases; and, establish new chronic disease prevention programs like Racial and Ethnic Approaches to Community Health (REACH), State Nutrition, Physical Activity and Obesity Programs (NPAO)

DP08-819/DP13-1317: Purpose - The purpose of the program is to 1) support community use of traditional foods and sustainable ecological approaches for diabetes prevention and health promotion in American Indian and Alaska Native communities; and 2) engage communities in identifying and sharing the stories of healthy traditional ways of eating, being active, and communicating health information and support for diabetes prevention and wellness.

CDC-RFA-DP13-1305, State Public Health Actions to Prevent and Control Diabetes, Heart Disease, Obesity and Associated Risk Factors and Promote School Health, supports statewide implementation of cross-cutting approaches to promote health and prevent and control chronic diseases and their risk factors. Four chronic disease prevention programs (Diabetes; Heart Disease and Stroke Prevention; Nutrition, Physical Activity, and Obesity; and School Health) are included in this FOA. State Health Departments are funded under this FOA to address the following goals: Short/Intermediate Term Goals:

- •Improve state, community, worksite, school, and early childhood environments to promote and reinforce healthful behaviors across the lifespan related to diabetes, cardiovascular health, physical activity, healthful foods and beverages, obesity, and breastfeeding;
- •Improve effective delivery and use of quality clinical and other preventive services aimed at preventing and managing diabetes and hypertension; and
- •Increase community-clinical linkages to support prevention, self-management, and control of diabetes, hypertension, and obesity.

Long Term Goals:

- •Improved prevention and control of hypertension
- •Improved prevention and control of diabetes
- •Improved prevention and control of overweight and obesity

**Agency:** Department of Health Services

				2019	2020	2021
Grant/Project and Description	CFDA	Grantor	AFIS ID	Received	Est. Rev.	Est. Rev. Footnote(s)
Assistance Programs for Chronic Disease Prevention and	93.945	Department of Health	HSA15560	0.0	0.0	0.0 2, 4, 6
Control		and Human Services				

The FOA has two components: 1) A basic non-competitive component to support health promotion, epidemiology, and surveillance activities and targeted strategies that will result in measurable impacts to address school health, nutrition and physical activity risk factors, obesity, diabetes, and heart disease and stroke prevention in all 50 states and the District of Columbia These efforts will be supported by core public health activities such as partnership engagement, workforce development, guidance and support for programmatic efforts, strategic communication, surveillance and epidemiology, and evaluation; and 2) A competitive enhanced component to build on and extend the activities supported with basic funding to achieve even greater reach and impact. Thirty-two states were funded under the enhanced Component to implement evidence and practice-based interventions to improve physical activity and nutrition, reduce obesity, and prevent and control diabetes, heart disease, and stroke with a focus on high blood pressure. The enhanced component includes implementation of evidence-based strategies that are more extensive and wider-reaching than those implemented in the basic component. States funded for this enhanced component must implement interventions at scale in order to reach large segments of the population in the state (e.g., through school districts, early care and education (ECEs), worksites, and state and local governmental agencies) and in partnership with organizations that may or may not have worked with state departments of health in the past (e.g., large employers, public housing, the education sector, health insurers, and large

Performance Measures	<u>2019</u>	<u>2020</u>	<u>2021</u>
Percentage of funding utilized in the budget period (Funding Utilization Ratio)	N/A	0%	N/A
The funding utilization ratio is used to measure the administrative efficiency of the gracompares the percentage of grant expenditure and encumbrance as of the fiscal year en percentage of budget period elapsed by the end of fiscal			

**Agency:** Department of Health Services

				2019	2020	2021
Grant/Project and Description	CFDA	Grantor	AFIS ID	Received	Est. Rev.	Est. Rev. Footnote(s)
	02.202	D 4 6H 14	HC 4 15 CO2	0.0		0.0. 2.6
Centers for Disease Control and Prevention_Investigations and Technical Assistance	93.283	Department of Health and Human Services	HSA15602	0.0	0.0	$0.0^{-2, 6}$

To assist State and local health authorities and other health related organizations in controlling communicable diseases, chronic diseases and disorders, and other preventable health conditions. Investigations and evaluation of all methods of controlling or preventing disease and disability are carried out by providing epidemic aid, surveillance, technical assistance, consultation, and program support; and by providing leadership and coordination of joint national, State, and local efforts. STEPS- To enable communities to reduce the burden of chronic disease, including: preventing diabetes among populations with pre-diabetes; increasing the likelihood that persons with undiagnosed diabetes are diagnosed; reducing complications of diabetes; preventing overweight and obesity; reducing overweight and obesity; and reducing the complications of asthma. STEPS will achieve these outcomes by improving nutrition; increasing physical activity; preventing tobacco use and exposure, targeting adults who are diabetic or who live with persons with asthma; increasing tobacco cessation, targeting adults who are diabetic or who live with persons with asthma; increasing use of appropriate health care services; improving the quality of care; and increasing effective self-management of chronic diseases and associated risk factors. REACH - REACH U.S. supports community coalitions that design, implement, evaluate, and disseminate community-driven strategies to eliminate health disparities Racial and ethnic groups targeted include: African American/Black, American Indian/Alaska Native, Asian, Native Hawaiian/Other Pacific Islander, and Hispanic/Latino. Health priority areas include: breast and cervical cancer; cardiovascular disease; diabetes mellitus; adult/older adult immunization, hepatitis B, and/or tuberculosis; asthma; and infant mortality.

Vulnerable Populations: The purpose of this program is to reduce morbidity, premature mortality, and eliminate health disparities associated with diabetes. This will be done by funding organizations to mobilize community partners and assist them to effectively plan, develop, implement, and evaluate community-based interventions to reduce the risk factors that influence the disproportionate burden of diabetes in vulnerable populations borne by many communities in regions across the country.

Performance Measures	<u>2019</u>	<u>2020</u>	<u>2021</u>
Percentage of funding utilized in the budget period (Funding Utilization Ratio)	N/A	0%	N/A
The funding utilization ratio is used to measure the administrative efficiency of the gracompares the percentage of grant expenditure and encumbrance as of the fiscal year experience percentage of budget period elapsed by the end of fiscal			

Federal Operating Budget Detail Page 692

**Agency:** Department of Health Services

Grant/Project and Description	CFDA	Grantor	AFIS ID	2019 Received	2020 Est. Rev.	2021 Est. Rev. Footno	ote(s)		
Preventive Health Services_Sexually Transmitted Diseases Control Grants	93.977	Department of Health and Human Services	HSA15636	1,112.7	1,112.7	1,112.7 <sup>2, 6</sup>			
To reduce morbidity and mortality by preventing cases and complications of sexually transmitted diseases (STD). Project grants under Section 318c awarded to State and local health departments emphasize the development and implementation of nationally uniform prevention and control programs which focus on disease intervention activities designed to reduce the incidence of these diseases, with applied research, demonstration, and public and professional education activities supporting these basic program activities authorized under Section 318b of the Public Health Service Act.									
Performance Measures		<u>2019</u>	2020	<u>2021</u>					
Percentage of funding utilized in the budget period (Funding Utili	zation Ratio)	86%	75%	N/A					
The funding utilization ratio is used to measure the administrative compares the percentage of grant expenditure and encumbrance as	•	•							

### Cooperative Agreements to States/Territories for the Coordination and Development of Primary Care Offices

percentage of budget period elapsed by the end of fiscal

93.130 Department of Health and Human Services

HSA15667

169.1

169.1

169.1 <sup>6</sup>

To coordinate local, State, and Federal resources contributing to primary care service delivery and workforce issues in the State to meet the needs of medically-underserved populations through health centers and other community-based providers of comprehensive primary care and the retention, recruitment, and oversight of health professions for medically underserved populations.

Performance Measures	<u>2019</u>	2020	<u>2021</u>
Percentage of funding utilized in the budget period (Funding Utilization Ratio)	100%	83%	83%
The funding utilization ratio is used to measure the administrative efficiency of the grant compares the percentage of grant expenditure and encumbrance as of the fiscal year end percentage of budget period elapsed by the end of fiscal			

Federal Operating Budget Detail Page 693

**Agency:** Department of Health Services

				2019	2020	2021
Grant/Project and Description	CFDA	Grantor	AFIS ID	Received	Est. Rev.	Est. Rev. Footnote(s)
Project Grants and Cooperative Agreements for Tuberculosis Control Programs	93.116	Department of Health and Human Services	HSA15676	1,462.5	1,462.5	1,462.5

To assist State and local health agencies in carrying out tuberculosis (TB) control activities designed to prevent transmission of infection and disease. Financial assistance is provided to TB programs to ensure that the program needs for the core TB prevention and control activities are met: finding all cases of active tuberculosis and ensuring completion of therapy; finding and screening persons who have had contact with TB patients, evaluating them for TB infection and disease, and ensuring completion of appropriate treatment, and conducting TB surveillance and TB public health laboratory activities that are essential to addressing these priorities. Each of these core activities (completion of therapy, contact investigation, TB surveillance, and TB laboratory activities) is essential to effective TB prevention and control, and they are mutually reinforcing. Thus, they constitute a 'package' of core activities. These are the highest priority TB prevention and control activities and should be carried out by all State and local TB prevention and control programs.

Performance Measures	<u>2019</u>	<u>2020</u>	<u>2021</u>
Percentage of funding utilized in the budget period (Funding Utilization Ratio)	109%	46%	46%
The funding utilization ratio is used to measure the administrative efficiency of the gracompares the percentage of grant expenditure and encumbrance as of the fiscal year er percentage of budget period elapsed by the end of fiscal			

**Agency:** Department of Health Services

				2019	2020	2021
Grant/Project and Description	<b>CFDA</b>	Grantor	AFIS ID	Received	Est. Rev.	Est. Rev. Footnote(s)
State Public Health Approaches for Ensuring Quitline Capacity  – Funded in part by 2012 Prevention and Public Health Funds (PPHF-2012)	93.735	Department of Health and Human Services	HSA15703	207.1	207.1	207.1 2,6

As part of the overall effort to reduce the burden of chronic diseases and chronic disease risk factors, the Centers for Disease Control and Prevention (CDC), National Center for Chronic Disease Prevention and Health Promotion (NCCDPHP), Office on Smoking and Health (OSH) announces the opportunity to apply for funds to ensure and support state quitline capacity, in order to respond to upcoming federal initiatives such as the National Tobacco Education Campaign. http://www.cdc.gov/tobacco. This program addresses the "Healthy People 2020" focus area of tobacco use and the goal of reducing illness, disability, and death related to tobacco use and secondhand smoke exposure. Preventing tobacco use and helping tobacco users quit can improve the health and quality of life for Americans of all ages. People who stop smoking greatly reduce their risk of disease and premature death. Benefits are greater for people who stop at earlier ages, but quitting tobacco use is beneficial at any age. This FOA will be a new, 2-year cooperative agreement for all states and territories that currently have a quitline. Funds will be used for the following:

- •Address the anticipated increase in calls
- •Expand capacity and eligibility to ensure all callers receive some form of assistance
- •Increase efficiencies of quitline operations, such as demonstrating how they will connect to or incorporate an interactive voice recording system (IVR) at the state or federal level
- •Incorporate technological enhancements to provide additional forms of assistance to callers who want to quit
- •Expand paid and earned media to promote the quitline and increase quit attempts
- •Develop and/or implement private/public partnerships or other strategies to sustain quitline capacity.

Performance Measures	2019	2020	<u>2021</u>
Percentage of funding utilized in the budget period (Funding Utilization Ratio)	92%	19%	19%
The funding utilization ratio is used to measure the administrative efficiency of the gracompares the percentage of grant expenditure and encumbrance as of the fiscal year er percentage of budget period elapsed by the end of fiscal			

**Agency:** Department of Health Services

				2019	2020	2021
Grant/Project and Description	CFDA	Grantor	AFIS ID	Received	Est. Rev.	Est. Rev. Footnote(s)
Adult Viral Hepatitis Prevention and Control	93.270	Department of Health and Human Services	HSA16003	0.3	0.3	0.3 2,6

Program activities under this funding will allow for CDC to partner with multiple organizations to benefit individuals by substantially reducing viral hepatitis transmission, identifying those that are acutely and chronically infected, and linking infected individuals with treatment if appropriate. Specifically, the program activities may include but are not limited to:

- 1. Increasing the proportion of persons living with HCV and HBV who are aware of their infection and referred for prevention and clinical care services.
- 2. Expanding and improving efforts to develop and disseminate viral hepatitis training and educational materials targeting the public and private sector health care professionals to build capacity to assess, test and medically manage populations at risk for chronic HCV and HBV infection.
- 3. Supporting state and local health departments and other organizations in linking HCV infected persons to community health centers, clinics serving injection drug users, and other health organizations seeing individuals potentially infected with chronic viral hepatitis.
- 4. Additional support will be provided for program monitoring, evaluation, capacity building, and technical assistance, along with support for acute and chronic viral hepatitis surveillance.

Performance Measures	<u>2019</u>	<u>2020</u>	<u>2021</u>
Percentage of funding utilized in the budget period (Funding Utilization Ratio)	N/A	0%	N/A
The funding utilization ratio is used to measure the administrative efficiency of the gracompares the percentage of grant expenditure and encumbrance as of the fiscal year experience percentage of budget period elapsed by the end of fiscal			

**Agency:** Department of Health Services

Grant/Project and Description	CFDA	Grantor	AFIS ID	2019 Received	2020 Est. Rev.	2021 Est. Rev. Footnote(s)
Grant/1 roject and Description	CFDA	Grantor	AFISID	Received	Est. Nev.	Est. Rev. Foothote(s)
Capacity Building Assistance to Strengthen Public Health Immunization Infrastructure and Performance – financed in part by the Prevention and Public Health Fund (PPHF-2012)	93.733	Department of Health and Human Services	HSA16005	3.3	3.3	3.3 2

This program will improve the efficiency, effectiveness, and/or quality of immunization practices by strengthening the immunization information technology infrastructure, building capacity for public health department insurance billing, and expanding immunization delivery partnerships so that more children, adolescents, and adults are protected against vaccine-preventable diseases. The specific objectives may include but are not limited to:

- 1. Develop strategic plans for billing for immunization services in health department clinics;
- 2. Enhance interoperability between electronic health records (EHRs) and Immunization Information Systems (IIS) and reception of HL7 standard messages in IIS;
- 3. Develop a vaccine ordering module in an immunization information system that interfaces with CDC's VTrckS vaccine ordering and management system;
- 4. Vaccine barcode improvement to improve the system functions to capture data from 2-D barcodes on vaccine vials and syringes as well as improve data capture from the Vaccine Information Statements;
- 5. Improve vaccine management, storage and handling at provider and grantee level;
- 6. Use immunization information systems to improve adolescent vaccination coverage;
- 7. Conduct hepatitis B vaccination pilot to reduce the incidence of acute hepatitis B infection among adults through targeted hepatitis B vaccination of adults who present for medical care in high risk settings or who have behaviors that increase their risk of hepatitis B virus (HBV) infection;
- 8. Conduct school vaccination assessment evaluation to implement substantial improvements in the quality of kindergarten coverage and exemption data collected at state and local levels while building state and local area capacity;
- 9. Use immunization information systems to conduct small area analysis of vaccination coverage.

Performance Measures	<u>2019</u>	2020	<u>2021</u>
Percentage of funding utilized in the budget period (Funding Utilization Ratio)	N/A	1%	N/A
The funding utilization ratio is used to measure the administrative efficiency of the gr compares the percentage of grant expenditure and encumbrance as of the fiscal year e percentage of budget period elapsed by the end of fiscal			

**Agency:** Department of Health Services

Grant/Project and Description	CFDA	Grantor	AFIS ID	2019 Received	2020 Est. Rev.	2021 Est. Rev.	Footnote(s)
Domestic Ebola Supplement to the Epidemiology and Laboratory Capacity for Infectious Diseases (ELC).	93.815	Department of Health and Human Services	HSA16009	89.8	89.8	89.8	2, 6
This ELC Competing Supplement addresses priority domestic capac highly-infectious diseases. The Competing Supplement (1) provides infection control assessment and response, laboratory safety, and glo and (2) aligns with ELC's existing purpose which is to protect the pu	additional rebal migratio	esources to accelerate ELC on, border interventions, and	activities around I migrant health;				

enhancing the capacity of public health agencies to effectively detect, respond, prevent and control known and emerging (or re-emerging) infectious diseases. This is accomplished by providing financial and technical resources to (1) strengthen epidemiologic capacity; (2) enhance laboratory capacity; (3) improve information systems; and (4) enhance collaboration among epidemiology, laboratory, and information systems components of public health departments.

Performance Measures

2019
2020
2020

Performance Measures	<u>2019</u>	<u>2020</u>	<u>2021</u>	
Percentage of funding utilized in the budget period (Funding Utilization Ratio)	177%	10%	N/A	
The funding utilization ratio is used to measure the administrative efficiency of the grant compares the percentage of grant expenditure and encumbrance as of the fiscal year end percentage of budget period elapsed by the end of fiscal				

### Hospital Preparedness Program (HPP) Ebola Preparedness and 93.817 Department of Health HSA16011 334.9 334.9 334.9 334.9 334.9

This program covers two separate, but related projects: Part A – Health Care System Preparedness for Ebola and Part B – Development of a Regional Network for Ebola Patient Care. The purpose of this program is to (1) improve healthcare system preparedness for Ebola and (2) develop a regional hospital network for Ebola patient care.

Performance Measures	<u>2019</u>	<u>2020</u>	<u>2021</u>
Percentage of funding utilized in the budget period (Funding Utilization Ratio)	249%	18&	18%
The funding utilization ratio is used to measure the administrative efficiency of the gran compares the percentage of grant expenditure and encumbrance as of the fiscal year end percentage of budget period elapsed by the end of fiscal			

Federal Operating Budget Detail Page 698

**Agency:** Department of Health Services

				2019	2020	2021
Grant/Project and Description	CFDA	Grantor	AFIS ID	Received	Est. Rev.	Est. Rev. Footnote(s)
National State Based Tobacco Control Programs	93.305	Department of Health	HSA16015	803.7	803.7	803.7 6

This cooperative agreement program addresses tobacco use and secondhand smoke exposure in the United States and supports four National Tobacco Control Program goals to (1) Prevent initiation of tobacco use among youth and young adults; (2) Eliminate exposure to secondhand smoke; (3) Promote quitting among adults and youth; and (4) Identify and eliminate tobacco related disparities. Achievement of these goals will reduce chronic disease morbidity, mortality, and disability related to tobacco use and secondhand smoke exposure. This cooperative agreement program relates to Healthy People 2020 objectives in the topic area of Tobacco Use. In addition, this cooperative agreement program supports the Government Performance Results Modernization Act Long-term Objective 4.6: Reduce Death and Disability Due to Tobacco and the following measures: Tobacco Measure: 4.6 - Reduce death and disability due to tobacco use; 4.6.2 -Reduce per capita cigarette consumption in the U.S. per adult age 18+; 4.6.3 - Reduce the proportion of adults (age 18 and over) who are current cigarette smokers; 4.6.4 – Increase the proportion of the U.S. population covered by comprehensive state and/or local laws making workplaces, restaurants, and bars 100% smoke free (no smoking allowed, no exceptions); 4.6.5 - Reduce the proportion of adolescents (grade 9-12) who are current cigarette smokers. Furthermore, this cooperative agreement program supports national public health priorities and strategic plans including: (1) Centers for Disease Control's Winnable Battles; (2) Department of Health and Human Service's Ending the Tobacco Epidemic and Strategic Plan; (3) National Prevention Council's National Prevention Strategy; (4) Institute of Medicine's, Ending the Tobacco Problem; and (5) numerous Surgeon General Reports.

Performance Measures	<u>2019</u>	<u>2020</u>	<u>2021</u>
Percentage of funding utilized in the budget period (Funding Utilization Ratio)	109%	78%	78%
The funding utilization ratio is used to measure the administrative efficiency of the grant compares the percentage of grant expenditure and encumbrance as of the fiscal year end percentage of budget period elapsed by the end of fiscal			

**Agency:** Department of Health Services

				2019	2020	2021	
Grant/Project and Description	CFDA	Grantor	AFIS ID	Received	Est. Rev.	Est. Rev. Footnote(	s)
Grants to States to Support Oral Health Workforce Activities	93.236	Department of Health and Human Services	HSA16016	116.9	116.9	116.9 2,6	

Grants to States to Support Oral Health Workforce Activities assists states to develop and implement innovative programs to address the dental workforce needs of designated dental health professional shortage areas.

Grants for Residency Training in Dental Public Health are no longer funded, but were supported under this CFDA and are now supported under Section 748 of the Patient Protection and Affordable Care Act of 2010.

Performance Measures	<u>2019</u>	<u>2020</u>	<u>2021</u>
Percentage of funding utilized in the budget period (Funding Utilization Ratio)	149%	28%	N/A
The funding utilization ratio is used to measure the administrative efficiency of the gracompares the percentage of grant expenditure and encumbrance as of the fiscal year enpercentage of budget period elapsed by the end of fiscal			

State Partnership Grant Program to Improve Minority Health	93.296	<b>Department of Health</b>	HSA16029	104.0	104.0	104.0 6
		and Human Services				

To facilitate the improvement of minority health and eliminate health disparities (adult/child immunization, asthma, cancer, diabetes, heart disease and stroke, HIV, infant mortality, and mental health) through the development of partnerships with state and territorial offices of minority health.

Performance Measures	<u>2019</u>	<u>2020</u>	<u>2021</u>
Percentage of funding utilized in the budget period (Funding Utilization Ratio)	88%	40%	40%
The funding utilization ratio is used to measure the administrative efficiency of the grant compares the percentage of grant expenditure and encumbrance as of the fiscal year end percentage of budget period elapsed by the end of fiscal			

Federal Operating Budget Detail
Page 700

**Agency:** Department of Health Services

				2019	2020	2021
Grant/Project and Description	CFDA	Grantor	AFIS ID	Received	Est. Rev.	Est. Rev. Footnote(s)
<b>Environmental Public Health and Emergency Response</b>	93.070	Department of Health	HSA16034	173.7	173.7	173.7 6

To bring public health and epidemiologic principles together to identify, clarify, and reduce the impact of complex environmental threats, including terrorist threats and natural disasters, on populations, domestic and foreign. These programs and activities focus on safeguarding the health of people from environmental threats; providing leadership in the use of environmental health sciences-including environmental epidemiology, environmental sanitation, and laboratory sciences-to protect public health; and responding to issues and sharing solutions to environmental health problems worldwide. To accomplish the above, the CDC: (1) conducts surveillance and investigations that increase the knowledge about the relation between human health and environmental threats; (2) uses this knowledge to develop national public health programs and policies to prevent or control public health problems; (3) plans, prepares, and responds to emergencies, including terrorist threats, technologic accidents, and natural disasters; (4) provides direct service delivery to partners engaged in environmental health services such as food, safety, rodent control, water quality, and sanitation; (5) develops and applies laboratory science to prevent disease and death caused by exposure to environmental chemicals and to improve the diagnosis, treatment, and prevention of selected chronic diseases; (6) conducts Biomonitoring to assess individual human exposure to environmental chemicals by measuring them in human specimens (e.g. blood and urine); and, (7) conducts activities on emerging environmental threats such as climate change and the built environment.

Performance Measures	2019	<u>2020</u>	<u>2021</u>
Percentage of funding utilized in the budget period (Funding Utilization Ratio)	N/A	28%	N/A
The funding utilization ratio is used to measure the administrative efficiency of the gran compares the percentage of grant expenditure and encumbrance as of the fiscal year energer percentage of budget period elapsed by the end of fiscal			

**Agency:** Department of Health Services

				2019	2020	2021
Grant/Project and Description	CFDA	Grantor	AFIS ID	Received	Est. Rev.	Est. Rev. Footnote(s)
Food Safety and Security Monitoring Project	93.448	Department of Health and Human Services	HSA16038	270.2	270.2	270.2 6

To complement, develop and improve State, Indian Tribal, and local food safety and security testing programs through the provision of supplies, personnel, facility upgrades, training in current food testing methodologies and participation in proficiency testing to establish additional reliable laboratory sample analysis capacity and analysis of surveillance samples. New programs will be included to complement, develop and improve State, Indian Tribal, and local food safety and security analyses of foods and food products related to radiological terrorism or other emergency situations through the provision of supplies, personnel, facility upgrades, training in current food testing methodologies, participation in proficiency testing to establish additional reliable laboratory sample analysis capacity, participation in method enhancement activities to extend analysis capability, and analysis of surveillance samples in the event of a large-scale radiological terrorism event affecting foods or food products.

Performance Measures	<u>2019</u>	<u>2020</u>	<u>2021</u>
Percentage of funding utilized in the budget period (Funding Utilization Ratio)	86%	53%	53%
The funding utilization ratio is used to measure the administrative efficiency of the gracompares the percentage of grant expenditure and encumbrance as of the fiscal year enpercentage of budget period elapsed by the end of fiscal			

**Agency:** Department of Health Services

				2019	2020	2021
Grant/Project and Description	CFDA	Grantor	AFIS ID	Received	Est. Rev.	Est. Rev. Footnote(s)
Injury Prevention and Control Research and State and Community Based Programs	93.136	Department of Health and Human Services	HSA16039	2,304.0	2,304.0	2,304.0 6

RESEARCH GRANTS: (1) To support injury control research on priority issues; (2) to integrate aspects of engineering, public health, behavioral sciences, medicine, engineering, health policy, economics and other disciplines in order to prevent and control injuries more effectively; (3) to rigorously apply and evaluate current and new interventions, methods, and strategies that focus on the prevention and control of injuries; (4) to stimulate and support Injury Control Research Centers (ICRCs) in academic institutions which will develop a comprehensive and integrated approach to injury control research and training; and (5) to bring the knowledge and expertise of ICRCs to bear on the development of effective public health programs for injury control. STATE AND COMMUNITY PROGRAM GRANTS/COOPERATIVE AGREEMENTS: (1) To develop and evaluate new methods or to evaluate existing methods and techniques used in injury surveillance by public health agencies; and (2) to develop, expand, or improve injury control programs to reduce morbidity, mortality, severity, disability, and cost from injuries.

Performance Measures	2019	<u>2020</u>	<u>2021</u>
Percentage of funding utilized in the budget period (Funding Utilization Ratio)	63%	49%	49%
The funding utilization ratio is used to measure the administrative efficiency of the gracompares the percentage of grant expenditure and encumbrance as of the fiscal year enpercentage of budget period elapsed by the end of fiscal			

**Agency:** Department of Health Services

				2019	2020	2021
Grant/Project and Description	CFDA	Grantor	AFIS ID	Received	Est. Rev.	Est. Rev. Footnote(s)
Cooperative Agreements to Support State-Based Safe Motherhood and Infant Health Initiative Programs	93.946	Department of Health and Human Services	HSA16040	32.9	32.9	32.9 2,6

To work with official public health agencies of States to: (1) establish and maintain State-specific, population-based surveillance of selected maternal behaviors that occur during pregnancy and the child's early infancy; and (2) generate State-specific data for planning and assessing perinatal health programs. Additionally, work with official public health agencies of States and localities to develop a multidisciplinary team of individuals dedicated to building the recipient's analytic capacity to use epidemiologic and surveillance data to address the health problems that affect its women, infants, and children. Prevention research activities related to women's health related to pregnancy, in vitro fertilization, pre-term delivery, and other reproductive health complications.

Performance Measures	2019	2020	2021
Percentage of funding utilized in the budget period (Funding Utilization Ratio)	101%	57%	N/A
The funding utilization ratio is used to measure the administrative efficiency of the gracompares the percentage of grant expenditure and encumbrance as of the fiscal year enpercentage of budget period elapsed by the end of fiscal			

**Agency:** Department of Health Services

				2019	2020	2021
Grant/Project and Description	CFDA	Grantor	AFIS ID	Received	Est. Rev.	Est. Rev. Footnote(s)
	02.202	D 4 6H 14	110 4 1 60 4 1	1.60.1	1.60.1	1.60.1 6
Centers for Disease Control and Prevention_Investigations and Technical Assistance	93.283	Department of Health and Human Services	HSA16041	160.1	160.1	160.1 6

To assist State and local health authorities and other health related organizations in controlling communicable diseases, chronic diseases and disorders, and other preventable health conditions. Investigations and evaluation of all methods of controlling or preventing disease and disability are carried out by providing epidemic aid, surveillance, technical assistance, consultation, and program support; and by providing leadership and coordination of joint national, State, and local efforts. STEPS- To enable communities to reduce the burden of chronic disease, including: preventing diabetes among populations with pre-diabetes; increasing the likelihood that persons with undiagnosed diabetes are diagnosed; reducing complications of diabetes; preventing overweight and obesity; reducing overweight and obesity; and reducing the complications of asthma. STEPS will achieve these outcomes by improving nutrition; increasing physical activity; preventing tobacco use and exposure, targeting adults who are diabetic or who live with persons with asthma; increasing tobacco cessation, targeting adults who are diabetic or who live with persons with asthma; increasing use of appropriate health care services; improving the quality of care; and increasing effective self-management of chronic diseases and associated risk factors. REACH - REACH U.S. supports community coalitions that design, implement, evaluate, and disseminate community-driven strategies to eliminate health disparities Racial and ethnic groups targeted include: African American/Black, American Indian/Alaska Native, Asian, Native Hawaiian/Other Pacific Islander, and Hispanic/Latino. Health priority areas include: breast and cervical cancer; cardiovascular disease; diabetes mellitus; adult/older adult immunization, hepatitis B, and/or tuberculosis; asthma; and infant mortality.

Vulnerable Populations: The purpose of this program is to reduce morbidity, premature mortality, and eliminate health disparities associated with diabetes. This will be done by funding organizations to mobilize community partners and assist them to effectively plan, develop, implement, and evaluate community-based interventions to reduce the risk factors that influence the disproportionate burden of diabetes in vulnerable populations borne by many communities in regions across the country.

Performance Measures	<u>2019</u>	<u>2020</u>	<u>2021</u>
Percentage of funding utilized in the budget period (Funding Utilization Ratio)	128%	74%	74%
The funding utilization ratio is used to measure the administrative efficiency of the gran compares the percentage of grant expenditure and encumbrance as of the fiscal year end percentage of budget period elapsed by the end of fiscal			

**Agency:** Department of Health Services

				2019	2020	2021
Grant/Project and Description	CFDA	Grantor	AFIS ID	Received	Est. Rev.	Est. Rev. Footnote(s)
<b>Environmental Public Health and Emergency Response</b>	93.070	Department of Health	HSA16047	135.2	135.2	135.2 6

To bring public health and epidemiologic principles together to identify, clarify, and reduce the impact of complex environmental threats, including terrorist threats and natural disasters, on populations, domestic and foreign. These programs and activities focus on safeguarding the health of people from environmental threats; providing leadership in the use of environmental health sciences-including environmental epidemiology, environmental sanitation, and laboratory sciences-to protect public health; and responding to issues and sharing solutions to environmental health problems worldwide. To accomplish the above, the CDC: (1) conducts surveillance and investigations that increase the knowledge about the relation between human health and environmental threats; (2) uses this knowledge to develop national public health programs and policies to prevent or control public health problems; (3) plans, prepares, and responds to emergencies, including terrorist threats, technologic accidents, and natural disasters; (4) provides direct service delivery to partners engaged in environmental health services such as food, safety, rodent control, water quality, and sanitation; (5) develops and applies laboratory science to prevent disease and death caused by exposure to environmental chemicals and to improve the diagnosis, treatment, and prevention of selected chronic diseases; (6) conducts Biomonitoring to assess individual human exposure to environmental chemicals by measuring them in human specimens (e.g. blood and urine); and, (7) conducts activities on emerging environmental threats such as climate change and the built environment.

Performance Measures	<u>2019</u>	<u>2020</u>	<u>2021</u>
Percentage of funding utilized in the budget period (Funding Utilization Ratio)	85%	46%	46%
The funding utilization ratio is used to measure the administrative efficiency of the gran compares the percentage of grant expenditure and encumbrance as of the fiscal year enceptropercentage of budget period elapsed by the end of fiscal			

**Agency:** Department of Health Services

				2019	2020	2021
Grant/Project and Description	CFDA	Grantor	AFIS ID	Received	Est. Rev.	Est. Rev. Footnote(s)
Environmental Public Health and Emergency Response	93.070	Department of Health	HSA16048	0.0	0.0	0.0 2, 4, 6

To bring public health and epidemiologic principles together to identify, clarify, and reduce the impact of complex environmental threats, including terrorist threats and natural disasters, on populations, domestic and foreign. These programs and activities focus on safeguarding the health of people from environmental threats; providing leadership in the use of environmental health sciences-including environmental epidemiology, environmental sanitation, and laboratory sciences-to protect public health; and responding to issues and sharing solutions to environmental health problems worldwide. To accomplish the above, the CDC: (1) conducts surveillance and investigations that increase the knowledge about the relation between human health and environmental threats; (2) uses this knowledge to develop national public health programs and policies to prevent or control public health problems; (3) plans, prepares, and responds to emergencies, including terrorist threats, technologic accidents, and natural disasters; (4) provides direct service delivery to partners engaged in environmental health services such as food, safety, rodent control, water quality, and sanitation; (5) develops and applies laboratory science to prevent disease and death caused by exposure to environmental chemicals and to improve the diagnosis, treatment, and prevention of selected chronic diseases; (6) conducts Biomonitoring to assess individual human exposure to environmental chemicals by measuring them in human specimens (e.g. blood and urine); and, (7) conducts activities on emerging environmental threats such as climate change and the built environment.

Performance Measures	<u>2019</u>	<u>2020</u>	<u>2021</u>
Percentage of funding utilized in the budget period (Funding Utilization Ratio)	N/A	0%	N/A
The funding utilization ratio is used to measure the administrative efficiency of the grar compares the percentage of grant expenditure and encumbrance as of the fiscal year enceptage of budget period elapsed by the end of fiscal			

**Agency:** Department of Health Services

				2019	2020	2021
Grant/Project and Description	CFDA	Grantor	AFIS ID	Received	Est. Rev.	Est. Rev. Footnote(s)
Special Supplemental Nutrition Program for Women, Infants, and Children	10.557	Department of Agriculture	HSA16052	0.0	0.0	0.0 2, 4, 6

To provide low-income pregnant, breastfeeding and postpartum women, infants, and children to age five who have been determined to be at nutritional risk, supplemental nutritious foods, nutrition education, and referrals to health and social services at no cost. WIC also promotes breastfeeding as the feeding method of choice for infants, provides substance abuse education and promotes immunization and other aspects of healthy living.

The Food and Nutrition Service (FNS) makes funds available to participating State health agencies and Indian Tribal Organizations (ITOs) that, in turn, distribute the funds to participating local agencies. State and local agencies use WIC funds to pay the costs of specified supplemental foods provided to WIC participants, and to pay for specified nutrition services and administration (NSA) costs, including the cost of nutrition assessments, blood tests for anemia, nutrition education, breastfeeding promotion and health care referrals.

Performance Measures	<u>2019</u>	<u>2020</u>	<u>2021</u>
Percentage of funding utilized in the budget period (Funding Utilization Ratio)	N/A	0%	N/A
The funding utilization ratio is used to measure the administrative efficiency of the gracompares the percentage of grant expenditure and encumbrance as of the fiscal year er percentage of budget period elapsed by the end of fiscal			

**Agency:** Department of Health Services

				2019	2020	2021
Grant/Project and Description	CFDA	Grantor	AFIS ID	Received	Est. Rev.	Est. Rev. Footnote(s)
Special Supplemental Nutrition Program for Women, Infants, and Children	10.557	Department of Agriculture	HSA16053	0.0	0.0	0.0 2, 4, 6

To provide low-income pregnant, breastfeeding and postpartum women, infants, and children to age five who have been determined to be at nutritional risk, supplemental nutritious foods, nutrition education, and referrals to health and social services at no cost. WIC also promotes breastfeeding as the feeding method of choice for infants, provides substance abuse education and promotes immunization and other aspects of healthy living.

The Food and Nutrition Service (FNS) makes funds available to participating State health agencies and Indian Tribal Organizations (ITOs) that, in turn, distribute the funds to participating local agencies. State and local agencies use WIC funds to pay the costs of specified supplemental foods provided to WIC participants, and to pay for specified nutrition services and administration (NSA) costs, including the cost of nutrition assessments, blood tests for anemia, nutrition education, breastfeeding promotion and health care referrals.

Performance Measures	<u>2019</u>	<u>2020</u>	<u>2021</u>
Percentage of funding utilized in the budget period (Funding Utilization Ratio)	N/A	0%	N/A
The funding utilization ratio is used to measure the administrative efficiency of the gracompares the percentage of grant expenditure and encumbrance as of the fiscal year er percentage of budget period elapsed by the end of fiscal			

**Agency:** Department of Health Services

				2019	2020	2021
Grant/Project and Description	CFDA	Grantor	AFIS ID	Received	Est. Rev.	Est. Rev. Footnote(s)
Children's Health Insurance Program	93.767	Department of Health and Human Services	HSA16061	113.6	113.6	113.6 2,6

To provide funds to States to enable them to maintain and expand child health assistance to uninsured, low-income children, and at a state option, low-income pregnant women and legal immigrants, primarily by three methods: (1) obtain health insurance coverage that meets the requirements in Section 2103 relating to the amount, duration, and scope of benefits; (2) expand eligibility for children under the State's Medicaid program; or (3) a combination of the two.

This solicitation seeks applications for Connecting Kids to Coverage Outreach and Enrollment Grants Focused on Increasing Enrollmnet of American Indian/Alaska Native Children (AI/AN grants, provided under the Section 2113 of the Social Security Act, as amended by section 10203(d)(2)(E)(i) of the Patient Protection and Affordable Care Act (ACA) (Pu. L 111-148). A total of \$4 million is available for grants to eligible entities, including the Indian Health Service (IHS), Tribes and Tribal organizations operating health programs under the Indian Self-Determination and Education Assistance Act (ISDEAA) (P.L. 93-638, as amended), and Urban Indian organizations operating health programs under title V of the Indian Health Care Improvement Act (IHCIA) (P.L. 94-437, as amended.) Coalitions headed by eligible entities may also receive grants. These grants will support outreach strategies aimed at increasing enrollment of eligible AI/AN children in Medicaid and the Children's Health Insurance Program (CHIP), emphasizing activities tailored to communities where AI/AN children and families reside and enlisting community leaders and programs that serve eligible children and families. They also will fund activities designed to help families understand new application procedures and health coverage opportunities, including Medicaid, CHIP and insurance affordability programs under the ACA. Refer to the funding opportunity announcement (Agency Funding Opportunity Number: CMS-XXX-XXX-XXX, Competition ID Number: CMS-XXX-XXX-XXXXX) for additional information.

Performance Measures	<u>2019</u>	2020	<u>2021</u>
Percentage of funding utilized in the budget period (Funding Utilization Ratio)	N/A	22%	22%
The funding utilization ratio is used to measure the administrative efficiency of the gran compares the percentage of grant expenditure and encumbrance as of the fiscal year enceptage of budget period elapsed by the end of fiscal			

**Agency:** Department of Health Services

				2019	2020	2021
Grant/Project and Description	CFDA	Grantor	AFIS ID	Received	Est. Rev.	Est. Rev. Footnote(s)
Birth Defects and Developmental Disabilities - Prevention and	93.073	Department of Health	HSA16063	195.6	195.6	195.6 6
Surveillance		and Human Services				

To work with State health agencies, universities, and public and private nonprofit organizations in planning, implementing coordinating or evaluating programs, research or surveillance activities related to improved birth outcomes, prevention of birth defects, and the improvement of infant and child health and developmental outcomes. To provide a national, State or local focus for the prevention of conditions of persons with birth defects; to employ epidemiological methods to set priorities, build capacity and direct health promotion interventions for persons with birth defects; to expand public health training opportunities through fellowships to introduce geneticists, epidemiologists, and clinicians to public health practice through education, training and career-enhancing experiences. To enhance surveillance and research for birth defects; to prevent congenital heart defects and other major birth defects associated with medication use during pregnancy; to advance neural tube defect prevention; and enhance the quality and usefulness of newborn screening data and programs.

Performance Measures	<u>2019</u>	2020	<u>2021</u>
Percentage of funding utilized in the budget period (Funding Utilization Ratio)	85%	109%	109%
The funding utilization ratio is used to measure the administrative efficiency of the gracompares the percentage of grant expenditure and encumbrance as of the fiscal year expercentage of budget period elapsed by the end of fiscal			

**Agency:** Department of Health Services

				2019	2020	2021
Grant/Project and Description	CFDA	Grantor	AFIS ID	Received	Est. Rev.	Est. Rev. Footnote(s)
Cooperative Agreements to Support State-Based Safe Motherhood and Infant Health Initiative Programs	93.946	Department of Health and Human Services	HSA16066	167.6	167.6	167.6 <sup>6</sup>

To work with official public health agencies of States to: (1) establish and maintain State-specific, population-based surveillance of selected maternal behaviors that occur during pregnancy and the child's early infancy; and (2) generate State-specific data for planning and assessing perinatal health programs. Additionally, work with official public health agencies of States and localities to develop a multidisciplinary team of individuals dedicated to building the recipient's analytic capacity to use epidemiologic and surveillance data to address the health problems that affect its women, infants, and children. Prevention research activities related to women's health related to pregnancy, in vitro fertilization, pre-term delivery, and other reproductive health complications.

Performance Measures	<u>2019</u>	<u>2020</u>	<u>2021</u>
Percentage of funding utilized in the budget period (Funding Utilization Ratio)	103%	87%	87%
The funding utilization ratio is used to measure the administrative efficiency of the gr compares the percentage of grant expenditure and encumbrance as of the fiscal year e percentage of budget period elapsed by the end of fiscal			

**Agency:** Department of Health Services

Grant/Project and Description	CFDA	Grantor	AFIS ID	2019 Receiv		2020 Est. Rev.	2021 Est. Rev.	Footnote(s)
Preventive Health and Health Services Block Grant funded solely with Prevention and Public Health Funds (PPHF)	93.758	Department of Health and Human Services	HSA16069	)	0.0	0.0	0.0	2, 4, 6
To provide States with the resources to improve the health status of activities leading to the accomplishment of the most current Healthy responding to emerging health threats; (C) providing emergency me providing services for sex offense victims including prevention activities.	y People objection	ectives for the nation; (B) res, excluding most equipme	apidly ent purchases; (	D)				
Performance Measures		<u>2019</u>	<u>2020</u>	<u>2021</u>				
Percentage of funding utilized in the budget period (Funding Utili	zation Ratio)	N/A	0%	N/A				
The funding utilization ratio is used to measure the administrative compares the percentage of grant expenditure and encumbrance as percentage of budget period elapsed by the end of fiscal	•	•						
State Survey and Certification of Health Care Providers and Suppliers (Title XVIII) Medicare	93.777	Department of Health and Human Services	HSA16070	)	0.9	0.9	0.9	2, 6

To provide financial assistance to any State which is able and willing to determine through its State health agency or other appropriate State agency that providers and suppliers of health care services are in compliance with Federal regulatory health and safety standards and conditions of participation.

Performance Measures	<u>2019</u>	<u>2020</u>	<u>2021</u>
Percentage of funding utilized in the budget period (Funding Utilization Ratio)	N/A	0%	N/A
The funding utilization ratio is used to measure the administrative efficiency of the gran compares the percentage of grant expenditure and encumbrance as of the fiscal year end percentage of budget period elapsed by the end of fiscal			

Federal Operating Budget Detail Page 713

**Agency:** Department of Health Services

Grant/Project and Description	CFDA	Grantor	AFIS ID	2019 Received	2020 Est. Rev.	2021 Est. Rev.	Footnote(s)
State Survey and Certification of Health Care Providers and Suppliers (Title XVIII) Medicare	93.777	Department of Health and Human Services	HSA16071	l 14.:	3 14.3	14.3	2, 6
To provide financial assistance to any State which is able and willin appropriate State agency that providers and suppliers of health care health and safety standards and conditions of participation.	_	<u> </u>	~ .	r			
Performance Measures		<u>2019</u>	<u>2020</u>	<u>2021</u>			
Percentage of funding utilized in the budget period (Funding Utiliz	zation Ratio)	N/A	0%	N/A			
The funding utilization ratio is used to measure the administrative compares the percentage of grant expenditure and encumbrance as percentage of budget period elapsed by the end of fiscal	•	C					
State Survey and Certification of Health Care Providers and Suppliers (Title XVIII) Medicare	93.777	Department of Health and Human Services	HSA16072	2 0.0	0.0	0.0	2, 4, 6

To provide financial assistance to any State which is able and willing to determine through its State health agency or other appropriate State agency that providers and suppliers of health care services are in compliance with Federal regulatory health and safety standards and conditions of participation.

Performance Measures	<u>2019</u>	<u>2020</u>	<u>2021</u>
Percentage of funding utilized in the budget period (Funding Utilization Ratio)	N/A	0%	N/A
The funding utilization ratio is used to measure the administrative efficiency of the gracompares the percentage of grant expenditure and encumbrance as of the fiscal year enpercentage of budget period elapsed by the end of fiscal			

Federal Operating Budget Detail

Page 714

**Agency:** Department of Health Services

				2019	2020	2021
Grant/Project and Description	CFDA	Grantor	AFIS ID	Received	Est. Rev.	Est. Rev. Footnote(s)
Affordable Care Act (ACA) Personal Responsibility Education Program	93.092	Department of Health and Human Services	HSA16083	532.3	532.3	532.3 <sup>2,6</sup>

The purpose of this program is to educate adolescents and young adults on both abstinence and contraception for the prevention of pregnancy and sexually transmitted infections, including HIV/AIDS. The Affordable Care Act was established and provided funding for this program through FY 2014.

Performance Measures	<u>2019</u>	<u>2020</u>	<u>2021</u>
Percentage of funding utilized in the budget period (Funding Utilization Ratio)	109%	47%	N/A
The funding utilization ratio is used to measure the administrative efficiency of the gracompares the percentage of grant expenditure and encumbrance as of the fiscal year enpercentage of budget period elapsed by the end of fiscal			

**Agency:** Department of Health Services

				2019	2020	2021
Grant/Project and Description	<b>CFDA</b>	Grantor	AFIS ID	Received	Est. Rev.	Est. Rev. Footnote(s)
Injury Prevention and Control Research and State and Community Based Programs	93.136	Department of Health and Human Services	HSA16086	229.8	229.8	229.8 6

RESEARCH GRANTS: (1) To support injury control research on priority issues; (2) to integrate aspects of engineering, public health, behavioral sciences, medicine, engineering, health policy, economics and other disciplines in order to prevent and control injuries more effectively; (3) to rigorously apply and evaluate current and new interventions, methods, and strategies that focus on the prevention and control of injuries; (4) to stimulate and support Injury Control Research Centers (ICRCs) in academic institutions which will develop a comprehensive and integrated approach to injury control research and training; and (5) to bring the knowledge and expertise of ICRCs to bear on the development of effective public health programs for injury control. STATE AND COMMUNITY PROGRAM GRANTS/COOPERATIVE AGREEMENTS: (1) To develop and evaluate new methods or to evaluate existing methods and techniques used in injury surveillance by public health agencies; and (2) to develop, expand, or improve injury control programs to reduce morbidity, mortality, severity, disability, and cost from injuries.

Performance Measures	<u>2019</u>	<u>2020</u>	<u>2021</u>
Percentage of funding utilized in the budget period (Funding Utilization Ratio)	107%	80%	80%
The funding utilization ratio is used to measure the administrative efficiency of the gracompares the percentage of grant expenditure and encumbrance as of the fiscal year en percentage of budget period elapsed by the end of fiscal			

**Agency:** Department of Health Services

				2019	2020	2021
Grant/Project and Description	CFDA	Grantor	AFIS ID	Received	Est. Rev.	Est. Rev. Footnote(s)
Strengthening Public Health Services at the Outreach Offices of	93.018	Department of Health	HSA16087	34.3	34.3	34.3 <sup>2,6</sup>
the U.SMexico Border Health Commission		and Human Services				

This initiative addresses and targets outreach and health promotion activities; evaluation and assessments; health data analysis and surveillance; public information, promotion and communication; Healthy Border/Healthy Gente activities; and will work with communities to implement programs to improve the health of border residents; and will publicize the achievements and challenges of border health; and will provide programmatic and administrative support to the members and staff of the Unites States - Mexico Border Health Commission. This assistance is geared to support current, on-going and proposed public health initiatives in this border region that support the goals and objectives of the United States - Mexico Border Health Commission as it serves to strengthen access to health care, disease prevention, and public health along the state border.

Performance Measures	2019	<u>2020</u>	<u>2021</u>
Percentage of funding utilized in the budget period (Funding Utilization Ratio)	88%	14%	N/A
The funding utilization ratio is used to measure the administrative efficiency of the gra compares the percentage of grant expenditure and encumbrance as of the fiscal year en percentage of budget period elapsed by the end of fiscal			

**Agency:** Department of Health Services

				2019	2020	2021
Grant/Project and Description	CFDA	Grantor	AFIS ID	Received	Est. Rev.	Est. Rev. Footnote(s)
Maternal and Child Health Federal Consolidated Programs	93.110	Department of Health	HSA16089	73.0	73.0	73.0 <sup>2, 6</sup>

To carry out special maternal and child health (MCH) projects of regional and national significance; to conduct training and research; to conduct genetic disease testing, counseling, and information development and dissemination programs; for grants relating to hemophilia without regard to age; and for the screening of newborns for sickle cell anemia, and other genetic disorders. and to support comprehensive hemophilia diagnostic and treatment centers. These grants are funded with a set-aside from the MCH Block grant program. SPRANS grants are funded with 15 percent of the Block Grant appropriation of up to \$600 million. When the appropriation exceeds \$600 million, 12.75 percent of the amount over \$600 million is set aside for the Community Integrated Service Systems grants. 15 percent of the balance remaining over \$600 million is also for SPRANS. The CISS program is to develop and expand the following: (1) Home visitation; (2) increased participation of obstetricians and pediatricians; (3) integrated service delivery systems; (4) maternal and child health centers for women and infants, under the direction of a not-for-profit hospital; (5) services for rural populations; and (6) community-based services for children with special health care needs in order to enhance or develop an integrated services system. In FY 2008 Congress first funded the Combating Autism Act program, which is for early detection, education and intervention activities on autism and other developmental disorders.

First funded in 2004, the Heritable Disorders Program is established to improve the ability of States to provide newborn and child screening for heritable disorders and affect the lives of all of the nation's infants and children. Newborn and child screening occur at intervals across the life span of every child. Newborn screening universally provides early identification and follow-up for treatment of infants affected by certain genetic, metabolic, hormonal and/or functional conditions. It is expected that newborn and child screening will expand as the capacity to screen for genetic and congenital conditions expands.

First funded in 2009, the Congenital Conditions program is established to provide information and support services to women and their families that have received a diagnosis for Down Syndrome, Spina Bifida, Dwarfism and other prenatally or postnatally diagnosed conditions.

Performance Measures	<u>2019</u>	<u>2020</u>	<u>2021</u>
Percentage of funding utilized in the budget period (Funding Utilization Ratio)	N/A	34%	N/A
The funding utilization ratio is used to measure the administrative efficiency of the gracompares the percentage of grant expenditure and encumbrance as of the fiscal year enpercentage of budget period elapsed by the end of fiscal			

**Agency:** Department of Health Services

Grant/Project and Description	CFDA	Grantor	AFIS ID	2019 Received	2020 Est. Rev.	2021 Est. Rev. Footnote(s
PPHF 2012 - Prevention and Public Health Fund (Affordable Care Act) - Capacity Building Assistance to Strengthen Public Health Immunization Infrastructure and Performance financed in part by 2012 Prevention and Public Health Funds	93.539	Department of Health and Human Services	HSA16090	4,278.3	4,278.3	4,278.3 6

Program activities under this funding will support efforts to transition immunization programs supported by Section 317 funding to the healthcare environment being transformed by the Affordable Care Act (ACA). Section 317 grantees manage the public health force that implements and supports immunization practices in the public and private sectors. Additionally, the importance of monitoring the effectiveness and impact of vaccines is critical for maintaining an immunization program that is scientifically and programmatically sound. The specific objectives may include but are not limited to: 1. Enhance interoperability between electronic health records and immunization information systems and reception of Health Level 7 (HL7) standard messages into IIS. 2. Develop a vaccine ordering module in an immunization information system that interfaces with CDC's VTrckS vaccine ordering and management system. 3. Develop and/or implement strategic plans for billing for immunization services in health department clinics to enable programs to increase program revenue, reach additional populations, provide recommended vaccines that are not currently offered, and address under-vaccinated populations. 4. Plan and implement adult immunization programs to improve adult immunization rates by establishing collaborations with employers and pharmacies and other healthcare entities to expand adult vaccination activities. 5. Enhance the sustainability of school-located vaccination (SLV) to make SLV programs successful, efficient, and sustainable through new technologies and innovative systems and third-party payer billing to recover program costs. 6. Increase Human Papillomavirus (HPV) vaccination coverage rates among adolescents.

Performance Measures	<u>2019</u>	2020	<u>2021</u>	
Percentage of funding utilized in the budget period (Funding Utilization Ratio)	108%	89%	89%	
The funding utilization ratio is used to measure the administrative efficiency of the grant. The ratio compares the percentage of grant expenditure and encumbrance as of the fiscal year end with the percentage of budget period elapsed by the end of fiscal				

**Agency:** Department of Health Services

				2019	2020	2021
Grant/Project and Description	CFDA	Grantor	AFIS ID	Received	Est. Rev.	Est. Rev. Footnote(s)
Food and Drug Administration_Research	93.103	Department of Health	HSA16102	0.2	0.2	0.2 2,6

To assist institutions and organizations, to establish, expand, and improve research, demonstration, education and information dissemination activities; acquired immunodeficiency syndrome (AIDS), biologics, blood and blood products, therapeutics, vaccines and allergenic projects; drug hazards, human and veterinary drugs, clinical trials on drugs and devices for orphan products development; nutrition, sanitation and microbiological hazards; medical devices and diagnostic products, radiation emitting devices and materials; food safety and food additives. These programs are supported directly or indirectly by the following Centers and Offices: Center for Biologics Evaluation and Research (CBER); Center for Drug Evaluation and Research (CDER); Center for Devices and Radiological Health (CDRH); Center for Veterinary Medicine (CVM), Center for Food Safety and Applied Nutrition (CFSAN), National Center for Toxicological Research (NCTR), the Office of Orphan Products Development (OPD), the Center for Tobacco Products (CTP), and Office of Regulatory Affairs (ORA), and the Office of the Commissioner (OC). Small Business Innovation Research (SBIR) Programs: to stimulate technological innovation; to encourage the role of small business to meet Federal research and development needs; to increase private sector commercialization of innovations derived from Federal research and development; and to foster and encourage participation by minority and disadvantaged persons in technological innovation. Funding support for scientific conferences that are relevant to the FDA scientific mission and public health are also available.

Performance Measures	<u>2019</u>	<u>2020</u>	<u>2021</u>	
Percentage of funding utilized in the budget period (Funding Utilization Ratio)	21%	0%	N/A	
The funding utilization ratio is used to measure the administrative efficiency of the grant. The ratio compares the percentage of grant expenditure and encumbrance as of the fiscal year end with the percentage of budget period elapsed by the end of fiscal				

**Agency:** Department of Health Services

				2019	2020	2021	
Grant/Project and Description	CFDA	Grantor	AFIS ID	Received	Est. Rev.	Est. Rev.	Footnote(s)
Assistance Programs for Chronic Disease Prevention and Control	93.945	Department of Health and Human Services	HSA16104	160.4	160.4	160.4	2, 6

To work with State health agencies and other public and private nonprofit organizations in planning, developing, integrating, coordinating, or evaluating programs to prevent and control chronic diseases; assist in monitoring the major behavioral risks associated with the 10 leading causes of premature death and disability in the United States including cardiovascular diseases; and, establish new chronic disease prevention programs like Racial and Ethnic Approaches to Community Health (REACH), State Nutrition, Physical Activity and Obesity Programs (NPAO)

DP08-819/DP13-1317: Purpose - The purpose of the program is to 1) support community use of traditional foods and sustainable ecological approaches for diabetes prevention and health promotion in American Indian and Alaska Native communities; and 2) engage communities in identifying and sharing the stories of healthy traditional ways of eating, being active, and communicating health information and support for diabetes prevention and wellness.

CDC-RFA-DP13-1305, State Public Health Actions to Prevent and Control Diabetes, Heart Disease, Obesity and Associated Risk Factors and Promote School Health, supports statewide implementation of cross-cutting approaches to promote health and prevent and control chronic diseases and their risk factors. Four chronic disease prevention programs (Diabetes; Heart Disease and Stroke Prevention; Nutrition, Physical Activity, and Obesity; and School Health) are included in this FOA. State Health Departments are funded under this FOA to address the following goals: Short/Intermediate Term Goals:

- •Improve state, community, worksite, school, and early childhood environments to promote and reinforce healthful behaviors across the lifespan related to diabetes, cardiovascular health, physical activity, healthful foods and beverages, obesity, and breastfeeding;
- •Improve effective delivery and use of quality clinical and other preventive services aimed at preventing and managing diabetes and hypertension; and
- •Increase community-clinical linkages to support prevention, self-management, and control of diabetes, hypertension, and obesity.

Long Term Goals:

- •Improved prevention and control of hypertension
- •Improved prevention and control of diabetes
- •Improved prevention and control of overweight and obesity

**Agency:** Department of Health Services

				2019	2020	2021
Grant/Project and Description	CFDA	Grantor	AFIS ID	Received	Est. Rev.	Est. Rev. Footnote(s)
Assistance Programs for Chronic Disease Prevention and Control	93.945	Department of Health and Human Services	HSA16104	160.4	160.4	160.4 2, 6

The FOA has two components: 1) A basic non-competitive component to support health promotion, epidemiology, and surveillance activities and targeted strategies that will result in measurable impacts to address school health, nutrition and physical activity risk factors, obesity, diabetes, and heart disease and stroke prevention in all 50 states and the District of Columbia These efforts will be supported by core public health activities such as partnership engagement, workforce development, guidance and support for programmatic efforts, strategic communication, surveillance and epidemiology, and evaluation; and 2) A competitive enhanced component to build on and extend the activities supported with basic funding to achieve even greater reach and impact. Thirty-two states were funded under the enhanced Component to implement evidence and practice-based interventions to improve physical activity and nutrition, reduce obesity, and prevent and control diabetes, heart disease, and stroke with a focus on high blood pressure. The enhanced component includes implementation of evidence-based strategies that are more extensive and wider-reaching than those implemented in the basic component. States funded for this enhanced component must implement interventions at scale in order to reach large segments of the population in the state (e.g., through school districts, early care and education (ECEs), worksites, and state and local governmental agencies) and in partnership with organizations that may or may not have worked with state departments of health in the past (e.g., large employers, public housing, the education sector, health insurers, and large

Performance Measures	<u>2019</u>	<u>2020</u>	<u>2021</u>
Percentage of funding utilized in the budget period (Funding Utilization Ratio)	126%	16%	N/A
The funding utilization ratio is used to measure the administrative efficiency of the gracompares the percentage of grant expenditure and encumbrance as of the fiscal year enpercentage of budget period elapsed by the end of fiscal			

**Agency:** Department of Health Services

				2019	2020	2021
Grant/Project and Description	CFDA	Grantor	AFIS ID	Received	Est. Rev.	Est. Rev. Footnote(s)
Hospital Preparedness Program (HPP) and Public Health Emergency Preparedness (PHEP) Aligned Cooperative Agreements	93.074	Department of Health and Human Services	HSA16106	13.4	13.4	13.4 2,6

The purpose of the 2012-2017 HPP-PHEP aligned programs cooperative agreement is to provide resources that support state, local, territorial, and tribal public health departments and healthcare systems/organizations in demonstrating measurable and sustainable progress toward achieving public health and healthcare emergency preparedness capabilities that promote prepared and resilient communities. [NOTE: For additional detailed information on the HPP program, please see CFDA 93.889. For additional detailed information on the PHEP program, please see CFDA 93.069].

Performance Measures	<u>2019</u>	<u>2020</u>	<u>2021</u>
Percentage of funding utilized in the budget period (Funding Utilization Ratio)	59%	1%	N/A
The funding utilization ratio is used to measure the administrative efficiency of the gracompares the percentage of grant expenditure and encumbrance as of the fiscal year er percentage of budget period elapsed by the end of fiscal			

**Agency:** Department of Health Services

				2019	2020	2021
Grant/Project and Description	CFDA	Grantor	AFIS ID	Received	Est. Rev.	Est. Rev. Footnote(s)
Hospital Preparedness Program (HPP) and Public Health Emergency Preparedness (PHEP) Aligned Cooperative Agreements	93.074	Department of Health and Human Services	HSA16107	637.0	637.0	637.0 2,6

The purpose of the 2012-2017 HPP-PHEP aligned programs cooperative agreement is to provide resources that support state, local, territorial, and tribal public health departments and healthcare systems/organizations in demonstrating measurable and sustainable progress toward achieving public health and healthcare emergency preparedness capabilities that promote prepared and resilient communities. [NOTE: For additional detailed information on the HPP program, please see CFDA 93.889. For additional detailed information on the PHEP program, please see CFDA 93.069].

Performance Measures	<u>2019</u>	2020	<u>2021</u>
Percentage of funding utilized in the budget period (Funding Utilization Ratio)	N/A	15%	N/A
The funding utilization ratio is used to measure the administrative efficiency of the gracompares the percentage of grant expenditure and encumbrance as of the fiscal year enpercentage of budget period elapsed by the end of fiscal			

**Agency:** Department of Health Services

				2019	2020	2021
Grant/Project and Description	CFDA	Grantor	AFIS ID	Received	Est. Rev.	Est. Rev. Footnote(s)
Public Health Emergency Preparedness	93.069	Department of Health and Human Services	HSA16112	0.0	0.0	0.0 2, 6

The PHEP program is a critical source of funding, guidance, and technical assistance for state, territorial, and local public health departments. Preparedness activities funded by the PHEP program are targeted specifically for the development of emergency-ready public health departments that are flexible and adaptable. These efforts support the National Response Framework (NRF), which guides how the nation responds to all types of hazards including infectious disease outbreaks; natural disasters; biological, chemical, and radiological incidents; and explosions.

To help public health departments with their strategic planning, CDC identified 15 public health preparedness capabilities to serve as national public health preparedness standards. State and local jurisdictions can use CDC's Public Health Preparedness Capabilities: National Standards for State and Local Planning to better organize their work and identify the capabilities they have the resources to build or sustain. These standards help ensure that federal preparedness funds are directed to priority areas within individual jurisdictions.

The 2012 PHEP program is currently funded via a joint cooperative agreement award and aligned with the Hospital Preparedness Program (HPP). PHEP program guidance assists the 62 PHEP awardees in demonstrating measurable and sustainable progress toward achieving the 15 public health preparedness capabilities and other activities that promote safer and more resilient communities.

Performance Measures	<u>2019</u>	<u>2020</u>	<u>2021</u>
Percentage of funding utilized in the budget period (Funding Utilization Ratio)	N/A	0%	N/A
The funding utilization ratio is used to measure the administrative efficiency of the grant compares the percentage of grant expenditure and encumbrance as of the fiscal year end percentage of budget period elapsed by the end of fiscal			

**Agency:** Department of Health Services

				2019	2020	2021
Grant/Project and Description	CFDA	Grantor	AFIS ID	Received	Est. Rev.	Est. Rev. Footnote(s)
Environmental Public Health and Emergency Response	93.070	Department of Health	HSA16113	232.9	232.9	232.9 6

To bring public health and epidemiologic principles together to identify, clarify, and reduce the impact of complex environmental threats, including terrorist threats and natural disasters, on populations, domestic and foreign. These programs and activities focus on safeguarding the health of people from environmental threats; providing leadership in the use of environmental health sciences-including environmental epidemiology, environmental sanitation, and laboratory sciences-to protect public health; and responding to issues and sharing solutions to environmental health problems worldwide. To accomplish the above, the CDC: (1) conducts surveillance and investigations that increase the knowledge about the relation between human health and environmental threats; (2) uses this knowledge to develop national public health programs and policies to prevent or control public health problems; (3) plans, prepares, and responds to emergencies, including terrorist threats, technologic accidents, and natural disasters; (4) provides direct service delivery to partners engaged in environmental health services such as food, safety, rodent control, water quality, and sanitation; (5) develops and applies laboratory science to prevent disease and death caused by exposure to environmental chemicals and to improve the diagnosis, treatment, and prevention of selected chronic diseases; (6) conducts Biomonitoring to assess individual human exposure to environmental chemicals by measuring them in human specimens (e.g. blood and urine); and, (7) conducts activities on emerging environmental threats such as climate change and the built environment.

Performance Measures	<u>2019</u>	2020	<u>2021</u>
Percentage of funding utilized in the budget period (Funding Utilization Ratio)	104%	51%	51%
The funding utilization ratio is used to measure the administrative efficiency of the gran compares the percentage of grant expenditure and encumbrance as of the fiscal year enceptropercentage of budget period elapsed by the end of fiscal			

**Agency:** Department of Health Services

				2019	2020	2021	
Grant/Project and Description	CFDA	Grantor	AFIS ID	Received	Est. Rev.	Est. Rev. Footnot	e(s)
Birth Defects and Developmental Disabilities - Prevention and	93.073	Department of Health	HSA17001	139.5	139.5	139.5 6	
Surveillance		and Human Services					

To work with State health agencies, universities, and public and private nonprofit organizations in planning, implementing coordinating or evaluating programs, research or surveillance activities related to improved birth outcomes, prevention of birth defects, and the improvement of infant and child health and developmental outcomes. To provide a national, State or local focus for the prevention of conditions of persons with birth defects; to employ epidemiological methods to set priorities, build capacity and direct health promotion interventions for persons with birth defects; to expand public health training opportunities through fellowships to introduce geneticists, epidemiologists, and clinicians to public health practice through education, training and career-enhancing experiences. To enhance surveillance and research for birth defects; to prevent congenital heart defects and other major birth defects associated with medication use during pregnancy; to advance neural tube defect prevention; and enhance the quality and usefulness of newborn screening data and programs.

Performance Measures	<u>2019</u>	<u>2020</u>	<u>2021</u>
Percentage of funding utilized in the budget period (Funding Utilization Ratio)	N/A	23%	N/A
The funding utilization ratio is used to measure the administrative efficiency of the grace compares the percentage of grant expenditure and encumbrance as of the fiscal year experience percentage of budget period elapsed by the end of fiscal			

**Agency:** Department of Health Services

				2019	2020	2021
Grant/Project and Description	CFDA	Grantor	AFIS ID	Received	Est. Rev.	Est. Rev. Footnote(s)
Maternal and Child Health Services Block Grant to the States	93.994	Department of Health and Human Services	HSA17006	750.0	750.0	750.0 <sup>2, 6</sup>

To enable States to maintain and strengthen their leadership in planning, promoting, coordinating and evaluating health care for pregnant women, mothers, infants, and children, children with special health care needs (CSHCN) and families in providing health services for maternal and child health populations who do not have access to adequate health care.

Performance Measures	<u>2019</u>	<u>2020</u>	<u>2021</u>
Percentage of funding utilized in the budget period (Funding Utilization Ratio)	N/A	11%	N/A
The funding utilization ratio is used to measure the administrative efficiency of the gracompares the percentage of grant expenditure and encumbrance as of the fiscal year enpercentage of budget period elapsed by the end of fiscal			

**Agency:** Department of Health Services

				2019	2020	2021
Grant/Project and Description	CFDA	Grantor	AFIS ID	Received	Est. Rev.	Est. Rev. Footnote(s)
Adult Viral Hepatitis Prevention and Control	93.270	Department of Health and Human Services	HSA17008	187.6	187.6	187.6 2,6

Program activities under this funding will allow for CDC to partner with multiple organizations to benefit individuals by substantially reducing viral hepatitis transmission, identifying those that are acutely and chronically infected, and linking infected individuals with treatment if appropriate. Specifically, the program activities may include but are not limited to:

- 1. Increasing the proportion of persons living with HCV and HBV who are aware of their infection and referred for prevention and clinical care services.
- 2. Expanding and improving efforts to develop and disseminate viral hepatitis training and educational materials targeting the public and private sector health care professionals to build capacity to assess, test and medically manage populations at risk for chronic HCV and HBV infection.
- 3. Supporting state and local health departments and other organizations in linking HCV infected persons to community health centers, clinics serving injection drug users, and other health organizations seeing individuals potentially infected with chronic viral hepatitis.
- 4. Additional support will be provided for program monitoring, evaluation, capacity building, and technical assistance, along with support for acute and chronic viral hepatitis surveillance.

Performance Measures	<u>2019</u>	<u>2020</u>	<u>2021</u>
Percentage of funding utilized in the budget period (Funding Utilization Ratio)	73%	24%	24%
The funding utilization ratio is used to measure the administrative efficiency of the gran compares the percentage of grant expenditure and encumbrance as of the fiscal year energer percentage of budget period elapsed by the end of fiscal			

**Agency:** Department of Health Services

Grant/Project and Description	CFDA	Grantor	AFIS ID	2019 Received	2020 Est. Rev.	2021 Est. Rev. Footnote(s)
PPHF-2012: Health Care Surveillance/Health Statistics – Surveillance Program Announcement: Behavioral Risk Factor Surveillance System Financed in Part by 2012 Prevention and Public Health Funds (PPHF-2012)	93.745	Department of Health and Human Services	HSA17011	346.8	346.8	346.8 <sup>2</sup>

The purpose of this program is to provide assistance to State and Territorial Health Departments to maintain and expand:

- 1) Specific health surveillance using telephone and multi-mode survey methodology for the behaviors of the general population that contribute to the occurrences and prevention of chronic diseases, injuries, and other public health threats;
- 2) The collection, analysis, and dissemination of BRFSS data to State and Territorial Health Department Categorical Programs for their use in assessing trends, directing program planning, evaluating program priorities, developing policy, and targeting relevant population groups.

Specifically, this program will:

- A. Add six questions specifically on health care access and use to the 2013 Behavioral Risk Factor Surveillance System (BRFSS) survey to measure the effect of ACA on the population;
- B. Increase the BRFSS landline sample size to restore the number of completed interviews achieved to 2011 levels. BRFSS programs should develop plans for increasing their sample size of their 2013 surveys which will increase the number of completed interviews achieved which will increase the precision of estimates in small areas and sub-populations;
- C. Increase the proportion of cell phone interviews completed on the 2013 BRFSS survey to maintain coverage and validity achieving at least a 25% completed interview rate by cell phone mode.

Performance Measures	<u>2019</u>	<u>2020</u>	<u>2021</u>
Percentage of funding utilized in the budget period (Funding Utilization Ratio)	81%	90%	90%
The funding utilization ratio is used to measure the administrative efficiency of the gracompares the percentage of grant expenditure and encumbrance as of the fiscal year er percentage of budget period elapsed by the end of fiscal			

**Agency:** Department of Health Services

				2019	2020	2021
Grant/Project and Description	CFDA	Grantor	AFIS ID	Received	Est. Rev.	Est. Rev. Footnote(s)
State Administrative Matching Grants for the Supplemental Nutrition Assistance Program	10.561	Department of Agriculture	HSA17013	1,711.3	1,711.3	1,711.3 <sup>2,6</sup>

To provide Federal financial aid to State agencies for costs incurred to operate the Supplemental Nutrition Assistance Program (SNAP).

SNAP Nutrition Education Grant Program funds support the Nutrition Education and Obesity Prevention Grant Program, which was established by Section 241 of the Healthy, Hunger-Free Kids Act of 2010.

SNAP Employment and Training (E&T) funds provide grants to States to provide E&T education to assist SNAP participants in finding work. An E&T program may consist of many different types of components, including but not limited to: independent job search; job search training and support; workfare; educational programs to improve employability; work experience or training to improve employability; other employment oriented activities (e.g., job placement, supported work experience, WIA services); and self–employment training.

Performance Measures	<u>2019</u>	<u>2020</u>	<u>2021</u>
Percentage of funding utilized in the budget period (Funding Utilization Ratio)	N/A	13%	N/A
The funding utilization ratio is used to measure the administrative efficiency of the gracompares the percentage of grant expenditure and encumbrance as of the fiscal year enpercentage of budget period elapsed by the end of fiscal			

**Agency:** Department of Health Services

				2019	2020	2021
Grant/Project and Description	CFDA	Grantor	AFIS ID	Received	Est. Rev.	Est. Rev. Footnote(s)
Special Supplemental Nutrition Program for Women, Infants, and Children	10.557	Department of Agriculture	HSA17014	0.2	0.2	0.2 2,6

To provide low-income pregnant, breastfeeding and postpartum women, infants, and children to age five who have been determined to be at nutritional risk, supplemental nutritious foods, nutrition education, and referrals to health and social services at no cost. WIC also promotes breastfeeding as the feeding method of choice for infants, provides substance abuse education and promotes immunization and other aspects of healthy living.

The Food and Nutrition Service (FNS) makes funds available to participating State health agencies and Indian Tribal Organizations (ITOs) that, in turn, distribute the funds to participating local agencies. State and local agencies use WIC funds to pay the costs of specified supplemental foods provided to WIC participants, and to pay for specified nutrition services and administration (NSA) costs, including the cost of nutrition assessments, blood tests for anemia, nutrition education, breastfeeding promotion and health care referrals.

Performance Measures	2019	<u>2020</u>	<u>2021</u>
Percentage of funding utilized in the budget period (Funding Utilization Ratio)	N/A	0%	N/A
The funding utilization ratio is used to measure the administrative efficiency of the gracompares the percentage of grant expenditure and encumbrance as of the fiscal year enpercentage of budget period elapsed by the end of fiscal			

**Agency:** Department of Health Services

Grant/Project and Description	CFDA	Grantor	AFIS ID	2019 Received	2020 Est. Rev.	2021 Est. Rev.	Footnote(s)
State Survey and Certification of Health Care Providers and Suppliers (Title XVIII) Medicare	93.777	Department of Health and Human Services		88.5	88.5	88.5	2, 6
To provide financial assistance to any State which is able and willin appropriate State agency that providers and suppliers of health care health and safety standards and conditions of participation.							
Performance Measures		<u>2019</u>	<u>2020</u>	<u>2021</u>			
Percentage of funding utilized in the budget period (Funding Utiliz	zation Ratio)	N/A	2%	N/A			
The funding utilization ratio is used to measure the administrative compares the percentage of grant expenditure and encumbrance as percentage of budget period elapsed by the end of fiscal	•	0					
State Survey and Certification of Health Care Providers and Suppliers (Title XVIII) Medicare	93.777	Department of Health and Human Services		2.1	2.1	2.1	2, 6

To provide financial assistance to any State which is able and willing to determine through its State health agency or other appropriate State agency that providers and suppliers of health care services are in compliance with Federal regulatory health and safety standards and conditions of participation.

Performance Measures	2019	<u>2020</u>	<u>2021</u>
Percentage of funding utilized in the budget period (Funding Utilization Ratio)	N/A	0%	N/A
The funding utilization ratio is used to measure the administrative efficiency of the gracompares the percentage of grant expenditure and encumbrance as of the fiscal year en percentage of budget period elapsed by the end of fiscal			

**Agency:** Department of Health Services

Grant/Project and Description	CFDA	Grantor	AFIS ID	2019 Received	2020 Est. Rev.	2021 Est. Rev.	Footnote(s)
State Survey and Certification of Health Care Providers and Suppliers (Title XVIII) Medicare	93.777	Department of Health and Human Services	HSA17020	0.0	0.0	0.0	2, 4, 6
To provide financial assistance to any State which is able and willing appropriate State agency that providers and suppliers of health care health and safety standards and conditions of participation.							
Performance Measures		<u>2019</u>	2020	<u>2021</u>			
Percentage of funding utilized in the budget period (Funding Utiliz	zation Ratio)	N/A	2%	N/A			
The funding utilization ratio is used to measure the administrative compares the percentage of grant expenditure and encumbrance as percentage of budget period elapsed by the end of fiscal	•	•					
Affordable Care Act (ACA) Abstinence Education Program	93.235	Department of Health	HSA17023	890.7	890.7	890.7	2, 6

and Human Services

To enable States to provide abstinence education, and at the option of the State, where appropriate, mentoring, counseling, and adult supervision to promote abstinence from sexual activity, with a focus on those groups which are most likely to bear children out-of-wedlock. The Affordable Health Care Act (ACA) appropriated funding for this program through FY 2014.

Performance Measures	<u>2019</u>	<u>2020</u>	<u>2021</u>
Percentage of funding utilized in the budget period (Funding Utilization Ratio)	107%	51%	N/A
The funding utilization ratio is used to measure the administrative efficiency of the gracompares the percentage of grant expenditure and encumbrance as of the fiscal year enpercentage of budget period elapsed by the end of fiscal			

**Agency:** Department of Health Services

**HIV Care Formula Grants** 

Grant/Project and Description	CFDA	Grantor	AFIS ID	2019 Received	2020 Est. Rev.	2021 Est. Rev.	Footnote(s)
Affordable Care Act (ACA) Personal Responsibility Education Program	93.092	Department of Health and Human Services	HSA17024	547.8	547.8	547.8	6
The purpose of this program is to educate adolescents and young aduprevention of pregnancy and sexually transmitted infections, includir established and provided funding for this program through FY 2014.	ng HIV/AID						
Performance Measures		<u>2019</u>	<u>2020</u>	<u>2021</u>			
Percentage of funding utilized in the budget period (Funding Utilization)	ation Ratio)	) N/A	52%	52%			
The funding utilization ratio is used to measure the administrative e compares the percentage of grant expenditure and encumbrance as percentage of budget period elapsed by the end of fiscal	•	<u> </u>					

**Department of Health** 

and Human Services

HSA17027

30,150.8

30,150.8

30,150.8

To enable States and Territories to improve the quality, availability, and organization of a comprehensive continuum of HIV/AIDS health care and support services for individuals and families living with Human Immunodeficiency Virus (HIV) disease.

Performance Measures	<u>2019</u>	<u>2020</u>	<u>2021</u>
Percentage of funding utilized in the budget period (Funding Utilization Ratio)	73%	90%	90%
The funding utilization ratio is used to measure the administrative efficiency of the gracompares the percentage of grant expenditure and encumbrance as of the fiscal year en percentage of budget period elapsed by the end of fiscal			

93.917

**Agency:** Department of Health Services

				2019	2020	2021
Grant/Project and Description	CFDA	Grantor	AFIS ID	Received	Est. Rev.	Est. Rev. Footnote(s)
WIC Grants To States (WGS)	10.578	Department of Agriculture	HSA17029	452.2	452.2	452.2 2,6

To provide grants to WIC State agencies to plan, design and implement WIC electronic benefit transfer (EBT) systems so that Program benefits can be provided electronically. To provide grants to WIC State agencies to fund, implement, and evaluate innovative technology projects that improve WIC services. To provide grants to WIC State agencies to plan, design, implement, enhance or transfer management information (MIS) systems. Please note the following grant activities:

- 1. WIC EBT Amendments (non-competitive). Grant funds for WIC EBT amendments are provided to WIC State agencies to support on-going EBT planning or implementation projects. These projects were originally funded through a competitive process using WIC technology or American Recovery and Reinvestment Act funds. Many WIC State agencies received only partial funding in their original grant award and amendments provide the additional funds needed to ensure all activities are completed and projects are successful.
- 2. WIC EBT Implementation (non-competitive). Implementation grant funds are provided to WIC State agencies to enhance and modify current management information systems to support EBT, conduct cost evaluations, and develop retailer management plans.
- 3. WIC State Agency Model (SAM) Amendments (non-competitive). Grant funds for WIC SAM amendments are provided to support WIC State agencies that are either part of the original SAM consortia, or those that need additional funding to complete implementation of a SAM transfer system. These funds are used by WIC State agencies for implementation completion as well as system enhancements through the SAM user group process.
- 4. WIC EBT Planning Grants (non-competitive). EBT Planning grants funds are provided to WIC State agencies to assess the feasibility of EBT for their State, as well as to perform a cost analysis to verify EBT affordability. The planning process is a WIC requirement prior to EBT implementation and looks at WIC Information System capabilities, retailer capabilities, and baseline paper cost compared to EBT operational cost within the State to better prepare for the challenges of EBT implementation. WIC State agencies must analyze both on-line and off-line EBT technologies to assess the most cost-effective solution.
- 5. WIC Technical Innovation Grants (competitive). WIC Technical Innovation grant funds are provided to WIC State agencies for the development of standardized reporting, retailer certification test scripts, and development of a web-based Internet system that will allow WIC participants to access grocer's websites, select WIC approved foods and purchase them with their EBT card from the convenience of their homes.
- 6. WIC SAM Transfers Grants (non-competitive). SAM Transfer grant funds are provided to WIC State agencies that have completed their planning activities, and have an approved Alternatives Analysis document that justifies a SAM as their choice of system transfer. Funds are used for implementation activities.

**Agency:** Department of Health Services

				2019	2020	2021
Grant/Project and Description	CFDA	Grantor	AFIS ID	Received	Est. Rev.	Est. Rev. Footnote(s)
WIC Grants To States (WGS)	10.578	Department of Agriculture	HSA17029	452.2	452.2	452.2 2,6

- 7. WIC MIS Amendments (non-competitive). Grant funds for WIC MIS amendments are provided to support WIC State agencies that have already received grant funding for their MIS projects. This includes planning for and transferring of an existing system, or developing a new system.
- 8. WIC MIS Implementation (non-competitive). WIC MIS Implementation grant funds are provided to WIC State agencies that are implementing a new MIS, or are upgrading/enhancing their current MIS. Activities included are design and development, testing, training and data conversion.
- 9. WIC MIS Planning (non-competitive). WIC MIS Planning grant funds are provided to WIC State agencies to assess their current system, complete a feasibility study and cost analysis as well as prepare a Request for Proposal for an implementation contractor.

To provide grants to WIC State agencies that improve and/or enhance nutrition services of the WIC program. WIC awards State agencies the following grants:

- 1. WIC Breastfeeding Peer Counseling Funds (discretionary). WIC Breastfeeding Peer Counseling Funds are intended to enable State agencies to implement or maintain effective breastfeeding peer counselor programs. Combining peer counseling with the on-going breastfeeding promotion efforts in WIC agencies has the potential to significantly impact breastfeeding rates among WIC participants. The Food and Nutrition Service's long-range vision is to institutionalize peer counseling as a core service in WIC.
- 2. WIC Special Projects Grants (discretionary). WIC Special Projects Grants are awarded to state agencies for special State projects of regional or national significance to improve the services of the program. Current projects focused on FNS' Revitalizing Quality Nutrition Services (RQNS) in WIC initiatives. The goal is to improve and strengthen the effectiveness of WIC nutrition services. Full grants are awarded to States to evaluate ongoing initiatives aimed at improving these services. Full Project grants and WIC Concept Papers grants are awarded to States under the WIC Special Project Funds.

	•	3	
Performance Measures	<u>2019</u>	2020	<u>2021</u>
Percentage of funding utilized in the budget period (Funding Utilization Ratio)	129%	7%	N/A
The funding utilization ratio is used to measure the administrative efficiency of the grant compares the percentage of grant expenditure and encumbrance as of the fiscal year end percentage of budget period elapsed by the end of fiscal			

Agency: Department of Health Services

				2019	202		
Grant/Project and Description	CFDA	Grantor	AFIS ID	Receive	d Est. R	Rev. Est. Re	Footnote(s)
Epidemiology and Laboratory Capacity for Infectious Diseases (ELC)	93.323	Department of Health and Human Services	HSA17032	853	8.3 85	3.3 853	.3 6
The purpose of this program is to protect the public health and safety public health agencies to effectively detect, respond, prevent and con diseases. This is accomplished by providing financial and technical reenhance laboratory capacity; (3) improve information systems; and (4 laboratory, and information systems components of public health dep							
Performance Measures		<u>2019</u>	2020	<u>2021</u>			
Percentage of funding utilized in the budget period (Funding Utiliza	tion Ratio)	84%	17%	N/A			
The funding utilization ratio is used to measure the administrative e compares the percentage of grant expenditure and encumbrance as a percentage of budget period elapsed by the end of fiscal	•	•					
Block Grants for Prevention and Treatment of Substance Abuse	93.959	Department of Health and Human Services	HSA17034	41	8 4	-1.8 41	.8 6

To provide financial assistance to States and Territories to support projects for the development and implementation of prevention, treatment and rehabilitation activities directed to the diseases of alcohol and drug abuse.

Performance Measures	<u>2019</u>	<u>2020</u>	<u>2021</u>
Percentage of funding utilized in the budget period (Funding Utilization Ratio)	N/A	18%	18%
The funding utilization ratio is used to measure the administrative efficiency of the gracompares the percentage of grant expenditure and encumbrance as of the fiscal year er percentage of budget period elapsed by the end of fiscal			

**Agency:** Department of Health Services

Grant/Project and Description	CFDA	Grantor	AFIS ID	2019 Received	2020 Est. Rev.	2021 Est. Rev.	Footnote(s)
Family Violence Prevention and Services/Battered Women's Shelters_Grants to States and Indian Tribes	93.671	Department of Health and Human Services		35 551.6	551.6	551.6	2, 6
To assist States and Native American Tribes (including Alaska Nati to increase public awareness about, and primary and secondary previolence; and assist States and Tribes in efforts to provide immedia violence, domestic violence, or dating violence, and their dependent Performance Measures	vention of fa	mily violence, domestic vi	iolence, and da	iting			
Percentage of funding utilized in the budget period (Funding Utilized)	zation Ratio	<del></del>	2020 26%	2021 N/A			
The funding utilization ratio is used to measure the administrative compares the percentage of grant expenditure and encumbrance as percentage of budget period elapsed by the end of fiscal	efficiency of	f the grant. The ratio					
Early Hearing Detection and Intervention Information System (EHDI-IS) Surveillance Program	93.314	Department of Health and Human Services		39 138.7	138.7	138.7	6

The objective of this program is to assist E

HDI programs in developing and maintaining a sustainable, centralized newborn hearing screening tracking and surveillance system capable of accurately identifying, matching, collecting, and reporting data on all occurrent births that is unduplicated and individually identifiable. Additionally, for those program s with fully developed EHDI information systems, program will enhance the electronic system capacity to collect data, and exchange data accurately, effectively, securely, and consistently between the EHDI-IS and Electronic Health Record Systems (HER-S).

Performance Measures	<u>2019</u>	2020	<u>2021</u>
Percentage of funding utilized in the budget period (Funding Utilization Ratio)	71%	82%	82%
The funding utilization ratio is used to measure the administrative efficiency of the gran compares the percentage of grant expenditure and encumbrance as of the fiscal year energer percentage of budget period elapsed by the end of fiscal			

**Agency:** Department of Health Services

**Blood Lead Levels in Children** 

Grant/Project and Description	CFDA	Grantor	AFIS ID	2019 Received	2020 Est. Rev.	2021 Est. Rev.	Footnote(s)
Hospital Preparedness Program (HPP) and Public Health Emergency Preparedness (PHEP) Aligned Cooperative Agreements	93.074	Department of Health and Human Services	HSA17043	10,445.3	10,445.3	10,445.3	6
The purpose of the 2012-2017 HPP-PHEP aligned programs coope state, local, territorial, and tribal public health departments and hea measurable and sustainable progress toward achieving public health that promote prepared and resilient communities. [NOTE: For add see CFDA 93.889. For additional detailed information on the PHEI							

Performance Measures	<u>2019</u>	2020	<u>2021</u>
Percentage of funding utilized in the budget period (Funding Utilization Ratio)	74%	69%	69%
The funding utilization ratio is used to measure the administrative efficiency of the gra compares the percentage of grant expenditure and encumbrance as of the fiscal year en percentage of budget period elapsed by the end of fiscal			

## Childhood Lead Poisoning Prevention Projects\_State and Local 93.197 Department of Health HSA17044 190.2 190.2 190.2 6 Childhood Lead Poisoning Prevention and Surveillance of and Human Services

To (1) Develop and/or enhance a surveillance system that monitors all blood lead levels; (2) assure that children who are potentially exposed to lead receive follow up care; (3) assure awareness and action among the general public and affected professionals in relation to preventing childhood lead poisoning in high risk areas in collaboration with other government and community based organizations.

Performance Measures	<u>2019</u>	<u>2020</u>	<u>2021</u>
Percentage of funding utilized in the budget period (Funding Utilization Ratio)	N/A	51%	51%
The funding utilization ratio is used to measure the administrative efficiency of the gracompares the percentage of grant expenditure and encumbrance as of the fiscal year er percentage of budget period elapsed by the end of fiscal			

**Agency:** Department of Health Services

				2019	2020	2021	
Grant/Project and Description	CFDA	Grantor	AFIS ID	Received	Est. Rev.	Est. Rev.	Footnote(s)
Food and Drug Administration_Research	93.103	Department of Health	HSA17045	133.9	133.9	133.9	2, 6

To assist institutions and organizations, to establish, expand, and improve research, demonstration, education and information dissemination activities; acquired immunodeficiency syndrome (AIDS), biologics, blood and blood products, therapeutics, vaccines and allergenic projects; drug hazards, human and veterinary drugs, clinical trials on drugs and devices for orphan products development; nutrition, sanitation and microbiological hazards; medical devices and diagnostic products, radiation emitting devices and materials; food safety and food additives. These programs are supported directly or indirectly by the following Centers and Offices: Center for Biologics Evaluation and Research (CBER); Center for Drug Evaluation and Research (CDER); Center for Devices and Radiological Health (CDRH); Center for Veterinary Medicine (CVM), Center for Food Safety and Applied Nutrition (CFSAN), National Center for Toxicological Research (NCTR), the Office of Orphan Products Development (OPD), the Center for Tobacco Products (CTP), and Office of Regulatory Affairs (ORA), and the Office of the Commissioner (OC). Small Business Innovation Research (SBIR) Programs: to stimulate technological innovation; to encourage the role of small business to meet Federal research and development needs; to increase private sector commercialization of innovations derived from Federal research and development; and to foster and encourage participation by minority and disadvantaged persons in technological innovation. Funding support for scientific conferences that are relevant to the FDA scientific mission and public health are also available.

Performance Measures	<u>2019</u>	2020	<u>2021</u>
Percentage of funding utilized in the budget period (Funding Utilization Ratio)	53%	44%	N/A
The funding utilization ratio is used to measure the administrative efficiency of the gran compares the percentage of grant expenditure and encumbrance as of the fiscal year end percentage of budget period elapsed by the end of fiscal			

**Agency:** Department of Health Services

				2019	2020	2021
Grant/Project and Description	CFDA	Grantor	AFIS ID	Received	Est. Rev.	Est. Rev. Footnote(s)
Food and Drug Administration_Research	93.103	Department of Health	HSA17048	51.7	51.7	51.7 6

To assist institutions and organizations, to establish, expand, and improve research, demonstration, education and information dissemination activities; acquired immunodeficiency syndrome (AIDS), biologics, blood and blood products, therapeutics, vaccines and allergenic projects; drug hazards, human and veterinary drugs, clinical trials on drugs and devices for orphan products development; nutrition, sanitation and microbiological hazards; medical devices and diagnostic products, radiation emitting devices and materials; food safety and food additives. These programs are supported directly or indirectly by the following Centers and Offices: Center for Biologics Evaluation and Research (CBER); Center for Drug Evaluation and Research (CDER); Center for Devices and Radiological Health (CDRH); Center for Veterinary Medicine (CVM), Center for Food Safety and Applied Nutrition (CFSAN), National Center for Toxicological Research (NCTR), the Office of Orphan Products Development (OPD), the Center for Tobacco Products (CTP), and Office of Regulatory Affairs (ORA), and the Office of the Commissioner (OC). Small Business Innovation Research (SBIR) Programs: to stimulate technological innovation; to encourage the role of small business to meet Federal research and development needs; to increase private sector commercialization of innovations derived from Federal research and development; and to foster and encourage participation by minority and disadvantaged persons in technological innovation. Funding support for scientific conferences that are relevant to the FDA scientific mission and public health are also available.

Performance Measures	<u>2019</u>	2020	<u>2021</u>
Percentage of funding utilized in the budget period (Funding Utilization Ratio)	109%	73%	73%
The funding utilization ratio is used to measure the administrative efficiency of the gracompares the percentage of grant expenditure and encumbrance as of the fiscal year enpercentage of budget period elapsed by the end of fiscal			

**Agency:** Department of Health Services

				2019	2020	2021
Grant/Project and Description	CFDA	Grantor	AFIS ID	Received	Est. Rev.	Est. Rev. Footnote(s)
Environmental Public Health and Emergency Response	93.070	Department of Health	HSA17049	551.5	551.5	551.5 6

To bring public health and epidemiologic principles together to identify, clarify, and reduce the impact of complex environmental threats, including terrorist threats and natural disasters, on populations, domestic and foreign. These programs and activities focus on safeguarding the health of people from environmental threats; providing leadership in the use of environmental health sciences-including environmental epidemiology, environmental sanitation, and laboratory sciences-to protect public health; and responding to issues and sharing solutions to environmental health problems worldwide. To accomplish the above, the CDC: (1) conducts surveillance and investigations that increase the knowledge about the relation between human health and environmental threats; (2) uses this knowledge to develop national public health programs and policies to prevent or control public health problems; (3) plans, prepares, and responds to emergencies, including terrorist threats, technologic accidents, and natural disasters; (4) provides direct service delivery to partners engaged in environmental health services such as food, safety, rodent control, water quality, and sanitation; (5) develops and applies laboratory science to prevent disease and death caused by exposure to environmental chemicals and to improve the diagnosis, treatment, and prevention of selected chronic diseases; (6) conducts Biomonitoring to assess individual human exposure to environmental chemicals by measuring them in human specimens (e.g. blood and urine); and, (7) conducts activities on emerging environmental threats such as climate change and the built environment.

Performance Measures	<u>2019</u>	<u>2020</u>	<u>2021</u>
Percentage of funding utilized in the budget period (Funding Utilization Ratio)	66%	62%	62%
The funding utilization ratio is used to measure the administrative efficiency of the gran compares the percentage of grant expenditure and encumbrance as of the fiscal year energer percentage of budget period elapsed by the end of fiscal			

**Agency:** Department of Health Services

				2019	2020	2021
Grant/Project and Description	CFDA	Grantor	AFIS ID	Received	Est. Rev.	Est. Rev. Footnote(s)
Special Supplemental Nutrition Program for Women, Infants, and Children	10.557	Department of Agriculture	HSA17051	568.5	568.5	568.5 <sup>2,6</sup>

To provide low-income pregnant, breastfeeding and postpartum women, infants, and children to age five who have been determined to be at nutritional risk, supplemental nutritious foods, nutrition education, and referrals to health and social services at no cost. WIC also promotes breastfeeding as the feeding method of choice for infants, provides substance abuse education and promotes immunization and other aspects of healthy living.

The Food and Nutrition Service (FNS) makes funds available to participating State health agencies and Indian Tribal Organizations (ITOs) that, in turn, distribute the funds to participating local agencies. State and local agencies use WIC funds to pay the costs of specified supplemental foods provided to WIC participants, and to pay for specified nutrition services and administration (NSA) costs, including the cost of nutrition assessments, blood tests for anemia, nutrition education, breastfeeding promotion and health care referrals.

Performance Measures	<u>2019</u>	<u>2020</u>	<u>2021</u>
Percentage of funding utilized in the budget period (Funding Utilization Ratio)	109%	47%	N/A
The funding utilization ratio is used to measure the administrative efficiency of the gracompares the percentage of grant expenditure and encumbrance as of the fiscal year enpercentage of budget period elapsed by the end of fiscal			

**Agency:** Department of Health Services

Grant/Project and Description	CFDA	Grantor	AFIS ID	2019 Received	2020 Est. Rev.	2021 Est. Rev. Footnote(s)
Preventive Health and Health Services Block Grant funded solely with Prevention and Public Health Funds (PPHF)	93.758	Department of Health and Human Services	HSA18001	1,204.2	1,204.2	1,204.2 2,6
To provide States with the resources to improve the health status of tactivities leading to the accomplishment of the most current Healthy responding to emerging health threats; (C) providing emergency med providing services for sex offense victims including prevention active education, monitoring and evaluation activities.	)					
Performance Measures		<u>2019</u>	<u>2020</u>	2021		
Percentage of funding utilized in the budget period (Funding Utiliz	ation Ratio)	) N/A	65%	N/A		
The funding utilization ratio is used to measure the administrative ecompares the percentage of grant expenditure and encumbrance as percentage of budget period elapsed by the end of fiscal	•	0				

Food Safety Cooperative Agreements

10.479
Department of HSA18003
73.7
73.7
73.7
73.7
73.7

To reduce the incidence of foodborne illnesses associated with meat, poultry, and egg products and to protect the food supply. FSIS is authorized to use cooperative agreements to reflect a relationship between FSIS and cooperators to carry out educational programs or special studies to improve the safety of the nation's food supply. Also, FSIS has been directed to further develop the Food Emergency Response Network, a network of Federal, state and local laboratories that provides the nation the analytic capabilities and capacity it needs to cope with agents threatening the food supply.

Performance Measures	<u>2019</u>	<u>2020</u>	<u>2021</u>
Percentage of funding utilized in the budget period (Funding Utilization Ratio)	95%	27%	N/A
The funding utilization ratio is used to measure the administrative efficiency of the gran compares the percentage of grant expenditure and encumbrance as of the fiscal year enceptage of budget period elapsed by the end of fiscal			

**Agency:** Department of Health Services

Grant/Project and Description	CFDA	Grantor	AFIS ID	2019 Received	2020 Est. Rev.	2021 Est. Rev.	Footnote(s)
Hospital Preparedness Program (HPP) and Public Health Emergency Preparedness (PHEP) Aligned Cooperative Agreements	93.074	Department of Health and Human Services	HSA18006	4,054.8	4,054.8	4,054.8	6
The purpose of the 2012-2017 HPP-PHEP aligned programs cooper state, local, territorial, and tribal public health departments and heal measurable and sustainable progress toward achieving public health that promote prepared and resilient communities. [NOTE: For additional detailed information on the PHEP	thcare system and healthc tional detail	ms/organizations in demon are emergency preparedne ed information on the HPP	strating ss capabilities				
Performance Measures		<u>2019</u>	2020	<u>2021</u>			
Percentage of funding utilized in the budget period (Funding Utiliz	zation Ratio	82%	82%	82%			
The funding utilization ratio is used to measure the administrative compares the percentage of grant expenditure and encumbrance as percentage of budget period elapsed by the end of fiscal							
HIV Prevention Activities_Health Department Based	93.940	Department of Health and Human Services	HSA18009	5,203.9	5,203.9	5,203.9	6
To assist States and political subdivisions of States in meeting the communodeficiency Virus (HIV) prevention programs.	ost of establ	ishing and maintaining Hu	man				
Performance Measures		<u>2019</u>	2020	<u>2021</u>			
Percentage of funding utilized in the budget period (Funding Utilized)	zation Ratio	52%	25%	25%			

Federal Operating Budget Detail
Page 746

The funding utilization ratio is used to measure the administrative efficiency of the grant. The ratio compares the percentage of grant expenditure and encumbrance as of the fiscal year end with the

percentage of budget period elapsed by the end of fiscal

**Agency:** Department of Health Services

				2019	2020	2021
Grant/Project and Description	CFDA	Grantor	AFIS ID	Received	Est. Rev.	Est. Rev. Footnote(s)
WIC Grants To States (WGS)	10.578	Department of Agriculture	HSA18010	267.2	267.2	267.2 6

To provide grants to WIC State agencies to plan, design and implement WIC electronic benefit transfer (EBT) systems so that Program benefits can be provided electronically. To provide grants to WIC State agencies to fund, implement, and evaluate innovative technology projects that improve WIC services. To provide grants to WIC State agencies to plan, design, implement, enhance or transfer management information (MIS) systems. Please note the following grant activities:

- 1. WIC EBT Amendments (non-competitive). Grant funds for WIC EBT amendments are provided to WIC State agencies to support on-going EBT planning or implementation projects. These projects were originally funded through a competitive process using WIC technology or American Recovery and Reinvestment Act funds. Many WIC State agencies received only partial funding in their original grant award and amendments provide the additional funds needed to ensure all activities are completed and projects are successful.
- 2. WIC EBT Implementation (non-competitive). Implementation grant funds are provided to WIC State agencies to enhance and modify current management information systems to support EBT, conduct cost evaluations, and develop retailer management plans.
- 3. WIC State Agency Model (SAM) Amendments (non-competitive). Grant funds for WIC SAM amendments are provided to support WIC State agencies that are either part of the original SAM consortia, or those that need additional funding to complete implementation of a SAM transfer system. These funds are used by WIC State agencies for implementation completion as well as system enhancements through the SAM user group process.
- 4. WIC EBT Planning Grants (non-competitive). EBT Planning grants funds are provided to WIC State agencies to assess the feasibility of EBT for their State, as well as to perform a cost analysis to verify EBT affordability. The planning process is a WIC requirement prior to EBT implementation and looks at WIC Information System capabilities, retailer capabilities, and baseline paper cost compared to EBT operational cost within the State to better prepare for the challenges of EBT implementation. WIC State agencies must analyze both on-line and off-line EBT technologies to assess the most cost-effective solution.
- 5. WIC Technical Innovation Grants (competitive). WIC Technical Innovation grant funds are provided to WIC State agencies for the development of standardized reporting, retailer certification test scripts, and development of a web-based Internet system that will allow WIC participants to access grocer's websites, select WIC approved foods and purchase them with their EBT card from the convenience of their homes.
- 6. WIC SAM Transfers Grants (non-competitive). SAM Transfer grant funds are provided to WIC State agencies that have completed their planning activities, and have an approved Alternatives Analysis document that justifies a SAM as their choice of system transfer. Funds are used for implementation activities.

**Agency:** Department of Health Services

				2019	2020	2021
Grant/Project and Description	CFDA	Grantor	AFIS ID	Received	Est. Rev.	Est. Rev. Footnote(s)
WIC Grants To States (WGS)	10.578	Department of Agriculture	HSA18010	267.2	267.2	267.2 6

- 7. WIC MIS Amendments (non-competitive). Grant funds for WIC MIS amendments are provided to support WIC State agencies that have already received grant funding for their MIS projects. This includes planning for and transferring of an existing system, or developing a new system.
- 8. WIC MIS Implementation (non-competitive). WIC MIS Implementation grant funds are provided to WIC State agencies that are implementing a new MIS, or are upgrading/enhancing their current MIS. Activities included are design and development, testing, training and data conversion.
- 9. WIC MIS Planning (non-competitive). WIC MIS Planning grant funds are provided to WIC State agencies to assess their current system, complete a feasibility study and cost analysis as well as prepare a Request for Proposal for an implementation contractor.

To provide grants to WIC State agencies that improve and/or enhance nutrition services of the WIC program. WIC awards State agencies the following grants:

- 1. WIC Breastfeeding Peer Counseling Funds (discretionary). WIC Breastfeeding Peer Counseling Funds are intended to enable State agencies to implement or maintain effective breastfeeding peer counselor programs. Combining peer counseling with the on-going breastfeeding promotion efforts in WIC agencies has the potential to significantly impact breastfeeding rates among WIC participants. The Food and Nutrition Service's long-range vision is to institutionalize peer counseling as a core service in WIC.
- 2. WIC Special Projects Grants (discretionary). WIC Special Projects Grants are awarded to state agencies for special State projects of regional or national significance to improve the services of the program. Current projects focused on FNS' Revitalizing Quality Nutrition Services (RQNS) in WIC initiatives. The goal is to improve and strengthen the effectiveness of WIC nutrition services. Full grants are awarded to States to evaluate ongoing initiatives aimed at improving these services. Full Project grants and WIC Concept Papers grants are awarded to States under the WIC Special Project Funds.

	•		
Performance Measures	<u>2019</u>	<u>2020</u>	<u>2021</u>
Percentage of funding utilized in the budget period (Funding Utilization Ratio)	13%	53%	53%
The funding utilization ratio is used to measure the administrative efficiency of the grant compares the percentage of grant expenditure and encumbrance as of the fiscal year end percentage of budget period elapsed by the end of fiscal			

**Agency:** Department of Health Services

				2019	2020	2021
Grant/Project and Description	CFDA	Grantor	AFIS ID	Received	Est. Rev.	Est. Rev. Footnote(s)
Substance Abuse and Mental Health Services_Projects of Regional and National Significance	93.243	Department of Health and Human Services	HSA18011	964.3	964.3	964.3 6

Substance Abuse and Mental Health Service Administration (SAMHSA) was reauthorized by the Children's Health Action of 2000, Public law 106-310. Under this reauthorization, SAMHSA was given the authority to address priority substance abuse treatment, prevention and mental health needs of regional and national significance through assistance (grants and cooperative agreements) to States, political subdivisions of States, Indian tribes and tribal organizations, and other public or nonprofit private entities. Under these sections, CSAT, CMHS and CSAP seek to expand the availability of effective substance abuse treatment and recovery services available to Americans to improve the lives of those affected by alcohol and drug additions, and to reduce the impact of alcohol and drug abuse on individuals, families, communities and societies and to address priority mental health needs of regional and national significance and assist children in dealing with violence and traumatic events through by funding grant and cooperative agreement projects. Grants and cooperative agreements may be for (1) knowledge and development and application projects for treatment and rehabilitation and the conduct or support of evaluations of such projects; (2) training and technical assistance; (3) targeted capacity response programs (4) systems change grants including statewide family network grants and client-oriented and consumer run self-help activities and (5) programs to foster health and development of children; (6) coordination and integration of primary care services into publicly-funded community mental health centers and other community-based behavioral health settings funded under Affordable Care Act (ACA).

Performance Measures	<u>2019</u>	<u>2020</u>	<u>2021</u>
Percentage of funding utilized in the budget period (Funding Utilization Ratio)	19%	51%	51%
The funding utilization ratio is used to measure the administrative efficiency of the gran compares the percentage of grant expenditure and encumbrance as of the fiscal year energer percentage of budget period elapsed by the end of fiscal			

**Agency:** Department of Health Services

Grant/Project and Description	CFDA	Grantor	AFIS ID	2019 Received	2020 Est. Rev.	2021 Est. Rev.	Footnote(s)
State Survey and Certification of Health Care Providers and Suppliers (Title XVIII) Medicare	93.777	Department of Health and Human Services		6.5	6.5	6.5	2
To provide financial assistance to any State which is able and willing appropriate State agency that providers and suppliers of health care health and safety standards and conditions of participation.				•			
Performance Measures		<u>2019</u>	<u>2020</u>	<u>2021</u>			
Percentage of funding utilized in the budget period (Funding Utilized)	zation Ratio)	97%	3%	N/A			
The funding utilization ratio is used to measure the administrative compares the percentage of grant expenditure and encumbrance as percentage of budget period elapsed by the end of fiscal	•	0					
State Survey and Certification of Health Care Providers and Suppliers (Title XVIII) Medicare	93.777	Department of Health and Human Services		340.5	340.5	340.5	2, 6

To provide financial assistance to any State which is able and willing to determine through its State health agency or other appropriate State agency that providers and suppliers of health care services are in compliance with Federal regulatory health and safety standards and conditions of participation.

Performance Measures	<u>2019</u>	2020	<u>2021</u>
Percentage of funding utilized in the budget period (Funding Utilization Ratio)	103%	29%	N/A
The funding utilization ratio is used to measure the administrative efficiency of the gracompares the percentage of grant expenditure and encumbrance as of the fiscal year er percentage of budget period elapsed by the end of fiscal			

**Agency:** Department of Health Services

				2019	2020	2021
Grant/Project and Description	CFDA	Grantor	AFIS ID	Received	Est. Rev.	Est. Rev. Footnote(s)
State Survey and Certification of Health Care Providers and Suppliers (Title XVIII) Medicare	93.777	Department of Health and Human Services	HSA18015	1,260.2	1,260.2	1,260.2 2,6

To provide financial assistance to any State which is able and willing to determine through its State health agency or other appropriate State agency that providers and suppliers of health care services are in compliance with Federal regulatory health and safety standards and conditions of participation.

Performance Measures	<u>2019</u>	<u>2020</u>	<u>2021</u>
Percentage of funding utilized in the budget period (Funding Utilization Ratio)	103%	29%	N/A
The funding utilization ratio is used to measure the administrative efficiency of the gracompares the percentage of grant expenditure and encumbrance as of the fiscal year er percentage of budget period elapsed by the end of fiscal			

**Agency:** Department of Health Services

				2019	2020	2021	
Grant/Project and Description	CFDA	Grantor	AFIS ID	Received	Est. Rev.	Est. Rev. F	ootnote(s)
CSELS Partnerships: Enhancing Public Health laboratories	93.322	Department of Health and Human Services	HSA18016	10.0	10.0	10.0 <sup>2</sup>	2, 6

The activities under this cooperative agreement are aligned with the following Healthy People 2020 overarching objectives: Global Health, Environmental Health, Food Safety, Immunizations and Infectious Diseases, Sexually Transmitted Diseases, HIV, Health Communication and Health Information Technology, Preparedness, Public Health Infrastructure, and Occupational Safety and Health.

The major objective is to enhance and strengthen the work and functionality of public health laboratories both domestically and abroad. The overarching goal is to improve several aspects of public health laboratories. These areas include the following: improving public health laboratory infrastructure, increasing the capacity through workforce development, promoting quality laboratory practices, expanding and improving health security, promoting and supporting informatics, and enhancing communication linkages.

Performance Measures	<u>2019</u>	<u>2020</u>	<u>2021</u>
Percentage of funding utilized in the budget period (Funding Utilization Ratio)	N/A	0%	N/A
The funding utilization ratio is used to measure the administrative efficiency of the gracompares the percentage of grant expenditure and encumbrance as of the fiscal year enpercentage of budget period elapsed by the end of fiscal			

**Agency:** Department of Health Services

Grant/Project and Description	CFDA	Grantor	AFIS ID	2019 Received	2020 Est. Rev.	2021 Est. Rev.	Footnote(s)
Maternal and Child Health Services Block Grant to the States	93.994	Department of Health and Human Services	HSA18018	5,915.5	5,915.5	5,915.5	6
To enable States to maintain and strengthen their leadership in plann for pregnant women, mothers, infants, and children, children with sp providing health services for maternal and child health populations v	ecial health	care needs (CSHCN) and fa	amilies in				

Performance Measures	<u>2019</u>	<u>2020</u>	<u>2021</u>
Percentage of funding utilized in the budget period (Funding Utilization Ratio)	N/A	80%	80%
The funding utilization ratio is used to measure the administrative efficiency of the grant compares the percentage of grant expenditure and encumbrance as of the fiscal year end percentage of budget period elapsed by the end of fiscal			

### 

To provide financial assistance to any State which is able and willing to determine through its State health agency or other appropriate State agency that providers and suppliers of health care services are in compliance with Federal regulatory health and safety standards and conditions of participation.

Performance Measures	<u>2019</u>	2020	<u>2021</u>
Percentage of funding utilized in the budget period (Funding Utilization Ratio)	93%	25%	N/A
The funding utilization ratio is used to measure the administrative efficiency of the gr compares the percentage of grant expenditure and encumbrance as of the fiscal year e percentage of budget period elapsed by the end of fiscal			

**Agency:** Department of Health Services

				2019	2020	2021
Grant/Project and Description	CFDA	Grantor	AFIS ID	Received	Est. Rev.	Est. Rev. Footnote(s)
Maternal and Child Health Federal Consolidated Programs	93.110	Department of Health	HSA18020	97.7	97.7	97.7 6

To carry out special maternal and child health (MCH) projects of regional and national significance; to conduct training and research; to conduct genetic disease testing, counseling, and information development and dissemination programs; for grants relating to hemophilia without regard to age; and for the screening of newborns for sickle cell anemia, and other genetic disorders. and to support comprehensive hemophilia diagnostic and treatment centers. These grants are funded with a set-aside from the MCH Block grant program. SPRANS grants are funded with 15 percent of the Block Grant appropriation of up to \$600 million. When the appropriation exceeds \$600 million, 12.75 percent of the amount over \$600 million is set aside for the Community Integrated Service Systems grants. 15 percent of the balance remaining over \$600 million is also for SPRANS. The CISS program is to develop and expand the following: (1) Home visitation; (2) increased participation of obstetricians and pediatricians; (3) integrated service delivery systems; (4) maternal and child health centers for women and infants, under the direction of a not-for-profit hospital; (5) services for rural populations; and (6) community-based services for children with special health care needs in order to enhance or develop an integrated services system. In FY 2008 Congress first funded the Combating Autism Act program, which is for early detection, education and intervention activities on autism and other developmental disorders.

First funded in 2004, the Heritable Disorders Program is established to improve the ability of States to provide newborn and child screening for heritable disorders and affect the lives of all of the nation's infants and children. Newborn and child screening occur at intervals across the life span of every child. Newborn screening universally provides early identification and follow-up for treatment of infants affected by certain genetic, metabolic, hormonal and/or functional conditions. It is expected that newborn and child screening will expand as the capacity to screen for genetic and congenital conditions expands.

First funded in 2009, the Congenital Conditions program is established to provide information and support services to women and their families that have received a diagnosis for Down Syndrome, Spina Bifida, Dwarfism and other prenatally or postnatally diagnosed conditions.

Performance Measures	<u>2019</u>	<u>2020</u>	<u>2021</u>
Percentage of funding utilized in the budget period (Funding Utilization Ratio)	97%	56%	56%
The funding utilization ratio is used to measure the administrative efficiency of the gran compares the percentage of grant expenditure and encumbrance as of the fiscal year energer percentage of budget period elapsed by the end of fiscal			

**Agency:** Department of Health Services

Grant/Project and Description	CFDA	Grantor	AFIS ID	2019 Received	2020 Est. Rev.	2021 Est. Rev.	Footnote(s)
<b>Emergency Medical Services for Children</b>	93.127	Department of Health and Human Services	HSA18021	121.3	121.3	121.3	6
To support demonstration projects for the expansion and improvem need treatment for trauma or critical care.	nent of emerg	ency medical services for	children who				
Performance Measures		<u>2019</u>	<u>2020</u>	<u>2021</u>			
Percentage of funding utilized in the budget period (Funding Utili	zation Ratio)	44%	89%	89%			
The funding utilization ratio is used to measure the administrative compares the percentage of grant expenditure and encumbrance as percentage of budget period elapsed by the end of fiscal	•	•					
Senior Farmers Market Nutrition Program	10.576	Department of Agriculture	HSA18022	4.9	4.9	4.9	2, 6

(1) To provide fresh, nutritious, unprepared, locally grown fruits, vegetables, herbs and honey from farmers markets, roadside stands and community supported agriculture programs to low-income seniors, and (2) to increase the consumption of agricultural commodities by expanding, developing, or aiding in the development and expansion of domestic farmers markets, roadside stands, and community supported agriculture programs.

Performance Measures	<u>2019</u>	<u>2020</u>	<u>2021</u>
Percentage of funding utilized in the budget period (Funding Utilization Ratio)	N/A	7%	7%
The funding utilization ratio is used to measure the administrative efficiency of the gran compares the percentage of grant expenditure and encumbrance as of the fiscal year enceptage of budget period elapsed by the end of fiscal			

**Agency:** Department of Health Services

		-		2019	2020	2021
Grant/Project and Description	CFDA	Grantor	AFIS ID	Received	Est. Rev.	Est. Rev. Footnote(s)
WIC Farmers' Market Nutrition Program (FMNP)	10.572	Department of Agriculture	HSA18023	35.9	35.9	35.9 6
To provide fresh, nutritious, unprepared, locally grown fruits and veg children who participate in the Special Supplemental Nutrition Progra expand the awareness and use of farmers' markets and increase sales a	am for Wome	en, Infants and Childre		l		
Performance Measures		<u>2019</u>	<u>2020</u>	<u>2021</u>		
Percentage of funding utilized in the budget period (Funding Utiliza	tion Ratio)	67%	17%	17%		
The funding utilization ratio is used to measure the administrative et compares the percentage of grant expenditure and encumbrance as opercentage of budget period elapsed by the end of fiscal	•	0				
WIC Farmers' Market Nutrition Program (FMNP)	10.572	Department of	HSA18024	100.2	100.2	100.2 2,6

Agriculture

To provide fresh, nutritious, unprepared, locally grown fruits and vegetables from farmers markets to women, infants, and children who participate in the Special Supplemental Nutrition Program for Women, Infants and Children (WIC); and to expand the awareness and use of farmers' markets and increase sales at such markets.

Performance Measures	<u>2019</u>	<u>2020</u>	<u>2021</u>
Percentage of funding utilized in the budget period (Funding Utilization Ratio)	86%	9%	9%
The funding utilization ratio is used to measure the administrative efficiency of the gran compares the percentage of grant expenditure and encumbrance as of the fiscal year energer percentage of budget period elapsed by the end of fiscal			

**Agency:** Department of Health Services

**Motherhood and Infant Health Initiative Programs** 

				2019	2020	2021	
Grant/Project and Description	CFDA	Grantor	AFIS ID	Received	Est. Rev.	Est. Rev.	Footnote(s)
Senior Farmers Market Nutrition Program	10.576	Department of Agriculture	HSA18025	46.8	46.8	46.8	2, 6
(1) To provide fresh, nutritious, unprepared, locally grown fruits, ve roadside stands and community supported agriculture programs to lo of agricultural commodities by expanding, developing, or aiding in tarkets, roadside stands, and community supported agriculture programs.	ow-income sent the developme	niors, and (2) to increase	the consumption	on			
Performance Measures		<u>2019</u>	2020	2021			
Percentage of funding utilized in the budget period (Funding Utiliz	zation Ratio)	71%	1%	1%			
The funding utilization ratio is used to measure the administrative compares the percentage of grant expenditure and encumbrance as percentage of budget period elapsed by the end of fiscal	•	0					
Cooperative Agreements to Support State-Based Safe	93.946	Department of Health	HSA18026	32.6	32.6	32.6	6

and Human Services

To work with official public health agencies of States to: (1) establish and maintain State-specific, population-based surveillance of selected maternal behaviors that occur during pregnancy and the child's early infancy; and (2) generate State-specific data for planning and assessing perinatal health programs. Additionally, work with official public health agencies of States and localities to develop a multidisciplinary team of individuals dedicated to building the recipient's analytic capacity to use epidemiologic and surveillance data to address the health problems that affect its women, infants, and children. Prevention research activities related to women's health related to pregnancy, in vitro fertilization, pre-term delivery, and other reproductive health complications.

Performance Measures	<u>2019</u>	<u>2020</u>	<u>2021</u>
Percentage of funding utilized in the budget period (Funding Utilization Ratio)	N/A	56%	56%
The funding utilization ratio is used to measure the administrative efficiency of the gr compares the percentage of grant expenditure and encumbrance as of the fiscal year e percentage of budget period elapsed by the end of fiscal			

Federal Operating Budget Detail Page 757

**Agency:** Department of Health Services

				2019	2020	2021
Grant/Project and Description	CFDA	Grantor	AFIS ID	Received	Est. Rev.	Est. Rev. Footnote(s)
Grants to States to Support Oral Health Workforce Activities	93.236	Department of Health and Human Services	HSA18028	114.9	114.9	114.9 6

Grants to States to Support Oral Health Workforce Activities assists states to develop and implement innovative programs to address the dental workforce needs of designated dental health professional shortage areas.

Grants for Residency Training in Dental Public Health are no longer funded, but were supported under this CFDA and are now supported under Section 748 of the Patient Protection and Affordable Care Act of 2010.

Performance Measures	<u>2019</u>	<u>2020</u>	<u>2021</u>
Percentage of funding utilized in the budget period (Funding Utilization Ratio)	N/A	46%	46%
The funding utilization ratio is used to measure the administrative efficiency of the grand compares the percentage of grant expenditure and encumbrance as of the fiscal year en percentage of budget period elapsed by the end of fiscal			

### Affordable Care Act (ACA) Personal Responsibility Education 93.092 Department of Health and Human Services 4.7 4.7 4.7 4.7 4.7

The purpose of this program is to educate adolescents and young adults on both abstinence and contraception for the prevention of pregnancy and sexually transmitted infections, including HIV/AIDS. The Affordable Care Act was established and provided funding for this program through FY 2014.

Performance Measures	<u>2019</u>	<u>2020</u>	<u>2021</u>
Percentage of funding utilized in the budget period (Funding Utilization Ratio)	N/A	0%	N/A
The funding utilization ratio is used to measure the administrative efficiency of the gran compares the percentage of grant expenditure and encumbrance as of the fiscal year enceptage of budget period elapsed by the end of fiscal			

Federal Operating Budget Detail
Page 758

**Agency:** Department of Health Services

rigency. Department of French services							
Grant/Project and Description	CFDA	Grantor	AFIS ID	2019 Received	2020 Est. Rev.	2021	Footnote(s)
Grand Foject and Description	CFDA	Grantor	AFISID	Received	Est. Kev.	Est. Kev.	roothote(s)
Special Supplemental Nutrition Program for Women, Infants, and Children	10.557	Department of Agriculture	HSA18032	494.2	494.2	494.2	6
To provide low-income pregnant, breastfeeding and postpartum won determined to be at nutritional risk, supplemental nutritious foods, nu services at no cost. WIC also promotes breastfeeding as the feeding in	utrition educa	tion, and referrals to hea	alth and social				
education and promotes immunization and other aspects of healthy li	iving.	•					
The Food and Nutrition Service (FNS) makes funds available to part	icipating State	e health agencies and In-	dian Tribal				
Organizations (ITOs) that, in turn, distribute the funds to participatin	ig local agenc	ies. State and local agen	cies use WIC				

The Food and Nutrition Service (FNS) makes funds available to participating State health agencies and Indian Tribal Organizations (ITOs) that, in turn, distribute the funds to participating local agencies. State and local agencies use WIC funds to pay the costs of specified supplemental foods provided to WIC participants, and to pay for specified nutrition services and administration (NSA) costs, including the cost of nutrition assessments, blood tests for anemia, nutrition education, breastfeeding promotion and health care referrals.

Performance Measures	<u>2019</u>	<u>2020</u>	<u>2021</u>
Percentage of funding utilized in the budget period (Funding Utilization Ratio)	N/A	46%	46%
The funding utilization ratio is used to measure the administrative efficiency of the grant compares the percentage of grant expenditure and encumbrance as of the fiscal year end percentage of budget period elapsed by the end of fiscal			

Block Grants for Prevention and Treatment of Substance Abuse 93.959	Department of Health	HSA18034	235.0	235.0	235.0 2, 6
	and Human Services				

To provide financial assistance to States and Territories to support projects for the development and implementation of prevention, treatment and rehabilitation activities directed to the diseases of alcohol and drug abuse.

	C		
Performance Measures	<u>2019</u>	2020	<u>2021</u>
Percentage of funding utilized in the budget period (Funding Utilization Ratio)	N/A	75%	N/A
The funding utilization ratio is used to measure the administrative efficiency of the grant compares the percentage of grant expenditure and encumbrance as of the fiscal year end percentage of budget period elapsed by the end of fiscal			

Federal Operating Budget Detail Page 759

**Agency:** Department of Health Services

				2019	2020	2021
Grant/Project and Description	CFDA	Grantor	AFIS ID	Received	Est. Rev.	Est. Rev. Footnote(s)
Cooperative Agreements to Promote Adolescent Health through School-Based HIV/STD Prevention and School-Based Surveillance	93.079	Department of Health and Human Services	HSA18053	81.3	81.3	81.3 6

Funding will build the capacity of state, territorial, and local (STL) agencies and support the efforts of national, non-governmental organizations (NGO) to help school districts and schools develop and implement sustainable program activities to:

- 1) Reduce HIV infection and other STD among adolescents; and
- 2) Reduce disparities in HIV infection and other STD experienced by specific adolescent sub-populations.

It is also expected that applicants' activities will reinforce efforts to reduce teen pregnancy rates.

Performance Measures	<u>2019</u>	2020	<u>2021</u>
Percentage of funding utilized in the budget period (Funding Utilization Ratio)	N/A	86%	86%
The funding utilization ratio is used to measure the administrative efficiency of the gran compares the percentage of grant expenditure and encumbrance as of the fiscal year enceptage of budget period elapsed by the end of fiscal			

**Agency:** Department of Health Services

				2019	2020	2021
Grant/Project and Description	CFDA	Grantor	AFIS ID	Received	Est. Rev.	Est. Rev. Footnote(s)
WIC Grants To States (WGS)	10.578	Department of Agriculture	HSA18222	49.7	49.7	49.7 2,6

To provide grants to WIC State agencies to plan, design and implement WIC electronic benefit transfer (EBT) systems so that Program benefits can be provided electronically. To provide grants to WIC State agencies to fund, implement, and evaluate innovative technology projects that improve WIC services. To provide grants to WIC State agencies to plan, design, implement, enhance or transfer management information (MIS) systems. Please note the following grant activities:

- 1. WIC EBT Amendments (non-competitive). Grant funds for WIC EBT amendments are provided to WIC State agencies to support on-going EBT planning or implementation projects. These projects were originally funded through a competitive process using WIC technology or American Recovery and Reinvestment Act funds. Many WIC State agencies received only partial funding in their original grant award and amendments provide the additional funds needed to ensure all activities are completed and projects are successful.
- 2. WIC EBT Implementation (non-competitive). Implementation grant funds are provided to WIC State agencies to enhance and modify current management information systems to support EBT, conduct cost evaluations, and develop retailer management plans.
- 3. WIC State Agency Model (SAM) Amendments (non-competitive). Grant funds for WIC SAM amendments are provided to support WIC State agencies that are either part of the original SAM consortia, or those that need additional funding to complete implementation of a SAM transfer system. These funds are used by WIC State agencies for implementation completion as well as system enhancements through the SAM user group process.
- 4. WIC EBT Planning Grants (non-competitive). EBT Planning grants funds are provided to WIC State agencies to assess the feasibility of EBT for their State, as well as to perform a cost analysis to verify EBT affordability. The planning process is a WIC requirement prior to EBT implementation and looks at WIC Information System capabilities, retailer capabilities, and baseline paper cost compared to EBT operational cost within the State to better prepare for the challenges of EBT implementation. WIC State agencies must analyze both on-line and off-line EBT technologies to assess the most cost-effective solution.
- 5. WIC Technical Innovation Grants (competitive). WIC Technical Innovation grant funds are provided to WIC State agencies for the development of standardized reporting, retailer certification test scripts, and development of a web-based Internet system that will allow WIC participants to access grocer's websites, select WIC approved foods and purchase them with their EBT card from the convenience of their homes.
- 6. WIC SAM Transfers Grants (non-competitive). SAM Transfer grant funds are provided to WIC State agencies that have completed their planning activities, and have an approved Alternatives Analysis document that justifies a SAM as their choice of system transfer. Funds are used for implementation activities.

**Agency:** Department of Health Services

				2019	2020	2021
Grant/Project and Description	CFDA	Grantor	AFIS ID	Received	Est. Rev.	Est. Rev. Footnote(s)
WIC Grants To States (WGS)	10.578	Department of Agriculture	HSA18222	49.7	49.7	49.7 <sup>2,6</sup>

- 7. WIC MIS Amendments (non-competitive). Grant funds for WIC MIS amendments are provided to support WIC State agencies that have already received grant funding for their MIS projects. This includes planning for and transferring of an existing system, or developing a new system.
- 8. WIC MIS Implementation (non-competitive). WIC MIS Implementation grant funds are provided to WIC State agencies that are implementing a new MIS, or are upgrading/enhancing their current MIS. Activities included are design and development, testing, training and data conversion.
- 9. WIC MIS Planning (non-competitive). WIC MIS Planning grant funds are provided to WIC State agencies to assess their current system, complete a feasibility study and cost analysis as well as prepare a Request for Proposal for an implementation contractor.

To provide grants to WIC State agencies that improve and/or enhance nutrition services of the WIC program. WIC awards State agencies the following grants:

- 1. WIC Breastfeeding Peer Counseling Funds (discretionary). WIC Breastfeeding Peer Counseling Funds are intended to enable State agencies to implement or maintain effective breastfeeding peer counselor programs. Combining peer counseling with the on-going breastfeeding promotion efforts in WIC agencies has the potential to significantly impact breastfeeding rates among WIC participants. The Food and Nutrition Service's long-range vision is to institutionalize peer counseling as a core service in WIC.
- 2. WIC Special Projects Grants (discretionary). WIC Special Projects Grants are awarded to state agencies for special State projects of regional or national significance to improve the services of the program. Current projects focused on FNS' Revitalizing Quality Nutrition Services (RQNS) in WIC initiatives. The goal is to improve and strengthen the effectiveness of WIC nutrition services. Full grants are awarded to States to evaluate ongoing initiatives aimed at improving these services. Full Project grants and WIC Concept Papers grants are awarded to States under the WIC Special Project Funds.

Performance Measures	<u>2019</u>	<u>2020</u>	<u>2021</u>
Percentage of funding utilized in the budget period (Funding Utilization Ratio)	101%	14%	N/A
The funding utilization ratio is used to measure the administrative efficiency of the grant. compares the percentage of grant expenditure and encumbrance as of the fiscal year end percentage of budget period elapsed by the end of fiscal			

**Agency:** Department of Health Services

				2019	2020	2021
Grant/Project and Description	CFDA	Grantor	AFIS ID	Received	Est. Rev.	Est. Rev. Footnote(s)
State Administrative Matching Grants for the Supplemental Nutrition Assistance Program	10.561	Department of Agriculture	HSA18977	9,526.5	9,526.5	9,526.5 6

To provide Federal financial aid to State agencies for costs incurred to operate the Supplemental Nutrition Assistance Program (SNAP).

SNAP Nutrition Education Grant Program funds support the Nutrition Education and Obesity Prevention Grant Program, which was established by Section 241 of the Healthy, Hunger-Free Kids Act of 2010.

SNAP Employment and Training (E&T) funds provide grants to States to provide E&T education to assist SNAP participants in finding work. An E&T program may consist of many different types of components, including but not limited to: independent job search; job search training and support; workfare; educational programs to improve employability; work experience or training to improve employability; other employment oriented activities (e.g., job placement, supported work experience, WIA services); and self–employment training.

Performance Measures	2019	2020	<u>2021</u>
Percentage of funding utilized in the budget period (Funding Utilization Ratio)	N/A	39%	39%
The funding utilization ratio is used to measure the administrative efficiency of the gracompares the percentage of grant expenditure and encumbrance as of the fiscal year enpercentage of budget period elapsed by the end of fiscal			

**Agency:** Department of Health Services

				2019	2020	2021
Grant/Project and Description	CFDA	Grantor	AFIS ID	Received	Est. Rev.	Est. Rev. Footnote(s)
Special Supplemental Nutrition Program for Women, Infants, and Children	10.557	Department of Agriculture	HSA18978	14,012.5	14,012.5	14,012.5 2,6

To provide low-income pregnant, breastfeeding and postpartum women, infants, and children to age five who have been determined to be at nutritional risk, supplemental nutritious foods, nutrition education, and referrals to health and social services at no cost. WIC also promotes breastfeeding as the feeding method of choice for infants, provides substance abuse education and promotes immunization and other aspects of healthy living.

The Food and Nutrition Service (FNS) makes funds available to participating State health agencies and Indian Tribal Organizations (ITOs) that, in turn, distribute the funds to participating local agencies. State and local agencies use WIC funds to pay the costs of specified supplemental foods provided to WIC participants, and to pay for specified nutrition services and administration (NSA) costs, including the cost of nutrition assessments, blood tests for anemia, nutrition education, breastfeeding promotion and health care referrals.

Performance Measures	<u>2019</u>	<u>2020</u>	<u>2021</u>
Percentage of funding utilized in the budget period (Funding Utilization Ratio)	97%	36%	N/A
The funding utilization ratio is used to measure the administrative efficiency of the gracompares the percentage of grant expenditure and encumbrance as of the fiscal year er percentage of budget period elapsed by the end of fiscal			

**Agency:** Department of Health Services

				2019	2020	2021
Grant/Project and Description	CFDA	Grantor	AFIS ID	Received	Est. Rev.	Est. Rev. Footnote(s)
Special Supplemental Nutrition Program for Women, Infants, and Children	10.557	Department of Agriculture	HSA18979	17,144.0	17,144.0	17,144.0 <sup>2, 6</sup>

To provide low-income pregnant, breastfeeding and postpartum women, infants, and children to age five who have been determined to be at nutritional risk, supplemental nutritious foods, nutrition education, and referrals to health and social services at no cost. WIC also promotes breastfeeding as the feeding method of choice for infants, provides substance abuse education and promotes immunization and other aspects of healthy living.

The Food and Nutrition Service (FNS) makes funds available to participating State health agencies and Indian Tribal Organizations (ITOs) that, in turn, distribute the funds to participating local agencies. State and local agencies use WIC funds to pay the costs of specified supplemental foods provided to WIC participants, and to pay for specified nutrition services and administration (NSA) costs, including the cost of nutrition assessments, blood tests for anemia, nutrition education, breastfeeding promotion and health care referrals.

Performance Measures	<u>2019</u>	<u>2020</u>	<u>2021</u>
Percentage of funding utilized in the budget period (Funding Utilization Ratio)	86%	23%	N/A
The funding utilization ratio is used to measure the administrative efficiency of the gracompares the percentage of grant expenditure and encumbrance as of the fiscal year enpercentage of budget period elapsed by the end of fiscal			

**Agency:** Department of Health Services

Grant/Project and Description	CFDA	Grantor	AFIS ID	2019 Received	2020 Est. Rev.	2021 Est. Rev.	Footnote(s)
Family Violence Prevention and Services/Battered Women's Shelters_Grants to States and Indian Tribes	93.671	Department of Health and Human Services		1,384.8	1,384.8	1,384.8	6
To assist States and Native American Tribes (including Alaska Nati to increase public awareness about, and primary and secondary prev violence; and assist States and Tribes in efforts to provide immedia violence, domestic violence, or dating violence, and their dependent	vention of far ate shelter and	nily violence, domestic v	iolence, and datin	ng			
Performance Measures		<u>2019</u>	<u>2020</u>	2021			
Percentage of funding utilized in the budget period (Funding Utilized)	zation Ratio)	N/A	65%	65%			
The funding utilization ratio is used to measure the administrative compares the percentage of grant expenditure and encumbrance as percentage of budget period elapsed by the end of fiscal	•	C					
Food Safety Cooperative Agreements	10.479	Department of	HSA19007	156.8	156.8	156.8	6

Agriculture

To reduce the incidence of foodborne illnesses associated with meat, poultry, and egg products and to protect the food supply. FSIS is authorized to use cooperative agreements to reflect a relationship between FSIS and cooperators to carry out educational programs or special studies to improve the safety of the nation's food supply. Also, FSIS has been directed to further develop the Food Emergency Response Network, a network of Federal, state and local laboratories that provides the nation the analytic capabilities and capacity it needs to cope with agents threatening the food supply.

Performance Measures	<u>2019</u>	2020	<u>2021</u>
Percentage of funding utilized in the budget period (Funding Utilization Ratio)	N/A	68%	68%
The funding utilization ratio is used to measure the administrative efficiency of the gran compares the percentage of grant expenditure and encumbrance as of the fiscal year energer percentage of budget period elapsed by the end of fiscal			

**Agency:** Department of Health Services

Grant/Project and Description	CFDA	Grantor	AFIS ID	2019 Received	2020 Est. Rev.	2021 Est. Rev.	Footnote(s)
Affordable Care Act (ACA) Abstinence Education Program	93.235	Department of Health and Human Services	HSA19009	834.0	834.0	834.0	6
To enable States to provide abstinence education, and at the option and adult supervision to promote abstinence from sexual activity, we children out-of-wedlock. The Affordable Health Care Act (ACA) and	ith a focus o	n those groups which are m	ost likely to bear				
Performance Measures		<u>2019</u>	2020	2021			

Percentage of funding utilized in the budget period (Funding Utilization Ratio) N/A 53% 53%

The funding utilization ratio is used to measure the administrative efficiency of the grant. The ratio compares the percentage of grant expenditure and encumbrance as of the fiscal year end with the percentage of budget period elapsed by the end of fiscal

Maternal and Child Health Services Block Grant to the States	93.994	Department of Health	HSA19011	1,789.7	1,789.7	1,789.7 <sup>2, 6</sup>
		and Human Services				

To enable States to maintain and strengthen their leadership in planning, promoting, coordinating and evaluating health care for pregnant women, mothers, infants, and children, children with special health care needs (CSHCN) and families in providing health services for maternal and child health populations who do not have access to adequate health care.

Performance Measures	<u>2019</u>	<u>2020</u>	<u>2021</u>
Percentage of funding utilized in the budget period (Funding Utilization Ratio)	N/A	49%	49%
The funding utilization ratio is used to measure the administrative efficiency of the gran compares the percentage of grant expenditure and encumbrance as of the fiscal year energer percentage of budget period elapsed by the end of fiscal			

Federal Operating Budget Detail Page 767

**Agency:** Department of Health Services

Grant/Project and Description	CFDA	Grantor	AFIS ID	2019 Received	2020 Est. Rev.	2021 Est. Rev.	Footnote(s)	
Preventive Health Services_Sexually Transmitted Diseases Control Grants	93.977	Department of Health and Human Services	HSA19012	346.3	346.3	346.3	6	
To reduce morbidity and mortality by preventing cases and complications of sexually transmitted diseases (STD). Project grants under Section 318c awarded to State and local health departments emphasize the development and implementation of nationally uniform prevention and control programs which focus on disease intervention activities designed to reduce the incidence of these diseases, with applied research, demonstration, and public and professional education activities supporting these basic program activities authorized under Section 318b of the Public Health Service Act.								
Performance Measures		<u>2019</u>	<u>2020</u>	<u>2021</u>				
Percentage of funding utilized in the budget period (Funding Utilized)	zation Ratio)	) N/A	21%	21%				
The funding utilization ratio is used to measure the administrative compares the percentage of grant expenditure and encumbrance as								

#### **Grants to States for Loan Repayment Program**

percentage of budget period elapsed by the end of fiscal

93.165 Department of Health and Human Services

HSA19014 519.4

519.4 519.4 <sup>2, 6</sup>

To increase the availability of primary health care in health professional shortage areas (HPSAs) by assisting States in operating programs for the repayment of educational loans of health professionals in return for their practice in HPSAs.

Performance Measures	<u>2019</u>	<u>2020</u>	<u>2021</u>
Percentage of funding utilized in the budget period (Funding Utilization Ratio)	N/A	52%	52%
The funding utilization ratio is used to measure the administrative efficiency of the gracompares the percentage of grant expenditure and encumbrance as of the fiscal year er percentage of budget period elapsed by the end of fiscal			

**Agency:** Department of Health Services

Grant/Project and Description	CFDA	Grantor	AFIS ID	2019 Received	2020 Est. Rev.	2021 Est. Rev. Footnote(s
Family Planning_Services	93.217	Department of Health and Human Services	HSA19015	87.9	87.9	87.9 <sup>2, 6</sup>
To provide educational, counseling, comprehensive medical and soci determine the number and spacing of their children, and by so doing promote the health of mothers, families and children.		•	•			
Performance Measures		<u>2019</u>	2020	<u>2021</u>		
Percentage of funding utilized in the budget period (Funding Utiliza	ation Ratio)	N/A	10%	10%		
The funding utilization ratio is used to measure the administrative e compares the percentage of grant expenditure and encumbrance as a percentage of budget period elapsed by the end of fiscal	•	0				
Preventive Health and Health Services Block Grant	93.991	Department of Health	HSA19016	984.2	984.2	984.2 6

and Human Services

To provide States with the resources to improve the health status of the population of each grantee by: (A) conducting activities leading to the accomplishment of the most current Healthy People objectives for the nation; (B) rapidly responding to emerging health threats; (C) providing emergency medical services excluding most equipment purchases; (D) providing services for sex offense victims including prevention activities; and (E) coordinating related administration, education, monitoring and evaluation activities.

Performance Measures	<u>2019</u>	<u>2020</u>	<u>2021</u>
Percentage of funding utilized in the budget period (Funding Utilization Ratio)	N/A	51%	51%
The funding utilization ratio is used to measure the administrative efficiency of the gran compares the percentage of grant expenditure and encumbrance as of the fiscal year end percentage of budget period elapsed by the end of fiscal			

Federal Operating Budget Detail
Page 769

**Agency:** Department of Health Services

**Suppliers (Title XVIII) Medicare** 

Grant/Project and Description	CFDA	Grantor	AFIS ID	2019 Received	2020 Est. Rev.	2021 Est. Rev. Footnote(s)
State Survey and Certification of Health Care Providers and Suppliers (Title XVIII) Medicare	93.777	Department of Health and Human Services	HSA19018	2,656.9	2,656.9	2,656.9 6
To provide financial assistance to any State which is able and willing appropriate State agency that providers and suppliers of health care health and safety standards and conditions of participation.	_	•	~ .			
Performance Measures		<u>2019</u>	2020	<u>2021</u>		
Percentage of funding utilized in the budget period (Funding Utiliz	zation Ratio)	N/A	110%	110%		
The funding utilization ratio is used to measure the administrative compares the percentage of grant expenditure and encumbrance as percentage of budget period elapsed by the end of fiscal	•	<u> </u>				
State Survey and Certification of Health Care Providers and	93.777	Department of Health	HSA19019	691.7	691.7	691.7 <sup>6</sup>

and Human Services

To provide financial assistance to any State which is able and willing to determine through its State health agency or other appropriate State agency that providers and suppliers of health care services are in compliance with Federal regulatory health and safety standards and conditions of participation.

Performance Measures	2019	<u>2020</u>	<u>2021</u>
Percentage of funding utilized in the budget period (Funding Utilization Ratio)	N/A	69%	69%
The funding utilization ratio is used to measure the administrative efficiency of the gracompares the percentage of grant expenditure and encumbrance as of the fiscal year en percentage of budget period elapsed by the end of fiscal			

Federal Operating Budget Detail Page 770

**Agency:** Department of Health Services

				2019	2020	2021
Grant/Project and Description	CFDA	Grantor	AFIS ID	Received	Est. Rev.	Est. Rev. Footnote(s)
State Survey and Certification of Health Care Providers and Suppliers (Title XVIII) Medicare	93.777	Department of Health and Human Services	HSA19020	189.5	189.5	189.5 6

To provide financial assistance to any State which is able and willing to determine through its State health agency or other appropriate State agency that providers and suppliers of health care services are in compliance with Federal regulatory health and safety standards and conditions of participation.

Performance Measures	<u>2019</u>	<u>2020</u>	<u>2021</u>
Percentage of funding utilized in the budget period (Funding Utilization Ratio)	N/A	69%	69%
The funding utilization ratio is used to measure the administrative efficiency of the gracompares the percentage of grant expenditure and encumbrance as of the fiscal year enpercentage of budget period elapsed by the end of fiscal			

**Agency:** Department of Health Services

				2019	2020	2021
Grant/Project and Description	CFDA	Grantor	AFIS ID	Received	Est. Rev.	Est. Rev. Footnote(s)
Injury Prevention and Control Research and State and Community Based Programs	93.136	Department of Health and Human Services	HSA19024	72.4	72.4	72.4 <sup>2,6</sup>

RESEARCH GRANTS: (1) To support injury control research on priority issues; (2) to integrate aspects of engineering, public health, behavioral sciences, medicine, engineering, health policy, economics and other disciplines in order to prevent and control injuries more effectively; (3) to rigorously apply and evaluate current and new interventions, methods, and strategies that focus on the prevention and control of injuries; (4) to stimulate and support Injury Control Research Centers (ICRCs) in academic institutions which will develop a comprehensive and integrated approach to injury control research and training; and (5) to bring the knowledge and expertise of ICRCs to bear on the development of effective public health programs for injury control. STATE AND COMMUNITY PROGRAM GRANTS/COOPERATIVE AGREEMENTS: (1) To develop and evaluate new methods or to evaluate existing methods and techniques used in injury surveillance by public health agencies; and (2) to develop, expand, or improve injury control programs to reduce morbidity, mortality, severity, disability, and cost from injuries.

Performance Measures	<u>2019</u>	<u>2020</u>	<u>2021</u>
Percentage of funding utilized in the budget period (Funding Utilization Ratio)	N/A	10%	10%
The funding utilization ratio is used to measure the administrative efficiency of the gracompares the percentage of grant expenditure and encumbrance as of the fiscal year en percentage of budget period elapsed by the end of fiscal			

**Agency:** Department of Health Services

				2019	2020	2021
Grant/Project and Description	CFDA	Grantor	AFIS ID	Received	Est. Rev.	Est. Rev. Footnote(s)
State Indoor Radon Grants	66.032	Environmental Protection Agency	HSA19026	79.9	79.9	79.9 2,6

Title III of the Toxic Substances Control Act (TSCA), the Indoor Radon Abatement Act (IRAA), Section 306, authorizes EPA to assist States and Federally Recognized Indian Tribes to develop and implement programs to assess and mitigate radon-related lung cancer risk. In FY 2013 EPA will encourage state and tribal grant recipients to work collaboratively with their (non-EPA) Federal Departments and Agencies participating in the Federal Radon Action Plan (FRAP) - http://www.epa.gov/radon/action\_plan.html.

Projects should also focus on addressing environmental justice (EJ) concerns in communities. EJ is the fair treatment and meaningful involvement of all people regardless of race, color, national origin, or income with respect to the development, implementation, and enforcement of environmental laws, regulations, and policies.

Funding Priority - Fiscal Year 2013: In FY 2013 the State Indoor Radon Grant (SIRG) program will continue to emphasize radon risk reduction through increased action by home buyers and sellers, homeowners, real estate professionals, radon services professionals, homebuilders, tribes, non-governmental organizations, Federal, state and local governments, and non-governmental organizations. Projects funded by SIRG should focus on achieving the following outcomes:

- Homes built to include radon-reducing features, especially in high-radon potential areas,
- Reducing radon in existing homes to below 4pCi/L through mitigation, and
- Building new schools to include radon-reducing features, and reducing radon in existing schools to below 4pCi/L.

To achieve these outcomes and increase results, the SIRG program aims to: (1) improve the effectiveness of state-local/tribal radon programs; (2) focus on high radon potential areas, especially for new home building, building code adoption, and green and healthy homes programs; (3) encourage testing and mitigation within residential property transfers; and (4) encourage SIRG recipients to be strategic in their risk reduction efforts e.g., utilizing results date and information, by institutionalizing risk reduction practices and policies, and utilizing best practices.

**Agency:** Department of Health Services

Grant/Project and Description	CFDA	Grantor	AFIS ID	2019 Received	2020 Est. Rev.	2021 Est. Rev.	Footnote(s)
State Indoor Radon Grants	66.032	Environmental Protection Agency	HSA19026	79.9	79.9	79.9	2, 6
Performance Measures		<u>2019</u>	<u>2020</u>	<u>2021</u>			
Percentage of funding utilized in the budget period (Funding Utiliz	ation Ratio)	N/A	92%	92%			
The funding utilization ratio is used to measure the administrative e compares the percentage of grant expenditure and encumbrance as percentage of budget period elapsed by the end of fiscal	•	•					
Special Supplemental Nutrition Program for Women, Infants, and Children	10.557	Department of Agriculture	HSA19028	18,366.8	18,366.8	18,366.8	6

To provide low-income pregnant, breastfeeding and postpartum women, infants, and children to age five who have been determined to be at nutritional risk, supplemental nutritious foods, nutrition education, and referrals to health and social services at no cost. WIC also promotes breastfeeding as the feeding method of choice for infants, provides substance abuse education and promotes immunization and other aspects of healthy living.

The Food and Nutrition Service (FNS) makes funds available to participating State health agencies and Indian Tribal Organizations (ITOs) that, in turn, distribute the funds to participating local agencies. State and local agencies use WIC funds to pay the costs of specified supplemental foods provided to WIC participants, and to pay for specified nutrition services and administration (NSA) costs, including the cost of nutrition assessments, blood tests for anemia, nutrition education, breastfeeding promotion and health care referrals.

Performance Measures	<u>2019</u>	<u>2020</u>	<u>2021</u>
Percentage of funding utilized in the budget period (Funding Utilization Ratio)	N/A	93%	93%
The funding utilization ratio is used to measure the administrative efficiency of the gran compares the percentage of grant expenditure and encumbrance as of the fiscal year energer percentage of budget period elapsed by the end of fiscal			

**Agency:** Department of Health Services

				2019	2020	2021
Grant/Project and Description	CFDA	Grantor	AFIS ID	Received	Est. Rev.	Est. Rev. Footnote(s)
State Survey and Certification of Health Care Providers and Suppliers (Title XVIII) Medicare	93.777	Department of Health and Human Services	HSA19030	109.0	109.0	109.0 6

To provide financial assistance to any State which is able and willing to determine through its State health agency or other appropriate State agency that providers and suppliers of health care services are in compliance with Federal regulatory health and safety standards and conditions of participation.

Performance Measures	<u>2019</u>	<u>2020</u>	<u>2021</u>
Percentage of funding utilized in the budget period (Funding Utilization Ratio)	N/A	91%	91%
The funding utilization ratio is used to measure the administrative efficiency of the gran compares the percentage of grant expenditure and encumbrance as of the fiscal year energetic percentage of budget period elapsed by the end of fiscal			

**Agency:** Department of Health Services

				2019	2020	2021
Grant/Project and Description	CFDA	Grantor	AFIS ID	Received	Est. Rev.	Est. Rev. Footnote(s)
Special Supplemental Nutrition Program for Women, Infants, and Children	10.557	Department of Agriculture	HSA19031	39,904.5	39,904.5	39,904.5 <sup>2,6</sup>

To provide low-income pregnant, breastfeeding and postpartum women, infants, and children to age five who have been determined to be at nutritional risk, supplemental nutritious foods, nutrition education, and referrals to health and social services at no cost. WIC also promotes breastfeeding as the feeding method of choice for infants, provides substance abuse education and promotes immunization and other aspects of healthy living.

The Food and Nutrition Service (FNS) makes funds available to participating State health agencies and Indian Tribal Organizations (ITOs) that, in turn, distribute the funds to participating local agencies. State and local agencies use WIC funds to pay the costs of specified supplemental foods provided to WIC participants, and to pay for specified nutrition services and administration (NSA) costs, including the cost of nutrition assessments, blood tests for anemia, nutrition education, breastfeeding promotion and health care referrals.

Performance Measures	<u>2019</u>	<u>2020</u>	<u>2021</u>
Percentage of funding utilized in the budget period (Funding Utilization Ratio)	N/A	94%	94%
The funding utilization ratio is used to measure the administrative efficiency of the gracompares the percentage of grant expenditure and encumbrance as of the fiscal year e percentage of budget period elapsed by the end of fiscal			

**Agency:** Department of Health Services

				2019	2020	2021
Grant/Project and Description	CFDA	Grantor	AFIS ID	Received	Est. Rev.	Est. Rev. Footnote(s)
Cooperative Agreements to States/Territories for the Coordination and Development of Primary Care Offices	93.130	Department of Health and Human Services	HSA19036	24.4	24.4	24.4 2,6

To coordinate local, State, and Federal resources contributing to primary care service delivery and workforce issues in the State to meet the needs of medically-underserved populations through health centers and other community-based providers of comprehensive primary care and the retention, recruitment, and oversight of health professions for medically underserved populations.

Performance Measures	<u>2019</u>	2020	<u>2021</u>
Percentage of funding utilized in the budget period (Funding Utilization Ratio)	N/A	13%	13%
The funding utilization ratio is used to measure the administrative efficiency of the gr compares the percentage of grant expenditure and encumbrance as of the fiscal year e percentage of budget period elapsed by the end of fiscal			

**Agency:** Department of Health Services

Grant/Project and Description	CFDA Grantor	AFIS ID	2019 Received	2020 Est. Rev.	2021 Est. Rev. Footnote(s)
	Total (Available/Received)	-	202,894.9	202,894.9	202,894.9
	2019 Uses of Funds				
	FTE		288.1		
	Personal Services		16,230.6		
	Employee-Related Expenditures		6,397.6		
	All Other Operating Expenditures		178,901.8		
	Subtotal		201,530.0		
	Land Acquisition and Capital Projects		0.0		
	Pass-Through Funds		0.0		
	<b>Total Uses of Funds</b>		201,530.0		

Agency: Governor's Office of Highway Safety

Grant/Project and Description	CFDA	Grantor	AFIS ID	2019 Received	2020 Est. Rev.	2021 Est. Rev.	Footnote(s)
State and Community Highway Safety	20.600	Department of Transportation	200200	658.0	600.0	600.0	2, 6
To provide a coordinated national highway safety program to red	uce traffic crashe	es, deaths, injuries, and	property damage	e.			
Performance Measures		<u>2019</u>	2020	<u>2021</u>			
Contracts negotiated, written, and executed.							
Data collected from actual proposals received.							
State and Community Highway Safety	20.600	Department of Transportation	200300	369.2	375.0	375.0	2, 6
To provide a coordinated national highway safety program to red	uce traffic crashe	es, deaths, injuries, and	property damage	2.			
Performance Measures		<u>2019</u>	2020	<u>2021</u>			
Contracts negotiated, written, and executed.							
Data collected from actual proposals received.							
State and Community Highway Safety	20.600	Department of Transportation	200500	3,764.6	4,200.0	4,200.0	2, 6
To provide a coordinated national highway safety program to red	uce traffic crashe	es, deaths, injuries, and	property damage	e.			
Performance Measures		<u>2019</u>	<u>2020</u>	<u>2021</u>			
Decrease total fatality rate per 100 million vehicle miles travele calendar base average.	d using a 3 year						
Crash data compiled for calendar year from Arizona Dept. of To	ransportation, Tra	affic Records Section.					

Agency: Governor's Office of Highway Safety

Grant/Project and Description	CFDA	Grantor	AFIS ID	2019 Received	2020 Est. Rev.	2021 Est. Rev. I	Footnote(s)
National Priority Safety Programs	20.616	Department of Transportation	405010, 405020,405030, 405040,405060, 405070	4,507.7	4,435.5	4,400.0	6
To ancourage States to address national priorities for re	aduaina highway daatha an	d injuries through east	ment protection				

To encourage States to address national priorities for reducing highway deaths and injuries through occupant protection programs, state traffic safety information system improvements, impaired driving countermeasures, passage of effective laws to reduce distracted driving, implementation of motorcyclist safety programs, and the implementation of graduated driving licensing laws.

Performance Measures 2019 2020 2021

To reduce and minimize alcohol and drug impaired driving fatalities.

Arizona GOHS funds and supports training of law enforcement officers in the detection of alcohol and drug impaired drivers with Drug Recognition Experts (DRE), Advanced Roadside Impaired Driving Enforcement (ARIDE) and Field Sobriety Testing (SFST/HGN), P

Agency: Governor's Office of Highway Safety

				2019	2020	2021
Grant/Project and Description	CFDA	Grantor	AFIS ID	Received	Est. Rev.	Est. Rev. Footnote(s)
National Highway Traffic Safety Administration (NHTSA)	20.614	Department of	40508	461.9	211.0	0.0 2,6
Discretionary Safety Grants		Transportation				

(1) Conduct research on all phases of highway safety and traffic conditions, including accident causation, highway or driver characteristics, communications, and emergency care; (2) Conduct ongoing research into driver behavior and its effect on traffic safety; (3) Conduct research on, launch initiatives to counter, and conduct demonstration projects on fatigued driving by drivers of motor vehicles and distracted driving in such vehicles, including the effect of electronic devices and other factors have on driving; (4) Conduct training or education programs in cooperation with other federal departments and agencies, States, private sector persons, highway safety personnel, and law enforcement personnel; (5) Conduct research on, and evaluate the effectiveness of, traffic safety countermeasures, including seat belts and impaired driving initiatives; (6) Conduct research on, evaluate, and develop best practices related to driver education programs (including driver education curricula, instructor training and certification, program administration and delivery mechanisms) and make recommendations for harmonizing driver education and multistage graduated licensing systems; (7) Conduct research, training, and education programs related to older drivers; (8) Conduct demonstration projects; and (9) Conduct research, training, and programs relating to motorcycle safety, including impaired operating and conduct safety research into drugs and driving behavior.

<u>Performance Measures</u> <u>2019</u> <u>2020</u> <u>2021</u>

To minimize pedestrian and bicyclist fatalities with focused education and enforcement efforts in the State of Arizona.

Pedestrian and bicyclist focus education and enforcement efforts for State of Arizona. GOHS to continue to expand bike rodeos and helmet use and increase citations in cities and counties with jay walking ordinances.

Agency: Governor's Office of Highway Safety

Grant/Project and Description	CFDA Grantor	AFIS ID	2019 Received	2020 Est. Rev.	2021 Est. Rev. Footnote(s)
	Total (Available/Received)	Total (Available/Received)			9,575.0
	2019 Uses of Funds	2019 Uses of Funds			
	FTE		12.0	•	
	Personal Services		624.2 244.9		
	Employee-Related Expenditures				
	All Other Operating Expenditures		1,409.7		
	Subtotal				
	Land Acquisition and Capital Projects		0.0		
	Pass-Through Funds		6,735.7		
	<b>Total Uses of Funds</b>		9,014.5		

**Agency:** Department of Homeland Security

				2019	2020	2021
Grant/Project and Description	CFDA	Grantor	AFIS ID	Received	Est. Rev.	Est. Rev. Footnote(s)
Homeland Security Grant Program	97.067	Department of Homeland Security	150001	337.1	0.0	0.0 2, 6, 8

FY 2012 HSGP and THSGP provide grant funding to assist state and local governments in obtaining the resources required to support the National Preparedness Goal's (NPG's) associated mission areas and core capabilities. FY 2012 THSGP provides funding directly to eligible tribes to help strengthen the nation against risks associated with potential terrorist attacks. The FY 2012 HSGP is comprised of three interconnected grant programs:

- State Homeland Security Program (SHSP): SHSP supports the implementation of State Homeland Security Strategies to address the identified planning, organization, equipment, training, and exercise needs to prevent, protect against, mitigate, respond to, and recover from acts of terrorism and other catastrophic events.
- Urban Areas Security Initiative (UASI): The UASI program addresses the unique planning, organization, equipment, training, and exercise needs of high-threat, high-density Urban Areas, and assists them in building an enhanced and sustainable capacity to prevent, protect against, mitigate, respond to, and recover from acts of terrorism.
- Operation Stonegarden (OPSG): OPSG supports enhanced cooperation and coordination among local, tribal, territorial, State, and Federal law enforcement agencies in a joint mission to secure the United States' borders along routes of ingress from international borders to include travel corridors in States bordering Mexico and Canada, as well as States and territories with international water borders.

All three programs are founded on risk-driven, capabilities-based strategic plans. These strategic plans outline capability requirements and inform how available funding may be applied to manage risk. For these plans to be effective, government officials and elected leaders, working with the whole community, must consider how to sustain current capability levels and address potential shortfalls to prevent, protect, mitigate, respond to, and recover from disasters.

The FY 2013 HSGP plays an important role in the implementation of the National Preparedness System (NPS) by supporting the building, sustainment, and delivery of core capabilities essential to achieving the National Preparedness Goal (NPG) of a secure and resilient Nation. Delivering core capabilities requires the combined effort of the whole community, rather than the exclusive effort of any single organization or level of government. The FY 2013 HSGP's allowable costs support efforts to build and sustain core capabilities across the Prevention, Protection, Mitigation, Response, and Recovery mission areas by setting the following priorities and objectives:

Priority One: Implementation of the NPS and a Whole Community Approach to Homeland Security and Emergency Management

Federal Operating Budget Detail Page 783

**Agency:** Department of Homeland Security

				2019	2020	2021
Grant/Project and Description	CFDA	Grantor	AFIS ID	Received	Est. Rev.	Est. Rev. Footnote(s)
Homeland Security Grant Program	97.067	Department of Homeland Security	150001	337.1	0.0	0.0 2, 6, 8

- •Objective One: Completion of the THIRA process in alignment with National Preparedness System guidance to identify the resources required to deliver core capabilities.
- •Objective Two: Conduct risk driven, capabilities-based planning through whole community councils and working groups.
- •Objective Three: Organization Typing of equipment, and credentialing and training of personnel.
- •Objective Four: Sustaining Capabilities.

Priority Two: Building and Sustaining Law Enforcement Terrorism Prevention Capabilities

•Objective One: Nationwide Suspicious Activity Reporting Initiative (NSI)

Priority Three: Maturation and Enhancement of State and Major Urban Area Fusion Centers

Objective One: Baseline Capabilities.Objective Two: Analytic Capabilities.

The Department of Homeland Security Appropriations Act, 2013 (Public Law 113-6) authorized additional funding allocated at the discretion of the Secretary of the Department Homeland Security, to support appropriated programs in FY 2013. DHS has augmented the SHSP and UASI grant programs in FY 2013 by allocating an additional \$163.4 million to support the following priority areas:

Priority Four: Innovation and Sustained Support for the National Campaign for Preparedness

•Objective One: Foster individual and community preparedness and resilience by identifying needs; mobilizing partners; and creating innovative and effective solutions that can be grown, sustained, and replicated.

Priority Five: Improve Immediate Emergency Victim Care at Mass Casualty Events

- •Objective One: Improve emergency care to victims of mass casualty events, including mass shootings.
- •Objective Two: Improve community first aid training.

Minimum funding amounts are not prescribed by the Department for these priorities; however grantees are expected to support state, local, and regional efforts in achieving the desired outcomes of one or more of these priorities.

Agency: Department of Homeland Security

Grant/Project and Description	CFDA	Grantor	AFIS ID	2019 Received	2020 Est. Rev.	2021 Est Rev	Footnote(s)
Grand Poject and Description		Grantor	ATTS ID	Received	Est. ICV.	Lst. Itev.	roothote(s)
Homeland Security Grant Program	97.067	Department of Homeland Security	150001	337.1	0.0	0.0	2, 6, 8
Performance Measures		<u>2019</u>	<u>2020</u>	<u>2021</u>			
Expend Grant Funding		2619.8	337.1	0			

**Agency:** Department of Homeland Security

				2019	2020	2021
Grant/Project and Description	CFDA	Grantor	AFIS ID	Received	Est. Rev.	Est. Rev. Footnote(s)
Homeland Security Grant Program	97.067	Department of Homeland Security	160001	2,899.4	182.4	0.0 2, 6

FY 2012 HSGP and THSGP provide grant funding to assist state and local governments in obtaining the resources required to support the National Preparedness Goal's (NPG's) associated mission areas and core capabilities. FY 2012 THSGP provides funding directly to eligible tribes to help strengthen the nation against risks associated with potential terrorist attacks. The FY 2012 HSGP is comprised of three interconnected grant programs:

- State Homeland Security Program (SHSP): SHSP supports the implementation of State Homeland Security Strategies to address the identified planning, organization, equipment, training, and exercise needs to prevent, protect against, mitigate, respond to, and recover from acts of terrorism and other catastrophic events.
- Urban Areas Security Initiative (UASI): The UASI program addresses the unique planning, organization, equipment, training, and exercise needs of high-threat, high-density Urban Areas, and assists them in building an enhanced and sustainable capacity to prevent, protect against, mitigate, respond to, and recover from acts of terrorism.
- Operation Stonegarden (OPSG): OPSG supports enhanced cooperation and coordination among local, tribal, territorial, State, and Federal law enforcement agencies in a joint mission to secure the United States' borders along routes of ingress from international borders to include travel corridors in States bordering Mexico and Canada, as well as States and territories with international water borders.

All three programs are founded on risk-driven, capabilities-based strategic plans. These strategic plans outline capability requirements and inform how available funding may be applied to manage risk. For these plans to be effective, government officials and elected leaders, working with the whole community, must consider how to sustain current capability levels and address potential shortfalls to prevent, protect, mitigate, respond to, and recover from disasters.

The FY 2013 HSGP plays an important role in the implementation of the National Preparedness System (NPS) by supporting the building, sustainment, and delivery of core capabilities essential to achieving the National Preparedness Goal (NPG) of a secure and resilient Nation. Delivering core capabilities requires the combined effort of the whole community, rather than the exclusive effort of any single organization or level of government. The FY 2013 HSGP's allowable costs support efforts to build and sustain core capabilities across the Prevention, Protection, Mitigation, Response, and Recovery mission areas by setting the following priorities and objectives:

Priority One: Implementation of the NPS and a Whole Community Approach to Homeland Security and Emergency Management

**Agency:** Department of Homeland Security

				2019	2020	2021
Grant/Project and Description	CFDA	Grantor	AFIS ID	Received	Est. Rev.	Est. Rev. Footnote(s)
Homeland Security Grant Program	97.067	Department of Homeland Security	160001	2,899.4	182.4	0.0 2,6

- •Objective One: Completion of the THIRA process in alignment with National Preparedness System guidance to identify the resources required to deliver core capabilities.
- •Objective Two: Conduct risk driven, capabilities-based planning through whole community councils and working groups.
- •Objective Three: Organization Typing of equipment, and credentialing and training of personnel.
- •Objective Four: Sustaining Capabilities.

Priority Two: Building and Sustaining Law Enforcement Terrorism Prevention Capabilities

•Objective One: Nationwide Suspicious Activity Reporting Initiative (NSI)

Priority Three: Maturation and Enhancement of State and Major Urban Area Fusion Centers

Objective One: Baseline Capabilities.Objective Two: Analytic Capabilities.

The Department of Homeland Security Appropriations Act, 2013 (Public Law 113-6) authorized additional funding allocated at the discretion of the Secretary of the Department Homeland Security, to support appropriated programs in FY 2013. DHS has augmented the SHSP and UASI grant programs in FY 2013 by allocating an additional \$163.4 million to support the following priority areas:

Priority Four: Innovation and Sustained Support for the National Campaign for Preparedness

•Objective One: Foster individual and community preparedness and resilience by identifying needs; mobilizing partners; and creating innovative and effective solutions that can be grown, sustained, and replicated.

Priority Five: Improve Immediate Emergency Victim Care at Mass Casualty Events

- •Objective One: Improve emergency care to victims of mass casualty events, including mass shootings.
- •Objective Two: Improve community first aid training.

Minimum funding amounts are not prescribed by the Department for these priorities; however grantees are expected to support state, local, and regional efforts in achieving the desired outcomes of one or more of these priorities.

Agency: Department of Homeland Security

Grant/Project and Description	CFDA	Grantor	AFIS ID	2019 Received	2020 Est. Rev.	2021 Est. Rev.	Footnote(s)
Homeland Security Grant Program	97.067	Department of Homeland Security	160001	2,899.4	182.4	0.0	2, 6
Performance Measures		<u>2019</u>	2020	<u>2021</u>			
Expend Grant Funds		13601.4	2899.4	182.4			

**Agency:** Department of Homeland Security

				2019	2020	2021
Grant/Project and Description	CFDA	Grantor	AFIS ID	Received	Est. Rev.	Est. Rev. Footnote(s)
Non-Profit Security Program	97.008	Department of Homeland Security	160005	13.6	0.0	0.0 2, 6, 8

The FY 2013 NSGP provides \$10,000,000 in funding support for target hardening and other physical security enhancements and activities to nonprofit organizations that are at high risk of terrorist attack and located within one of the specific UASI-eligible Urban Areas. While this funding is provided specifically to high-risk nonprofit organizations under The Department of Homeland Security Appropriations Act, 2013 (Public Law 113-6), the program seeks to integrate nonprofit preparedness activities with broader State and local preparedness efforts. It is also designed to promote coordination and collaboration in emergency preparedness activities among public and private community representatives, as well as State and local government agencies.

The FY 2013 NSGP plays an important role in the implementation of the National Preparedness System (NPS) by supporting the development and sustainment of core capabilities. Core capabilities are essential for the execution of each of the five mission areas outlined in the National Preparedness Goal (NPG). Delivering core capabilities requires the combined effort of the whole community, rather than the exclusive effort of any single organization or level of government. The FY 2013 NSGP's allowable costs support efforts to build and sustain core capabilities across the Prevention, Protection, Mitigation, Response, and Recovery mission areas.

Examples of tangible outcomes from the FY 2013 NSGP include strengthening emergency management capabilities through:

- •Building and sustaining core capabilities
- •Strengthening governance integration
- •Whole community approach to security and emergency management.

Performance Measures	<u>2019</u>	<u>2020</u>	<u>2021</u>
Expend Grant Funds	278.1	13.6	0
Expense Grant Funds			

**Agency:** Department of Homeland Security

				2019	2020	2021
Grant/Project and Description	CFDA	Grantor	AFIS ID	Received	Est. Rev.	Est. Rev. Footnote(s)
Homeland Security Grant Program	97.067	Department of Homeland Security	170001	13,067.2	3,401.0	133.7 2,6

FY 2012 HSGP and THSGP provide grant funding to assist state and local governments in obtaining the resources required to support the National Preparedness Goal's (NPG's) associated mission areas and core capabilities. FY 2012 THSGP provides funding directly to eligible tribes to help strengthen the nation against risks associated with potential terrorist attacks. The FY 2012 HSGP is comprised of three interconnected grant programs:

- State Homeland Security Program (SHSP): SHSP supports the implementation of State Homeland Security Strategies to address the identified planning, organization, equipment, training, and exercise needs to prevent, protect against, mitigate, respond to, and recover from acts of terrorism and other catastrophic events.
- Urban Areas Security Initiative (UASI): The UASI program addresses the unique planning, organization, equipment, training, and exercise needs of high-threat, high-density Urban Areas, and assists them in building an enhanced and sustainable capacity to prevent, protect against, mitigate, respond to, and recover from acts of terrorism.
- Operation Stonegarden (OPSG): OPSG supports enhanced cooperation and coordination among local, tribal, territorial, State, and Federal law enforcement agencies in a joint mission to secure the United States' borders along routes of ingress from international borders to include travel corridors in States bordering Mexico and Canada, as well as States and territories with international water borders.

All three programs are founded on risk-driven, capabilities-based strategic plans. These strategic plans outline capability requirements and inform how available funding may be applied to manage risk. For these plans to be effective, government officials and elected leaders, working with the whole community, must consider how to sustain current capability levels and address potential shortfalls to prevent, protect, mitigate, respond to, and recover from disasters.

The FY 2013 HSGP plays an important role in the implementation of the National Preparedness System (NPS) by supporting the building, sustainment, and delivery of core capabilities essential to achieving the National Preparedness Goal (NPG) of a secure and resilient Nation. Delivering core capabilities requires the combined effort of the whole community, rather than the exclusive effort of any single organization or level of government. The FY 2013 HSGP's allowable costs support efforts to build and sustain core capabilities across the Prevention, Protection, Mitigation, Response, and Recovery mission areas by setting the following priorities and objectives:

Priority One: Implementation of the NPS and a Whole Community Approach to Homeland Security and Emergency Management

Federal Operating Budget Detail Page 790

**Agency:** Department of Homeland Security

				2019	2020	2021
Grant/Project and Description	CFDA	Grantor	AFIS ID	Received	Est. Rev.	Est. Rev. Footnote(s)
Homeland Security Grant Program	97.067	Department of Homeland Security	170001	13,067.2	3,401.0	133.7 2,6

- •Objective One: Completion of the THIRA process in alignment with National Preparedness System guidance to identify the resources required to deliver core capabilities.
- •Objective Two: Conduct risk driven, capabilities-based planning through whole community councils and working groups.
- •Objective Three: Organization Typing of equipment, and credentialing and training of personnel.
- •Objective Four: Sustaining Capabilities.

Priority Two: Building and Sustaining Law Enforcement Terrorism Prevention Capabilities

•Objective One: Nationwide Suspicious Activity Reporting Initiative (NSI)

Priority Three: Maturation and Enhancement of State and Major Urban Area Fusion Centers

Objective One: Baseline Capabilities.Objective Two: Analytic Capabilities.

The Department of Homeland Security Appropriations Act, 2013 (Public Law 113-6) authorized additional funding allocated at the discretion of the Secretary of the Department Homeland Security, to support appropriated programs in FY 2013. DHS has augmented the SHSP and UASI grant programs in FY 2013 by allocating an additional \$163.4 million to support the following priority areas:

Priority Four: Innovation and Sustained Support for the National Campaign for Preparedness

•Objective One: Foster individual and community preparedness and resilience by identifying needs; mobilizing partners; and creating innovative and effective solutions that can be grown, sustained, and replicated.

Priority Five: Improve Immediate Emergency Victim Care at Mass Casualty Events

- •Objective One: Improve emergency care to victims of mass casualty events, including mass shootings.
- •Objective Two: Improve community first aid training.

Minimum funding amounts are not prescribed by the Department for these priorities; however grantees are expected to support state, local, and regional efforts in achieving the desired outcomes of one or more of these priorities.

Agency: Department of Homeland Security

Grant/Project and Description	CFDA	Grantor	AFIS ID	2019 Received	2020 Est. Rev.	2021 Est. Rev.	Footnote(s)
Homeland Security Grant Program	97.067	Department of Homeland Security	170001	13,067.2	3,401.0	133.7	2, 6
Performance Measures		<u>2019</u>	<u>2020</u>	<u>2021</u>			
Expend Grant Funds		2859.2	13067.2	3401.0			

**Agency:** Department of Homeland Security

				2019	2020	2021
Grant/Project and Description	CFDA	Grantor	AFIS ID	Received	Est. Rev.	Est. Rev. Footnote(s)
Non-Profit Security Program	97.008	Department of Homeland Security	170005	260.8	98.8	0.0 2,6

The FY 2013 NSGP provides \$10,000,000 in funding support for target hardening and other physical security enhancements and activities to nonprofit organizations that are at high risk of terrorist attack and located within one of the specific UASI-eligible Urban Areas. While this funding is provided specifically to high-risk nonprofit organizations under The Department of Homeland Security Appropriations Act, 2013 (Public Law 113-6), the program seeks to integrate nonprofit preparedness activities with broader State and local preparedness efforts. It is also designed to promote coordination and collaboration in emergency preparedness activities among public and private community representatives, as well as State and local government agencies.

The FY 2013 NSGP plays an important role in the implementation of the National Preparedness System (NPS) by supporting the development and sustainment of core capabilities. Core capabilities are essential for the execution of each of the five mission areas outlined in the National Preparedness Goal (NPG). Delivering core capabilities requires the combined effort of the whole community, rather than the exclusive effort of any single organization or level of government. The FY 2013 NSGP's allowable costs support efforts to build and sustain core capabilities across the Prevention, Protection, Mitigation, Response, and Recovery mission areas.

Examples of tangible outcomes from the FY 2013 NSGP include strengthening emergency management capabilities through:

- •Building and sustaining core capabilities
- •Strengthening governance integration
- •Whole community approach to security and emergency management.

Performance Measures	<u>2019</u>	2020	<u>2021</u>
Expend Grant Funds	5.2	260.8	98.8

**Agency:** Department of Homeland Security

				2019	2020	2021
Grant/Project and Description	CFDA	Grantor	AFIS ID	Received	Est. Rev.	Est. Rev. Footnote(s)
Homeland Security Grant Program	97.067	Department of Homeland Security	180001	3,331.9	12,389.8	10,223.9 2,6

FY 2012 HSGP and THSGP provide grant funding to assist state and local governments in obtaining the resources required to support the National Preparedness Goal's (NPG's) associated mission areas and core capabilities. FY 2012 THSGP provides funding directly to eligible tribes to help strengthen the nation against risks associated with potential terrorist attacks. The FY 2012 HSGP is comprised of three interconnected grant programs:

- State Homeland Security Program (SHSP): SHSP supports the implementation of State Homeland Security Strategies to address the identified planning, organization, equipment, training, and exercise needs to prevent, protect against, mitigate, respond to, and recover from acts of terrorism and other catastrophic events.
- Urban Areas Security Initiative (UASI): The UASI program addresses the unique planning, organization, equipment, training, and exercise needs of high-threat, high-density Urban Areas, and assists them in building an enhanced and sustainable capacity to prevent, protect against, mitigate, respond to, and recover from acts of terrorism.
- Operation Stonegarden (OPSG): OPSG supports enhanced cooperation and coordination among local, tribal, territorial, State, and Federal law enforcement agencies in a joint mission to secure the United States' borders along routes of ingress from international borders to include travel corridors in States bordering Mexico and Canada, as well as States and territories with international water borders.

All three programs are founded on risk-driven, capabilities-based strategic plans. These strategic plans outline capability requirements and inform how available funding may be applied to manage risk. For these plans to be effective, government officials and elected leaders, working with the whole community, must consider how to sustain current capability levels and address potential shortfalls to prevent, protect, mitigate, respond to, and recover from disasters.

The FY 2013 HSGP plays an important role in the implementation of the National Preparedness System (NPS) by supporting the building, sustainment, and delivery of core capabilities essential to achieving the National Preparedness Goal (NPG) of a secure and resilient Nation. Delivering core capabilities requires the combined effort of the whole community, rather than the exclusive effort of any single organization or level of government. The FY 2013 HSGP's allowable costs support efforts to build and sustain core capabilities across the Prevention, Protection, Mitigation, Response, and Recovery mission areas by setting the following priorities and objectives:

Priority One: Implementation of the NPS and a Whole Community Approach to Homeland Security and Emergency Management

Federal Operating Budget Detail Page 794

**Agency:** Department of Homeland Security

				2019	2020	2021
Grant/Project and Description	CFDA	Grantor	AFIS ID	Received	Est. Rev.	Est. Rev. Footnote(s)
Homeland Security Grant Program	97.067	Department of Homeland Security	180001	3,331.9	12,389.8	10,223.9 2,6

- •Objective One: Completion of the THIRA process in alignment with National Preparedness System guidance to identify the resources required to deliver core capabilities.
- •Objective Two: Conduct risk driven, capabilities-based planning through whole community councils and working groups.
- •Objective Three: Organization Typing of equipment, and credentialing and training of personnel.
- •Objective Four: Sustaining Capabilities.

Priority Two: Building and Sustaining Law Enforcement Terrorism Prevention Capabilities

•Objective One: Nationwide Suspicious Activity Reporting Initiative (NSI)

Priority Three: Maturation and Enhancement of State and Major Urban Area Fusion Centers

Objective One: Baseline Capabilities.Objective Two: Analytic Capabilities.

The Department of Homeland Security Appropriations Act, 2013 (Public Law 113-6) authorized additional funding allocated at the discretion of the Secretary of the Department Homeland Security, to support appropriated programs in FY 2013. DHS has augmented the SHSP and UASI grant programs in FY 2013 by allocating an additional \$163.4 million to support the following priority areas:

Priority Four: Innovation and Sustained Support for the National Campaign for Preparedness

•Objective One: Foster individual and community preparedness and resilience by identifying needs; mobilizing partners; and creating innovative and effective solutions that can be grown, sustained, and replicated.

Priority Five: Improve Immediate Emergency Victim Care at Mass Casualty Events

- •Objective One: Improve emergency care to victims of mass casualty events, including mass shootings.
- •Objective Two: Improve community first aid training.

Minimum funding amounts are not prescribed by the Department for these priorities; however grantees are expected to support state, local, and regional efforts in achieving the desired outcomes of one or more of these priorities.

Agency: Department of Homeland Security

Grant/Project and Description	CFDA	Grantor	AFIS I	2019 Received	2020 Est. Rev.	2021 Est. Rev. Footnote(s)
Homeland Security Grant Program	97.067	Department of Homeland Security	18000	3,331.9	12,389.8	10,223.9 2.6
Performance Measures		<u>2019</u>	<u>2020</u>	<u>2021</u>		
Expended Grant Funds		0	3331.9	12389.8		

**Agency:** Department of Homeland Security

				2019	2020	2021
Grant/Project and Description	CFDA	Grantor	AFIS ID	Received	Est. Rev.	Est. Rev. Footnote(s)
Non-Profit Security Program	97.008	Department of Homeland Security	180005	226.4	571.6	0.0 2, 6

The FY 2013 NSGP provides \$10,000,000 in funding support for target hardening and other physical security enhancements and activities to nonprofit organizations that are at high risk of terrorist attack and located within one of the specific UASI-eligible Urban Areas. While this funding is provided specifically to high-risk nonprofit organizations under The Department of Homeland Security Appropriations Act, 2013 (Public Law 113-6), the program seeks to integrate nonprofit preparedness activities with broader State and local preparedness efforts. It is also designed to promote coordination and collaboration in emergency preparedness activities among public and private community representatives, as well as State and local government agencies.

The FY 2013 NSGP plays an important role in the implementation of the National Preparedness System (NPS) by supporting the development and sustainment of core capabilities. Core capabilities are essential for the execution of each of the five mission areas outlined in the National Preparedness Goal (NPG). Delivering core capabilities requires the combined effort of the whole community, rather than the exclusive effort of any single organization or level of government. The FY 2013 NSGP's allowable costs support efforts to build and sustain core capabilities across the Prevention, Protection, Mitigation, Response, and Recovery mission areas.

Examples of tangible outcomes from the FY 2013 NSGP include strengthening emergency management capabilities through:

- •Building and sustaining core capabilities
- •Strengthening governance integration
- •Whole community approach to security and emergency management.

Performance Measures	<u>2019</u>	<u>2020</u>	<u>2021</u>
Expended Grant Funds	0	226.4	571.6

**Agency:** Department of Homeland Security

				2019	2020	2021
Grant/Project and Description	CFDA	Grantor	AFIS ID	Received	Est. Rev.	Est. Rev. Footnote(s)
Homeland Security Grant Program	97.067	Department of Homeland Security	190001	0.0	2,790.8	14,286.6

FY 2012 HSGP and THSGP provide grant funding to assist state and local governments in obtaining the resources required to support the National Preparedness Goal's (NPG's) associated mission areas and core capabilities. FY 2012 THSGP provides funding directly to eligible tribes to help strengthen the nation against risks associated with potential terrorist attacks. The FY 2012 HSGP is comprised of three interconnected grant programs:

- State Homeland Security Program (SHSP): SHSP supports the implementation of State Homeland Security Strategies to address the identified planning, organization, equipment, training, and exercise needs to prevent, protect against, mitigate, respond to, and recover from acts of terrorism and other catastrophic events.
- Urban Areas Security Initiative (UASI): The UASI program addresses the unique planning, organization, equipment, training, and exercise needs of high-threat, high-density Urban Areas, and assists them in building an enhanced and sustainable capacity to prevent, protect against, mitigate, respond to, and recover from acts of terrorism.
- Operation Stonegarden (OPSG): OPSG supports enhanced cooperation and coordination among local, tribal, territorial, State, and Federal law enforcement agencies in a joint mission to secure the United States' borders along routes of ingress from international borders to include travel corridors in States bordering Mexico and Canada, as well as States and territories with international water borders.

All three programs are founded on risk-driven, capabilities-based strategic plans. These strategic plans outline capability requirements and inform how available funding may be applied to manage risk. For these plans to be effective, government officials and elected leaders, working with the whole community, must consider how to sustain current capability levels and address potential shortfalls to prevent, protect, mitigate, respond to, and recover from disasters.

The FY 2013 HSGP plays an important role in the implementation of the National Preparedness System (NPS) by supporting the building, sustainment, and delivery of core capabilities essential to achieving the National Preparedness Goal (NPG) of a secure and resilient Nation. Delivering core capabilities requires the combined effort of the whole community, rather than the exclusive effort of any single organization or level of government. The FY 2013 HSGP's allowable costs support efforts to build and sustain core capabilities across the Prevention, Protection, Mitigation, Response, and Recovery mission areas by setting the following priorities and objectives:

Priority One: Implementation of the NPS and a Whole Community Approach to Homeland Security and Emergency Management

Federal Operating Budget Detail Page 798

**Agency:** Department of Homeland Security

				2019	2020	2021
Grant/Project and Description	CFDA	Grantor	AFIS ID	Received	Est. Rev.	Est. Rev. Footnote(s)
Homeland Security Grant Program	97.067	Department of Homeland Security	190001	0.0	2,790.8	14,286.6

- •Objective One: Completion of the THIRA process in alignment with National Preparedness System guidance to identify the resources required to deliver core capabilities.
- •Objective Two: Conduct risk driven, capabilities-based planning through whole community councils and working groups.
- •Objective Three: Organization Typing of equipment, and credentialing and training of personnel.
- •Objective Four: Sustaining Capabilities.

Priority Two: Building and Sustaining Law Enforcement Terrorism Prevention Capabilities

•Objective One: Nationwide Suspicious Activity Reporting Initiative (NSI)

Priority Three: Maturation and Enhancement of State and Major Urban Area Fusion Centers

Objective One: Baseline Capabilities.Objective Two: Analytic Capabilities.

The Department of Homeland Security Appropriations Act, 2013 (Public Law 113-6) authorized additional funding allocated at the discretion of the Secretary of the Department Homeland Security, to support appropriated programs in FY 2013. DHS has augmented the SHSP and UASI grant programs in FY 2013 by allocating an additional \$163.4 million to support the following priority areas:

Priority Four: Innovation and Sustained Support for the National Campaign for Preparedness

•Objective One: Foster individual and community preparedness and resilience by identifying needs; mobilizing partners; and creating innovative and effective solutions that can be grown, sustained, and replicated.

Priority Five: Improve Immediate Emergency Victim Care at Mass Casualty Events

- •Objective One: Improve emergency care to victims of mass casualty events, including mass shootings.
- •Objective Two: Improve community first aid training.

Minimum funding amounts are not prescribed by the Department for these priorities; however grantees are expected to support state, local, and regional efforts in achieving the desired outcomes of one or more of these priorities.

Agency: Department of Homeland Security

Grant/Project and Description	CFDA	Grantor	AFIS II	2019 Received	2020 Est. Rev.	2021 Est. Rev. Footnote(s)
Homeland Security Grant Program	97.067	Department of Homeland Security	190001	1 0.	0 2,790.8	14,286.6
Performance Measures		<u>2019</u>	2020	<u>2021</u>		
Expended Grant Funds		0	0	2790.8		

**Agency:** Department of Homeland Security

				2019	2020	2021
Grant/Project and Description	CFDA	Grantor	AFIS ID	Received	Est. Rev.	Est. Rev. Footnote(s)
Non-Profit Security Program	97.008	Department of Homeland Security	190005	0.0	200.0	637.6 2, 3, 6

The FY 2013 NSGP provides \$10,000,000 in funding support for target hardening and other physical security enhancements and activities to nonprofit organizations that are at high risk of terrorist attack and located within one of the specific UASI-eligible Urban Areas. While this funding is provided specifically to high-risk nonprofit organizations under The Department of Homeland Security Appropriations Act, 2013 (Public Law 113-6), the program seeks to integrate nonprofit preparedness activities with broader State and local preparedness efforts. It is also designed to promote coordination and collaboration in emergency preparedness activities among public and private community representatives, as well as State and local government agencies.

The FY 2013 NSGP plays an important role in the implementation of the National Preparedness System (NPS) by supporting the development and sustainment of core capabilities. Core capabilities are essential for the execution of each of the five mission areas outlined in the National Preparedness Goal (NPG). Delivering core capabilities requires the combined effort of the whole community, rather than the exclusive effort of any single organization or level of government. The FY 2013 NSGP's allowable costs support efforts to build and sustain core capabilities across the Prevention, Protection, Mitigation, Response, and Recovery mission areas.

Examples of tangible outcomes from the FY 2013 NSGP include strengthening emergency management capabilities through:

- •Building and sustaining core capabilities
- •Strengthening governance integration
- •Whole community approach to security and emergency management.

Performance Measures	<u>2019</u>	2020	<u>2021</u>
Expended Grant Funds	0	0	200.0

Agency: Department of Homeland Security

Grant/Project and Description	CFDA Grantor	AFIS ID	2019 Received	2020 Est. Rev.	2021 Est. Rev. Footnote(s)
	Total (Available/Received)	_	20,136.4	19,634.4	25,281.8
	2019 Uses of Funds				
	FTE		16.0		
	Personal Services		893.7		
	Employee-Related Expenditures		305.4		
	All Other Operating Expenditures		509.4		
	Subtotal		1,708.5		
	Land Acquisition and Capital Projects		0.0		
	Pass-Through Funds		18,427.9		
	<b>Total Uses of Funds</b>		20,136.4		

Agency: Department of Housing

Grant/Project and Description	CFDA	Grantor	AFIS ID	2019 Received	2020 Est. Rev.	2021 Est. Rev.	Footnote(s)
Project Rental Assistance Demonstration (PRA Demo) Program of Section 811 Supportive Housing for Persons with Disabilities	14.326	Department of Housing and Urban Developmen		133.3	157.7	157.7	2, 6
To implement the new requirements for the new project rental assistan	ce author	ity provided by the Melvill	e Act.				
Performance Measures		<u>2019</u>	<u>2020</u>	<u>2021</u>			
Funds committed to the development of new rental units for extreme income households	ly low			3826.8			
Amount of funding to be committed to the development of new renta households in this fiscal year. FY2019 and FY2020 allocations are ex NOFA under review during the summer of 2019.							
Performance Measures		<u>2019</u>	<u>2020</u>	2021			
Amount of monthly rental assistance provided to low-income individ developmental disabilities.	uals with			50			
Amount of monthly rental subsidy payments provided to low-income with developmental disabilities.	househo	lds who include a member					

Agency:	Department of Housing
Agency.	Department of Housing

Grant/Project and Description	CFDA	Grantor	AFIS ID	201 Recei		2020 Est. Rev.	2021 Est. Rev.	Footnote(s)
Community Development Block Grants/State's program and Non-Entitlement Grants in Hawaii	14.228	Department of Housing and Urban Development	040001	3	29.6	742.9	750.0	2
The primary objective of this program is the development of viable suitable living environment, and expanding economic opportunities, Each activity funded must meet one of the program's National Object families; aiding in the prevention or elimination of slums or blight; of a particular urgency because existing conditions pose a serious and it community where other financial resources are not available.	principally ctives by: B or meeting o	for persons of low- and moderate- other community developmen	derate-income -income nt needs havin					
Performance Measures Financial assistance expected to be available to purchase foreclose to be used as affordable rentals.	ed rental uni	· <del></del>	2020	2021 15				
All original grant funds were expended in FY2014. This grant has be committed to a new rental project in FY2020, with expenditures	_	•						
Tax Credit Assistance Program (TCAP)	14.258	Department Of Housing And Urban Development	140100		0.0	112.6	112.6	2, 10
Provide additional funding for capital investment in low-income hou	using tax cre	edit projects						
Performance Measures		<u>2019</u>	2020	<u>2021</u>				
This program concluded in previous years, thus there are no performeasures to report.	rmance			0				
Initial program concluded. Program Income may be committed to a expended in FY2019.	a new proje	ect in FY2018, to be						

Federal Operating Budget Detail

Page 804

Agency: Department of Housing

				2019	2020	2021
Grant/Project and Description	CFDA	Grantor	AFIS ID	Received	Est. Rev.	Est. Rev. Footnote(s)
Continuum of Care Program	14.267	Department of Housing and Urban Development	141205	4,671.1	5,418.0	5,555.0 6

The program is designed to promote community-wide commitment to the goal of ending homelessness; provide funding for efforts by nonprofit providers, States, and local governments to quickly re-house homeless individuals and families while minimizing the trauma and dislocation caused to homeless individuals, families, and communities by homelessness; promote access to and effective utilization of mainstream programs by homeless individuals and families; and optimize self-sufficiency among individuals and families experiencing homelessness. Continuum of Care Program funds may be used to pay for the eligible costs used to establish and operate projects under five program components: (i) permanent housing, which includes permanent supportive housing for persons with disabilities, and rapid rehousing; (ii) transitional housing; (iii) supportive services only; (iv) Homeless Management Information Systems (HMIS), and (v) in some cases, homelessness prevention.

Performance Measures	<u>2019</u>	<u>2020</u>	<u>2021</u>
Number of low-income, formerly homeless households assisted with rental subsidy assistance plus supportive social services			500
Total number of low-income, formerly homeless households committed to be assisted of receive assistance with rental subsidy assistance plus supportive housing services through			
Amount of financial assistance expected to be committed to provide low-income, formerly homeless households with rental subsidy assistance and supportive services.		5000.0	
Total amount of financial assistance expected to be committed to provide low-income, households with rental subsidy assistance and supportive services.	formerly home	less	

**Agency:** Department of Housing

				2019	2020	2021
Grant/Project and Description	CFDA	Grantor	AFIS ID	Received	Est. Rev.	Est. Rev. Footnote(s)
Manufactured Home Dispute Resolution	14.171	Department of Housing and Urban Development	16681	162.1	165.0	165.0

To provide for a dispute resolution program for the timely resolution of disputes between manufacturers, retailers, and installers of manufactured homes regarding responsibility, and for the issuance of appropriate orders, for the correction or repair of defects in manufactured homes (Sec 5422(c)(12)) in each state that does not establish a HUD-approved dispute resolution program (Sec 5422(g)).

Performance Measures	<u>2019</u>	<u>2020</u>	<u>2021</u>
Low-Income Homeowners assisted with Weatherization Assistance			20
Number of low-income homeowners who were assisted with weatherization assistance to household energy consumption, thereby reducing monthly utility costs and conserving of			
Performance Measures  Average number of days from manufactured home installation inspection request to completion	<u>2019</u>	<u>2020</u>	2021 2
Average number of days that it takes for the Department to inspect an installed manufactorization occupancy	tured home for		

**Agency:** Department of Housing

				2019	2020	2021
Grant/Project and Description	<b>CFDA</b>	Grantor	AFIS ID	Received	Est. Rev.	Est. Rev. Footnote(s
Weatherization Assistance for Low-Income Persons	81.042	<b>Department of Energy</b>	16681	1,350.2	1,650.0	1,650.0 6

To improve home energy efficiency for low-income families through the most cost-effective measures possible. The program's objectives are:

- \* To reduce fossil fuel emissions created as a result of activities within the jurisdictions of eligible entities; and
- \* To reduce the total energy use of the eligible units while ensuring their health and safety.

Submission deadlines will be published in the funding opportunity announcements at http://www.grants.gov.

Performance Measures	<u>2019</u>	<u>2020</u>	<u>2021</u>
Low-Income Homeowners assisted with Weatherization Assistance			20
Number of low-income homeowners who were assisted with weatherization assistance t household energy consumption, thereby reducing monthly utility costs and conserving e			
Performance Measures Average number of days from manufactured home installation inspection request to completion Average number of days that it takes for the Department to inspect an installed manufactured occupancy	2019 tured home for	2020	2021 2

Agency: Department of Housing

Grant/Project and Description	CFDA	Grantor	AFIS ID	2019 Received	2020 Est. Rev.	2021 Est. Rev. Footnote(s)
Community Development Block Grants/State's program and Non-Entitlement Grants in Hawaii	14.228	Department of Housing and Urban Development	200800	9,847.5	10,858.7	11,000.0

The primary objective of this program is the development of viable urban communities by providing decent housing, a suitable living environment, and expanding economic opportunities, principally for persons of low- and moderate-income. Each activity funded must meet one of the program's National Objectives by: Benefiting low- and moderate-income families; aiding in the prevention or elimination of slums or blight; or meeting other community development needs having a particular urgency because existing conditions pose a serious and immediate threat to the health or welfare of the community where other financial resources are not available.

Performance Measures	<u>2019</u>	<u>2020</u>	<u>2021</u>
Total number of low-income households assisted with housing rehabilitation assistance			90
Total number of low-income (below 80 percent of area median income) households contained to receive substantial rehabilitation of single-family homes owned by the low households to assist with the preservation of existing, but deteri			
Total funds committed to rehabilitation of existing single-family units owned by low-income homeowners			3300.0
Total amount of Community Development Block Grant funds committed to or expecte to provide for the rehabilitation of deteriorating housing stock belonging to low-incompercent of the area median income) homeowners.		ed	

**Agency:** Department of Housing

Grant/Project and Description	CFDA	Grantor	AFIS ID	2019 Received	2020 Est. Rev.	2021 Est. Rev. F	Footnote(s)
Section 8 Housing Assistance Payments Program	14.195	Department of Housing and Urban Development	208210	57,328.0	59,578.4	59,578.4 <sup>2</sup>	2, 6
To provide rental assistance to very low income individuals and fan sanitary housing.	nilies enablii	ng them to live in affordable	decent, safe an	nd			
Performance Measures		<u>2019</u>	2020	2021			
Number of affordable rental units monitored and provided with su assistance.	bsidy			8050			
Total number of affordable, federally-financed rental units located state and provided with rental subsidy assistance.	l statewide tl	hat are monitored by the					
Amount of rental subsidy funding passed through to affordable ren	ntal properti	es.	5	9578.4			
Total amount of rental subsidy funding passed through to affordab downs for eligible low-income households living in assisted prope							
Housing Opportunities for Persons with AIDS	14.241	Department of Housing and Urban Development	299999	270.0	250.0	250.0 <sup>2</sup>	2, 6

To provide States and localities with the resources and incentives to advance the National HIV/AIDS Strategy by devising long-term comprehensive strategies for meeting the housing needs of low-income persons and their families living with AIDS.

Performance Measures	<u>2019</u>	2020	<u>2021</u>
Amount of rental and supportive services funding committed to households experiencing HIV/AIDS.			250
Total amount of rental and supportive housing funding committed to assisting househousehousehousehousehousehousehouse	olds experiencin	g	

Federal Operating Budget Detail

Page 809

**Agency:** Department of Housing

				2019	2020	2021	
Grant/Project and Description	CFDA	Grantor	AFIS ID	Received	Est. Rev.	Est. Rev. Fo	otnote(s)
Home Investment Partnerships Program	14.239	Department of Housing and Urban Development	633097	7,411.4	4,601.9	5,000.0	

To expand the supply of affordable housing, particularly rental housing, for low and very low income Americans; to strengthen the abilities of State and local governments to design and implement strategies for achieving adequate supplies of decent, affordable housing; and to extend and strengthen partnerships among all levels of government and the private sector, including for-profit and nonprofit organizations, in the production and operation of affordable housing.

Performance Measures	<u>2019</u>	<u>2020</u>	<u>2021</u>
Total amount of funds committed to assist homeowners and/or homebuyers.			2000.0
A portion of the State's HOME allocation will be utilized to provide Owner-Occupied Rehabilitation programs for very low-income households in Arizona. Programs primari addressing deteriorating housing stock owned by elderly homeowners.	_		
Total dollars committed to new construction or acquisition and/or rehabilitation of new affordable rental units.			1000.0
Total dollars committed to or expected to be committed to new construction or acquisit rehabilitation of new affordable rental units.	ion and/or		

Agency: Department of Housing

Control of the state of the sta	CED A		A EIG ID	2019	2020	2021	E ( (()
Grant/Project and Description	CFDA	Grantor	AFIS ID	Receive	Est. Rev.	Est. Rev.	Footnote(s)
Section 8 Housing Choice Vouchers	14.871	Department of Housing and Urban Development	777094	1,223	3.8 1,550.0	1,586.6	
To aid very low income families in obtaining decent, safe, and sa Welfare-to-Work Vouchers, Public Housing Agencies (PHA) murental vouchers, families must also meet special welfare-to-work Rental Voucher program (14.855) with the former Section 8 Cert Housing Reform Act states that a purpose of the legislation is 'con assistance under Section 8 of the United States Housing Act of 19 will assist in making tenant-based rental assistance more successfi housing and will increase housing choice for low-income families	ust meet certain criteria. HUD: ificate program nsolidating the 937 (the 'USHA' ful at helping lo	n selection criteria. For Wel regulations merged the form n (14.857). Section 502 of voucher and certificate pro A') into a single market-driv	fare-to-Work ner Section 8 the Public grams for renta en program tha				
Performance Measures		<u>2019</u>	2020	<u>2021</u>			
Number of low-income households assisted with monthly rental	subsidies.			240			
Number of low-income households (typically below 30 percent monthly rental subsidy assistance payments. Typically househol income towards rent payments, with the subsidy pa							
Dollar amounts provided as rental subsidies to low-income rental	ers.			1375.0			
Dollar amounts provided as rental subsidies to low-income rentemaking their housing more affordable.	ers assisted wit	th monthly rental subsidies,					
National Foreclosure Mitigation Counseling Program	21.000	Neighborworks America	860000		5.8 0.0	0.0	2, 8, 10
Performance Measures		<u>2019</u>	2020	<u>2021</u>			
Number of households assisted with mortgage foreclosure coun-	seling						
Number of households assisted with mortgage foreclosure count oll-free number that connect homeowners with a nonprofit countain provided extensive one-on-one counseling to as	_	•					

Federal Operating Budget Detail

Page 811

Agency: Department of Housing

Grant/Project and Description	CFDA Grantor	AFIS ID	2019 Received	2020 Est. Rev.	2021 Est. Rev. Footnote(s)
	Total (Available/Received)	_	82,732.8	85,085.2	85,805.3
	2019 Uses of Funds				
	FTE		0.0	•	
	Personal Services		830.1		
	Employee-Related Expenditures		306.6		
	All Other Operating Expenditures		1,339.3		
	Subtotal		2,476.0		
	Land Acquisition and Capital Projects		0.0		
	Pass-Through Funds		79,012.4		
	<b>Total Uses of Funds</b>		<b>81,488.4</b> 16		

Agency: Industrial Commission of Arizona

workplace hazards.

Grant/Project and Description	CFDA	Grantor	AFIS ID	2019 Received	2020 Est. Rev.	Est. Rev. Footnote(s)		
Consultation Agreements	17.504	Department of Labor	FED21D	718.4	778.1	778.1 6		
To fund consultative workplace safety and health services, targeting	To fund consultative workplace safety and health services, targeting smaller employers with more hazardous operations.							
Performance Measures		<u>2019</u>	<u>2020</u>	<u>2021</u>				
Safety Consultation Surveys		498	304	750				
The number of safety consultation surveys conducted to aid employ	yers in recog	nizing and abating						

Safety Hazards Discovered 1,175 687 2,000
The number of safety hazards discovered by the surveys conducted for employers.

Health Consultation Surveys 292 223 350
The number of health consultation surveys completed to aid employers in recognizing and abating

workplace hazards.

Health Hazards Discovered 883 540 1,025

The number of health hazards discovered by the health consultation surveys for employers.

Agency: Industrial Commission of Arizona

				2019	2020	2021	
Grant/Project and Description	<b>CFDA</b>	Grantor	AFIS ID	Received	Est. Rev.	Est. Rev. Footnote	2(s)
Occupational Safety and Health_State Program	17.503	Department of Labor	FED23G	1,745.7	2,286.4	2,286.4	

To fund federally approved comprehensive State occupational safety and health programs that are 'at least as effective' as the Federal program.

Agency: Industrial Commission of Arizona

Grant/Project and Description	CFDA	Grantor	AFIS ID	2019 Received	2020 Est. Rev.	2021 Est. Rev.	Footnote(s)
Occupational Safety and Health_State Program	17.503	Department of Labor	FED23G	1,745.7	2,286.4	2,286.4	
Performance Measures		<u>2019</u>	<u>2020</u>	<u>2021</u>			
Number of Health Compliance Inspections		198	149	350			
The number of inspections performed by the Arizona Division effectively enforce all OSHA law and standards for industrial h	•	l Safety and Health to					
Health Violations Detected		89	290	500			
The number of industrial hygiene violations of OSHA law and performed by the Arizona Occupational Safety and Health division		ted from the inspections					
Number of Safety Compliance Inspections		595	417	850			
The number of inspections performed by the Arizona Division enforce all OSHA law and standards in safety compliance.	of Occupational	Safety and Health to					
Safety Violations Detected		265	372	550			
The number of safety compliance violations detected during the	e safety inspecti	ons.					
Education Programs		721	303	850			
The number of statewide training programs to employees conceare timely and effective.	erning specific s	afety related functions that	t				
Employers Trained		1,579	1789	3,000			
The number of employers trained through the statewide consult	tation programs.						

Agency: Industrial Commission of Arizona

Grant/Project and Description	CFDA	Grantor	AFIS ID	2019 Received	2020 Est. Rev.	2021 Est. Rev.	Footnote(s)
Occupational Safety and Health_State Program	17.503	Department of Labor	FED23G	1,745.7	2,286.4	2,286.4	
Employees Trained		1,863	1942	3,000			
The number of employees trained through the statewide consultation	on programs						
Compensation and Working Conditions	17.005	Department of Labor	FEDBLS	113.6	118.4	118.4	
To provide timely and relevant data on levels and trends in wages; en work stoppages.	mployee ber	nefits; occupational safety a	and health; and				
Performance Measures		<u>2019</u>	<u>2020</u>	<u>2021</u>			
Surveys Mailed		3.418	3700	3.700			
The number of surveys sent to employers pertaining to worker safe	ty issues.						

Agency: Industrial Commission of Arizona

Grant/Project and Description	CFDA Grantor	AFIS ID	2019 Received	2020 Est. Rev.	2021 Est. Rev. Footnote(s)
	Total (Available/Received)	_	2,577.7	3,182.9	3,182.9
	2019 Uses of Funds				
	FTE		30.4	•	
	Personal Services		1,424.0		
	Employee-Related Expenditures		534.5		
	All Other Operating Expenditures		704.4		
	Subtotal		2,662.9		
	Land Acquisition and Capital Projects		0.0		
	Pass-Through Funds		0.0		
	<b>Total Uses of Funds</b>		2,662.9		

**Agency:** Department of Insurance

				2019	2020	2021
Grant/Project and Description	CFDA	Grantor	AFIS ID	Received	Est. Rev.	Est. Rev. Footnote(s)
Affordable Care Act (ACA) Grants to States for Health Insurance Premium Review	93.511	Department of Health and Human Services	270401	215.5	0.0	0.0 2, 6, 8

A program to assist States in a) in reviewing and, if appropriate under State law, approving premium increases for health insurance coverage; b) in providing information and certain data requirements to the HHS Secretary on premium increase patterns, and c) establishing and enhancing data centers that will compile and publish fee schedule information. Refer to funding opportunity announcement for additional information.

Performance Measures	<u>2019</u>	<u>2020</u>	2021
Percentage of the fiscal year's grant work plan milestones fulfilled during the fiscal year.	100	100	Not applicable
The Department filed with the US Department of Health and Human Services a work p provides objectives and milestones to be achieved by established target dates throughout period. This measures calculates the number of work plan milest			

**Agency:** Department of Insurance

Grant/Project and Description	CFDA Grantor	AFIS ID	2019 Received	2020 Est. Rev.	Est. Rev. Footnote(s)
	Total (Available/Received)	_	215.5	0.0	0.0
	2019 Uses of Funds				
	FTE		0.0	•	
	Personal Services		0.0		
	Employee-Related Expenditures		0.0		
	All Other Operating Expenditures		215.5		
	Subtotal		215.5		
	Land Acquisition and Capital Projects		0.0		
	Pass-Through Funds		0.0		
	<b>Total Uses of Funds</b>		215.5		

Agency: Judiciary

				2019	2020	2021
Grant/Project and Description	CFDA	Grantor	AFIS ID	Received	Est. Rev.	Est. Rev. Footnote(s)
Foster Care_Title IV-E	93.658	Department of Health and Human Services	001953	274.7	274.7	274.7 <sup>2</sup>

The Title IV-E Foster Care program helps States, Indian Tribes, Tribal organizations and Tribal consortia (Tribes) to provide safe and stable out-of-home care for children under the jurisdiction of the State or Tribal child welfare agency until the children are returned home safely, placed with adoptive families, or placed in other planned arrangements for permanency. The program provides funds to assist with the costs of foster care maintenance for eligible children; administrative costs to manage the program; and training for public agency staff, foster parents and certain private agency staff. In addition, \$3 million is reserved for technical assistance and plan development/implementation grants to eligible Tribes, beginning in fiscal year 09.

Performance Measures	<u>2019</u>	<u>2020</u>	<u>2021</u>
Amount of Federal Funds received annually.	202,214	274,681	274,681
Maximize amount of eligible expenditures for federal cost participation.			

Agency: Judiciary

				2019	2020	2021
Grant/Project and Description	CFDA	Grantor	AFIS ID	Received	Est. Rev.	Est. Rev. Footnote(s)
State Court Improvement Program	93.586	Department of Health	003437	259.5	215.9	215.9

The program provides three grant opportunities to State courts to improve court efficiency and the quality of legal representation; a basic grant for assessment work; a grant for data collection and analysis; and a grant to increase training of court personnel, including cross training with agency staff. The program provides State courts flexibility to design assessments which identify barriers to timely and effective decision-making, highlight practices which are not fully successful, examine areas they find to be in need of correction or added attention, and then implement reforms which address the State courts specific needs. State courts are required to collaborate with the State child welfare agency and Tribes in this work. The Child and Family Services Improvement and Innovation Act (P.L. 112-34) of 2011, reauthorized all three Court Improvement Program (CIP) grants through fiscal year (FY) 2016. The Act added provisions encouraging State courts to promote the use of concurrent planning and increases and improve engagement of the entire family in court processes relating to child welfare, family preservation, family reunification and adoption. The Act also allocated one million dollars to establish a Tribal Court Improvement Program.

Performance Measures	<u>2019</u>	2020	<u>2021</u>
Percent of Petitions in which a Permanent Plan was Initiated within 12 months of	84%	94	95
the initial date			

Goal is to reduce the time frame from removal to permanency. Pursuant to ARS 8-862(A)(3), the court is to hold this hearing within 12 months of the child's removal from the home. The court determines the most appropriate permanent plan at this hearing. S

Agency: Judiciary

				2019	2020	2021
Grant/Project and Description	CFDA	Grantor	AFIS ID	Received	Est. Rev.	Est. Rev. Footnote(s)
Foster Care_Title IV-E	93.658	Department of Health	034124	723.5	720.9	720.9

The Title IV-E Foster Care program helps States, Indian Tribes, Tribal organizations and Tribal consortia (Tribes) to provide safe and stable out-of-home care for children under the jurisdiction of the State or Tribal child welfare agency until the children are returned home safely, placed with adoptive families, or placed in other planned arrangements for permanency. The program provides funds to assist with the costs of foster care maintenance for eligible children; administrative costs to manage the program; and training for public agency staff, foster parents and certain private agency staff. In addition, \$3 million is reserved for technical assistance and plan development/implementation grants to eligible Tribes, beginning in fiscal year 09.

Performance Measures	<u>2019</u>	<u>2020</u>	<u>2021</u>
Amount of Federal Funds received annually.	783,341	720,872	720,872
Maximize amount of eligible expenditures for federal cost participation.			

Agency: Judiciary

				2019	2020	2021
Grant/Project and Description	CFDA	Grantor	AFIS ID	Received	Est. Rev.	Est. Rev. Footnote(s)
State Court Improvement Program	93.586	Department of Health and Human Services	034189	205.0	193.0	193.0 6

The program provides three grant opportunities to State courts to improve court efficiency and the quality of legal representation; a basic grant for assessment work; a grant for data collection and analysis; and a grant to increase training of court personnel, including cross training with agency staff. The program provides State courts flexibility to design assessments which identify barriers to timely and effective decision-making, highlight practices which are not fully successful, examine areas they find to be in need of correction or added attention, and then implement reforms which address the State courts specific needs. State courts are required to collaborate with the State child welfare agency and Tribes in this work. The Child and Family Services Improvement and Innovation Act (P.L. 112-34) of 2011, reauthorized all three Court Improvement Program (CIP) grants through fiscal year (FY) 2016. The Act added provisions encouraging State courts to promote the use of concurrent planning and increases and improve engagement of the entire family in court processes relating to child welfare, family preservation, family reunification and adoption. The Act also allocated one million dollars to establish a Tribal Court Improvement Program.

Performance Measures	<u>2019</u>	2020	<u>2021</u>
Percent of Petitions in which a Permanent Plan was Initiated within 12 months of	84%	94	95
the initial date			

Goal is to reduce the time frame from removal to permanency. Pursuant to ARS 8-862(A)(3), the court is to hold this hearing within 12 months of the child's removal from the home. The court determines the most appropriate permanent plan at this hearing. S

Agency: Judiciary

				2019	2020	2021
Grant/Project and Description	CFDA	Grantor	AFIS ID	Received	Est. Rev.	Est. Rev. Footnote(s)
State Court Improvement Program	93.586	Department of Health and Human Services	034195	205.0	193.0	193.0 6

The program provides three grant opportunities to State courts to improve court efficiency and the quality of legal representation; a basic grant for assessment work; a grant for data collection and analysis; and a grant to increase training of court personnel, including cross training with agency staff. The program provides State courts flexibility to design assessments which identify barriers to timely and effective decision-making, highlight practices which are not fully successful, examine areas they find to be in need of correction or added attention, and then implement reforms which address the State courts specific needs. State courts are required to collaborate with the State child welfare agency and Tribes in this work. The Child and Family Services Improvement and Innovation Act (P.L. 112-34) of 2011, reauthorized all three Court Improvement Program (CIP) grants through fiscal year (FY) 2016. The Act added provisions encouraging State courts to promote the use of concurrent planning and increases and improve engagement of the entire family in court processes relating to child welfare, family preservation, family reunification and adoption. The Act also allocated one million dollars to establish a Tribal Court Improvement Program.

Performance Measures	<u>2019</u>	<u>2020</u>	<u>2021</u>
Percent of Petitions in which a Permanent Plan was Initiated within 12 months of the initial date	84%	94%	95%
Goal is to reduce the time frame from removal to permanency. Pursuant to ARS 8-862(A court is to hold this hearing within 12 months of the child's removal from the home. The the most appropriate permanent plan at this hearing. S		ines	

State and Community Highway Safety	20.600	Department of	034245	22.4	22.4	$22.4^{-2, 6}$
		Transportation				

To provide a coordinated national highway safety program to reduce traffic crashes, deaths, injuries, and property damage.

Performance Measures	2019	<u>2020</u>	<u>2021</u>
Number of Participants in Training sessions	94	98	100
Provide training to Judicial staff throughout AZ regarding DUI.			

Federal Operating Budget Detail Page 824

Agency: Judiciary

Grant/Project and Description	CFDA	Grantor	AFIS ID	2019 Received	2020 Est. Rev.	2021 Est. Rev.	Footnote(s)
Crime Victim Assistance	16.575	Department of Justice	034250	37.9	88.5	0.0	2, 6
Enacted in 1984, the Victims of Crime Act (VOCA) is the central substitution of crime. VOCA is administered at the federal level through Crime which annually awards a grant to each state, the District of Cassistance services for victims and survivors of domestic violence, other crimes. Each state has a designated VOCA assistance agency subgrant to organizations that provide direct services to victims of each state is given great discretion in awarding specific subgrants.	n the U.S. Dep Columbia and sexual assaul to administer	partment of Justice, Office U.S. Territories to support, child abuse, drunk driving VOCA grants. Those state	for Victims of t victim ng, homicide, and the agencies in tu	nd ırn,			
Performance Measures		<u>2019</u>	2020	<u>2021</u>			
Percent complete of 75 tasks for programmer.		15	30	30			
Programmer has 75 tasks to complete in order to make the CASA application more effective and efficient for victim advocates state		ase management					
Edward Byrne Memorial Justice Assistance Grant Program	16.738	Department of Justice	034251	59.6	60.2	0.0	2, 6, 8

JAG funds support all components of the criminal justice system from multijurisdictional drug and gang task forces to crime prevention and domestic violence programs, courts, corrections, treatment, and justice information sharing initiatives. JAG funded projects may address crime through the provision of services directly to individuals and/or communities and by improving the effectiveness and efficiency of criminal justice systems, processes, and procedures.

Performance Measures	<u>2019</u>	<u>2020</u>	<u>2021</u>
Fingerprints pass through to Superior Courts	25,747	76592	
Fingerprints pass through to Superior Courts.			

Agency: Judiciary

				2019	2020	2021
Grant/Project and Description	CFDA	Grantor	AFIS ID	Received	Est. Rev.	Est. Rev. Footnote(s)
NICS Act Record Improvement Program	16.813	<b>Department of Justice</b>	034252	289.7	289.7	$0.0^{-2, 6}$

To improve the FBI's National Instant Criminal Background Check System (NICS) by providing assistance to states to improve the completeness, automation and transmittal to state and federal systems the records utilized by the NICS. Such records include criminal history records, records of felony convictions, warrants, records of protective orders, convictions for misdemeanor involving domestic violence and stalking, records of mental health adjudications, and others, which may disqualify an individual from possessing or receiving a firearm under federal law. Helping states to automate these records will also reduce delays for law-abiding gun purchasers.

The NICS Improvement Act amends the Brady Handgun Violence Prevention Act of 1993 ("the Brady Act") (Public Law 103-159), under which the Attorney General established NICS. The Brady Act requires Federal Firearms Licensees (FFLs) to contact the NICS before transferring a firearm to an unlicensed person for information on whether the proposed transferee is prohibited from receiving or possessing a firearm under state or federal law. The NICS Improvement Act was enacted in the wake of the April 2007 shooting tragedy at Virginia Tech. The Virginia Tech shooter was able to purchase firearms from an FFL because information about his prohibiting mental health history was not available to the NICS and the system was therefore unable to deny the transfer of the firearms used in the shootings.

The Act seeks to address the gap in information available to NICS about such prohibiting mental health adjudications and commitments and other prohibiting backgrounds. Filling these information gaps will better enable the system to operate as intended to keep guns out of the hands of persons prohibited by federal or state law from receiving or possessing firearms.

The Act authorized two grant programs to assist states in providing certain information to the NICS, and prescribes grant penalties for non-compliance with the Act's record completeness goals. Pursuant to the Act, there are certain conditions, described below, that a state must satisfy in advance of receiving grants under the Act. The NICS Improvement Act has provisions that require states to meet specified goals for completeness of the records submitted to the Attorney General on individuals prohibited by federal law from possessing firearms. The records covered include automated information needed by the NICS to identify felony convictions, felony indictments, fugitives from justice, drug arrests and convictions, prohibiting mental health adjudications and commitments, domestic violence protection orders, and misdemeanor crimes of domestic violence.

The Act provides for a number of incentives for states to meet the goals it sets for greater record completeness. First, the Act allows states to obtain a waiver, beginning in 2011, of the state matching requirement under the National Criminal

Federal Operating Budget Detail Page 826

Agency: Judiciary

				2019	2020	2021
Grant/Project and Description	CFDA	Grantor	AFIS ID	Received	Est. Rev.	Est. Rev. Footnote(s)
NICS Act Record Improvement Program	16.813	<b>Department of Justice</b>	034252	289.7	289.7	$0.0^{-2, 6}$

History Improvement Program (NCHIP) grant program, if a state provides at least 90 percent of its records identifying persons in specified prohibited categories. Second, the Act authorizes grant programs described herein, which, pursuant to the Act, are being administered consistent with NCHIP, for state executive and judicial agencies to establish and upgrade information automation and identification technologies for timely submission of final criminal record dispositions and other information relevant to NICS checks. Finally, the Act provides for discretionary and mandatory Byrne Justice Assistance Grant (JAG) program grant penalties, beginning 3 years after enactment, for non-compliance with specified record completeness requirements within certain timeframes: after 3 years, 3 percent may be withheld in the case of less than 50 percent completeness; after 5 years, 4 percent may be withheld in the case of less than 70 percent completeness; and after 10 years, 5 percent shall be withheld in the case of less than 90 percent completeness (although the mandatory reduction can be waived if there is substantial evidence of the state making a reasonable effort to comply).

Performance Measures	<u>2019</u>	<u>2020</u>	<u>2021</u>
NICS Record Sharing	100%	100%	100%

Agency: Judiciary

				2019	2020	2021
Grant/Project and Description	CFDA	Grantor	AFIS ID	Received	Est. Rev.	Est. Rev. Footnote(s)
AmeriCorps	94.006	Corporation for National and Community Service	034253	135.4	129.9	124.1 2,6

For more than fifteen years, the Corporation for National and Community Service—through its Senior Corps, AmeriCorps, and Learn and Serve America programs—has mobilized a new generation of engaged citizens. This year, more than 1.8 million individuals of all ages and backgrounds will serve through these programs. They will help thousands of national and community non-profit organizations, faith-based groups, schools, and local agencies meet local needs in education, the environment, health, veterans, economic opportunity, and other critical areas.

AmeriCorps grants are awarded to eligible organizations that identify an unmet need in their community that will be addressed by AmeriCorps members that the organization recruits, trains, and manages. An AmeriCorps member is an individual who is enrolled in an approved national service position and engages in community service. Members may receive a living allowance and other benefits while serving. Upon successful completion of their service, members receive an education award from the National Service Trust.

AmeriCorps grant funding is distributed to Governor-appointed State Commissions and multi-state grantees. State Commissions award subgrants to organizations in their states, and the multi-state grantees work through operating sites in more than one state. These organizations recruit AmeriCorps members to respond to local needs.

Additional funding opportunities are available to existing AmeriCorps Programs under the American Recovery and Reinvestment Act (Recovery Act) funds to utilize service and volunteerism to stimulate the economy and meet the needs of those negatively impacted by the current economic crisis. Through AmeriCorps Recovery grants, individuals currently unemployed will gain work experience and valuable skills, and nonprofit organizations and communities negatively affected by the economic crisis will gain critical human resources. Eligible activities include providing job counseling and skills training to the unemployed, constructing or rehabilitating housing, assisting nonprofits facing increased need and decreased resources, recruiting volunteers, making housing resource referrals for and providing legal services to those experiencing eviction or foreclosure, connecting children and families to health care, and allowing after-school centers that have lost funding to stay open.

Agency: Judiciary

Grant/Project and Description	CFDA	Grantor	AFIS II	201 Recei		2020 Est. Rev.	Est. Rev.	Footnote(s)
AmeriCorps	94.006	Corporation for National and Community Service	034253	1	135.4	129.9	124.1	2, 6
Performance Measures		<u>2019</u>	<u>2020</u>	<u>2021</u>				
Hours served by members of AmeriCorps		13,804	15928	23,000				
Child Support Enforcement	93.563	Department of Health and Human Services	034257	,	0.0	100.7	124.0	4, 6, 11

To enforce the support obligations owed by absent parents to their children, locate absent parents, establish paternity, and obtain child, spousal and medical support.

Performance Measures	<u>2019</u>	2020	<u>2021</u>
# of Court staff trained	0	0	100
Provide training to the Child Support Services Coordinator on Title IV-D, ATLAS, a requested.	nd related topics	as	

Agency: Judiciary

				2019	2020	2021
Grant/Project and Description	CFDA	Grantor	AFIS ID	Received	Est. Rev.	Est. Rev. Footnote(s)
Foster Care_Title IV-E	93.658	Department of Health	034283	74.5	75.0	75.0 <sup>2</sup>

The Title IV-E Foster Care program helps States, Indian Tribes, Tribal organizations and Tribal consortia (Tribes) to provide safe and stable out-of-home care for children under the jurisdiction of the State or Tribal child welfare agency until the children are returned home safely, placed with adoptive families, or placed in other planned arrangements for permanency. The program provides funds to assist with the costs of foster care maintenance for eligible children; administrative costs to manage the program; and training for public agency staff, foster parents and certain private agency staff. In addition, \$3 million is reserved for technical assistance and plan development/implementation grants to eligible Tribes, beginning in fiscal year 09.

Performance Measures	<u>2019</u>	<u>2020</u>	<u>2021</u>
Amount of Federal Funds received annually.	80,636	74,552	75,000
Maximize amount of eligible expenditures for federal cost participation.			

#### **Second Chance Act Prisoner Reentry Initiative**

**16.812** Department of Justice

34 114

185.5

185.5

185.5 6

The Second Chance Act Programs are designed to help communities develop and implement comprehensive and collaborative strategies that address the challenges posed by offender reentry and recidivism reduction.

The Second Chance Act is a commonsense response to the increasing number of people who are released from prison and jail and returning to communities. There are currently 2.5 million people serving time in our federal and state prisons, and millions of people cycling through local jails every year. Ninety-five percent of all prisoners incarcerated today will eventually be released and will return to communities. Of those serving a sentence in state or federal prisons, approximately 750,000 will be released each year. The Second Chance Act will help ensure the transition people make from prison or jail to the community is safe and successful.

Performance Measures	<u>2019</u>	<u>2020</u>	<u>2021</u>
Number of training days of EPICS II training	16	63	120
Number of Adult Probation training days of EPICS II training.			

Agency: Judiciary

Grant/Project and Description	CFDA Grantor	AFIS ID	2019 Received	2020 Est. Rev.	2021 Est. Rev. Footnote(s)
	Total (Available/Received)	_	2,472.7	2,549.4	2,128.5
	2019 Uses of Funds				
	FTE		10.2		
	Personal Services		515.6		
	Employee-Related Expenditures		191.2		
	All Other Operating Expenditures		837.9		
	Subtotal		1,544.7		
	Land Acquisition and Capital Projects		0.0		
	Pass-Through Funds		802.3		
	<b>Total Uses of Funds</b>		<b>2,347.0</b> 16		

**Agency:** Department of Juvenile Corrections

Grant/Project and Description	CFDA	Grantor	AFIS ID	2019 Received	2020 Est. Rev.	2021 Est. Rev.	Footnote(s)
Residential Substance Abuse Treatment for State Prisoners	16.593	Department of Justice	DJA18003	65.6	66.2	69.1	6
The Residential Substance Abuse Treatment (RSAT) for State Priso develop and implement substance abuse treatment programs in state create and maintain community-based aftercare services for offende	and local co	1 0					
Performance Measures		<u>2019</u>	2020	<u>2021</u>			
Increase the number of offenders who successfully complete the pr	rogram.	NA	42	46			
Improving Teacher Quality State Grants	84.367	Department of Education	DJA18007	2.9	0.0	0.0	6

To provide grants to State educational agencies (SEAs), local educational agencies (LEAs), State agencies for higher education (SAHEs) and, though SAHEs, to eligible partnerships in order to increase student academic achievement through such strategies as improving teacher and principal quality and increasing the number of highly qualified teachers in the classroom.

Performance Measures	<u>2019</u>	<u>2020</u>	<u>2021</u>
Percent of teachers annually participating in professional development training.	100%	100%	100%
Provide funding for mentor teacher positions and for professional development opport trainings for teachers to improve student performance.	tunities and		

**Agency:** Department of Juvenile Corrections

				2019	2020	2021	
Grant/Project and Description	CFDA	Grantor	AFIS ID	Received	Est. Rev.	Est. Rev. F	Tootnote(s)
Special Education_Grants to States	84.027	Department of Education	DJA18009	92.8	86.5	86.5	2, 6

To provide grants to States to assist them in providing special education and related services to all children with disabilities.

Performance Measures	<u>2019</u>	2020	<u>2021</u>				
Percent of course credits attempted that were earned by special education students.	NA	NA	NA				
Money will be spent on two special education teachers and supplied in order to improve educational achievement for special education students. Educational achievement of special education students will be measured by the percent of special education stude							
Performance Measures	<u>2019</u>	<u>2020</u>	<u>2021</u>				
Percent of special education students successfully released to the community with two or more earned course credits.	NA	NA	NA				
Students identified as special education who were successfully released to the commundemonstrate academic success by credits earned.	nity and						

**Agency:** Department of Juvenile Corrections

Grant/Project and Description	CFDA	Grantor	AFIS ID		019 eived	2020 Est. Rev.	2021 Est. Rev.	Footnote(s)
Crime Victim Assistance	16.575	Department of Justice	DJA18010		40.4	40.4	40.4	6
Enacted in 1984, the Victims of Crime Act (VOCA) is the central source victim of crime. VOCA is administered at the federal level through the Crime which annually awards a grant to each state, the District of Columns assistance services for victims and survivors of domestic violence, sexulother crimes. Each state has a designated VOCA assistance agency to a subgrant to organizations that provide direct services to victims of crime each state is given great discretion in awarding specific subgrants.	U.S. Dep mbia and al assaul administer	partment of Justice, Office U.S. Territories to support, child abuse, drunk driving VOCA grants. Those states	for Victims of rt victim ng, homicide, ar te agencies in tu	ıd rn,				
Performance Measures		<u>2019</u>	2020	2021				
Percent of victims who report satisfaction with restorative services red the Department.	ceived fro	om 80%	100%	100%				
Assist victims to understand and participate in the restorative justice p	process.							
School Breakfast Program	10.553	Department of Agriculture	DJA18011		138.6	148.4	148.4	2, 6

To assist States in providing a nutritious nonprofit breakfast service for school children, through cash grants and food donations.

Performance Measures	<u>2019</u>	2020	<u>2021</u>
To provide youth in secure care facilities nutritional breakfast.	100%	1005	100%
Provide each youth in secure care facilities a breakfast that meets the National School B program's nutritional requirements. To help ensure compliance, daily meal counts are ta number of breakfasts served to youth.		the	

**Agency:** Department of Juvenile Corrections

Grant/Project and Description	CFDA	Grantor	AFIS ID	2019 Received	2020 Est. Rev.	2021 Est. Rev.	Footnote(s)
National School Lunch Program	10.555	Department of Agriculture	DJA18012	324.6	349.9	349.9	2, 6
To assist States, through cash grants and food donations, in provide children and to encourage the domestic consumption of nutritious a	_		e for school				
Performance Measures		<u>2019</u>	2020	2021			
To provide youth in secure care facilities nutritional lunch.		100%	100%	100%			
Provide each youth in secure care facilities a lunch that meets the nutritional requirements. To help ensure compliance, daily meal clunches served to youth.		1 0	of				
Title I State Agency Program for Neglected and Delinquent Children and Youth	84.013	Department of Education	DJA19001	212.5	212.5	212.5	6

To help provide educational continuity for neglected and delinquent children and youth in State-run institutions for juveniles and in adult correctional institutions, so that these youth can make successful transitions to school or employment once they are released.

Performance Measures 2019 2020 2021

Overall grade level increase in reading achievement for children in secure care.

Money will be spent on additional teachers (three) and additional transitional coordinators (two).

Evaluation of how many Title I students improved their test scores and were transitioned successfully to the community.

**Agency:** Department of Juvenile Corrections

Grant/Project and Description	CFDA	Grantor	AFIS ID	2019 Received	2020 Est. Rev.	2021 Est. Rev.	Footnote(s)
Career and Technical Education Basic Grants to States	84.048	Department of Education	DJA20003	40.8	48.0	48.0	2, 6
To develop more fully the academic, career, and technical skills of enroll in career and technical education programs.	of secondary and	postsecondary students	s who elect to				
Performance Measures		<u>2019</u>	2020	2021			
Number of Career and Technical Education half credits earned i	n the fiscal year.						
Money will be spent on a literacy coach and supplies to assist te programs with core subjects. Evaluation - mid year and final nar vocational credits earned.	rative reports on			918.2	951.9	- <del> </del>	54.8
20	019 Uses of Fun	ŕ		710.2	701.7		
	ТЕ			6.3			
Pe	ersonal Services			305.7			
E	mployee-Related	d Expenditures		165.1			
A	ll Other Operation	ng Expenditures		554.0			
	Subtotal			1,024.8			
L	and Acquisition	and Capital Projects		0.0			
Pa	ass-Through Fun	nds		0.0			
	Total Uses of	of Funds		1,024.8			

**Agency:** Land Department

Grant/Project and Description	CFDA	Grantor	AFIS ID	2019 Received	2020 Est. Rev.	2021 Est. Rev.	Footnote(s)
Recreational Trails Program	20.219	Department of Transportation	LDA1900	125.9	20.0	0.0	1, 2, 6
To provide funds to the States to develop and maintain recrea and motorized recreational trail uses. The funds represent a p recreational fuel use.							
Performance Measures		2019	<u>2020</u>	<u>2021</u>			
Percent Completion		N/A	80%	20%			
	Total (Avail	able/Received)		125.9	20.0		0.0
	FTE			0.0	-		
	Personal Services			0.0			
	Employee-Related Expenditures			0.0			
	All Other Operating	ng Expenditures		125.9			
	Subtotal		_	125.9			
	Land Acquisition	and Capital Projects		0.0			
	Pass-Through Fun	ds		0.0			
	Total Uses o	f Funds	-	125.9	j		

Agency: Department of Liquor Licenses and Control

				2019	2020	2021	
Grant/Project and Description	CFDA	Grantor	AFIS ID	Received	Est. Rev.	Est. Rev.	Footnote(s)
Alcohol Impaired Driving Countermeasures Incentive Grants I	20.601 Department of Transportation	16001	31.5	0.0	0.0	2, 8	
To encourage States to adopt effective programs to reduce crashes re of alcohol.	esulting from	persons driving while u	nder the influence	2			
Performance Measures		<u>2019</u>	<u>2020</u>	2021			
To enhance DU I / Impaired Driving High Visibility Enforcement to State of Arizona.	hroughout th	e					
Operating Program Goal is to reduce the incidence of alcohol and of fatalities and injuries through enforcement, education and public av programs throughout the State of Arizona. Law Enforceme	_						
State and Community Highway Safety	20.600	Department of Transportation	16002	197.5	0.0	0.0	2, 6, 8
To provide a coordinated national highway safety program to reduce	traffic crash	es, deaths, injuries, and	property damage				

Performance Measures	<u>2019</u>	<u>2020</u>	<u>2021</u>
To enhance DUI Enforcement and Education throughout the State of Arizona			
DLLC will continue to increase the public's awareness associated with the dangers of continuing to provide training and updates on DUI/Impaired Driving laws to Arizona	C		

Agency: Department of Liquor Licenses and Control

Grant/Project and Description	CFDA Grantor	AFIS ID	2019 Received	2020 Est. Rev.	2021 Est. Rev. Footnote(s)
	Total (Available/Received)	_	229.0	0.0	0.0
	2019 Uses of Funds				
	FTE		0.0		
	Personal Services		124.0		
	Employee-Related Expenditures		112.8		
	All Other Operating Expenditures		42.0		
	Subtotal		278.8		
	Land Acquisition and Capital Projects		0.0		
	Pass-Through Funds		0.0		
	<b>Total Uses of Funds</b>		<b>278.8</b> 16		

**Agency:** Mine Inspector

				2019	2020	2021
Grant/Project and Description	CFDA	Grantor	AFIS ID	Received	Est. Rev.	Est. Rev. Footnote(s)
<b>Environmental Quality and Protection Resource Management</b>	15.236	Department of the Interior	MIA15002	0.0	0.0	0.0 2, 6

To provide financial assistance, through grants or cooperative agreements as a partnership to reduce or remove pollutants in the environment for the protection of human health, water and air resources; to restore damaged or degraded watersheds; and to respond to changing climate. Objectives are implemented through core programs such as: the Abandoned Mine Land program which addresses physical safety hazards and water quality through restoration of abandoned hardrock mines; the Hazard Management and Resource Restoration, also known as Hazmat program, which remediates sites impacted by hazardous materials and illegal activities, coordinates emergency response actions, and ensures the Bureau of Land Management facilities and operations comply with applicable environmental regulations; and the Soil, Water and Air (SWA) program which develops guidance for land use plans and plan implementation. The Soil, Water, and Air program also assures that fundamental resources are inventoried and assessed, managed, and monitored to support appropriate management response to public land conditions. For Recovery and Reinvestment Act funded projects additional objectives include: To preserve and create jobs and promote economic recovery; to assist those most impacted by the recession; to provide investments needed to increase economic efficiency by spurring technological advances in science and health; to invest in transportation, environmental protection, and other infrastructure that will provide long-term economic benefits; and to stabilize State and local government budgets, in order to minimize and avoid reductions in essential services and counterproductive state and local tax increases.

Performance Measures	<u>2019</u>	<u>2020</u>	<u>2021</u>
Conduct a review of the BLM administered real estate in the State of Arizona to locate the mitigate abandoned mines features.	293		
1. Document the location of abandoned mines on and adjacent to BLM administered land Document the features and conduct a hazard analysis;3. Mitigate unsecured abandoned r features;4. Determine mining claimants and issue notices of violation of u			

**Agency:** Mine Inspector

Grant/Project and Description	CFDA	Grantor	AFIS ID	2019 Received	2020 Est. Rev.	2021 Est. Rev.	Footnote(s)
Mine Health and Safety Grants	17.600	Department of Labor	MIA16001	0.0	0.0	0.0	2, 6
To assist States in providing safety and health training and development of the conditions.	pping programs	s to improve mine health a	nd safety				
Performance Measures		<u>2019</u>	<u>2020</u>	<u>2021</u>			
Number of Arizona Miners and Contractors Trained		2920					
To eliminate fatal accidents and reduce the number and severity	of lost time du	ue to accidents.					
Average course content rating		4.89					
Average instructor rating.		4.88					
Average instructor rating							
Mine Health and Safety Grants	17.600	Department of Labor	MIA17001	0.0	0.0	0.0	2, 6
To assist States in providing safety and health training and develor conditions.	pping programs	s to improve mine health a	nd safety				
Performance Measures		2019	2020	2021			
Number of Arizona Miners and Contractors Trained		3333					
To eliminate fatal accidents and reduce the number and severity	of lost time du	ne to accidents.					
Average course content rating		4.8					
Average instructor rating.		4.8					

**Agency:** Mine Inspector

Average instructor rating.

Average course content rating

Average course content rating and average instructor rating.

Grant/Project and Description	CFDA	Grantor	AFIS ID	2019 Receive	2020 d Est. Rev.	2021 Est. Rev.	Footnote(s)
Mine Health and Safety Grants	17.600	Department of Labor	MIA18001	245	.1 371.6	0.0	6
To assist States in providing safety and health training and developed conditions.	ing programs	s to improve mine health an	nd safety				
Performance Measures		<u>2019</u>	2020	<u>2021</u>			
Number of Arizona Miners and contractors trained		3333	3402	3000			
To eliminate fatal accidents and reduce the number of severity of	lost time due	to accidents.					
Average course content rating		4.8	4.8	4.8			
Average course content rating and average instructor rating.							
Average instructor rating.		4.8	4.8	4.8			
Mine Health and Safety Grants	17.600	Department of Labor	MIA19001	0	.0 187.9	190.5	3, 6
To assist States in providing safety and health training and developed conditions.	ing programs	to improve mine health an	nd safety				
Performance Measures		<u>2019</u>	<u>2020</u>	<u>2021</u>			
Number of Arizona Miners and Contractors Trained				3000			
To eliminate fatal accidents and reduce the number of severity of	lost time due	to accidents.					

Federal Operating Budget Detail Page 842

4.8

4.8

**Agency:** Mine Inspector

Grant/Project and Description	CFDA Grantor	AFIS ID	2019 Received	2020 Est. Rev.	2021 Est. Rev. Footnote(s)		
	Total (Available/Received)	_	245.1	559.5	190.5		
	2019 Uses of Funds						
	FTE		3.0				
	Personal Services		134.6				
	Employee-Related Expenditures		66.8				
	All Other Operating Expenditures		40.9				
	Subtotal						
	Land Acquisition and Capital Projects		0.0	0.0			
	Pass-Through Funds		0.0				
	<b>Total Uses of Funds</b>		242.3				

Agency: Board of Nursing

				2019	2020	2021
Grant/Project and Description	CFDA	Grantor	AFIS ID	Received	Est. Rev.	Est. Rev. Footnote(s)
State Survey and Certification of Health Care Providers and Suppliers (Title XVIII) Medicare	93.777	Department of Health and Human Services	200000	209.7	209.7	209.7 6

To provide financial assistance to any State which is able and willing to determine through its State health agency or other appropriate State agency that providers and suppliers of health care services are in compliance with Federal regulatory health and safety standards and conditions of participation.

Grant/Project and Description	CFDA	Grantor	AFIS ID	2019 Received	2020 Est. Rev.	2021 Est. Rev.	Footnote(s)
State Survey and Certification of Health Care Providers and Suppliers (Title XVIII) Medicare	93.777	Department of Health and Human Services	200000	209.7	209.7	209.7	6
Performance Measures		<u>2019</u>	2020	<u>2021</u>			
Nursing Assistant candidates taking certification exam		4058	4883	4800			
The annual number of individuals who have completed the nursing the exam for certification (to be placed on the 'registry').	g assistant tra	aining program that take					
Total number of CNA (Certified Nursing Assistant) programs surv	reyed.	47	45	50			
Annually, how many CNA. training programs were surveyed by th	e Nursing B	oard.					
Total applications received (Initial, Renewal)		15458	14489	15000			
Total annual number of initial and renewal applications for nursing	g assistant ce	ertification.					
Average calendar days from receipt of completed application to decertification.	enial of	715	710	650			
Average calendar days to process an application to determine not t	o certify an	applicant.					
Exam and endorsement certificates issued.		4492	4170	4000			
The total number of nursing assistant certificates passed exam in A certificate and for individuals new to the state that hold a certificate							
Renewals Issued		10652	9140	9000			
Total number of individuals renewing certification each year. Once years.	e issued, the	certificate is valid for two					

Grant/Project and Description	CFDA	Grantor	AFIS ID	2019 Received	2020 Est. Rev.	2021 Est. Rev. Footnote(s)
State Survey and Certification of Health Care Providers and Suppliers (Title XVIII) Medicare	93.777	Department of Health and Human Services	200000	209.7	209.7	209.7 6
Total individuals certified as nursing assistants.		28832	27469	27500		
The annual number of individuals holding nursing assistant certifications are considered as a second control of the control of	ation.					
Total complaints received Annual number of complaints for CNAs.		423	889	800		
Annual number of complaints for CNAS.						
Average calendar days from receipt of complaint to resolution.		367	346	290		
Average time it takes to resolve a complaint, from time the complaint resolved.	int is receive	ed, investigated, and				
Total number of certifications denied, revoked, or suspended and c Total number of certifications denied, revoked, or suspended, and c	•		95	130		
Percent of CNAs with disciplinary action.		0.32	0.50	0.50		
Total investigations conducted-status closed.		417	433	500		
Percent of investigations resulting in disciplinary enforcement action	on.	0.28	37.4	30		
Average calendar days per investigation from start to final adjudica		676	346	350		
Average number of days to close a case, from beginning the investi	gation throu	gh final resolution.				
Investigation resulting in dismissals LNA & CNA			14	15		

				2019	2020	2021
Grant/Project and Description	CFDA	Grantor	AFIS ID	Received	Est. Rev.	Est. Rev. Footnote(s)
State Survey and Certification of Health Care Providers and Suppliers (Title XVIII) Medicare	93.777	Department of Health and Human Services	200000	209.7	209.7	209.7 6

Agency: Board of Nursing

				2019	2020	2021
Grant/Project and Description	CFDA	Grantor	AFIS ID	Received	Est. Rev.	Est. Rev. Footnote(s)
State Survey and Certification of Health Care Providers and Suppliers (Title XVIII) Medicare	93.777	Department of Health and Human Services	300000	205.0	205.0	205.0 6

To provide financial assistance to any State which is able and willing to determine through its State health agency or other appropriate State agency that providers and suppliers of health care services are in compliance with Federal regulatory health and safety standards and conditions of participation.

Grant/Project and Description	CFDA	Grantor	AFIS ID	2019 Received	2020 Est. Rev.	2021 Est. Rev.	Footnote(s)
State Survey and Certification of Health Care Providers and Suppliers (Title XVIII) Medicare	93.777	Department of Health and Human Services	300000	205.0	205.0	205.0	·- <u></u>
Performance Measures		<u>2019</u>	2020	<u>2021</u>			
Nursing assistant candidates taking certification exam.		4058	4883	4800			
The annual number of individuals who have completed the nursing the exam for certification (to be placed on the 'registry').	g assistant tra	aining program that take					
Total number of CNA programs surveyed.		47	45	50			
Annually, how many CNA. training programs were surveyed by th	e Nursing B	oard.					
Total applications received (Initial, Renewal)		15458	14489	15000			
Total annual number of initial and renewal applications for nursing	g assistant ce	ertification/licensing.					
Average calendar days from receipt of completed application to decertification/licensing.	enial of	715	710	650			
Average calendar days to process an application to determine not t	to certify/lice	ense an applicant.					
Exam and endorsement certificates issued		4492	4170	4000			
The total number of nursing assistant certificates passed exam in A certificate and for individuals new to the state that hold a certificate							
Renewals issued.		10652	9140	9000			
Total number of individuals renewing certification/licensing each valid for two years.	year. Once is	ssued the certificate is					

Agency: Board of Nursing

				2019	2020	2021	
Grant/Project and Description	CFDA	Grantor	AFIS ID	Received	Est. Rev.	Est. Rev.	Footnote(s)
State Survey and Certification of Health Care Providers and Suppliers (Title XVIII) Medicare	93.777	Department of Health and Human Services	300000	205.0	205.0	205.0	6
Total individuals certified/licensed as nursing assistants		28832	27469	27500			
The annual number of individuals holding nursing assistant certifications	ation/licens	ing.					
Total complaints received.		423	889	800			
Annual number of complaints for CNAs/LNAs.							
Average calendar days from receipt of complaint to resolution.		367	346	290			
Average time it takes to resolve a complaint, from time the complaint resolution is reached.	int is receiv	ed, investigated, and					
Total number of certifications/licenses denied, revoked, or suspend penalties.	led, and civi	il 127	95	130			
Percent of CNAs/LNAs with disciplinary action.		0.32	0.50	0.50			
Total investigations conducted-status closed.		417	433	500			
Percent of investigations resulting in disciplinary enforcement action	on.	0.28	37.4	30			
Average calendar days per investigation from start to final adjudica Average time it takes to close a case, from beginning of investigation		676 esolution.	346	350			
Investigations resulting in dismissals LNA & CNA			14	15			

Grant/Project and Description	CFDA	Grantor	AFIS ID	2019 Received	2020 Est. Rev.	2021 Est. Rev. Footnote(s)
State Survey and Certification of Health Care Providers and Suppliers (Title XVIII) Medicare	93.777	Department of Health and Human Services	300000	205.0	205.0	205.0 6
	Total (Available/Received)			414.7	414.7	414.7
20	2019 Uses of Funds					
FT	FTE			5.7		
Per	rsonal Service	es		234.4		
En	nployee-Relat	ed Expenditures		86.3		
All	Other Opera	ting Expenditures		94.0		
	Subtotal			414.7		
La	Land Acquisition and Capital Projects			0.0		
Pas	ss-Through F	unds		0.0		
	Total Uses	s of Funds		<b>414.7</b> 16		

Agency: Arizona State Parks

Grant/Project and Description	CFDA	Grantor	AFIS ID	2019 Received	2020 Est. Rev.	2021 Est. Rev.	Footnote(s)
Historic Preservation Fund Grants-In-Aid	15.904	Department of the Interior	410000	805.6	818.4	818.4	6
To provide matching grants to States for the identification, evaluation as survey, planning technical assistance, acquisition, development, as properties; to provide matching grants to States to expand the Nation districts, sites, buildings, structures, and objects significant in Americulture at the National, State and local levels) to assist Federal, State organizations and private individuals in carrying out historic preservand Alaskan Native Corporations to preserve their culture.	nd certain Fe nal Register of can history, a c, and Local O	deral tax incentives avait of Historic Places, (the Narchitecture, archeology, Government agencies, no	lable for histori fation's listing o engineering an onprofit	c f d			
Performance Measures		2019	2020	2021			
Operate and support the State Historic Preservation Office		767.4	906.5	746.3			
Operate and support the State Historic Preservation Office.							

Historic Preservation Fund Grants-In-Aid

15.904 Department of the 440016 0.0 0.0 0.0 0.0 0.0 1.0 Interior

To provide matching grants to States for the identification, evaluation, and protection of historic properties by such means as survey, planning technical assistance, acquisition, development, and certain Federal tax incentives available for historic properties; to provide matching grants to States to expand the National Register of Historic Places, (the Nation's listing of districts, sites, buildings, structures, and objects significant in American history, architecture, archeology, engineering and culture at the National, State and local levels) to assist Federal, State, and Local Government agencies, nonprofit organizations and private individuals in carrying out historic preservation activities; and to provide grants to Indian Tribes and Alaskan Native Corporations to preserve their culture.

Performance Measures	<u>2019</u>	2020	<u>2021</u>
Aid to Certified Local Governments	52.5	0.0	0.0

Agency: Arizona State Parks

Grant/Project and Description	CFDA	Grantor	AFIS ID	2019 Receiv		2020 Est. Rev.	2021 Est. Rev.	Footnote(s)
Historic Preservation Fund Grants-In-Aid	15.904	Department of the Interior	440017	8	87.6	0.0	0.0	2, 6, 8
To provide matching grants to States for the identification, evalua as survey, planning technical assistance, acquisition, development properties; to provide matching grants to States to expand the Nat districts, sites, buildings, structures, and objects significant in Amculture at the National, State and local levels) to assist Federal, Storganizations and private individuals in carrying out historic present Alaskan Native Corporations to preserve their culture.	, and certain Formula Register erican history, ate, and Local	ederal tax incentives avait of Historic Places, (the Narchitecture, archeology, Government agencies, no	ilable for historication's listing of engineering and conprofit	c f d				
Performance Measures		<u>2019</u>	2020	<u>2021</u>				
Aid to Certified Local Governments		0.0	87.6	0.0				
Historic Preservation Fund Grants-In-Aid	15.904	Department of the	440018		10.0	79.6	0.0	2, 6

Interior

To provide matching grants to States for the identification, evaluation, and protection of historic properties by such means as survey, planning technical assistance, acquisition, development, and certain Federal tax incentives available for historic properties; to provide matching grants to States to expand the National Register of Historic Places, (the Nation's listing of districts, sites, buildings, structures, and objects significant in American history, architecture, archeology, engineering and culture at the National, State and local levels) to assist Federal, State, and Local Government agencies, nonprofit organizations and private individuals in carrying out historic preservation activities; and to provide grants to Indian Tribes and Alaskan Native Corporations to preserve their culture.

Performance Measures	<u>2019</u>	<u>2020</u>	<u>2021</u>
Aid to Certified Local Governments	0.0	10.0	79.6

Agency: Arizona State Parks

Grant/Project and Description	CFDA	Grantor	AFIS ID	Rece		2020 Est. Rev.	2021 Est. Rev.	Footnote(s)
Historic Preservation Fund Grants-In-Aid	15.904	Department of the Interior	440019		0.0	0.0	90.9	2, 3, 6
To provide matching grants to States for the identification, evaluation as survey, planning technical assistance, acquisition, development, properties; to provide matching grants to States to expand the National districts, sites, buildings, structures, and objects significant in Ame culture at the National, State and local levels) to assist Federal, State organizations and private individuals in carrying out historic present and Alaskan Native Corporations to preserve their culture.	and certain F onal Register rican history, te, and Local	ederal tax incentives avail of Historic Places, (the Narchitecture, archeology, Government agencies, no	ilable for histori Nation's listing o , engineering an onprofit	c f d				
Performance Measures		<u>2019</u>	2020	2021				
Aid to Certified Local Governments		0.0	0.0	0.0				
Historic Preservation Fund Grants-In-Aid	15.904	Department of the Interior	440020		0.0	0.0	0.0	2, 5, 6

To provide matching grants to States for the identification, evaluation, and protection of historic properties by such means as survey, planning technical assistance, acquisition, development, and certain Federal tax incentives available for historic properties; to provide matching grants to States to expand the National Register of Historic Places, (the Nation's listing of districts, sites, buildings, structures, and objects significant in American history, architecture, archeology, engineering and culture at the National, State and local levels) to assist Federal, State, and Local Government agencies, nonprofit organizations and private individuals in carrying out historic preservation activities; and to provide grants to Indian Tribes and Alaskan Native Corporations to preserve their culture.

Performance Measures	<u>2019</u>	<u>2020</u>	<u>2021</u>
Aid to Certified Local Governments	0.0	0.0	0.0

Agency: Arizona State Parks

				2019	2020	2021
Grant/Project and Description	CFDA	Grantor	AFIS ID	Received	Est. Rev.	Est. Rev. Footnote(s)
Recreational Trails Program	20.219	Department of Transportation	471200	0.0	0.0	0.0 2,6

Performance Measures	<u>2019</u>	2020	<u>2021</u>
Pass Thru - Acq, Dev, Maint of NON-Motorized Recreational Trails on Public Lands FFY12	20.6	0.0	0.0
Pass Thru - Acq, Dev, Maint of Motorized Recreational Trails on Public Lands FFY12	5.2	0.0	0.0

Agency: Arizona State Parks

				2019	2020	2021
Grant/Project and Description	CFDA	Grantor	AFIS ID	Received	Est. Rev.	Est. Rev. Footnote(s)
Recreational Trails Program	20,219	Department of Transportation	471400	88.8	0.0	0.0 1, 2, 6, 8

Performance Measures	<u>2019</u>	<u>2020</u>	<u>2021</u>	
Pass Thru Aid - Acq, Dev, Maint of Non-Motorized Recreational Trails on Public Lands	105.3	0.0	0.0	
Pass Thru - Acq, Dev, Maint of NON-Motorized Recreational Trails on Public Lands FFY14				
Pass Thru - Acq, Dev, Maint of Motorized Recreational Trails on Public Lands FFY14	93.0	61.3	0.0	
Pass Thru Aid - Acq, Dev, Maint of Diversified Recreational Trails on Public Lands	200.8	27.5	0.0	
Pass Thru - Acq, Dev, Maint of Diversified Recreational Trails on Public Lands FFY14				

Agency: Arizona State Parks

				2019	2020	2021
Grant/Project and Description	CFDA	Grantor	AFIS ID	Received	Est. Rev.	Est. Rev. Footnote(s)
Recreational Trails Program	20.219	Department of Transportation	471500	441.1	524.4	0.0 1, 2, 6

Performance Measures	<u>2019</u>	2020	<u>2021</u>
Pass Thru - Acq, Dev, Maint of NON-Motorized Recreational Trails on Public Lands FFY15	152.9	63.4	36.2
Pass Thru - Acq, Dev, Maint of NON-Motorized Recreational Trails on Public Lands F	FY15		
Pass Thru - Acq, Dev, Maint of Motorized Recreational Trails on Public Lands FFY15	87.9	119.0	366.5
Pass through aid assistance to public land managers for the acquisition, planning, develor maintenance of motorized recreational trails FFY15	opment and		
Pass Thru - Acq, Dev, Maint of Diversified Recreational Trails on Public Lands FFY15	426.6	264.9	132.2
Pass through aid awards for acquisition, development and maintenance of recreational transportation modes FFY15	ails for diverse	e	

Agency: Arizona State Parks

				2019	2020	2021
Grant/Project and Description	CFDA	Grantor	AFIS ID	Received	Est. Rev.	Est. Rev. Footnote(s)
Recreational Trails Program	20.219	Department of Transportation	471600	772.0	657.0	0.0

Performance Measures	<u>2019</u>	<u>2020</u>	<u>2021</u>
Pass Thru - Acq, Dev, Maint of NON-Motorized Recreational Trails on Public Lands FFY16	0.0	361.2	359.5
Pass Thru - Acq, Dev, Maint of Motorized Recreational Trails on Public Lands FFY16	0.0	373.2	335.1

Agency: Arizona State Parks

				2019	2020	2021
Grant/Project and Description	CFDA	Grantor	AFIS ID	Received	Est. Rev.	Est. Rev. Footnote(s)
Recreational Trails Program	20.219	Department of Transportation	471700	257.6	673.1	754.0 1, 2, 6

Performance Measures	<u>2019</u>	2020	<u>2021</u>
FFY 2017 Program Administration	75.6	0.0	0.0
Administration of the Recreational Trails Program during FFY 2017. Project dollars assig ADOT SFY 2019 new obligations cycle.	ened to the		
Recreational Trails Program Public Safety Education FFY 2017 Funds	0.0	33.2	31.3
Recreational Trails Program Public Safety Education FFY 2017 Funds - 25% / 50% / 25 spending in SFY 2019 /2020 / 2021.	% EST		
Pass Thru - Acq, Dev, Maint of NON-Motorized Recreational Trails on Public Lands FFY 2017 Funds	0.0	0.0	504.2
Pass Thru - Acq, Dev, Maint of NON-Motorized Recreational Trails on Public Lands FI 25% / 50% / 25% EST spending in SFY 2019 /2020 / 2021	FY 2017 Fund	s-	
Pass Thru - Acq, Dev, Maint of Motorized Recreational Trails on Public Lands FFY17 Funds	0.0	0.0	290.2
Pass Thru - Acq, Dev, Maint of Motorized Recreational Trails on Public Lands FFY17 I 50% / 25% EST spending in SFY 2019 /2020 / 2021	Funds - 25% /		

Agency: Arizona State Parks

				2019	2020	2021
Grant/Project and Description	CFDA	Grantor	AFIS ID	Received	Est. Rev.	Est. Rev. Footnote(s)
Recreational Trails Program	20.219	Department of Transportation	471800	107.5	842.3	842.3 1, 2, 6

To provide funds to the States to develop and maintain recreational trails and trail-related facilities for both nonmotorized and motorized recreational trail uses. The funds represent a portion of the motor fuel excise tax collected from nonhighway recreational fuel use.

Performance Measures		<u>2019</u>	<u>2020</u>	<u>2021</u>				
FFY 2018 Program Administration		28.0	107.5	0.0				
Recreational Trails Program Public Safety Education FFY 2018	Funds	0.0	0.0	30.0				
Pass Thru - Acq, Dev, Maint of NON-Motorized Recreational T Lands FFY18	rails on Public	0.0	0.0	523.5				
Pass Thru - Acq, Dev, Maint of Motorized Recreational Trails o FFY18	n Public Lands	0.0	0.0	288.8				
Recreational Trails Program	20.219	Department of Transportation	47190	0	23.0	112.5	0.0	1, 2, 6

Performance Measures	<u>2019</u>	2020	<u>2021</u>
FFY 2019 Program Administration	0.0	23.0	112.5

Agency: Arizona State Parks

Grant/Project and Description	CFDA	Grantor	AFIS ID	2019 Received	2020 Est. Rev.	2021 Est. Rev.	Footnote(s)
Outdoor Recreation_Acquisition, Development and Planning	15.916	Department of the Interior	480742	0.0	929.7	0.0	2, 3, 6
To provide financial assistance to the States and their political subdi Outdoor Recreation Plans (SCORPs) and acquisition and developme general public, to meet current and future needs.				ve			
Performance Measures		<u>2019</u>	<u>2020</u>	<u>2021</u>			
Construct five restroom/shower buildings and one lift station at Lal State Park	ke Havasu	0.0	0.0	929.7			
Outdoor Recreation_Acquisition, Development and Planning	15.916	Department of the Interior	480743	0.0	0.0	0.0	2, 6

To provide financial assistance to the States and their political subdivisions for the preparation of Statewide Comprehensive Outdoor Recreation Plans (SCORPs) and acquisition and development of outdoor recreation areas and facilities for the general public, to meet current and future needs.

Performance Measures	2019	<u>2020</u>	<u>2021</u>
Produce the five-year Statewide Comprehensive Outdoor Recreation Plan, for 2018 through 2022	6.0	0.0	0.0
Produce the five-year Statewide Comprehensive Outdoor Recreation Plan, for 2018 the Arizona State Parks will gather information and data regarding recreation issues and fur resources, recreation participation, and recreation on	•	n	

Agency: Arizona State Parks

Grant/Project and Description	CFDA	Grantor	AFIS ID	2019 Received	2020 Est. Rev.	2021 Est. Rev.	Footnote(s)
Outdoor Recreation_Acquisition, Development and Planning	15.916	Department of the Interior	480744	0.0	201.1	200.0	2, 3, 6
To provide financial assistance to the States and their political subdi- Outdoor Recreation Plans (SCORPs) and acquisition and developme general public, to meet current and future needs.				ive			
Performance Measures		<u>2019</u>	2020	2021			
LWCF16 ASP Capital - Roper Lake SP - RR/SH Bldg and WW U	Jpgrades	0.0	0.0	201.1			
Outdoor Recreation_Acquisition, Development and Planning	15.916	Department of the Interior	480745	0.0	87.5	87.5	2, 3, 6
To provide financial assistance to the States and their political subdi- Outdoor Recreation Plans (SCORPs) and acquisition and developme general public, to meet current and future needs.		1 1		ive			
Performance Measures		<u>2019</u>	<u>2020</u>	<u>2021</u>			
LWCF16 ASP Capital - Homolovi SP Campsite Shade Structures		0.0	0.0	87.5			
Outdoor Recreation_Acquisition, Development and Planning	15.916	Department of the Interior	480746	0.0	100.0	100.0	2, 3, 6
To provide financial assistance to the States and their political subditional Outdoor Recreation Plans (SCORPs) and acquisition and development general public, to meet current and future needs.				ive			
Performance Measures		<u>2019</u>	<u>2020</u>	<u>2021</u>			
LWCF16 ASP Capital - Oracle SP Septic System Improvements		0.0	0.0	100.0			

Agency: Arizona State Parks

Grant/Project and Description	CFDA	Grantor	AFIS ID	201 Recei		2020 Est. Rev.	2021 Est. Rev.	Footnote(s)
Outdoor Recreation_Acquisition, Development and Planning	15.916	Department of the Interior	480747		0.0	178.4	0.0	2, 3, 6
To provide financial assistance to the States and their political subdi Outdoor Recreation Plans (SCORPs) and acquisition and developme general public, to meet current and future needs.				ve				
Performance Measures		<u>2019</u>	<u>2020</u>	2021				
LWCF16 ASP Capital - Tonto Natural Bridge SP Pedestrian Bridge	e	0.0	178.4	0.0				
Outdoor Recreation_Acquisition, Development and Planning	15.916	Department of the Interior	480748		0.0	43.8	43.7	2, 3, 6
To provide financial assistance to the States and their political subdi Outdoor Recreation Plans (SCORPs) and acquisition and developme general public, to meet current and future needs.				ve				
Performance Measures		2019	2020		7			
		2017	<u>2020</u>	<u>2021</u>				
LWCF16 ASP Capital - Red Rock SP Bridge Reconstruction		0.0	0.0	<u>2021</u> 43.8				
LWCF16 ASP Capital - Red Rock SP Bridge Reconstruction  Outdoor Recreation_Acquisition, Development and Planning	15.916				0.0	96.2	96.3	2, 3, 6
	visions for th	Department of the Interior	0.0 480751 de Comprehensi	43.8	0.0	96.2	96.3	2, 3, 6
Outdoor Recreation_Acquisition, Development and Planning  To provide financial assistance to the States and their political subditional Outdoor Recreation Plans (SCORPs) and acquisition and development	visions for th	Department of the Interior	0.0 480751 de Comprehensi	43.8	0.0	96.2	96.3	2, 3, 6

Agency: Arizona State Parks

LWCF17 Pass Thru - Town of Fredonia Pool Improvement

Grant/Project and Description	CFDA	Grantor	AFIS ID	201 Recei		2020 Est. Rev.	2021 Est. Rev.	Footnote(s)
Outdoor Recreation_Acquisition, Development and Planning	15.916	Department of the Interior	480752		0.0	171.2	171.3	2, 3, 6
To provide financial assistance to the States and their political subditional Outdoor Recreation Plans (SCORPs) and acquisition and development general public, to meet current and future needs.				ive				
Performance Measures		<u>2019</u>	<u>2020</u>	<u>2021</u>				
LWCF16 ASP Capital - Dead Horse Ranch SP Cabins & Restroon	1	0.0	0.0	171.2				
Outdoor Recreation_Acquisition, Development and Planning	15.916	Department of the Interior	480754		56.8	93.8	0.0	2, 6
To provide financial assistance to the States and their political subdi Outdoor Recreation Plans (SCORPs) and acquisition and developme general public, to meet current and future needs.		* *		ive				
Performance Measures		<u>2019</u>	<u>2020</u>	<u>2021</u>				
LWCF17 Pass Thru - Coconino County Fort Tuthill Bike Park		0.00	56.8	93.8				
Outdoor Recreation_Acquisition, Development and Planning	15.916	Department of the Interior	480755		0.0	88.2	88.2	2, 3, 6
To provide financial assistance to the States and their political subdi Outdoor Recreation Plans (SCORPs) and acquisition and developme general public, to meet current and future needs.				ve				
Performance Measures		<u>2019</u>	<u>2020</u>	<u>2021</u>				

Federal Operating Budget Detail

0.0

0.0

88.2

Agency: Arizona State Parks

Grant/Project and Description	CFDA	Grantor	AFIS ID	2019 Receiv		2020 Est. Rev.	2021 Est. Rev.	Footnote(s)
Outdoor Recreation_Acquisition, Development and Planning	15.916	Department of the Interior	480756		0.0	30.7	30.7	2, 3, 6
To provide financial assistance to the States and their political subdi- Outdoor Recreation Plans (SCORPs) and acquisition and developme general public, to meet current and future needs.				ive				
Performance Measures		<u>2019</u>	<u>2020</u>	<u>2021</u>				
LWCF17 Pass Thru - Pima County Memorial Park Project		0.0	0.0	30.7				
Outdoor Recreation_Acquisition, Development and Planning	15.916	Department of the Interior	480757		0.0	38.8	38.7	2, 3, 6
To provide financial assistance to the States and their political subdi- Outdoor Recreation Plans (SCORPs) and acquisition and developme general public, to meet current and future needs.				ive				
Performance Measures		<u>2019</u>	<u>2020</u>	<u>2021</u>				
LWCF18 Pass Thru - La Paz County Riverfront Renovation Project	ct	0.0	0.0	38.8				
Outdoor Recreation_Acquisition, Development and Planning	15.916	Department of the Interior	480758		0.0	525.0	525.0	2, 3, 6
To provide financial assistance to the States and their political subdi- Outdoor Recreation Plans (SCORPs) and acquisition and developme general public, to meet current and future needs.				ive				
Performance Measures		<u>2019</u>	2020	<u>2021</u>				
LWCF18 Cattail Cove State Park Upper Cattail Unit Redevelopme	ent	0.0	0.0	525.0				

Agency: Arizona State Parks

Grant/Project and Description	CFDA	Grantor	AFIS ID	2019 Received	2020 Est. Rev.	2021 Est. Rev.	Footnote(s)
Outdoor Recreation_Acquisition, Development and Planning	15.916	Department of the Interior	480759	0.0	350.0	350.0	2, 3, 6
To provide financial assistance to the States and their political subdi- Outdoor Recreation Plans (SCORPs) and acquisition and developme general public, to meet current and future needs.		1 1		ve			
Performance Measures		<u>2019</u>	<u>2020</u>	<u>2021</u>			
LWCF18 Rockin' River Ranch State Park Development		0.0	0.0	350.0			
Outdoor Recreation_Acquisition, Development and Planning	15.916	Department of the Interior	480760	0.0	88.7	88.8	2, 3, 6
To provide financial assistance to the States and their political subdi- Outdoor Recreation Plans (SCORPs) and acquisition and developme general public, to meet current and future needs.		1 1		ve			
Performance Measures		<u>2019</u>	<u>2020</u>	<u>2021</u>			
LWCF18 Pass Thru - City of Sierra Vista Lighting Improvement		0.0	0.0	88.7			
Outdoor Recreation_Acquisition, Development and Planning	15.916	Department of the Interior	480761	0.0	39.1	39.1	2, 3, 6
To provide financial assistance to the States and their political subdi- Outdoor Recreation Plans (SCORPs) and acquisition and developme general public, to meet current and future needs.				ve			
Performance Measures		<u>2019</u>	<u>2020</u>	<u>2021</u>			
LWCF18 Pass Thru - Town of Eagar Splash Pad		0.0	0.0	39.1			

Agency: Arizona State Parks

CFDA	Grantor	AFIS ID			2020 Est. Rev.	2021 Est. Rev.	Footnote(s)
15.916	Department of the Interior	480762		0.0	100.0	100.0	2, 3, 6
		-	sive				
	<u>2019</u>	2020	2021				
	0.0	0.0	100.0				
15.916	Department of the Interior	480763		0.0	102.1	0.0	2, 3, 6
			sive				
	<u>2019</u>	2020	2021				
	0.0	0.0	102.1				
15.511	Department of the Interior	491203		0.0	0.0	0.0	2, 6
,	15.916 visions for the nt of outdoor  15.916 visions for the nt of outdoor	15.916 Department of the Interior visions for the preparation of Statewint of outdoor recreation areas and fa   2019 0.0  15.916 Department of the Interior visions for the preparation of Statewint of outdoor recreation areas and fa   2019 0.0	15.916 Department of the Interior  visions for the preparation of Statewide Comprehensent of outdoor recreation areas and facilities for the  \[ \frac{2019}{0.0} \frac{2020}{0.0} \]  15.916 Department of the Interior  visions for the preparation of Statewide Comprehensent of outdoor recreation areas and facilities for the \[ \frac{2019}{0.0} \frac{2020}{0.0} \]  \[ \frac{2019}{0.0} \frac{2020}{0.0} \]	CFDA Grantor AFIS ID Records 15.916 Department of the Interior visions for the preparation of Statewide Comprehensive and facilities for the Polymer of outdoor recreation areas and facilities for the Polymer of the Interior visions for the preparation of Statewide Comprehensive and Interior visions for the preparation of Statewide Comprehensive and facilities for the Polymer of outdoor recreation areas and facilities for the Polymer of O.O. O.O. 102.1	15.916 Department of the Interior  visions for the preparation of Statewide Comprehensive and of outdoor recreation areas and facilities for the    2019   2020   2021     0.0   0.0   100.0    15.916 Department of the Interior  visions for the preparation of Statewide Comprehensive and of outdoor recreation areas and facilities for the    2019   2020   2021     0.0   0.0   102.1	CFDA Grantor AFIS ID Received Est. Rev.  15.916 Department of the Interior  visions for the preparation of Statewide Comprehensive nt of outdoor recreation areas and facilities for the    2019   2020   2021     0.0   0.0   100.0    15.916 Department of the Interior  visions for the preparation of Statewide Comprehensive nt of outdoor recreation areas and facilities for the    2019   2020   2021     visions for the preparation of Statewide Comprehensive nt of outdoor recreation areas and facilities for the    2019   2020   2021     0.0   0.0   102.1	CFDAGrantorAFIS IDReceivedEst. Rev.Est. Rev.15.916Department of the Interior $480762$ $0.0$ $100.0$ $100.0$ visions for the preparation of Statewide Comprehensive nt of outdoor recreation areas and facilities for the $\frac{2019}{0.0}$ $\frac{2020}{0.0}$ $\frac{2021}{100.0}$ visions for the preparation of Statewide Comprehensive nt of outdoor recreation areas and facilities for the $\frac{2019}{0.0}$ $\frac{2020}{0.0}$ $\frac{2021}{102.1}$

To manage and protect cultural resources on Reclamation land; provide for the curation of and public access to collectible heritage assets, including the increase of public awareness, appreciation, and knowledge of these resources; and proivde for the protection and preservation of the tribal cultural resources impacted by operations of some Reclamtion projects.

Performance Measures	<u>2019</u>	<u>2020</u>	<u>2021</u>
Train & coordinate a 900-member volunteer force to monitor archaeological sites on public lands in Arizona.	22.1	0.0	0.0

Agency: Arizona State Parks

Grant/Project and Description	CFDA	Grantor	AFIS ID	2019 Received	2020 Est. Rev.	2021 Est. Rev.	Footnote(s)
Cultural Resource Management	15.224	Department of the Interior	491403	20.	5 0.0	0.0	2, 6, 8
To manage and protect cultural resources on the public lands and t resources. Most of these lands are located in the Western United S	-		riation of these				
Performance Measures		<u>2019</u>	2020	<u>2021</u>			
Data entry of historic property information into the AZSITE data	base.	33.0	20.6	0.0			
Data entry of GPS historic property data, and maintenance of cul Public Land managers. Data entry service of BLM data is provide		•					
Cultural Resource Management	15.224	Department of the Interior	491404	(0.	0.0	0.0	2, 6, 7

To manage and protect cultural resources on the public lands and to increase public awareness and appreciation of these resources. Most of these lands are located in the Western United States and Alaska.

Performance Measures	<u>2019</u>	<u>2020</u>	<u>2021</u>
Train & coordinate a 900-member volunteer force to monitor archaeological sites on public lands in Arizona.	0.0	0.0	0.0

Agency: Arizona State Parks

				2019	2020	2021
Grant/Project and Description	CFDA	Grantor	AFIS ID	Received	Est. Rev.	Est. Rev. Footnote(s)
<b>Boating Safety Financial Assistance</b>	97.012	Department of Homeland Security	491502	0.3	0.0	0.0 2.6

To encourage greater State participation and uniformity in boating safety, permit the States to assume the greater share of boating safety education, assistance, and enforcement activities, and to assist the States in developing, carrying out and financing their recreational boating safety programs. Awards are also made available to national nonprofit public service organizations to support national recreational boating safety activities.

Performance Measures	2019	2020	2021
Operating the Lake Havasu Water Safety Center			
Performance Measures	<u>2019</u>	<u>2020</u>	<u>2021</u>
Cost share IGA with US Coast Guard for multi-agency use of Lake Havasu			
Water Safety Center facilities			
Performance Measures	<u>2019</u>	<u>2020</u>	<u>2021</u>
Operate and maintain the Lake Havasu Water Safety Center for multi-agency law enforcement access.	2.1		1.2
Operate and maintain secured facilities at centralized location on Lake Havasu, for mult law enforcement access as needed for coordination and communications, and storage of equipment, patrol boats and impounded personal property	~ .	ng	
Performance Measures	<u>2019</u>	<u>2020</u>	<u>2021</u>
Operate and maintain the Lake Havasu Water Safety Center for boating law enforcement coordination and facilities access.	2.1	0.0	0.3
Operate and maintain the Lake Havasu Water Safety Center for boating law enforcement and facilities access.NOTE regarding erroneous CFDA NO. used: I was unable to save number or record without a CFDA No picked from the drop-down			

Agency: Arizona State Parks

				2019	2020	2021
Grant/Project and Description	CFDA	Grantor	AFIS ID	Received	Est. Rev.	Est. Rev. Footnote(s)
Estuary Habitat Restoration Program	12.130	<b>Department of Defense</b>	491701	0.0	15.0	5.0 2

The objectives of the ERA program are to provide Federal assistance for estuary habitat restoration projects while encouraging partnerships among public agencies and non-governmental organizations, supporting innovation, and monitoring the success of funded projects.

Performance Measures	<u>2019</u>	2020	<u>2021</u>
Train & coordinate a 900-member volunteer force to monitor archaeological sites on public lands in Arizona.	0.0	0.0	15.0
Train & coordinate a 900-member volunteer force to monitor archaeological sites on	public lands in		

Train & coordinate a 900-member volunteer force to monitor archaeological sites on public lands in Arizona. Cooperative Agreement with Luke Air Force Base in support of the AZ Site Steward Program and monitoring of archaeological sites on the Barry Goldwa

Agency: Arizona State Parks

				2019	2020	2021
Grant/Project and Description	CFDA	Grantor	AFIS ID	Received	Est. Rev.	Est. Rev. Footnote(s)
Highway Planning and Construction	20.205	Department of Transportation	491702	0.0	10.0	10.0 2, 3, 6

Federal-aid Highway Program: To assist State transportation agencies in the planning and development of an integrated, interconnected transportation system important to interstate commerce and travel by constructing and rehabilitating the National Highway System (NHS), including the Eisenhower Interstate System; for transportation improvements to many other public roads; to provide aid for the repair of Federal-aid highways following disasters; to foster safe highway design; to replace or rehabilitate deficient or obsolete bridges; and to provide for other special purposes. This program also provides for the improvement of roads in Puerto Rico, Guam, the U.S. Virgin Islands, American Samoa, and the Commonwealth of the Northern Mariana Islands. The Federal Lands Transportation Program (FLTP) provides assistance to the Federal Land Management Agencies (FLMAs) for Federally-owned roads and trails. It provides transportation engineering services and funding for planning, design, construction, and rehabilitation of the highways and bridges providing access to and on federally owned lands. The Federal Lands Highway organization also provides training, technology, deployment, engineering services, and products to other customers.

Performance Measures	<u>2019</u>	<u>2020</u>	<u>2021</u>
Provide expedited archaeological compliance reviews of ADOT's Federal and State funded highway projects 2016-2026.	9.3	0.0	10.0
Provide expedited archaeological compliance reviews of ADOT's proposed Federal a highway projects 2016-2026.	and State funded		

Agency: Arizona State Parks

Grant/Project and Description	CFDA Grantor	AFIS ID	2019 Received	2020 Est. Rev.	2021 Est. Rev. Footnote(s)
	Total (Available/Received)	_	2,670.8	6,996.6	4,479.9
	2019 Uses of Funds				
	FTE		11.0	•	
	Personal Services		724.9		
	Employee-Related Expenditures		251.4		
	All Other Operating Expenditures		158.0		
	Subtotal		1,134.3		
	Land Acquisition and Capital Projects		0.0		
	Pass-Through Funds		1,381.4		
	<b>Total Uses of Funds</b>		<b>2,515.7</b> 16		

Agency: Board of Pharmacy

Grant/Project and Description	CFDA	Grantor	AFIS ID	2019 Received	2020 Est. Rev.	2021 Est. Rev.	Footnote(s)
Harold Rogers Prescription Drug Monitoring Program	16.754	Department of Justice	18001	140.0	50.1	0.0	6
To enhance the capacity of regulatory and law enforcement agencies prescription data through a centralized database administered by an tribal governments.				ian			
Performance Measures		<u>2019</u>	<u>2020</u>	<u>2021</u>			
Tracking number of Prescribers		27220	27500	28000			
Number of prescribers that can prescribe controlled substances							
	Total (Av	ailable/Received)		140.0	50.1		0.0
2019	9 Uses of Fu	unds					
FTE	E			0.5	•		
Pers	sonal Service	es		69.1			
Emp	oloyee-Relat	ted Expenditures		20.9			
All	Other Opera	ting Expenditures		50.0			
	Subtotal			140.0			
Lane	d Acquisitio	n and Capital Projects		0.0			
Pass	s-Through F	unds		0.0			
	Total Uses	s of Funds		140.0 16			

**Commission for Postsecondary Education** Agency:

				2019	2020	2021	Footnote(s)
Grant/Project and Description	CFDA	Grantor	AFIS ID	Received	Est. Rev.	Est. Rev.	
WIA Adult Program	17.258	Department of Labor	21900	142.3	184.8	184.8	1
To prepare workers particularly disadvantaged, low-skilled, and search assistance and training. Program performance is measured unsubsidized employment, and earnings. The program serves indi The employment goals will be measured using the Unemployment customer satisfaction goals will be measured by sampling.	by entry into viduals and he	unsubsidized employment, a lps employers meet their wo	retention in orkforce needs.				
Performance Measures		<u>2019</u>	<u>2020</u>	2021			
FAFSA Completion		90		250			
Schools signed up to patriate in FAFSA Completion							
WIA Adult Program	17.258	Department of Labor	22000	0.0	0.0	0.0	2, 4, 6, 8

To prepare workers -- particularly disadvantaged, low-skilled, and underemployed adults -- for good jobs by providing job search assistance and training. Program performance is measured by entry into unsubsidized employment, retention in unsubsidized employment, and earnings. The program serves individuals and helps employers meet their workforce needs. The employment goals will be measured using the Unemployment Insurance Wage Records Information System and customer satisfaction goals will be measured by sampling.

Performance Measures	<u>2019</u>	2020	<u>2021</u>
Schools Receiving Grant	31	1	0
Schools Receiving College Readiness Exam Pilot Grant			

**Agency:** Commission for Postsecondary Education

Grant/Project and Description	CFDA Grantor	AFIS ID	2019 Received	2020 Est. Rev.	2021 Est. Rev. Footnote(s)
	Total (Available/Received)	_	142.3	184.8	184.8
	2019 Uses of Funds				
	FTE		1.5	•	
	Personal Services		77.6		
	Employee-Related Expenditures		18.5		
	All Other Operating Expenditures		170.7		
	Subtotal		266.8		
	Land Acquisition and Capital Projects		0.0		
	Pass-Through Funds		0.0		
	<b>Total Uses of Funds</b>		<b>266.8</b> 16		

**Agency:** Department of Public Safety

				2019	2020	2021
Grant/Project and Description	CFDA	Grantor	AFIS ID	Received	Est. Rev.	Est. Rev. Footnote(s)
Homeland Security Grant Program	97.067	Department of Homeland Security	617000	0.0	0.0	0.0 2,6

FY 2012 HSGP and THSGP provide grant funding to assist state and local governments in obtaining the resources required to support the National Preparedness Goal's (NPG's) associated mission areas and core capabilities. FY 2012 THSGP provides funding directly to eligible tribes to help strengthen the nation against risks associated with potential terrorist attacks. The FY 2012 HSGP is comprised of three interconnected grant programs:

- State Homeland Security Program (SHSP): SHSP supports the implementation of State Homeland Security Strategies to address the identified planning, organization, equipment, training, and exercise needs to prevent, protect against, mitigate, respond to, and recover from acts of terrorism and other catastrophic events.
- Urban Areas Security Initiative (UASI): The UASI program addresses the unique planning, organization, equipment, training, and exercise needs of high-threat, high-density Urban Areas, and assists them in building an enhanced and sustainable capacity to prevent, protect against, mitigate, respond to, and recover from acts of terrorism.
- Operation Stonegarden (OPSG): OPSG supports enhanced cooperation and coordination among local, tribal, territorial, State, and Federal law enforcement agencies in a joint mission to secure the United States' borders along routes of ingress from international borders to include travel corridors in States bordering Mexico and Canada, as well as States and territories with international water borders.

All three programs are founded on risk-driven, capabilities-based strategic plans. These strategic plans outline capability requirements and inform how available funding may be applied to manage risk. For these plans to be effective, government officials and elected leaders, working with the whole community, must consider how to sustain current capability levels and address potential shortfalls to prevent, protect, mitigate, respond to, and recover from disasters.

The FY 2013 HSGP plays an important role in the implementation of the National Preparedness System (NPS) by supporting the building, sustainment, and delivery of core capabilities essential to achieving the National Preparedness Goal (NPG) of a secure and resilient Nation. Delivering core capabilities requires the combined effort of the whole community, rather than the exclusive effort of any single organization or level of government. The FY 2013 HSGP's allowable costs support efforts to build and sustain core capabilities across the Prevention, Protection, Mitigation, Response, and Recovery mission areas by setting the following priorities and objectives:

Priority One: Implementation of the NPS and a Whole Community Approach to Homeland Security and Emergency Management

**Agency:** Department of Public Safety

				2019	2020	2021
Grant/Project and Description	CFDA	Grantor	AFIS ID	Received	Est. Rev.	Est. Rev. Footnote(s)
Homeland Security Grant Program	97.067	Department of Homeland Security	617000	0.0	0.0	0.0 2,6

- •Objective One: Completion of the THIRA process in alignment with National Preparedness System guidance to identify the resources required to deliver core capabilities.
- •Objective Two: Conduct risk driven, capabilities-based planning through whole community councils and working groups.
- •Objective Three: Organization Typing of equipment, and credentialing and training of personnel.
- •Objective Four: Sustaining Capabilities.

Priority Two: Building and Sustaining Law Enforcement Terrorism Prevention Capabilities

•Objective One: Nationwide Suspicious Activity Reporting Initiative (NSI)

Priority Three: Maturation and Enhancement of State and Major Urban Area Fusion Centers

Objective One: Baseline Capabilities.Objective Two: Analytic Capabilities.

The Department of Homeland Security Appropriations Act, 2013 (Public Law 113-6) authorized additional funding allocated at the discretion of the Secretary of the Department Homeland Security, to support appropriated programs in FY 2013. DHS has augmented the SHSP and UASI grant programs in FY 2013 by allocating an additional \$163.4 million to support the following priority areas:

Priority Four: Innovation and Sustained Support for the National Campaign for Preparedness

•Objective One: Foster individual and community preparedness and resilience by identifying needs; mobilizing partners; and creating innovative and effective solutions that can be grown, sustained, and replicated.

Priority Five: Improve Immediate Emergency Victim Care at Mass Casualty Events

- •Objective One: Improve emergency care to victims of mass casualty events, including mass shootings.
- •Objective Two: Improve community first aid training.

Minimum funding amounts are not prescribed by the Department for these priorities; however grantees are expected to support state, local, and regional efforts in achieving the desired outcomes of one or more of these priorities.

**Agency:** Department of Public Safety

				2019	2020	2021	
Grant/Project and Description	CFDA	Grantor	AFIS ID	Received	Est. Rev.	Est. Rev. Footnot	e(s)
Homeland Security Grant Program	97.067	Department of Homeland Security	617000	0.0	0.0	0.0 2,6	
Performance Measures		<u>2019</u>	<u>2020</u>	<u>2021</u>			
Grant clean-up and closure							
FY20 activity is to clean up and close out grant. No performance r	neasures are a	applicable.					

**Agency:** Department of Public Safety

				2019	2020	2021
Grant/Project and Description	CFDA	Grantor	AFIS ID	Received	Est. Rev.	Est. Rev. Footnote(s)
Homeland Security Grant Program	97.067	Department of Homeland Security	617100	0.0	0.0	0.0 2,6

FY 2012 HSGP and THSGP provide grant funding to assist state and local governments in obtaining the resources required to support the National Preparedness Goal's (NPG's) associated mission areas and core capabilities. FY 2012 THSGP provides funding directly to eligible tribes to help strengthen the nation against risks associated with potential terrorist attacks. The FY 2012 HSGP is comprised of three interconnected grant programs:

- State Homeland Security Program (SHSP): SHSP supports the implementation of State Homeland Security Strategies to address the identified planning, organization, equipment, training, and exercise needs to prevent, protect against, mitigate, respond to, and recover from acts of terrorism and other catastrophic events.
- Urban Areas Security Initiative (UASI): The UASI program addresses the unique planning, organization, equipment, training, and exercise needs of high-threat, high-density Urban Areas, and assists them in building an enhanced and sustainable capacity to prevent, protect against, mitigate, respond to, and recover from acts of terrorism.
- Operation Stonegarden (OPSG): OPSG supports enhanced cooperation and coordination among local, tribal, territorial, State, and Federal law enforcement agencies in a joint mission to secure the United States' borders along routes of ingress from international borders to include travel corridors in States bordering Mexico and Canada, as well as States and territories with international water borders.

All three programs are founded on risk-driven, capabilities-based strategic plans. These strategic plans outline capability requirements and inform how available funding may be applied to manage risk. For these plans to be effective, government officials and elected leaders, working with the whole community, must consider how to sustain current capability levels and address potential shortfalls to prevent, protect, mitigate, respond to, and recover from disasters.

The FY 2013 HSGP plays an important role in the implementation of the National Preparedness System (NPS) by supporting the building, sustainment, and delivery of core capabilities essential to achieving the National Preparedness Goal (NPG) of a secure and resilient Nation. Delivering core capabilities requires the combined effort of the whole community, rather than the exclusive effort of any single organization or level of government. The FY 2013 HSGP's allowable costs support efforts to build and sustain core capabilities across the Prevention, Protection, Mitigation, Response, and Recovery mission areas by setting the following priorities and objectives:

Priority One: Implementation of the NPS and a Whole Community Approach to Homeland Security and Emergency Management

**Agency:** Department of Public Safety

				2019	2020	2021
Grant/Project and Description	CFDA	Grantor	AFIS ID	Received	Est. Rev.	Est. Rev. Footnote(s)
Homeland Security Grant Program	97.067	Department of Homeland Security	617100	0.0	0.0	0.0 2,6

- •Objective One: Completion of the THIRA process in alignment with National Preparedness System guidance to identify the resources required to deliver core capabilities.
- •Objective Two: Conduct risk driven, capabilities-based planning through whole community councils and working groups.
- •Objective Three: Organization Typing of equipment, and credentialing and training of personnel.
- •Objective Four: Sustaining Capabilities.

Priority Two: Building and Sustaining Law Enforcement Terrorism Prevention Capabilities

•Objective One: Nationwide Suspicious Activity Reporting Initiative (NSI)

Priority Three: Maturation and Enhancement of State and Major Urban Area Fusion Centers

Objective One: Baseline Capabilities.Objective Two: Analytic Capabilities.

The Department of Homeland Security Appropriations Act, 2013 (Public Law 113-6) authorized additional funding allocated at the discretion of the Secretary of the Department Homeland Security, to support appropriated programs in FY 2013. DHS has augmented the SHSP and UASI grant programs in FY 2013 by allocating an additional \$163.4 million to support the following priority areas:

Priority Four: Innovation and Sustained Support for the National Campaign for Preparedness

•Objective One: Foster individual and community preparedness and resilience by identifying needs; mobilizing partners; and creating innovative and effective solutions that can be grown, sustained, and replicated.

Priority Five: Improve Immediate Emergency Victim Care at Mass Casualty Events

- •Objective One: Improve emergency care to victims of mass casualty events, including mass shootings.
- •Objective Two: Improve community first aid training.

Minimum funding amounts are not prescribed by the Department for these priorities; however grantees are expected to support state, local, and regional efforts in achieving the desired outcomes of one or more of these priorities.

**Agency:** Department of Public Safety

Grant/Project and Description	CFDA	Grantor	AFIS ID	2019 Received	2020 Est. Rev.	2021 Est. Rev.	Footnote(s)
Homeland Security Grant Program	97.067	Department of Homeland Security	617100	0.0	0.0	0.0	2, 6
Performance Measures		<u>2019</u>	<u>2020</u>	<u>2021</u>			
Grant clean-up and closure							
FY20 activity is to clean up and close out grant. No perform	mance measures are a	applicable.					
Highway Planning and Construction	20.205	Department of Transportation	618800	295.1	0.0	0.0	2, 6

Federal-aid Highway Program: To assist State transportation agencies in the planning and development of an integrated, interconnected transportation system important to interstate commerce and travel by constructing and rehabilitating the National Highway System (NHS), including the Eisenhower Interstate System; for transportation improvements to many other public roads; to provide aid for the repair of Federal-aid highways following disasters; to foster safe highway design; to replace or rehabilitate deficient or obsolete bridges; and to provide for other special purposes. This program also provides for the improvement of roads in Puerto Rico, Guam, the U.S. Virgin Islands, American Samoa, and the Commonwealth of the Northern Mariana Islands. The Federal Lands Transportation Program (FLTP) provides assistance to the Federal Land Management Agencies (FLMAs) for Federally-owned roads and trails. It provides transportation engineering services and funding for planning, design, construction, and rehabilitation of the highways and bridges providing access to and on federally owned lands. The Federal Lands Highway organization also provides training, technology, deployment, engineering services, and products to other customers.

Performance Measures	<u>2019</u>	2020	<u>2021</u>			
Grant clean-up and closure						
FY19/FY20 activity is to clean up and close out grant. No performance measures are applicable.						

**Agency:** Department of Public Safety

Grant/Project and Description	CFDA	Grantor	AFIS ID	2019 Received	2020 Est. Rev.	2021 Est. Rev.	Footnote(s)
State and Community Highway Safety	20.600	Department of Transportation	620001	(0.5)	0.0	0.0	2, 6, 7
To provide a coordinated national highway safety program to redu	ice traffic crashe	es, deaths, injuries, and	property damage	<b>.</b> .			
Performance Measures		<u>2019</u>	2020	<u>2021</u>			
Grant clean-up and closure							
FY19 activity is to clean up and close out grant. No performance	e measures are a	pplicable.					
State and Community Highway Safety	20.600	Department of Transportation	620002	18.9	0.0	0.0	2, 6, 8
To provide a coordinated national highway safety program to redu	ice traffic crashe	es, deaths, injuries, and	l property damage	<b>.</b>			
Performance Measures		<u>2019</u>	<u>2020</u>	<u>2021</u>			
Driving Under the Influence (DUI) Training, overtime, travel			\$18,900				
Funds were used to coordinate, host and provide instruction at ir throughout the State of Arizona.	mpaired driving	enforcement courses					
State and Community Highway Safety	20.600	Department of Transportation	620003	27.7	0.0	0.0	2, 6, 8
To provide a coordinated national highway safety program to redu	ice traffic crashe	es, deaths, injuries, and	property damage	<b>.</b> .			
Performance Measures		<u>2019</u>	<u>2020</u>	<u>2021</u>			
Driving Under Influence (DUI) Arrests & Enforcement			\$26,700				
Funds were used to purchase equipment and decrease speed rela as to educate the public on the dangers of speeding.	ted fatalities and	l serious injuries as we	11				

**Agency:** Department of Public Safety

Grant/Project and Description	CFDA	Grantor	AFIS ID	201 Recei		2020 Est. Rev.	2021 Est. Rev.	Footnote(s)
State and Community Highway Safety	20.600	Department of Transportation	620004		20.2	0.0	0.0	2, 6, 8
To provide a coordinated national highway safety program to red	duce traffic crashe	es, deaths, injuries, and	property damage	e.				
Performance Measures		<u>2019</u>	2020	<u>2021</u>				
Distracted Driving Citations			1,028					
Funds provided personnel services (overtime) and employee re number of distracted driving citations and warnings throughout the public on the dangers of distracted driving.			e					
State and Community Highway Safety	20.600	Department of Transportation	620005		26.3	0.0	0.0	2, 6, 8
To provide a coordinated national highway safety program to rec	duce traffic crashe	es, deaths, injuries, and	property damage	e.				
Performance Measures		<u>2019</u>	2020	<u>2021</u>				
Purchase Police Vehicle Packages			4					
Funds supported capital outlay for (4) fully equipped police vedriving.	hicle packages to	enhance impaired						
State and Community Highway Safety	20.600	Department of Transportation	620006		64.0	68.0	50.0	2, 6
To provide a coordinated national highway safety program to red	duce traffic crashe	es, deaths, injuries, and	property damage	e.				
Performance Measures		<u>2019</u>	<u>2020</u>	<u>2021</u>				
Impaired driving enforcement training			35	45				
Funds will support materials, personnel services (overtime), en instruction at impaired driving enforcement courses throughout	1 "		le					

**Agency:** Department of Public Safety

Grant/Project and Description	CFDA	Grantor	AFIS I		019 eived	2020 Est. Rev.	2021 Est. Rev.	Footnote(s)
State and Community Highway Safety	20.600	Department of Transportation	62000	07	148.9	90.0	56.0	2, 6
To provide a coordinated national highway safety program to re	duce traffic crashe	es, deaths, injuries, an	d property dam	age.				
Performance Measures		<u>2019</u>	<u>2020</u>	<u>2021</u>				
Speed enforcement overtime (OT) & materials			\$148,900	\$90,000				
Funds were/will be used to purchase equipment, provide OT t serious injuries as well as educate the public on the dangers of		related fatalities and						
State and Community Highway Safety	20.600	Department of Transportation	62000	08	11.6	35.0	35.0	2, 6
To provide a coordinated national highway safety program to re	duce traffic crashe	es, deaths, injuries, an	d property dam	age.				
Performance Measures		<u>2019</u>	<u>2020</u>	<u>2021</u>				
Distracted driving citations			1,028	1,900				
Funds will be used to increase the number of distracted driving enforcement details and educate the public on the dangers of d	•	rnings through						
State and Community Highway Safety	20.600	Department of Transportation	62000	)9	44.9	25.0	25.0	2, 6
To provide a coordinated national highway safety program to re	duce traffic crashe	es, deaths, injuries, an	d property dam	age.				
Performance Measures		<u>2019</u>	<u>2020</u>	<u>2021</u>				
Materials and support for Crime Lab			\$44,900	\$25,000				
Funds were/will be used to purchase materials and supplies for and enhance Driving Under the Influence (DUI) enforcement.	the crime lab whi	ich will reduce backlo	og					

**Agency:** Department of Public Safety

Grant/Project and Description	CFDA	Grantor	AFIS ID	2019 Received	2020 Est. Rev.	2021 Est. Rev.	Footnote(s)
State and Community Highway Safety	20.600	Department of Transportation	621605	0.0	0.0	0.0	2, 4, 6, 8
To provide a coordinated national highway safety program t	o reduce traffic crashe	es, deaths, injuries, and	property damage	e.			
Performance Measures Grant clean-up and closure FY19 activity is to clean up and close out grant. No perfor	mance measures are a	2019 pplicable.	2020	2021			
State and Community Highway Safety	20.600	Department of Transportation	621606	0.0	0.0	0.0	2, 4, 6, 8
To provide a coordinated national highway safety program t	o reduce traffic crashe						
Performance Measures Grant clean-up and closure FY19 activity is to clean up and close out grant. No perfor	mance measures are a	2019 pplicable.	<u>2020</u>	2021			
State and Community Highway Safety	20.600	Department of Transportation	621610	0.0	0.0	0.0	2, 4, 6, 8
To provide a coordinated national highway safety program t	to reduce traffic crashe	es, deaths, injuries, and	property damage	e.			
Performance Measures Grant clean-up and closure FY19 activity is to clean up and close out grant. No perfor	mance measures are a	2019 pplicable.	2020	2021			

Agency: Department of Public Safety

Grant/Project and Description	CFDA	Grantor	AFIS ID	2019 Received	2020 Est. Rev.	2021 Est. Rev.	Footnote(s)
National Priority Safety Programs	20.616	Department of Transportation	621614	0.5	5 0.0	0.0	2, 6, 7
To encourage States to address national priorities for reducing high programs, state traffic safety information system improvements, implaws to reduce distracted driving, implementation of motorcyclists driving licensing laws.	paired driving	countermeasures, passa	age of effective				
Performance Measures		<u>2019</u>	<u>2020</u>	<u>2021</u>			
Grant clean-up and closure							
FY19 activity is to clean up and close out grant. No performance n	neasures are a	pplicable.					
National Priority Safety Programs	20.616	Department of Transportation	621617	35.3	0.0	0.0	2, 6, 8

To encourage States to address national priorities for reducing highway deaths and injuries through occupant protection programs, state traffic safety information system improvements, impaired driving countermeasures, passage of effective laws to reduce distracted driving, implementation of motorcyclist safety programs, and the implementation of graduated driving licensing laws.

Performance Measures	<u>2019</u>	<u>2020</u>	<u>2021</u>
Driving Under Influence (DUI) Task Force Enforcement Details		20	
Funds were utilized to pay for overtime details throughout the State of Arizona. The to decrease the number of impaired related crashes, decrease fatalities and injuries in crashes.			

**Agency:** Department of Public Safety

impaired driving.

Grant/Project and Description	CFDA	Grantor	AFIS ID	2019 Received	2020 Est. Rev.	2021 Est. Rev.	Footnote(s)
National Priority Safety Programs	20.616	Department of Transportation	621618	11.5	0.0	0.0	2, 6, 8
To encourage States to address national priorities for reducing high programs, state traffic safety information system improvements, implaws to reduce distracted driving, implementation of motorcyclist s driving licensing laws.	paired driving	countermeasures, pass	sage of effective				
Performance Measures		<u>2019</u>	<u>2020</u>	<u>2021</u>			
Seat belt and child safety seat citations			\$11,500				
Funds were utilized to provide overtime to decrease unrestrained of as well as educating the public on the importance of seat belts and	-		s				
National Priority Safety Programs	20.616	Department of Transportation	621619	39.4	0.0	0.0	2, 6, 8
To encourage States to address national priorities for reducing high programs, state traffic safety information system improvements, implaws to reduce distracted driving, implementation of motorcyclist sdriving licensing laws.	paired driving	countermeasures, pass	sage of effective				
Performance Measures		<u>2019</u>	<u>2020</u>	<u>2021</u>			
Police vehicle packages purchased			4				

Federal Operating Budget Detail

Page 887

Funds were expended on capital outlay for four (4) fully equipped police vehicle packages to enhance

Agency: Department of Public Safety

				2019	2020	2021	
Grant/Project and Description	CFDA Grantor		AFIS ID	Received	Est. Rev.	Est. Rev.	Footnote(s)
National Priority Safety Programs	20.616	Department of Transportation	621620	8.9	0.0	0.0	2, 6, 8
To encourage States to address national priorities for reducing high programs, state traffic safety information system improvements, in laws to reduce distracted driving, implementation of motorcyclist driving licensing laws.	npaired driving	countermeasures, passa	age of effective				
Performance Measures		<u>2019</u>	<u>2020</u>	<u>2021</u>			
Seat belt and child restraint overtime (OT) details			\$8,900				
Funds paid for two (2) week OT details to decrease unrestrained of as well as educate the public on the importance of seat belt and ch		3					
National Priority Safety Programs	20.616	Department of Transportation	621621	19.5	40.0	48.0	2, 6

To encourage States to address national priorities for reducing highway deaths and injuries through occupant protection programs, state traffic safety information system improvements, impaired driving countermeasures, passage of effective laws to reduce distracted driving, implementation of motorcyclist safety programs, and the implementation of graduated driving licensing laws.

Performance Measures	<u>2019</u>	2020	<u>2021</u>
Occupant protection citations		173	215
Funds were/will be used to decrease unrestrained occupant fatalities, serious injuries the public on the importance of seat belt and child safety seats.	as well as educat	e	

Agency: Department of Public Safety

				2019	2020	2021	
Grant/Project and Description	CFDA	Grantor	AFIS ID	Received	Est. Rev.	Est. Rev.	Footnote(s)
National Priority Safety Programs	20.616	Department of Transportation	621622	76.0	80.0	96.0	2, 6
To encourage States to address national priorities for reducing hig programs, state traffic safety information system improvements, it laws to reduce distracted driving, implementation of motorcyclist driving licensing laws.	mpaired driving	countermeasures, pass	age of effective				
Performance Measures		<u>2019</u>	2020	<u>2021</u>			
Driving Under the Influence (DUI) task force detail citations			125	160			
Funds were/will be utilized to provide overtime (OT) and materi impaired related crashes, decrease fatalities and injuries in impaired related crashes.							
National Priority Safety Programs	20.616	Department of Transportation	621623	0.0	10.0	10.0	2, 3, 6

To encourage States to address national priorities for reducing highway deaths and injuries through occupant protection programs, state traffic safety information system improvements, impaired driving countermeasures, passage of effective laws to reduce distracted driving, implementation of motorcyclist safety programs, and the implementation of graduated driving licensing laws.

Performance Measures	<u>2019</u>	<u>2020</u>	<u>2021</u>
Seat belt and child restraint overtime (OT) details			\$10,000
Funds will pay for two (2) week OT details to decrease unrestrained occupant fatalit injuries as well as educate the public on the importance of seat belt and child safety			

**Agency:** Department of Public Safety

Grant/Project and Description	CFDA	Grantor	AFIS ID	2019 Received	2020 Est. Rev.	2021 Est. Rev.	Footnote(s)
State and Community Highway Safety	20.600	Department of Transportation	621624	0.0	23.5	0.0	2, 3, 6
To provide a coordinated national highway safety program to a	educe traffic crash	es, deaths, injuries, and	property damage.				
Performance Measures		<u>2019</u>	<u>2020</u>	<u>2021</u>			
Materials and supplies for Crime Lab			\$	23,500			
Funds will be utilized to purchase an accident investigation to	ool for the Northern	n Patrol Bureau.					
Highway Planning and Construction	20.205	Department of Transportation	624000	139.0	139.0	139.0	2, 6

Federal-aid Highway Program: To assist State transportation agencies in the planning and development of an integrated, interconnected transportation system important to interstate commerce and travel by constructing and rehabilitating the National Highway System (NHS), including the Eisenhower Interstate System; for transportation improvements to many other public roads; to provide aid for the repair of Federal-aid highways following disasters; to foster safe highway design; to replace or rehabilitate deficient or obsolete bridges; and to provide for other special purposes. This program also provides for the improvement of roads in Puerto Rico, Guam, the U.S. Virgin Islands, American Samoa, and the Commonwealth of the Northern Mariana Islands. The Federal Lands Transportation Program (FLTP) provides assistance to the Federal Land Management Agencies (FLMAs) for Federally-owned roads and trails. It provides transportation engineering services and funding for planning, design, construction, and rehabilitation of the highways and bridges providing access to and on federally owned lands. The Federal Lands Highway organization also provides training, technology, deployment, engineering services, and products to other customers.

Performance Measures	<u>2019</u>	2020	<u>2021</u>
Enhance traffic enforcement	1,138	5,089	5,089
Reduce the number of fatal and injury traffic collisions through enhanced speed, Drivin (DUI) and aggressive driving enforcement.	ng Under Influe	ence	

**Agency:** Department of Public Safety

				2019	2020	2021
Grant/Project and Description	CFDA	Grantor	AFIS ID	Received	Est. Rev.	Est. Rev. Footnote(s)
Homeland Security Grant Program	97.067	Department of Homeland Security	624102	0.0	181.4	0.0 2, 3, 6

FY 2012 HSGP and THSGP provide grant funding to assist state and local governments in obtaining the resources required to support the National Preparedness Goal's (NPG's) associated mission areas and core capabilities. FY 2012 THSGP provides funding directly to eligible tribes to help strengthen the nation against risks associated with potential terrorist attacks. The FY 2012 HSGP is comprised of three interconnected grant programs:

- State Homeland Security Program (SHSP): SHSP supports the implementation of State Homeland Security Strategies to address the identified planning, organization, equipment, training, and exercise needs to prevent, protect against, mitigate, respond to, and recover from acts of terrorism and other catastrophic events.
- Urban Areas Security Initiative (UASI): The UASI program addresses the unique planning, organization, equipment, training, and exercise needs of high-threat, high-density Urban Areas, and assists them in building an enhanced and sustainable capacity to prevent, protect against, mitigate, respond to, and recover from acts of terrorism.
- Operation Stonegarden (OPSG): OPSG supports enhanced cooperation and coordination among local, tribal, territorial, State, and Federal law enforcement agencies in a joint mission to secure the United States' borders along routes of ingress from international borders to include travel corridors in States bordering Mexico and Canada, as well as States and territories with international water borders.

All three programs are founded on risk-driven, capabilities-based strategic plans. These strategic plans outline capability requirements and inform how available funding may be applied to manage risk. For these plans to be effective, government officials and elected leaders, working with the whole community, must consider how to sustain current capability levels and address potential shortfalls to prevent, protect, mitigate, respond to, and recover from disasters.

The FY 2013 HSGP plays an important role in the implementation of the National Preparedness System (NPS) by supporting the building, sustainment, and delivery of core capabilities essential to achieving the National Preparedness Goal (NPG) of a secure and resilient Nation. Delivering core capabilities requires the combined effort of the whole community, rather than the exclusive effort of any single organization or level of government. The FY 2013 HSGP's allowable costs support efforts to build and sustain core capabilities across the Prevention, Protection, Mitigation, Response, and Recovery mission areas by setting the following priorities and objectives:

Priority One: Implementation of the NPS and a Whole Community Approach to Homeland Security and Emergency Management

**Agency:** Department of Public Safety

				2019	2020	2021
Grant/Project and Description	CFDA	Grantor	AFIS ID	Received	Est. Rev.	Est. Rev. Footnote(s)
Homeland Security Grant Program	97.067	Department of Homeland Security	624102	0.0	181.4	0.0 2, 3, 6

- •Objective One: Completion of the THIRA process in alignment with National Preparedness System guidance to identify the resources required to deliver core capabilities.
- •Objective Two: Conduct risk driven, capabilities-based planning through whole community councils and working groups.
- •Objective Three: Organization Typing of equipment, and credentialing and training of personnel.
- •Objective Four: Sustaining Capabilities.

Priority Two: Building and Sustaining Law Enforcement Terrorism Prevention Capabilities

•Objective One: Nationwide Suspicious Activity Reporting Initiative (NSI)

Priority Three: Maturation and Enhancement of State and Major Urban Area Fusion Centers

Objective One: Baseline Capabilities.Objective Two: Analytic Capabilities.

The Department of Homeland Security Appropriations Act, 2013 (Public Law 113-6) authorized additional funding allocated at the discretion of the Secretary of the Department Homeland Security, to support appropriated programs in FY 2013. DHS has augmented the SHSP and UASI grant programs in FY 2013 by allocating an additional \$163.4 million to support the following priority areas:

Priority Four: Innovation and Sustained Support for the National Campaign for Preparedness

•Objective One: Foster individual and community preparedness and resilience by identifying needs; mobilizing partners; and creating innovative and effective solutions that can be grown, sustained, and replicated.

Priority Five: Improve Immediate Emergency Victim Care at Mass Casualty Events

- •Objective One: Improve emergency care to victims of mass casualty events, including mass shootings.
- •Objective Two: Improve community first aid training.

Minimum funding amounts are not prescribed by the Department for these priorities; however grantees are expected to support state, local, and regional efforts in achieving the desired outcomes of one or more of these priorities.

**Agency:** Department of Public Safety

				201		2020	2021	
Grant/Project and Description	CFDA	Grantor	AFIS ID	Recei	ived	Est. Rev.	Est. Rev.	Footnote(s)
Homeland Security Grant Program	97.067	Department of Homeland Security	624102		0.0	181.4	0.0	2, 3, 6
Performance Measures		<u>2019</u>	<u>2020</u>	2021				
Installation of an updated turnstile in the Phoenix Capitol entry				1				
Funding will pay for the replacement/installation of a new turnstile enhance security.	in the Phoen	ix Capitol entry to						

**Agency:** Department of Public Safety

				2019	2020	2021
Grant/Project and Description	CFDA	Grantor	AFIS ID	Received	Est. Rev.	Est. Rev. Footnote(s)
Homeland Security Grant Program	97.067	Department of Homeland Security	624103	0.0	137.2	0.0 2, 3, 6

FY 2012 HSGP and THSGP provide grant funding to assist state and local governments in obtaining the resources required to support the National Preparedness Goal's (NPG's) associated mission areas and core capabilities. FY 2012 THSGP provides funding directly to eligible tribes to help strengthen the nation against risks associated with potential terrorist attacks. The FY 2012 HSGP is comprised of three interconnected grant programs:

- State Homeland Security Program (SHSP): SHSP supports the implementation of State Homeland Security Strategies to address the identified planning, organization, equipment, training, and exercise needs to prevent, protect against, mitigate, respond to, and recover from acts of terrorism and other catastrophic events.
- Urban Areas Security Initiative (UASI): The UASI program addresses the unique planning, organization, equipment, training, and exercise needs of high-threat, high-density Urban Areas, and assists them in building an enhanced and sustainable capacity to prevent, protect against, mitigate, respond to, and recover from acts of terrorism.
- Operation Stonegarden (OPSG): OPSG supports enhanced cooperation and coordination among local, tribal, territorial, State, and Federal law enforcement agencies in a joint mission to secure the United States' borders along routes of ingress from international borders to include travel corridors in States bordering Mexico and Canada, as well as States and territories with international water borders.

All three programs are founded on risk-driven, capabilities-based strategic plans. These strategic plans outline capability requirements and inform how available funding may be applied to manage risk. For these plans to be effective, government officials and elected leaders, working with the whole community, must consider how to sustain current capability levels and address potential shortfalls to prevent, protect, mitigate, respond to, and recover from disasters.

The FY 2013 HSGP plays an important role in the implementation of the National Preparedness System (NPS) by supporting the building, sustainment, and delivery of core capabilities essential to achieving the National Preparedness Goal (NPG) of a secure and resilient Nation. Delivering core capabilities requires the combined effort of the whole community, rather than the exclusive effort of any single organization or level of government. The FY 2013 HSGP's allowable costs support efforts to build and sustain core capabilities across the Prevention, Protection, Mitigation, Response, and Recovery mission areas by setting the following priorities and objectives:

Priority One: Implementation of the NPS and a Whole Community Approach to Homeland Security and Emergency Management

**Agency:** Department of Public Safety

				2019	2020	2021
Grant/Project and Description	CFDA	Grantor	AFIS ID	Received	Est. Rev.	Est. Rev. Footnote(s)
Homeland Security Grant Program	97.067	Department of Homeland Security	624103	0.0	137.2	0.0 2, 3, 6

- •Objective One: Completion of the THIRA process in alignment with National Preparedness System guidance to identify the resources required to deliver core capabilities.
- •Objective Two: Conduct risk driven, capabilities-based planning through whole community councils and working groups.
- •Objective Three: Organization Typing of equipment, and credentialing and training of personnel.
- •Objective Four: Sustaining Capabilities.

Priority Two: Building and Sustaining Law Enforcement Terrorism Prevention Capabilities

•Objective One: Nationwide Suspicious Activity Reporting Initiative (NSI)

Priority Three: Maturation and Enhancement of State and Major Urban Area Fusion Centers

Objective One: Baseline Capabilities.Objective Two: Analytic Capabilities.

The Department of Homeland Security Appropriations Act, 2013 (Public Law 113-6) authorized additional funding allocated at the discretion of the Secretary of the Department Homeland Security, to support appropriated programs in FY 2013. DHS has augmented the SHSP and UASI grant programs in FY 2013 by allocating an additional \$163.4 million to support the following priority areas:

Priority Four: Innovation and Sustained Support for the National Campaign for Preparedness

•Objective One: Foster individual and community preparedness and resilience by identifying needs; mobilizing partners; and creating innovative and effective solutions that can be grown, sustained, and replicated.

Priority Five: Improve Immediate Emergency Victim Care at Mass Casualty Events

- •Objective One: Improve emergency care to victims of mass casualty events, including mass shootings.
- •Objective Two: Improve community first aid training.

Minimum funding amounts are not prescribed by the Department for these priorities; however grantees are expected to support state, local, and regional efforts in achieving the desired outcomes of one or more of these priorities.

**Agency:** Department of Public Safety

Grant/Project and Description	CFDA	Grantor	AFIS ID	2019 Received	2020 Est. Rev.	Est. Rev. Footnote(s)
Homeland Security Grant Program	97.067	Department of Homeland Security	624103	0.0	137.2	0.0 2, 3, 6
Performance Measures		<u>2019</u>	2020	2021		
Installation of an updated x-ray machine in the Phoenix	Capitol entry			1		
Funds will pay for the replacement/installation of a new enhance security.	x-ray machine in the Ph	noenix Capitol entry to				
Highway Planning and Construction	20.205	Department of Transportation	624200	737.6	1,059.2	1,059.2 6

Federal-aid Highway Program: To assist State transportation agencies in the planning and development of an integrated, interconnected transportation system important to interstate commerce and travel by constructing and rehabilitating the National Highway System (NHS), including the Eisenhower Interstate System; for transportation improvements to many other public roads; to provide aid for the repair of Federal-aid highways following disasters; to foster safe highway design; to replace or rehabilitate deficient or obsolete bridges; and to provide for other special purposes. This program also provides for the improvement of roads in Puerto Rico, Guam, the U.S. Virgin Islands, American Samoa, and the Commonwealth of the Northern Mariana Islands. The Federal Lands Transportation Program (FLTP) provides assistance to the Federal Land Management Agencies (FLMAs) for Federally-owned roads and trails. It provides transportation engineering services and funding for planning, design, construction, and rehabilitation of the highways and bridges providing access to and on federally owned lands. The Federal Lands Highway organization also provides training, technology, deployment, engineering services, and products to other customers.

Performance Measures	<u>2019</u>	<u>2020</u>	<u>2021</u>
Reduce the average response time of officers to a collision	3	3	3
Personnel services (overtime) and Employee Related Expenses (ERE) will support and enforcement along the Freeway system in an effort to reduce collisions through the use and communication.		ras	

**Agency:** Department of Public Safety

				2019	2020	2021
Grant/Project and Description	CFDA	Grantor	AFIS ID	Received	Est. Rev.	Est. Rev. Footnote(s)
Highway Planning and Construction	20.205	Department of Transportation	624201	5.3	0.0	0.0 2, 6, 8

Federal-aid Highway Program: To assist State transportation agencies in the planning and development of an integrated, interconnected transportation system important to interstate commerce and travel by constructing and rehabilitating the National Highway System (NHS), including the Eisenhower Interstate System; for transportation improvements to many other public roads; to provide aid for the repair of Federal-aid highways following disasters; to foster safe highway design; to replace or rehabilitate deficient or obsolete bridges; and to provide for other special purposes. This program also provides for the improvement of roads in Puerto Rico, Guam, the U.S. Virgin Islands, American Samoa, and the Commonwealth of the Northern Mariana Islands. The Federal Lands Transportation Program (FLTP) provides assistance to the Federal Land Management Agencies (FLMAs) for Federally-owned roads and trails. It provides transportation engineering services and funding for planning, design, construction, and rehabilitation of the highways and bridges providing access to and on federally owned lands. The Federal Lands Highway organization also provides training, technology, deployment, engineering services, and products to other customers.

Performance Measures	<u>2019</u>	<u>2020</u>	<u>2021</u>
Design and procure the Traffic Incident Management (TIM) challenge coin		\$5,500	
Funding will be used to create a Traffic Incident Management (TIM) Challenge Progwill be a tool to reinforce the value and support of Every Day Counts (EDC) initiative identify and deploy innovation aimed at reducing	1 0		

Agency: **Department of Public Safety** 

				2019	2020	2021
Grant/Project and Description	CFDA	Grantor	AFIS ID	Received	Est. Rev.	Est. Rev. Footnote(s)
Highway Planning and Construction	20.205	Department of Transportation	624202	197.5	0.0	0.0 2, 6, 8

Federal-aid Highway Program: To assist State transportation agencies in the planning and development of an integrated, interconnected transportation system important to interstate commerce and travel by constructing and rehabilitating the National Highway System (NHS), including the Eisenhower Interstate System; for transportation improvements to many other public roads; to provide aid for the repair of Federal-aid highways following disasters; to foster safe highway design; to replace or rehabilitate deficient or obsolete bridges; and to provide for other special purposes. This program also provides for the improvement of roads in Puerto Rico, Guam, the U.S. Virgin Islands, American Samoa, and the Commonwealth of the Northern Mariana Islands. The Federal Lands Transportation Program (FLTP) provides assistance to the Federal Land Management Agencies (FLMAs) for Federally-owned roads and trails. It provides transportation engineering services and funding for planning, design, construction, and rehabilitation of the highways and bridges providing access to and on federally owned lands. The Federal Lands Highway organization also provides training, technology, deployment, engineering services, and products to other customers.

Performance Measures	<u>2019</u>	<u>2020</u>	<u>2021</u>
----------------------	-------------	-------------	-------------

State Route (SR) 202 South Mountain Freeway enhanced security overtime (OT) hours

2.108 hours

Funds were utilized for personnel services (OT) and Employee Related Expenses (ERE) which provided enhanced enforcement efforts to minimize collisions and traffic incidents on the South Mountain Freeway system during construction.

**Agency:** Department of Public Safety

Grant/Project and Description	CFDA	Grantor	AFIS ID	2019 Received	2020 Est. Rev.	2021 Est. Rev.	Footnote(s)
<b>Border Enforcement Grants</b>	20.233	Department of Transportation	625000	0.0	0.0	0.0	2, 4, 6, 8
The Federal Motor Carrier Safety Administration's objective is to entering the United States from a foreign country are in compliance regulations, financial responsibility regulations and registration required those vehicles are qualified and properly licenses to operate the continuous control of the cont	e with commerc quirements of th	cial vehicle safety stand ne United States, and to	ards and				
Performance Measures		<u>2019</u>	<u>2020</u>	<u>2021</u>			
Grant clean-up and closure							
FY19 activity is to clean up and close out grant. No performance	measures are a	pplicable.					

**Crime Victim Assistance** 

16.575 Department of Justice

625100

(143.2)

0.0

 $0.0^{-2, 6, 7}$ 

Enacted in 1984, the Victims of Crime Act (VOCA) is the central source of federal financial support for direct services to victim of crime. VOCA is administered at the federal level through the U.S. Department of Justice, Office for Victims of Crime which annually awards a grant to each state, the District of Columbia and U.S. Territories to support victim assistance services for victims and survivors of domestic violence, sexual assault, child abuse, drunk driving, homicide, and other crimes. Each state has a designated VOCA assistance agency to administer VOCA grants. Those state agencies in turn, subgrant to organizations that provide direct services to victims of crime. While minimal federal requirements must be met, each state is given great discretion in awarding specific subgrants.

Performance Measures	<u>2019</u>	<u>2020</u>	<u>2021</u>
Grant clean-up and closure			
FY19 activity is to clean up and close out grant. No performance measures are applicable	e.		

2020

2021

Agency: Department of Public Safety

Grant/Project and Description	CFDA	Grantor	AFIS ID	2019 Received	2020 Est. Rev.	2021 Est. Rev.	Footnote(s)
Crime Victim Assistance	16.575	Department of Justice	625200	143.2	0.0	0.0	2, 6, 7
Enacted in 1984, the Victims of Crime Act (VOCA) is the central victim of crime. VOCA is administered at the federal level throug Crime which annually awards a grant to each state, the District of assistance services for victims and survivors of domestic violence other crimes. Each state has a designated VOCA assistance agenc subgrant to organizations that provide direct services to victims of each state is given great discretion in awarding specific subgrants.	h the U.S. Dep Columbia and , sexual assaul y to administe f crime. While	partment of Justice, Office I U.S. Territories to suppor It, child abuse, drunk drivin r VOCA grants. Those stat	for Victims of t victim ng, homicide, and e agencies in turn	1,			
Performance Measures		<u>2019</u>	<u>2020</u>	<u>2021</u>			
Grant clean-up and closure							
FY19 activity is to clean up and close out grant. No performance	e measures are	applicable.					
Crime Victim Assistance	16.575	Department of Justice	625400	2,607.7	0.0	0.0	2, 6, 8

Enacted in 1984, the Victims of Crime Act (VOCA) is the central source of federal financial support for direct services to victim of crime. VOCA is administered at the federal level through the U.S. Department of Justice, Office for Victims of Crime which annually awards a grant to each state, the District of Columbia and U.S. Territories to support victim assistance services for victims and survivors of domestic violence, sexual assault, child abuse, drunk driving, homicide, and other crimes. Each state has a designated VOCA assistance agency to administer VOCA grants. Those state agencies in turn, subgrant to organizations that provide direct services to victims of crime. While minimal federal requirements must be met, each state is given great discretion in awarding specific subgrants.

Performance Measures	<u>2019</u>	<u>2020</u>	<u>2021</u>		
Crime Victim Assistance - Number of new victims served	104,878	14,483			
The primary purpose of VOCA Assistance funds is to provide services to Arizona victims of crime. Sub-recipient agencies directly assist victims of sexual assault, survivors of homicide, victims of robbery, DUI accidents, domestic violence, physical assaul					

**Agency:** Department of Public Safety

academies, conferences, webinars and other

				2019	2020	2021
Grant/Project and Description	CFDA	Grantor	AFIS ID	Received	Est. Rev.	Est. Rev. Footnote(s)
Crime Victim Assistance/Discretionary Grants	16.582	<b>Department of Justice</b>	625700	84.8	0.0	$0.0^{-2, 6, 8}$

The Office for Victims of Crime (OVC) administers a discretionary grant program and other assistance programs for crime victims with amounts set-aside from deposits into the Crime Victims Fund for (a) demonstration projects and training and technical assistance services to eligible crime victims assistance programs; and (b) for the financial support of services to victims of Federal crime by eligible crime victim assistance programs. The purpose of the demonstration and training and technical assistance grants is to improve the overall quality of services delivered to crime victims through the provision of training and technical assistance to providers. Of the amount available for training and technical assistance and services to victims of Federal crimes, no less than 50 percent shall be used for demonstration programs and training and technical assistance, and not more than 50 percent for services to victims of Federal crimes.

Performance Measures	<u>2019</u>	2020	<u>2021</u>			
Number of attendees at trainings	6,281	1,469				
This grant is intended to support training and technical assistance for all victim related training needs. It						
is expected 300 attendees will attend various technical assistance, training events, victi	m assistance					

Agency: Department of Public Safety

Grant/Project and Description	CFDA	Grantor	AFIS ID	2019 Received	2020 Est. Rev.	2021 Est. Rev.	Footnote(s)
National Motor Carrier Safety	20.218	Department of Transportation	626001	5,382.8	0.0	0.0	
The MCSAP is a Federal grant program that provides financial as accidents and hazardous materials incidents involving commercial reduce CMV-involved accidents, fatalities, and injuries through continuous grant monies in appropriate safety programs will increase and unsafe motor carrier practices will be detected and corrected by	I motor vehicles onsistent, uniform se the likelihood	(CMV). The goal of the m, and effective CMV that safety defects, dri	ne MCSAP is to safety programs. ver deficiencies,				
Performance Measures		<u>2019</u>	<u>2020</u>	<u>2021</u>			
Perform 17,000 Non-Hazmat Level 3 passenger carrier inspection	ons annually	9,231	1,487				
Federal funds ensured compliance with the Federal Motor Carrie commercial vehicle industry. FY20 activity is to clean up and clo measures are applicable.							
Commercial Vehicle Information Systems and Networks	20.237	Department of	626002	742.2	588.6	0.0	2, 6

**Transportation** 

The CVISN grant program provides financial assistance to eligible States to (1) improve the safety and productivity of commercial vehicles and drivers; and (2) reduce costs associated with commercial vehicle operation and federal and State commercial vehicle regulatory requirements. The program shall advance the technological capability and promote the deployment of intelligent transportation system applications for commercial vehicle operations, including commercial vehicle, commercial driver, and carrier-specific information systems and networks.

Performance Measures	<u>2019</u>	<u>2020</u>	<u>2021</u>
Perform 8,000 traffic enforcement contacts annually		6,118	1,025
Federal funds will increase public awareness for the safe operation of vehicles around vehicles through education materials, public safety events and enforcement details the Arizona. The goal is to reduce fatal and injury cr		te of	

Agency: Department of Public Safety

				2019	2020	2021
Grant/Project and Description	CFDA	Grantor	AFIS ID	Received	Est. Rev.	Est. Rev. Footnote(s)
National Motor Carrier Safety	20.218	Department of Transportation	626003	6,205.6	13,749.1	11,240.6 6

The MCSAP is a Federal grant program that provides financial assistance to States to reduce the number and severity of accidents and hazardous materials incidents involving commercial motor vehicles (CMV). The goal of the MCSAP is to reduce CMV-involved accidents, fatalities, and injuries through consistent, uniform, and effective CMV safety programs. Investing grant monies in appropriate safety programs will increase the likelihood that safety defects, driver deficiencies, and unsafe motor carrier practices will be detected and corrected before they become contributing factors to accidents.

Performance Measures	<u>2019</u>	<u>2020</u>	<u>2021</u>
Perform 17,000 non-hazmat level 3 passenger carrier inspections annually		13,568	17,000
Federal funds will ensure compliance with the Federal Motor Carrier Safety Regulation commercial vehicle industry.	ions within the		

**Agency:** Department of Public Safety

				2019	2020	2021
Grant/Project and Description	CFDA	Grantor	AFIS ID	Received	Est. Rev.	Est. Rev. Footnote(s)
Homeland Security Grant Program	97.067	Department of Homeland Security	630200	0.0	0.0	0.0 2,6

FY 2012 HSGP and THSGP provide grant funding to assist state and local governments in obtaining the resources required to support the National Preparedness Goal's (NPG's) associated mission areas and core capabilities. FY 2012 THSGP provides funding directly to eligible tribes to help strengthen the nation against risks associated with potential terrorist attacks. The FY 2012 HSGP is comprised of three interconnected grant programs:

- State Homeland Security Program (SHSP): SHSP supports the implementation of State Homeland Security Strategies to address the identified planning, organization, equipment, training, and exercise needs to prevent, protect against, mitigate, respond to, and recover from acts of terrorism and other catastrophic events.
- Urban Areas Security Initiative (UASI): The UASI program addresses the unique planning, organization, equipment, training, and exercise needs of high-threat, high-density Urban Areas, and assists them in building an enhanced and sustainable capacity to prevent, protect against, mitigate, respond to, and recover from acts of terrorism.
- Operation Stonegarden (OPSG): OPSG supports enhanced cooperation and coordination among local, tribal, territorial, State, and Federal law enforcement agencies in a joint mission to secure the United States' borders along routes of ingress from international borders to include travel corridors in States bordering Mexico and Canada, as well as States and territories with international water borders.

All three programs are founded on risk-driven, capabilities-based strategic plans. These strategic plans outline capability requirements and inform how available funding may be applied to manage risk. For these plans to be effective, government officials and elected leaders, working with the whole community, must consider how to sustain current capability levels and address potential shortfalls to prevent, protect, mitigate, respond to, and recover from disasters.

The FY 2013 HSGP plays an important role in the implementation of the National Preparedness System (NPS) by supporting the building, sustainment, and delivery of core capabilities essential to achieving the National Preparedness Goal (NPG) of a secure and resilient Nation. Delivering core capabilities requires the combined effort of the whole community, rather than the exclusive effort of any single organization or level of government. The FY 2013 HSGP's allowable costs support efforts to build and sustain core capabilities across the Prevention, Protection, Mitigation, Response, and Recovery mission areas by setting the following priorities and objectives:

Priority One: Implementation of the NPS and a Whole Community Approach to Homeland Security and Emergency Management

**Agency:** Department of Public Safety

				2019	2020	2021
Grant/Project and Description	CFDA	Grantor	AFIS ID	Received	Est. Rev.	Est. Rev. Footnote(s)
Homeland Security Grant Program	97.067	Department of Homeland Security	630200	0.0	0.0	0.0 2,6

- •Objective One: Completion of the THIRA process in alignment with National Preparedness System guidance to identify the resources required to deliver core capabilities.
- •Objective Two: Conduct risk driven, capabilities-based planning through whole community councils and working groups.
- •Objective Three: Organization Typing of equipment, and credentialing and training of personnel.
- •Objective Four: Sustaining Capabilities.

Priority Two: Building and Sustaining Law Enforcement Terrorism Prevention Capabilities

•Objective One: Nationwide Suspicious Activity Reporting Initiative (NSI)

Priority Three: Maturation and Enhancement of State and Major Urban Area Fusion Centers

Objective One: Baseline Capabilities.Objective Two: Analytic Capabilities.

The Department of Homeland Security Appropriations Act, 2013 (Public Law 113-6) authorized additional funding allocated at the discretion of the Secretary of the Department Homeland Security, to support appropriated programs in FY 2013. DHS has augmented the SHSP and UASI grant programs in FY 2013 by allocating an additional \$163.4 million to support the following priority areas:

Priority Four: Innovation and Sustained Support for the National Campaign for Preparedness

•Objective One: Foster individual and community preparedness and resilience by identifying needs; mobilizing partners; and creating innovative and effective solutions that can be grown, sustained, and replicated.

Priority Five: Improve Immediate Emergency Victim Care at Mass Casualty Events

- •Objective One: Improve emergency care to victims of mass casualty events, including mass shootings.
- •Objective Two: Improve community first aid training.

Grant/Project and Description	CFDA	Grantor	AFIS ID	2019 Received	2020 Est. Rev.	2021 Est. Rev. Footnote(s)
Stand Troject and State Paten		01 <b></b>				2001000(8)
Homeland Security Grant Program	97.067	Department of Homeland Security	630200	0.0	0.0	0.0 2,6
Performance Measures		<u>2019</u>	2020	<u>2021</u>		
Grant clean-up and closure						
FY20 activity is to clean up and close out grant. No performance	measures are a	applicable.				

**Agency:** Department of Public Safety

				2019	2020	2021
Grant/Project and Description	CFDA	Grantor	AFIS ID	Received	Est. Rev.	Est. Rev. Footnote(s)
Homeland Security Grant Program	97.067	Department of Homeland Security	630204	0.0	133.2	0.0 2, 3, 6

FY 2012 HSGP and THSGP provide grant funding to assist state and local governments in obtaining the resources required to support the National Preparedness Goal's (NPG's) associated mission areas and core capabilities. FY 2012 THSGP provides funding directly to eligible tribes to help strengthen the nation against risks associated with potential terrorist attacks. The FY 2012 HSGP is comprised of three interconnected grant programs:

- State Homeland Security Program (SHSP): SHSP supports the implementation of State Homeland Security Strategies to address the identified planning, organization, equipment, training, and exercise needs to prevent, protect against, mitigate, respond to, and recover from acts of terrorism and other catastrophic events.
- Urban Areas Security Initiative (UASI): The UASI program addresses the unique planning, organization, equipment, training, and exercise needs of high-threat, high-density Urban Areas, and assists them in building an enhanced and sustainable capacity to prevent, protect against, mitigate, respond to, and recover from acts of terrorism.
- Operation Stonegarden (OPSG): OPSG supports enhanced cooperation and coordination among local, tribal, territorial, State, and Federal law enforcement agencies in a joint mission to secure the United States' borders along routes of ingress from international borders to include travel corridors in States bordering Mexico and Canada, as well as States and territories with international water borders.

All three programs are founded on risk-driven, capabilities-based strategic plans. These strategic plans outline capability requirements and inform how available funding may be applied to manage risk. For these plans to be effective, government officials and elected leaders, working with the whole community, must consider how to sustain current capability levels and address potential shortfalls to prevent, protect, mitigate, respond to, and recover from disasters.

The FY 2013 HSGP plays an important role in the implementation of the National Preparedness System (NPS) by supporting the building, sustainment, and delivery of core capabilities essential to achieving the National Preparedness Goal (NPG) of a secure and resilient Nation. Delivering core capabilities requires the combined effort of the whole community, rather than the exclusive effort of any single organization or level of government. The FY 2013 HSGP's allowable costs support efforts to build and sustain core capabilities across the Prevention, Protection, Mitigation, Response, and Recovery mission areas by setting the following priorities and objectives:

Priority One: Implementation of the NPS and a Whole Community Approach to Homeland Security and Emergency Management

**Agency:** Department of Public Safety

				2019	2020	2021
Grant/Project and Description	CFDA	Grantor	AFIS ID	Received	Est. Rev.	Est. Rev. Footnote(s)
Homeland Security Grant Program	97.067	Department of Homeland Security	630204	0.0	133.2	0.0 2, 3, 6

- •Objective One: Completion of the THIRA process in alignment with National Preparedness System guidance to identify the resources required to deliver core capabilities.
- •Objective Two: Conduct risk driven, capabilities-based planning through whole community councils and working groups.
- •Objective Three: Organization Typing of equipment, and credentialing and training of personnel.
- •Objective Four: Sustaining Capabilities.

Priority Two: Building and Sustaining Law Enforcement Terrorism Prevention Capabilities

•Objective One: Nationwide Suspicious Activity Reporting Initiative (NSI)

Priority Three: Maturation and Enhancement of State and Major Urban Area Fusion Centers

Objective One: Baseline Capabilities.Objective Two: Analytic Capabilities.

The Department of Homeland Security Appropriations Act, 2013 (Public Law 113-6) authorized additional funding allocated at the discretion of the Secretary of the Department Homeland Security, to support appropriated programs in FY 2013. DHS has augmented the SHSP and UASI grant programs in FY 2013 by allocating an additional \$163.4 million to support the following priority areas:

Priority Four: Innovation and Sustained Support for the National Campaign for Preparedness

•Objective One: Foster individual and community preparedness and resilience by identifying needs; mobilizing partners; and creating innovative and effective solutions that can be grown, sustained, and replicated.

Priority Five: Improve Immediate Emergency Victim Care at Mass Casualty Events

- •Objective One: Improve emergency care to victims of mass casualty events, including mass shootings.
- •Objective Two: Improve community first aid training.

Grant/Project and Description	CFDA	Grantor	AFIS	ID Rece		2020 Est. Rev.	2021 Est. Rev.	Footnote(s)
Homeland Security Grant Program	97.067	Department of Homeland Security	6302	04	0.0	133.2	0.0	2, 3, 6
Performance Measures		<u>2019</u>	<u>2020</u>	<u>2021</u>				
Arizona Counter Terrorism Information Center (ACTIC) lease pay	ments			\$133,200				
Funds will support a portion of the ACTIC lease.								

**Agency:** Department of Public Safety

				2019	2020	2021
Grant/Project and Description	CFDA	Grantor	AFIS ID	Received	Est. Rev.	Est. Rev. Footnote(s)
Homeland Security Grant Program	97.067	Department of Homeland Security	630205	0.0	133.2	0.0 2, 3, 6

FY 2012 HSGP and THSGP provide grant funding to assist state and local governments in obtaining the resources required to support the National Preparedness Goal's (NPG's) associated mission areas and core capabilities. FY 2012 THSGP provides funding directly to eligible tribes to help strengthen the nation against risks associated with potential terrorist attacks. The FY 2012 HSGP is comprised of three interconnected grant programs:

- State Homeland Security Program (SHSP): SHSP supports the implementation of State Homeland Security Strategies to address the identified planning, organization, equipment, training, and exercise needs to prevent, protect against, mitigate, respond to, and recover from acts of terrorism and other catastrophic events.
- Urban Areas Security Initiative (UASI): The UASI program addresses the unique planning, organization, equipment, training, and exercise needs of high-threat, high-density Urban Areas, and assists them in building an enhanced and sustainable capacity to prevent, protect against, mitigate, respond to, and recover from acts of terrorism.
- Operation Stonegarden (OPSG): OPSG supports enhanced cooperation and coordination among local, tribal, territorial, State, and Federal law enforcement agencies in a joint mission to secure the United States' borders along routes of ingress from international borders to include travel corridors in States bordering Mexico and Canada, as well as States and territories with international water borders.

All three programs are founded on risk-driven, capabilities-based strategic plans. These strategic plans outline capability requirements and inform how available funding may be applied to manage risk. For these plans to be effective, government officials and elected leaders, working with the whole community, must consider how to sustain current capability levels and address potential shortfalls to prevent, protect, mitigate, respond to, and recover from disasters.

The FY 2013 HSGP plays an important role in the implementation of the National Preparedness System (NPS) by supporting the building, sustainment, and delivery of core capabilities essential to achieving the National Preparedness Goal (NPG) of a secure and resilient Nation. Delivering core capabilities requires the combined effort of the whole community, rather than the exclusive effort of any single organization or level of government. The FY 2013 HSGP's allowable costs support efforts to build and sustain core capabilities across the Prevention, Protection, Mitigation, Response, and Recovery mission areas by setting the following priorities and objectives:

Priority One: Implementation of the NPS and a Whole Community Approach to Homeland Security and Emergency Management

**Agency:** Department of Public Safety

				2019	2020	2021
Grant/Project and Description	CFDA	Grantor	AFIS ID	Received	Est. Rev.	Est. Rev. Footnote(s)
Homeland Security Grant Program	97.067	Department of Homeland Security	630205	0.0	133.2	0.0 2, 3, 6

- •Objective One: Completion of the THIRA process in alignment with National Preparedness System guidance to identify the resources required to deliver core capabilities.
- •Objective Two: Conduct risk driven, capabilities-based planning through whole community councils and working groups.
- •Objective Three: Organization Typing of equipment, and credentialing and training of personnel.
- •Objective Four: Sustaining Capabilities.

Priority Two: Building and Sustaining Law Enforcement Terrorism Prevention Capabilities

•Objective One: Nationwide Suspicious Activity Reporting Initiative (NSI)

Priority Three: Maturation and Enhancement of State and Major Urban Area Fusion Centers

Objective One: Baseline Capabilities.Objective Two: Analytic Capabilities.

The Department of Homeland Security Appropriations Act, 2013 (Public Law 113-6) authorized additional funding allocated at the discretion of the Secretary of the Department Homeland Security, to support appropriated programs in FY 2013. DHS has augmented the SHSP and UASI grant programs in FY 2013 by allocating an additional \$163.4 million to support the following priority areas:

Priority Four: Innovation and Sustained Support for the National Campaign for Preparedness

•Objective One: Foster individual and community preparedness and resilience by identifying needs; mobilizing partners; and creating innovative and effective solutions that can be grown, sustained, and replicated.

Priority Five: Improve Immediate Emergency Victim Care at Mass Casualty Events

- •Objective One: Improve emergency care to victims of mass casualty events, including mass shootings.
- •Objective Two: Improve community first aid training.

Grant/Project and Description	CFDA	Grantor	AFIS	ID Rece		2020 Est. Rev.	2021 Est. Rev.	Footnote(s)
Homeland Security Grant Program	97.067	Department of Homeland Security	6302	205	0.0	133.2	0.0	2, 3, 6
Performance Measures		<u>2019</u>	<u>2020</u>	2021				
Arizona Counter Terrorism Information Center (ACTIC) lease pays	ments			\$133,200				
Funds will support a portion of the ACTIC lease.								

**Agency:** Department of Public Safety

				2019	2020	2021
Grant/Project and Description	CFDA	Grantor	AFIS ID	Received	Est. Rev.	Est. Rev. Footnote(s)
Homeland Security Grant Program	97.067	Department of Homeland Security	630206	0.0	3.5	0.0 2, 3, 6

FY 2012 HSGP and THSGP provide grant funding to assist state and local governments in obtaining the resources required to support the National Preparedness Goal's (NPG's) associated mission areas and core capabilities. FY 2012 THSGP provides funding directly to eligible tribes to help strengthen the nation against risks associated with potential terrorist attacks. The FY 2012 HSGP is comprised of three interconnected grant programs:

- State Homeland Security Program (SHSP): SHSP supports the implementation of State Homeland Security Strategies to address the identified planning, organization, equipment, training, and exercise needs to prevent, protect against, mitigate, respond to, and recover from acts of terrorism and other catastrophic events.
- Urban Areas Security Initiative (UASI): The UASI program addresses the unique planning, organization, equipment, training, and exercise needs of high-threat, high-density Urban Areas, and assists them in building an enhanced and sustainable capacity to prevent, protect against, mitigate, respond to, and recover from acts of terrorism.
- Operation Stonegarden (OPSG): OPSG supports enhanced cooperation and coordination among local, tribal, territorial, State, and Federal law enforcement agencies in a joint mission to secure the United States' borders along routes of ingress from international borders to include travel corridors in States bordering Mexico and Canada, as well as States and territories with international water borders.

All three programs are founded on risk-driven, capabilities-based strategic plans. These strategic plans outline capability requirements and inform how available funding may be applied to manage risk. For these plans to be effective, government officials and elected leaders, working with the whole community, must consider how to sustain current capability levels and address potential shortfalls to prevent, protect, mitigate, respond to, and recover from disasters.

The FY 2013 HSGP plays an important role in the implementation of the National Preparedness System (NPS) by supporting the building, sustainment, and delivery of core capabilities essential to achieving the National Preparedness Goal (NPG) of a secure and resilient Nation. Delivering core capabilities requires the combined effort of the whole community, rather than the exclusive effort of any single organization or level of government. The FY 2013 HSGP's allowable costs support efforts to build and sustain core capabilities across the Prevention, Protection, Mitigation, Response, and Recovery mission areas by setting the following priorities and objectives:

Priority One: Implementation of the NPS and a Whole Community Approach to Homeland Security and Emergency Management

**Agency:** Department of Public Safety

				2019	2020	2021
Grant/Project and Description	CFDA	Grantor	AFIS ID	Received	Est. Rev.	Est. Rev. Footnote(s)
Homeland Security Grant Program	97.067	Department of Homeland Security	630206	0.0	3.5	0.0 2, 3, 6

- •Objective One: Completion of the THIRA process in alignment with National Preparedness System guidance to identify the resources required to deliver core capabilities.
- •Objective Two: Conduct risk driven, capabilities-based planning through whole community councils and working groups.
- •Objective Three: Organization Typing of equipment, and credentialing and training of personnel.
- •Objective Four: Sustaining Capabilities.

Priority Two: Building and Sustaining Law Enforcement Terrorism Prevention Capabilities

•Objective One: Nationwide Suspicious Activity Reporting Initiative (NSI)

Priority Three: Maturation and Enhancement of State and Major Urban Area Fusion Centers

Objective One: Baseline Capabilities.Objective Two: Analytic Capabilities.

The Department of Homeland Security Appropriations Act, 2013 (Public Law 113-6) authorized additional funding allocated at the discretion of the Secretary of the Department Homeland Security, to support appropriated programs in FY 2013. DHS has augmented the SHSP and UASI grant programs in FY 2013 by allocating an additional \$163.4 million to support the following priority areas:

Priority Four: Innovation and Sustained Support for the National Campaign for Preparedness

•Objective One: Foster individual and community preparedness and resilience by identifying needs; mobilizing partners; and creating innovative and effective solutions that can be grown, sustained, and replicated.

Priority Five: Improve Immediate Emergency Victim Care at Mass Casualty Events

- •Objective One: Improve emergency care to victims of mass casualty events, including mass shootings.
- •Objective Two: Improve community first aid training.

Grant/Project and Description	CFDA	Grantor	AFIS II		19 eived	2020 Est. Rev.	2021 Est. Rev.	Footnote(s)
Homeland Security Grant Program	97.067	Department of Homeland Security	63020	6	0.0	3.5	0.0	2, 3, 6
Performance Measures		<u>2019</u>	<u>2020</u>	<u>2021</u>				
Terrorism Liaison Officer (TLO) equipment				\$3,500				
Funds will support MiFi and cell phone costs for TLO's.								

**Agency:** Department of Public Safety

				2019	2020	2021
Grant/Project and Description	CFDA	Grantor	AFIS ID	Received	Est. Rev.	Est. Rev. Footnote(s)
Homeland Security Grant Program	97.067	Department of Homeland Security	630207	2.0	22.9	0.0 2,6

FY 2012 HSGP and THSGP provide grant funding to assist state and local governments in obtaining the resources required to support the National Preparedness Goal's (NPG's) associated mission areas and core capabilities. FY 2012 THSGP provides funding directly to eligible tribes to help strengthen the nation against risks associated with potential terrorist attacks. The FY 2012 HSGP is comprised of three interconnected grant programs:

- State Homeland Security Program (SHSP): SHSP supports the implementation of State Homeland Security Strategies to address the identified planning, organization, equipment, training, and exercise needs to prevent, protect against, mitigate, respond to, and recover from acts of terrorism and other catastrophic events.
- Urban Areas Security Initiative (UASI): The UASI program addresses the unique planning, organization, equipment, training, and exercise needs of high-threat, high-density Urban Areas, and assists them in building an enhanced and sustainable capacity to prevent, protect against, mitigate, respond to, and recover from acts of terrorism.
- Operation Stonegarden (OPSG): OPSG supports enhanced cooperation and coordination among local, tribal, territorial, State, and Federal law enforcement agencies in a joint mission to secure the United States' borders along routes of ingress from international borders to include travel corridors in States bordering Mexico and Canada, as well as States and territories with international water borders.

All three programs are founded on risk-driven, capabilities-based strategic plans. These strategic plans outline capability requirements and inform how available funding may be applied to manage risk. For these plans to be effective, government officials and elected leaders, working with the whole community, must consider how to sustain current capability levels and address potential shortfalls to prevent, protect, mitigate, respond to, and recover from disasters.

The FY 2013 HSGP plays an important role in the implementation of the National Preparedness System (NPS) by supporting the building, sustainment, and delivery of core capabilities essential to achieving the National Preparedness Goal (NPG) of a secure and resilient Nation. Delivering core capabilities requires the combined effort of the whole community, rather than the exclusive effort of any single organization or level of government. The FY 2013 HSGP's allowable costs support efforts to build and sustain core capabilities across the Prevention, Protection, Mitigation, Response, and Recovery mission areas by setting the following priorities and objectives:

Priority One: Implementation of the NPS and a Whole Community Approach to Homeland Security and Emergency Management

**Agency:** Department of Public Safety

				2019	2020	2021
<b>Grant/Project and Description</b>	CFDA	Grantor	AFIS ID	Received	Est. Rev.	Est. Rev. Footnote(s)
Homeland Security Grant Program	97.067	Department of Homeland Security	630207	2.0	22.9	0.0 2,6

- •Objective One: Completion of the THIRA process in alignment with National Preparedness System guidance to identify the resources required to deliver core capabilities.
- •Objective Two: Conduct risk driven, capabilities-based planning through whole community councils and working groups.
- •Objective Three: Organization Typing of equipment, and credentialing and training of personnel.
- •Objective Four: Sustaining Capabilities.

Priority Two: Building and Sustaining Law Enforcement Terrorism Prevention Capabilities

•Objective One: Nationwide Suspicious Activity Reporting Initiative (NSI)

Priority Three: Maturation and Enhancement of State and Major Urban Area Fusion Centers

Objective One: Baseline Capabilities.Objective Two: Analytic Capabilities.

The Department of Homeland Security Appropriations Act, 2013 (Public Law 113-6) authorized additional funding allocated at the discretion of the Secretary of the Department Homeland Security, to support appropriated programs in FY 2013. DHS has augmented the SHSP and UASI grant programs in FY 2013 by allocating an additional \$163.4 million to support the following priority areas:

Priority Four: Innovation and Sustained Support for the National Campaign for Preparedness

•Objective One: Foster individual and community preparedness and resilience by identifying needs; mobilizing partners; and creating innovative and effective solutions that can be grown, sustained, and replicated.

Priority Five: Improve Immediate Emergency Victim Care at Mass Casualty Events

- •Objective One: Improve emergency care to victims of mass casualty events, including mass shootings.
- •Objective Two: Improve community first aid training.

Grant/Project and Description	CFDA	Grantor	AFIS		19 eived	2020 Est. Rev.	2021 Est. Rev.	Footnote(s)
Homeland Security Grant Program	97.067	Department of Homeland Security	6302	07	2.0	22.9	0.0	2, 6
Performance Measures		<u>2019</u>	<u>2020</u>	<u>2021</u>				
Terrorism Liaison Officer (TLO) training expenses			\$2,000	\$22,900				
Funds will be utilized to pay for Basic TLO School as well as TLO	O training exp	enses.						

**Agency:** Department of Public Safety

				2019	2020	2021
Grant/Project and Description	CFDA	Grantor	AFIS ID	Received	Est. Rev.	Est. Rev. Footnote(s)
Homeland Security Grant Program	97.067	Department of Homeland Security	630400	28.7	0.0	0.0 2, 6, 8

FY 2012 HSGP and THSGP provide grant funding to assist state and local governments in obtaining the resources required to support the National Preparedness Goal's (NPG's) associated mission areas and core capabilities. FY 2012 THSGP provides funding directly to eligible tribes to help strengthen the nation against risks associated with potential terrorist attacks. The FY 2012 HSGP is comprised of three interconnected grant programs:

- State Homeland Security Program (SHSP): SHSP supports the implementation of State Homeland Security Strategies to address the identified planning, organization, equipment, training, and exercise needs to prevent, protect against, mitigate, respond to, and recover from acts of terrorism and other catastrophic events.
- Urban Areas Security Initiative (UASI): The UASI program addresses the unique planning, organization, equipment, training, and exercise needs of high-threat, high-density Urban Areas, and assists them in building an enhanced and sustainable capacity to prevent, protect against, mitigate, respond to, and recover from acts of terrorism.
- Operation Stonegarden (OPSG): OPSG supports enhanced cooperation and coordination among local, tribal, territorial, State, and Federal law enforcement agencies in a joint mission to secure the United States' borders along routes of ingress from international borders to include travel corridors in States bordering Mexico and Canada, as well as States and territories with international water borders.

All three programs are founded on risk-driven, capabilities-based strategic plans. These strategic plans outline capability requirements and inform how available funding may be applied to manage risk. For these plans to be effective, government officials and elected leaders, working with the whole community, must consider how to sustain current capability levels and address potential shortfalls to prevent, protect, mitigate, respond to, and recover from disasters.

The FY 2013 HSGP plays an important role in the implementation of the National Preparedness System (NPS) by supporting the building, sustainment, and delivery of core capabilities essential to achieving the National Preparedness Goal (NPG) of a secure and resilient Nation. Delivering core capabilities requires the combined effort of the whole community, rather than the exclusive effort of any single organization or level of government. The FY 2013 HSGP's allowable costs support efforts to build and sustain core capabilities across the Prevention, Protection, Mitigation, Response, and Recovery mission areas by setting the following priorities and objectives:

Priority One: Implementation of the NPS and a Whole Community Approach to Homeland Security and Emergency Management

**Agency:** Department of Public Safety

				2019	2020	2021
Grant/Project and Description	CFDA	Grantor	AFIS ID	Received	Est. Rev.	Est. Rev. Footnote(s)
Homeland Security Grant Program	97.067	Department of Homeland Security	630400	28.7	0.0	0.0 2, 6, 8

- •Objective One: Completion of the THIRA process in alignment with National Preparedness System guidance to identify the resources required to deliver core capabilities.
- •Objective Two: Conduct risk driven, capabilities-based planning through whole community councils and working groups.
- •Objective Three: Organization Typing of equipment, and credentialing and training of personnel.
- •Objective Four: Sustaining Capabilities.

Priority Two: Building and Sustaining Law Enforcement Terrorism Prevention Capabilities

•Objective One: Nationwide Suspicious Activity Reporting Initiative (NSI)

Priority Three: Maturation and Enhancement of State and Major Urban Area Fusion Centers

Objective One: Baseline Capabilities.Objective Two: Analytic Capabilities.

The Department of Homeland Security Appropriations Act, 2013 (Public Law 113-6) authorized additional funding allocated at the discretion of the Secretary of the Department Homeland Security, to support appropriated programs in FY 2013. DHS has augmented the SHSP and UASI grant programs in FY 2013 by allocating an additional \$163.4 million to support the following priority areas:

Priority Four: Innovation and Sustained Support for the National Campaign for Preparedness

•Objective One: Foster individual and community preparedness and resilience by identifying needs; mobilizing partners; and creating innovative and effective solutions that can be grown, sustained, and replicated.

Priority Five: Improve Immediate Emergency Victim Care at Mass Casualty Events

- •Objective One: Improve emergency care to victims of mass casualty events, including mass shootings.
- •Objective Two: Improve community first aid training.

				2019	2020	2021	
Grant/Project and Description	CFDA	Grantor	AFIS ID	Received	Est. Rev.	Est. Rev.	Footnote(s)
Homeland Security Grant Program	97.067	Department of Homeland Security	630400	28.7	0.0	0.0	2, 6, 8
Performance Measures		<u>2019</u>	<u>2020</u>	<u>2021</u>			
Arizona Counter Terrorism Information Center (ACTIC) lease pay	ments		\$28,700				
Funds will support a portion of the ACTIC lease.							

**Agency:** Department of Public Safety

				2019	2020	2021
Grant/Project and Description	CFDA	Grantor	AFIS ID	Received	Est. Rev.	Est. Rev. Footnote(s)
Homeland Security Grant Program	97.067	Department of Homeland Security	630420	44.7	0.0	0.0 2, 6

FY 2012 HSGP and THSGP provide grant funding to assist state and local governments in obtaining the resources required to support the National Preparedness Goal's (NPG's) associated mission areas and core capabilities. FY 2012 THSGP provides funding directly to eligible tribes to help strengthen the nation against risks associated with potential terrorist attacks. The FY 2012 HSGP is comprised of three interconnected grant programs:

- State Homeland Security Program (SHSP): SHSP supports the implementation of State Homeland Security Strategies to address the identified planning, organization, equipment, training, and exercise needs to prevent, protect against, mitigate, respond to, and recover from acts of terrorism and other catastrophic events.
- Urban Areas Security Initiative (UASI): The UASI program addresses the unique planning, organization, equipment, training, and exercise needs of high-threat, high-density Urban Areas, and assists them in building an enhanced and sustainable capacity to prevent, protect against, mitigate, respond to, and recover from acts of terrorism.
- Operation Stonegarden (OPSG): OPSG supports enhanced cooperation and coordination among local, tribal, territorial, State, and Federal law enforcement agencies in a joint mission to secure the United States' borders along routes of ingress from international borders to include travel corridors in States bordering Mexico and Canada, as well as States and territories with international water borders.

All three programs are founded on risk-driven, capabilities-based strategic plans. These strategic plans outline capability requirements and inform how available funding may be applied to manage risk. For these plans to be effective, government officials and elected leaders, working with the whole community, must consider how to sustain current capability levels and address potential shortfalls to prevent, protect, mitigate, respond to, and recover from disasters.

The FY 2013 HSGP plays an important role in the implementation of the National Preparedness System (NPS) by supporting the building, sustainment, and delivery of core capabilities essential to achieving the National Preparedness Goal (NPG) of a secure and resilient Nation. Delivering core capabilities requires the combined effort of the whole community, rather than the exclusive effort of any single organization or level of government. The FY 2013 HSGP's allowable costs support efforts to build and sustain core capabilities across the Prevention, Protection, Mitigation, Response, and Recovery mission areas by setting the following priorities and objectives:

Priority One: Implementation of the NPS and a Whole Community Approach to Homeland Security and Emergency Management

**Agency:** Department of Public Safety

				2019	2020	2021
Grant/Project and Description	CFDA	Grantor	AFIS ID	Received	Est. Rev.	Est. Rev. Footnote(s)
Homeland Security Grant Program	97.067	Department of Homeland Security	630420	44.7	0.0	0.0 2,6

- •Objective One: Completion of the THIRA process in alignment with National Preparedness System guidance to identify the resources required to deliver core capabilities.
- •Objective Two: Conduct risk driven, capabilities-based planning through whole community councils and working groups.
- •Objective Three: Organization Typing of equipment, and credentialing and training of personnel.
- •Objective Four: Sustaining Capabilities.

Priority Two: Building and Sustaining Law Enforcement Terrorism Prevention Capabilities

•Objective One: Nationwide Suspicious Activity Reporting Initiative (NSI)

Priority Three: Maturation and Enhancement of State and Major Urban Area Fusion Centers

Objective One: Baseline Capabilities.Objective Two: Analytic Capabilities.

The Department of Homeland Security Appropriations Act, 2013 (Public Law 113-6) authorized additional funding allocated at the discretion of the Secretary of the Department Homeland Security, to support appropriated programs in FY 2013. DHS has augmented the SHSP and UASI grant programs in FY 2013 by allocating an additional \$163.4 million to support the following priority areas:

Priority Four: Innovation and Sustained Support for the National Campaign for Preparedness

•Objective One: Foster individual and community preparedness and resilience by identifying needs; mobilizing partners; and creating innovative and effective solutions that can be grown, sustained, and replicated.

Priority Five: Improve Immediate Emergency Victim Care at Mass Casualty Events

- •Objective One: Improve emergency care to victims of mass casualty events, including mass shootings.
- •Objective Two: Improve community first aid training.

Grant/Project and Description	CFDA	Grantor	AFIS ID	2019 Received	2020 Est. Rev.	2021  Est. Rev. Foo	otnote(s)
Homeland Security Grant Program	97.067	Department of Homeland Security	630420	44.7	0.0	0.0 2,6	
Performance Measures		<u>2019</u>	<u>2020</u>	<u>2021</u>			
Terrorism Liaison Officer (TLO) training			\$24,300				
Funds will be used for Basic TLO School and other TLO training e clean up and close out grant. No performance measures are applications of the control of th	•	Y20 activity is to					

**Agency:** Department of Public Safety

				2019	2020	2021
Grant/Project and Description	CFDA	Grantor	AFIS ID	Received	Est. Rev.	Est. Rev. Footnote(s)
Homeland Security Grant Program	97.067	Department of Homeland Security	630430	31.4	0.0	0.0 2,6

FY 2012 HSGP and THSGP provide grant funding to assist state and local governments in obtaining the resources required to support the National Preparedness Goal's (NPG's) associated mission areas and core capabilities. FY 2012 THSGP provides funding directly to eligible tribes to help strengthen the nation against risks associated with potential terrorist attacks. The FY 2012 HSGP is comprised of three interconnected grant programs:

- State Homeland Security Program (SHSP): SHSP supports the implementation of State Homeland Security Strategies to address the identified planning, organization, equipment, training, and exercise needs to prevent, protect against, mitigate, respond to, and recover from acts of terrorism and other catastrophic events.
- Urban Areas Security Initiative (UASI): The UASI program addresses the unique planning, organization, equipment, training, and exercise needs of high-threat, high-density Urban Areas, and assists them in building an enhanced and sustainable capacity to prevent, protect against, mitigate, respond to, and recover from acts of terrorism.
- Operation Stonegarden (OPSG): OPSG supports enhanced cooperation and coordination among local, tribal, territorial, State, and Federal law enforcement agencies in a joint mission to secure the United States' borders along routes of ingress from international borders to include travel corridors in States bordering Mexico and Canada, as well as States and territories with international water borders.

All three programs are founded on risk-driven, capabilities-based strategic plans. These strategic plans outline capability requirements and inform how available funding may be applied to manage risk. For these plans to be effective, government officials and elected leaders, working with the whole community, must consider how to sustain current capability levels and address potential shortfalls to prevent, protect, mitigate, respond to, and recover from disasters.

The FY 2013 HSGP plays an important role in the implementation of the National Preparedness System (NPS) by supporting the building, sustainment, and delivery of core capabilities essential to achieving the National Preparedness Goal (NPG) of a secure and resilient Nation. Delivering core capabilities requires the combined effort of the whole community, rather than the exclusive effort of any single organization or level of government. The FY 2013 HSGP's allowable costs support efforts to build and sustain core capabilities across the Prevention, Protection, Mitigation, Response, and Recovery mission areas by setting the following priorities and objectives:

Priority One: Implementation of the NPS and a Whole Community Approach to Homeland Security and Emergency Management

**Agency:** Department of Public Safety

				2019	2020	2021
Grant/Project and Description	CFDA	Grantor	AFIS ID	Received	Est. Rev.	Est. Rev. Footnote(s)
Homeland Security Grant Program	97.067	Department of Homeland Security	630430	31.4	0.0	0.0 2,6

- •Objective One: Completion of the THIRA process in alignment with National Preparedness System guidance to identify the resources required to deliver core capabilities.
- •Objective Two: Conduct risk driven, capabilities-based planning through whole community councils and working groups.
- •Objective Three: Organization Typing of equipment, and credentialing and training of personnel.
- •Objective Four: Sustaining Capabilities.

Priority Two: Building and Sustaining Law Enforcement Terrorism Prevention Capabilities

•Objective One: Nationwide Suspicious Activity Reporting Initiative (NSI)

Priority Three: Maturation and Enhancement of State and Major Urban Area Fusion Centers

Objective One: Baseline Capabilities.Objective Two: Analytic Capabilities.

The Department of Homeland Security Appropriations Act, 2013 (Public Law 113-6) authorized additional funding allocated at the discretion of the Secretary of the Department Homeland Security, to support appropriated programs in FY 2013. DHS has augmented the SHSP and UASI grant programs in FY 2013 by allocating an additional \$163.4 million to support the following priority areas:

Priority Four: Innovation and Sustained Support for the National Campaign for Preparedness

•Objective One: Foster individual and community preparedness and resilience by identifying needs; mobilizing partners; and creating innovative and effective solutions that can be grown, sustained, and replicated.

Priority Five: Improve Immediate Emergency Victim Care at Mass Casualty Events

- •Objective One: Improve emergency care to victims of mass casualty events, including mass shootings.
- •Objective Two: Improve community first aid training.

Grant/Project and Description	CFDA	Grantor	AFIS ID	2019 Received	2020 Est. Rev.	Est. Rev. Footnote(s)
Homeland Security Grant Program	97.067	Department of Homeland Security	630430	31.4	0.0	0.0 2,6
Performance Measures		<u>2019</u>	2020	<u>2021</u>		
Training Liaison Officer (TLO) equipment			\$30,600	\$800		
Funds will support MiFi and cell phone costs for TLO's.						

**Agency:** Department of Public Safety

				2019	2020	2021
Grant/Project and Description	CFDA	Grantor	AFIS ID	Received	Est. Rev.	Est. Rev. Footnote(s)
Homeland Security Grant Program	97.067	Department of Homeland Security	630440	164.9	0.0	0.0 2, 6, 8

FY 2012 HSGP and THSGP provide grant funding to assist state and local governments in obtaining the resources required to support the National Preparedness Goal's (NPG's) associated mission areas and core capabilities. FY 2012 THSGP provides funding directly to eligible tribes to help strengthen the nation against risks associated with potential terrorist attacks. The FY 2012 HSGP is comprised of three interconnected grant programs:

- State Homeland Security Program (SHSP): SHSP supports the implementation of State Homeland Security Strategies to address the identified planning, organization, equipment, training, and exercise needs to prevent, protect against, mitigate, respond to, and recover from acts of terrorism and other catastrophic events.
- Urban Areas Security Initiative (UASI): The UASI program addresses the unique planning, organization, equipment, training, and exercise needs of high-threat, high-density Urban Areas, and assists them in building an enhanced and sustainable capacity to prevent, protect against, mitigate, respond to, and recover from acts of terrorism.
- Operation Stonegarden (OPSG): OPSG supports enhanced cooperation and coordination among local, tribal, territorial, State, and Federal law enforcement agencies in a joint mission to secure the United States' borders along routes of ingress from international borders to include travel corridors in States bordering Mexico and Canada, as well as States and territories with international water borders.

All three programs are founded on risk-driven, capabilities-based strategic plans. These strategic plans outline capability requirements and inform how available funding may be applied to manage risk. For these plans to be effective, government officials and elected leaders, working with the whole community, must consider how to sustain current capability levels and address potential shortfalls to prevent, protect, mitigate, respond to, and recover from disasters.

The FY 2013 HSGP plays an important role in the implementation of the National Preparedness System (NPS) by supporting the building, sustainment, and delivery of core capabilities essential to achieving the National Preparedness Goal (NPG) of a secure and resilient Nation. Delivering core capabilities requires the combined effort of the whole community, rather than the exclusive effort of any single organization or level of government. The FY 2013 HSGP's allowable costs support efforts to build and sustain core capabilities across the Prevention, Protection, Mitigation, Response, and Recovery mission areas by setting the following priorities and objectives:

Priority One: Implementation of the NPS and a Whole Community Approach to Homeland Security and Emergency Management

**Agency:** Department of Public Safety

				2019	2020	2021
Grant/Project and Description	CFDA	Grantor	AFIS ID	Received	Est. Rev.	Est. Rev. Footnote(s)
Homeland Security Grant Program	97.067	Department of Homeland Security	630440	164.9	0.0	0.0 2, 6, 8

- •Objective One: Completion of the THIRA process in alignment with National Preparedness System guidance to identify the resources required to deliver core capabilities.
- •Objective Two: Conduct risk driven, capabilities-based planning through whole community councils and working groups.
- •Objective Three: Organization Typing of equipment, and credentialing and training of personnel.
- •Objective Four: Sustaining Capabilities.

Priority Two: Building and Sustaining Law Enforcement Terrorism Prevention Capabilities

•Objective One: Nationwide Suspicious Activity Reporting Initiative (NSI)

Priority Three: Maturation and Enhancement of State and Major Urban Area Fusion Centers

Objective One: Baseline Capabilities.Objective Two: Analytic Capabilities.

The Department of Homeland Security Appropriations Act, 2013 (Public Law 113-6) authorized additional funding allocated at the discretion of the Secretary of the Department Homeland Security, to support appropriated programs in FY 2013. DHS has augmented the SHSP and UASI grant programs in FY 2013 by allocating an additional \$163.4 million to support the following priority areas:

Priority Four: Innovation and Sustained Support for the National Campaign for Preparedness

•Objective One: Foster individual and community preparedness and resilience by identifying needs; mobilizing partners; and creating innovative and effective solutions that can be grown, sustained, and replicated.

Priority Five: Improve Immediate Emergency Victim Care at Mass Casualty Events

- •Objective One: Improve emergency care to victims of mass casualty events, including mass shootings.
- •Objective Two: Improve community first aid training.

Grant/Project and Description	CFDA	Grantor	AFIS ID	2019 Received	2020 Est. Rev.	2021 Est. Rev.	Footnote(s)
Homeland Security Grant Program	97.067	Department of Homeland Security	630440	164.9	0.0	0.0	2, 6, 8
Performance Measures		<u>2019</u>	2020	<u>2021</u>			
Arizona Counter Terrorism Information Center (ACTIC) lease pa	yments		\$164,900				
Funds will support a portion of the ACTIC lease.							

**Agency:** Department of Public Safety

				2019	2020	2021
Grant/Project and Description	CFDA	Grantor	AFIS ID	Received	Est. Rev.	Est. Rev. Footnote(s)
Homeland Security Grant Program	97.067	Department of Homeland Security	630450	109.9	54.9	0.0 2, 6

FY 2012 HSGP and THSGP provide grant funding to assist state and local governments in obtaining the resources required to support the National Preparedness Goal's (NPG's) associated mission areas and core capabilities. FY 2012 THSGP provides funding directly to eligible tribes to help strengthen the nation against risks associated with potential terrorist attacks. The FY 2012 HSGP is comprised of three interconnected grant programs:

- State Homeland Security Program (SHSP): SHSP supports the implementation of State Homeland Security Strategies to address the identified planning, organization, equipment, training, and exercise needs to prevent, protect against, mitigate, respond to, and recover from acts of terrorism and other catastrophic events.
- Urban Areas Security Initiative (UASI): The UASI program addresses the unique planning, organization, equipment, training, and exercise needs of high-threat, high-density Urban Areas, and assists them in building an enhanced and sustainable capacity to prevent, protect against, mitigate, respond to, and recover from acts of terrorism.
- Operation Stonegarden (OPSG): OPSG supports enhanced cooperation and coordination among local, tribal, territorial, State, and Federal law enforcement agencies in a joint mission to secure the United States' borders along routes of ingress from international borders to include travel corridors in States bordering Mexico and Canada, as well as States and territories with international water borders.

All three programs are founded on risk-driven, capabilities-based strategic plans. These strategic plans outline capability requirements and inform how available funding may be applied to manage risk. For these plans to be effective, government officials and elected leaders, working with the whole community, must consider how to sustain current capability levels and address potential shortfalls to prevent, protect, mitigate, respond to, and recover from disasters.

The FY 2013 HSGP plays an important role in the implementation of the National Preparedness System (NPS) by supporting the building, sustainment, and delivery of core capabilities essential to achieving the National Preparedness Goal (NPG) of a secure and resilient Nation. Delivering core capabilities requires the combined effort of the whole community, rather than the exclusive effort of any single organization or level of government. The FY 2013 HSGP's allowable costs support efforts to build and sustain core capabilities across the Prevention, Protection, Mitigation, Response, and Recovery mission areas by setting the following priorities and objectives:

Priority One: Implementation of the NPS and a Whole Community Approach to Homeland Security and Emergency Management

**Agency:** Department of Public Safety

				2019	2020	2021
Grant/Project and Description	CFDA	Grantor	AFIS ID	Received	Est. Rev.	Est. Rev. Footnote(s)
Homeland Security Grant Program	97.067	Department of Homeland Security	630450	109.9	54.9	0.0 2,6

- •Objective One: Completion of the THIRA process in alignment with National Preparedness System guidance to identify the resources required to deliver core capabilities.
- •Objective Two: Conduct risk driven, capabilities-based planning through whole community councils and working groups.
- •Objective Three: Organization Typing of equipment, and credentialing and training of personnel.
- •Objective Four: Sustaining Capabilities.

Priority Two: Building and Sustaining Law Enforcement Terrorism Prevention Capabilities

•Objective One: Nationwide Suspicious Activity Reporting Initiative (NSI)

Priority Three: Maturation and Enhancement of State and Major Urban Area Fusion Centers

Objective One: Baseline Capabilities.Objective Two: Analytic Capabilities.

The Department of Homeland Security Appropriations Act, 2013 (Public Law 113-6) authorized additional funding allocated at the discretion of the Secretary of the Department Homeland Security, to support appropriated programs in FY 2013. DHS has augmented the SHSP and UASI grant programs in FY 2013 by allocating an additional \$163.4 million to support the following priority areas:

Priority Four: Innovation and Sustained Support for the National Campaign for Preparedness

•Objective One: Foster individual and community preparedness and resilience by identifying needs; mobilizing partners; and creating innovative and effective solutions that can be grown, sustained, and replicated.

Priority Five: Improve Immediate Emergency Victim Care at Mass Casualty Events

- •Objective One: Improve emergency care to victims of mass casualty events, including mass shootings.
- •Objective Two: Improve community first aid training.

Grant/Project and Description	CFDA	Grantor	AFIS I	2019 Receiv		2020 Est. Rev.	2021 Est. Rev.	Footnote(s)
Homeland Security Grant Program	97.067	Department of Homeland Security	63045	50 10	09.9	54.9	0.0	2, 6
Performance Measures		<u>2019</u>	<u>2020</u>	<u>2021</u>				
Arizona Counter Terrorism Information Center (ACTIC) lease pay	ments		\$84,500	\$80,300				
Funds will support a portion of the ACTIC lease.								

**Agency:** Department of Public Safety

				2019	2020	2021	
Grant/Project and Description	CFDA	Grantor	AFIS ID	Received	Est. Rev.	Est. Rev. Footnote(	s)
Homeland Security Grant Program	97.067	Department of Homeland Security	630460	0.0	0.0	0.0 2, 4, 6, 8	_

FY 2012 HSGP and THSGP provide grant funding to assist state and local governments in obtaining the resources required to support the National Preparedness Goal's (NPG's) associated mission areas and core capabilities. FY 2012 THSGP provides funding directly to eligible tribes to help strengthen the nation against risks associated with potential terrorist attacks. The FY 2012 HSGP is comprised of three interconnected grant programs:

- State Homeland Security Program (SHSP): SHSP supports the implementation of State Homeland Security Strategies to address the identified planning, organization, equipment, training, and exercise needs to prevent, protect against, mitigate, respond to, and recover from acts of terrorism and other catastrophic events.
- Urban Areas Security Initiative (UASI): The UASI program addresses the unique planning, organization, equipment, training, and exercise needs of high-threat, high-density Urban Areas, and assists them in building an enhanced and sustainable capacity to prevent, protect against, mitigate, respond to, and recover from acts of terrorism.
- Operation Stonegarden (OPSG): OPSG supports enhanced cooperation and coordination among local, tribal, territorial, State, and Federal law enforcement agencies in a joint mission to secure the United States' borders along routes of ingress from international borders to include travel corridors in States bordering Mexico and Canada, as well as States and territories with international water borders.

All three programs are founded on risk-driven, capabilities-based strategic plans. These strategic plans outline capability requirements and inform how available funding may be applied to manage risk. For these plans to be effective, government officials and elected leaders, working with the whole community, must consider how to sustain current capability levels and address potential shortfalls to prevent, protect, mitigate, respond to, and recover from disasters.

The FY 2013 HSGP plays an important role in the implementation of the National Preparedness System (NPS) by supporting the building, sustainment, and delivery of core capabilities essential to achieving the National Preparedness Goal (NPG) of a secure and resilient Nation. Delivering core capabilities requires the combined effort of the whole community, rather than the exclusive effort of any single organization or level of government. The FY 2013 HSGP's allowable costs support efforts to build and sustain core capabilities across the Prevention, Protection, Mitigation, Response, and Recovery mission areas by setting the following priorities and objectives:

Priority One: Implementation of the NPS and a Whole Community Approach to Homeland Security and Emergency Management

**Agency:** Department of Public Safety

				2019	2020	2021
Grant/Project and Description	CFDA	Grantor	AFIS ID	Received	Est. Rev.	Est. Rev. Footnote(s)
Homeland Security Grant Program	97.067	Department of Homeland Security	630460	0.0	0.0	0.0 2, 4, 6, 8

- •Objective One: Completion of the THIRA process in alignment with National Preparedness System guidance to identify the resources required to deliver core capabilities.
- •Objective Two: Conduct risk driven, capabilities-based planning through whole community councils and working groups.
- •Objective Three: Organization Typing of equipment, and credentialing and training of personnel.
- •Objective Four: Sustaining Capabilities.

Priority Two: Building and Sustaining Law Enforcement Terrorism Prevention Capabilities

•Objective One: Nationwide Suspicious Activity Reporting Initiative (NSI)

Priority Three: Maturation and Enhancement of State and Major Urban Area Fusion Centers

Objective One: Baseline Capabilities.Objective Two: Analytic Capabilities.

The Department of Homeland Security Appropriations Act, 2013 (Public Law 113-6) authorized additional funding allocated at the discretion of the Secretary of the Department Homeland Security, to support appropriated programs in FY 2013. DHS has augmented the SHSP and UASI grant programs in FY 2013 by allocating an additional \$163.4 million to support the following priority areas:

Priority Four: Innovation and Sustained Support for the National Campaign for Preparedness

•Objective One: Foster individual and community preparedness and resilience by identifying needs; mobilizing partners; and creating innovative and effective solutions that can be grown, sustained, and replicated.

Priority Five: Improve Immediate Emergency Victim Care at Mass Casualty Events

- •Objective One: Improve emergency care to victims of mass casualty events, including mass shootings.
- •Objective Two: Improve community first aid training.

Grant/Project and Description	CFDA	Grantor	AFIS ID	2019 Received	2020 Est. Rev.	2021 Est. Rev.	Footnote(s)
Homeland Security Grant Program	97.067	Department of Homeland Security	630460	0.0	0.0	0.0	2, 4, 6, 8
Performance Measures		<u>2019</u>	<u>2020</u>	<u>2021</u>			
Terrorism Liaison Officer (TLO) Crime Prevention Thru Environme (CPTED) basic training	ental Design		\$10,700				
Federal funds will pay for Troopers to attend Crime Prevention Thruston Basic Training. This training is designed to provide students with Basic Threat Vulnerability Assessments.		<u> </u>	n-				

**Agency:** Department of Public Safety

				2019	2020	2021
Grant/Project and Description	CFDA	Grantor	AFIS ID	Received	Est. Rev.	Est. Rev. Footnote(s)
Homeland Security Grant Program	97.067	Department of Homeland Security	630470	8.8	0.0	0.0 2, 6, 8

FY 2012 HSGP and THSGP provide grant funding to assist state and local governments in obtaining the resources required to support the National Preparedness Goal's (NPG's) associated mission areas and core capabilities. FY 2012 THSGP provides funding directly to eligible tribes to help strengthen the nation against risks associated with potential terrorist attacks. The FY 2012 HSGP is comprised of three interconnected grant programs:

- State Homeland Security Program (SHSP): SHSP supports the implementation of State Homeland Security Strategies to address the identified planning, organization, equipment, training, and exercise needs to prevent, protect against, mitigate, respond to, and recover from acts of terrorism and other catastrophic events.
- Urban Areas Security Initiative (UASI): The UASI program addresses the unique planning, organization, equipment, training, and exercise needs of high-threat, high-density Urban Areas, and assists them in building an enhanced and sustainable capacity to prevent, protect against, mitigate, respond to, and recover from acts of terrorism.
- Operation Stonegarden (OPSG): OPSG supports enhanced cooperation and coordination among local, tribal, territorial, State, and Federal law enforcement agencies in a joint mission to secure the United States' borders along routes of ingress from international borders to include travel corridors in States bordering Mexico and Canada, as well as States and territories with international water borders.

All three programs are founded on risk-driven, capabilities-based strategic plans. These strategic plans outline capability requirements and inform how available funding may be applied to manage risk. For these plans to be effective, government officials and elected leaders, working with the whole community, must consider how to sustain current capability levels and address potential shortfalls to prevent, protect, mitigate, respond to, and recover from disasters.

The FY 2013 HSGP plays an important role in the implementation of the National Preparedness System (NPS) by supporting the building, sustainment, and delivery of core capabilities essential to achieving the National Preparedness Goal (NPG) of a secure and resilient Nation. Delivering core capabilities requires the combined effort of the whole community, rather than the exclusive effort of any single organization or level of government. The FY 2013 HSGP's allowable costs support efforts to build and sustain core capabilities across the Prevention, Protection, Mitigation, Response, and Recovery mission areas by setting the following priorities and objectives:

Priority One: Implementation of the NPS and a Whole Community Approach to Homeland Security and Emergency Management

**Agency:** Department of Public Safety

				2019	2020	2021
Grant/Project and Description	CFDA	Grantor	AFIS ID	Received	Est. Rev.	Est. Rev. Footnote(s)
Homeland Security Grant Program	97.067	Department of Homeland Security	630470	8.8	0.0	0.0 2, 6, 8

- •Objective One: Completion of the THIRA process in alignment with National Preparedness System guidance to identify the resources required to deliver core capabilities.
- •Objective Two: Conduct risk driven, capabilities-based planning through whole community councils and working groups.
- •Objective Three: Organization Typing of equipment, and credentialing and training of personnel.
- •Objective Four: Sustaining Capabilities.

Priority Two: Building and Sustaining Law Enforcement Terrorism Prevention Capabilities

•Objective One: Nationwide Suspicious Activity Reporting Initiative (NSI)

Priority Three: Maturation and Enhancement of State and Major Urban Area Fusion Centers

•Objective One: Baseline Capabilities. •Objective Two: Analytic Capabilities.

The Department of Homeland Security Appropriations Act, 2013 (Public Law 113-6) authorized additional funding allocated at the discretion of the Secretary of the Department Homeland Security, to support appropriated programs in FY 2013. DHS has augmented the SHSP and UASI grant programs in FY 2013 by allocating an additional \$163.4 million to support the following priority areas:

Priority Four: Innovation and Sustained Support for the National Campaign for Preparedness

•Objective One: Foster individual and community preparedness and resilience by identifying needs; mobilizing partners; and creating innovative and effective solutions that can be grown, sustained, and replicated.

Priority Five: Improve Immediate Emergency Victim Care at Mass Casualty Events

- •Objective One: Improve emergency care to victims of mass casualty events, including mass shootings.
- •Objective Two: Improve community first aid training.

Grant/Project and Description C	FDA	Grantor	AFIS ID	201 Recei	-	2020 Est. Rev.	2021 Est. Rev.	Footnote(s)
Homeland Security Grant Program 97.	.067	Department of Homeland Security	630470		8.8	0.0	0.0	2, 6, 8
Performance Measures		<u>2019</u>	<u>2020</u>	<u>2021</u>				
Terrorism Liaison Officer (TLO) Crime Prevention Thru Environmental (CPTED) advanced training	Design		\$8,800					
Federal funds will pay for Troopers to attend Crime Prevention Thru En Advanced Training. This training is designed to provide students with A provide more in-depth Threat Vulnerability Assessments.		<b>O</b> \ ,						

**Agency:** Department of Public Safety

				2019	2020	2021
Grant/Project and Description	CFDA	Grantor	AFIS ID	Received	Est. Rev.	Est. Rev. Footnote(s)
Homeland Security Grant Program	97.067	Department of Homeland Security	630511	57.2	0.0	0.0 2, 6, 8

FY 2012 HSGP and THSGP provide grant funding to assist state and local governments in obtaining the resources required to support the National Preparedness Goal's (NPG's) associated mission areas and core capabilities. FY 2012 THSGP provides funding directly to eligible tribes to help strengthen the nation against risks associated with potential terrorist attacks. The FY 2012 HSGP is comprised of three interconnected grant programs:

- State Homeland Security Program (SHSP): SHSP supports the implementation of State Homeland Security Strategies to address the identified planning, organization, equipment, training, and exercise needs to prevent, protect against, mitigate, respond to, and recover from acts of terrorism and other catastrophic events.
- Urban Areas Security Initiative (UASI): The UASI program addresses the unique planning, organization, equipment, training, and exercise needs of high-threat, high-density Urban Areas, and assists them in building an enhanced and sustainable capacity to prevent, protect against, mitigate, respond to, and recover from acts of terrorism.
- Operation Stonegarden (OPSG): OPSG supports enhanced cooperation and coordination among local, tribal, territorial, State, and Federal law enforcement agencies in a joint mission to secure the United States' borders along routes of ingress from international borders to include travel corridors in States bordering Mexico and Canada, as well as States and territories with international water borders.

All three programs are founded on risk-driven, capabilities-based strategic plans. These strategic plans outline capability requirements and inform how available funding may be applied to manage risk. For these plans to be effective, government officials and elected leaders, working with the whole community, must consider how to sustain current capability levels and address potential shortfalls to prevent, protect, mitigate, respond to, and recover from disasters.

The FY 2013 HSGP plays an important role in the implementation of the National Preparedness System (NPS) by supporting the building, sustainment, and delivery of core capabilities essential to achieving the National Preparedness Goal (NPG) of a secure and resilient Nation. Delivering core capabilities requires the combined effort of the whole community, rather than the exclusive effort of any single organization or level of government. The FY 2013 HSGP's allowable costs support efforts to build and sustain core capabilities across the Prevention, Protection, Mitigation, Response, and Recovery mission areas by setting the following priorities and objectives:

Priority One: Implementation of the NPS and a Whole Community Approach to Homeland Security and Emergency Management

**Agency:** Department of Public Safety

				2019	2020	2021
Grant/Project and Description	CFDA	Grantor	AFIS ID	Received	Est. Rev.	Est. Rev. Footnote(s)
Homeland Security Grant Program	97.067	Department of Homeland Security	630511	57.2	0.0	0.0 2, 6, 8

- •Objective One: Completion of the THIRA process in alignment with National Preparedness System guidance to identify the resources required to deliver core capabilities.
- •Objective Two: Conduct risk driven, capabilities-based planning through whole community councils and working groups.
- •Objective Three: Organization Typing of equipment, and credentialing and training of personnel.
- •Objective Four: Sustaining Capabilities.

Priority Two: Building and Sustaining Law Enforcement Terrorism Prevention Capabilities

•Objective One: Nationwide Suspicious Activity Reporting Initiative (NSI)

Priority Three: Maturation and Enhancement of State and Major Urban Area Fusion Centers

Objective One: Baseline Capabilities.Objective Two: Analytic Capabilities.

The Department of Homeland Security Appropriations Act, 2013 (Public Law 113-6) authorized additional funding allocated at the discretion of the Secretary of the Department Homeland Security, to support appropriated programs in FY 2013. DHS has augmented the SHSP and UASI grant programs in FY 2013 by allocating an additional \$163.4 million to support the following priority areas:

Priority Four: Innovation and Sustained Support for the National Campaign for Preparedness

•Objective One: Foster individual and community preparedness and resilience by identifying needs; mobilizing partners; and creating innovative and effective solutions that can be grown, sustained, and replicated.

Priority Five: Improve Immediate Emergency Victim Care at Mass Casualty Events

- •Objective One: Improve emergency care to victims of mass casualty events, including mass shootings.
- •Objective Two: Improve community first aid training.

Grant/Project and Description	CFDA	Grantor	AFIS ID	2019 Received	2020 Est. Rev.	2021 Est. Rev.	Footnote(s)
Homeland Security Grant Program	97.067	Department of Homeland Security	630511	57.2	0.0	0.0	2, 6, 8
Performance Measures		<u>2019</u>	<u>2020</u>	<u>2021</u>			
Stonegarden work details equipment			\$57,200				
Funding will pay for equipment to provide resources to apprehend smuggling operations in Pima County and bring them to prosecution		olved in drug and					

**Agency:** Department of Public Safety

				2019	2020	2021
Grant/Project and Description	CFDA	Grantor	AFIS ID	Received	Est. Rev.	Est. Rev. Footnote(s)
Homeland Security Grant Program	97.067	Department of Homeland Security	630521	351.6	0.0	0.0 2, 6, 8

FY 2012 HSGP and THSGP provide grant funding to assist state and local governments in obtaining the resources required to support the National Preparedness Goal's (NPG's) associated mission areas and core capabilities. FY 2012 THSGP provides funding directly to eligible tribes to help strengthen the nation against risks associated with potential terrorist attacks. The FY 2012 HSGP is comprised of three interconnected grant programs:

- State Homeland Security Program (SHSP): SHSP supports the implementation of State Homeland Security Strategies to address the identified planning, organization, equipment, training, and exercise needs to prevent, protect against, mitigate, respond to, and recover from acts of terrorism and other catastrophic events.
- Urban Areas Security Initiative (UASI): The UASI program addresses the unique planning, organization, equipment, training, and exercise needs of high-threat, high-density Urban Areas, and assists them in building an enhanced and sustainable capacity to prevent, protect against, mitigate, respond to, and recover from acts of terrorism.
- Operation Stonegarden (OPSG): OPSG supports enhanced cooperation and coordination among local, tribal, territorial, State, and Federal law enforcement agencies in a joint mission to secure the United States' borders along routes of ingress from international borders to include travel corridors in States bordering Mexico and Canada, as well as States and territories with international water borders.

All three programs are founded on risk-driven, capabilities-based strategic plans. These strategic plans outline capability requirements and inform how available funding may be applied to manage risk. For these plans to be effective, government officials and elected leaders, working with the whole community, must consider how to sustain current capability levels and address potential shortfalls to prevent, protect, mitigate, respond to, and recover from disasters.

The FY 2013 HSGP plays an important role in the implementation of the National Preparedness System (NPS) by supporting the building, sustainment, and delivery of core capabilities essential to achieving the National Preparedness Goal (NPG) of a secure and resilient Nation. Delivering core capabilities requires the combined effort of the whole community, rather than the exclusive effort of any single organization or level of government. The FY 2013 HSGP's allowable costs support efforts to build and sustain core capabilities across the Prevention, Protection, Mitigation, Response, and Recovery mission areas by setting the following priorities and objectives:

Priority One: Implementation of the NPS and a Whole Community Approach to Homeland Security and Emergency Management

**Agency:** Department of Public Safety

				2019	2020	2021
Grant/Project and Description	CFDA	Grantor	AFIS ID	Received	Est. Rev.	Est. Rev. Footnote(s)
Homeland Security Grant Program	97.067	Department of Homeland Security	630521	351.6	0.0	0.0 2, 6, 8

- •Objective One: Completion of the THIRA process in alignment with National Preparedness System guidance to identify the resources required to deliver core capabilities.
- •Objective Two: Conduct risk driven, capabilities-based planning through whole community councils and working groups.
- •Objective Three: Organization Typing of equipment, and credentialing and training of personnel.
- •Objective Four: Sustaining Capabilities.

Priority Two: Building and Sustaining Law Enforcement Terrorism Prevention Capabilities

•Objective One: Nationwide Suspicious Activity Reporting Initiative (NSI)

Priority Three: Maturation and Enhancement of State and Major Urban Area Fusion Centers

Objective One: Baseline Capabilities.Objective Two: Analytic Capabilities.

The Department of Homeland Security Appropriations Act, 2013 (Public Law 113-6) authorized additional funding allocated at the discretion of the Secretary of the Department Homeland Security, to support appropriated programs in FY 2013. DHS has augmented the SHSP and UASI grant programs in FY 2013 by allocating an additional \$163.4 million to support the following priority areas:

Priority Four: Innovation and Sustained Support for the National Campaign for Preparedness

•Objective One: Foster individual and community preparedness and resilience by identifying needs; mobilizing partners; and creating innovative and effective solutions that can be grown, sustained, and replicated.

Priority Five: Improve Immediate Emergency Victim Care at Mass Casualty Events

- •Objective One: Improve emergency care to victims of mass casualty events, including mass shootings.
- •Objective Two: Improve community first aid training.

Grant/Project and Description	CFDA	Grantor	AFIS ID		019 ceived	2020 Est. Rev.	2021 Est. Rev.	Footnote(s)
Homeland Security Grant Program	97.067	Department of Homeland Security	630521		351.6	0.0	0.0	2, 6, 8
Performance Measures		<u>2019</u>	<u>2020</u>	<u>2021</u>				
Stonegarden work details			\$437,900					
Funding will pay for personnel services (overtime), Employee Rel mileage to provide resources to apprehend suspects involved in dr Cochise County and bring them to prosecution.								

**Agency:** Department of Public Safety

				2019	2020	2021
Grant/Project and Description	CFDA	Grantor	AFIS ID	Received	Est. Rev.	Est. Rev. Footnote(s)
Homeland Security Grant Program	97.067	Department of Homeland Security	630522	99.0	0.0	0.0 2, 6, 8

FY 2012 HSGP and THSGP provide grant funding to assist state and local governments in obtaining the resources required to support the National Preparedness Goal's (NPG's) associated mission areas and core capabilities. FY 2012 THSGP provides funding directly to eligible tribes to help strengthen the nation against risks associated with potential terrorist attacks. The FY 2012 HSGP is comprised of three interconnected grant programs:

- State Homeland Security Program (SHSP): SHSP supports the implementation of State Homeland Security Strategies to address the identified planning, organization, equipment, training, and exercise needs to prevent, protect against, mitigate, respond to, and recover from acts of terrorism and other catastrophic events.
- Urban Areas Security Initiative (UASI): The UASI program addresses the unique planning, organization, equipment, training, and exercise needs of high-threat, high-density Urban Areas, and assists them in building an enhanced and sustainable capacity to prevent, protect against, mitigate, respond to, and recover from acts of terrorism.
- Operation Stonegarden (OPSG): OPSG supports enhanced cooperation and coordination among local, tribal, territorial, State, and Federal law enforcement agencies in a joint mission to secure the United States' borders along routes of ingress from international borders to include travel corridors in States bordering Mexico and Canada, as well as States and territories with international water borders.

All three programs are founded on risk-driven, capabilities-based strategic plans. These strategic plans outline capability requirements and inform how available funding may be applied to manage risk. For these plans to be effective, government officials and elected leaders, working with the whole community, must consider how to sustain current capability levels and address potential shortfalls to prevent, protect, mitigate, respond to, and recover from disasters.

The FY 2013 HSGP plays an important role in the implementation of the National Preparedness System (NPS) by supporting the building, sustainment, and delivery of core capabilities essential to achieving the National Preparedness Goal (NPG) of a secure and resilient Nation. Delivering core capabilities requires the combined effort of the whole community, rather than the exclusive effort of any single organization or level of government. The FY 2013 HSGP's allowable costs support efforts to build and sustain core capabilities across the Prevention, Protection, Mitigation, Response, and Recovery mission areas by setting the following priorities and objectives:

Priority One: Implementation of the NPS and a Whole Community Approach to Homeland Security and Emergency Management

**Agency:** Department of Public Safety

				2019	2020	2021
Grant/Project and Description	CFDA	Grantor	AFIS ID	Received	Est. Rev.	Est. Rev. Footnote(s)
Homeland Security Grant Program	97.067	Department of Homeland Security	630522	99.0	0.0	0.0 2, 6, 8

- •Objective One: Completion of the THIRA process in alignment with National Preparedness System guidance to identify the resources required to deliver core capabilities.
- •Objective Two: Conduct risk driven, capabilities-based planning through whole community councils and working groups.
- •Objective Three: Organization Typing of equipment, and credentialing and training of personnel.
- •Objective Four: Sustaining Capabilities.

Priority Two: Building and Sustaining Law Enforcement Terrorism Prevention Capabilities

•Objective One: Nationwide Suspicious Activity Reporting Initiative (NSI)

Priority Three: Maturation and Enhancement of State and Major Urban Area Fusion Centers

Objective One: Baseline Capabilities.Objective Two: Analytic Capabilities.

The Department of Homeland Security Appropriations Act, 2013 (Public Law 113-6) authorized additional funding allocated at the discretion of the Secretary of the Department Homeland Security, to support appropriated programs in FY 2013. DHS has augmented the SHSP and UASI grant programs in FY 2013 by allocating an additional \$163.4 million to support the following priority areas:

Priority Four: Innovation and Sustained Support for the National Campaign for Preparedness

•Objective One: Foster individual and community preparedness and resilience by identifying needs; mobilizing partners; and creating innovative and effective solutions that can be grown, sustained, and replicated.

Priority Five: Improve Immediate Emergency Victim Care at Mass Casualty Events

- •Objective One: Improve emergency care to victims of mass casualty events, including mass shootings.
- •Objective Two: Improve community first aid training.

Grant/Project and Description	CFDA	Grantor	AFIS ID	2019 Received	2020 Est. Rev.	2021 Est. Rev.	Footnote(s)
Homeland Security Grant Program	97.067	Department of Homeland Security	630522	99.0	0.0	0.0	2, 6, 8
Performance Measures		<u>2019</u>	<u>2020</u>	<u>2021</u>			
Stonegarden work details equipment			\$99,000				
Funding will pay for equipment to enhance resources needed to ap smuggling organizations in Cochise County and bring them to produce the county and bring them to produce the county are consistent to the county and bring them to produce the county are consistent to the consistent to the county are consistent to the consist	•	ects involved in drug and	1				

**Agency:** Department of Public Safety

				2019	2020	2021	
Grant/Project and Description	CFDA	Grantor	AFIS ID	Received	Est. Rev.	Est. Rev. Foo	tnote(s)
Homeland Security Grant Program	97.067	Department of Homeland Security	630523	239.1	0.0	0.0 2, 6, 3	8

FY 2012 HSGP and THSGP provide grant funding to assist state and local governments in obtaining the resources required to support the National Preparedness Goal's (NPG's) associated mission areas and core capabilities. FY 2012 THSGP provides funding directly to eligible tribes to help strengthen the nation against risks associated with potential terrorist attacks. The FY 2012 HSGP is comprised of three interconnected grant programs:

- State Homeland Security Program (SHSP): SHSP supports the implementation of State Homeland Security Strategies to address the identified planning, organization, equipment, training, and exercise needs to prevent, protect against, mitigate, respond to, and recover from acts of terrorism and other catastrophic events.
- Urban Areas Security Initiative (UASI): The UASI program addresses the unique planning, organization, equipment, training, and exercise needs of high-threat, high-density Urban Areas, and assists them in building an enhanced and sustainable capacity to prevent, protect against, mitigate, respond to, and recover from acts of terrorism.
- Operation Stonegarden (OPSG): OPSG supports enhanced cooperation and coordination among local, tribal, territorial, State, and Federal law enforcement agencies in a joint mission to secure the United States' borders along routes of ingress from international borders to include travel corridors in States bordering Mexico and Canada, as well as States and territories with international water borders.

All three programs are founded on risk-driven, capabilities-based strategic plans. These strategic plans outline capability requirements and inform how available funding may be applied to manage risk. For these plans to be effective, government officials and elected leaders, working with the whole community, must consider how to sustain current capability levels and address potential shortfalls to prevent, protect, mitigate, respond to, and recover from disasters.

The FY 2013 HSGP plays an important role in the implementation of the National Preparedness System (NPS) by supporting the building, sustainment, and delivery of core capabilities essential to achieving the National Preparedness Goal (NPG) of a secure and resilient Nation. Delivering core capabilities requires the combined effort of the whole community, rather than the exclusive effort of any single organization or level of government. The FY 2013 HSGP's allowable costs support efforts to build and sustain core capabilities across the Prevention, Protection, Mitigation, Response, and Recovery mission areas by setting the following priorities and objectives:

Priority One: Implementation of the NPS and a Whole Community Approach to Homeland Security and Emergency Management

**Agency:** Department of Public Safety

				2019	2020	2021
Grant/Project and Description	CFDA	Grantor	AFIS ID	Received	Est. Rev.	Est. Rev. Footnote(s)
Homeland Security Grant Program	97.067	Department of Homeland Security	630523	239.1	0.0	0.0 2, 6, 8

- •Objective One: Completion of the THIRA process in alignment with National Preparedness System guidance to identify the resources required to deliver core capabilities.
- •Objective Two: Conduct risk driven, capabilities-based planning through whole community councils and working groups.
- •Objective Three: Organization Typing of equipment, and credentialing and training of personnel.
- •Objective Four: Sustaining Capabilities.

Priority Two: Building and Sustaining Law Enforcement Terrorism Prevention Capabilities

•Objective One: Nationwide Suspicious Activity Reporting Initiative (NSI)

Priority Three: Maturation and Enhancement of State and Major Urban Area Fusion Centers

Objective One: Baseline Capabilities.Objective Two: Analytic Capabilities.

The Department of Homeland Security Appropriations Act, 2013 (Public Law 113-6) authorized additional funding allocated at the discretion of the Secretary of the Department Homeland Security, to support appropriated programs in FY 2013. DHS has augmented the SHSP and UASI grant programs in FY 2013 by allocating an additional \$163.4 million to support the following priority areas:

Priority Four: Innovation and Sustained Support for the National Campaign for Preparedness

•Objective One: Foster individual and community preparedness and resilience by identifying needs; mobilizing partners; and creating innovative and effective solutions that can be grown, sustained, and replicated.

Priority Five: Improve Immediate Emergency Victim Care at Mass Casualty Events

- •Objective One: Improve emergency care to victims of mass casualty events, including mass shootings.
- •Objective Two: Improve community first aid training.

Grant/Project and Description	CFDA	Grantor	AFIS ID	201 Recei		2020 Est. Rev.	2021 Est. Rev.	Footnote(s)
Homeland Security Grant Program	97.067	Department of Homeland Security	630523	2	239.1	0.0	0.0	2, 6, 8
Performance Measures		<u>2019</u>	<u>2020</u>	<u>2021</u>				
Stonegarden work details		\$39,500	\$239,100					
Funding will pay for personnel services (overtime), Employee Relamileage to provide resources to apprehend suspects involved in drawn and bring them to prosecution.			na					

**Agency:** Department of Public Safety

				2019	2020	2021
Grant/Project and Description	CFDA	Grantor	AFIS ID	Received	Est. Rev.	Est. Rev. Footnote(s)
Homeland Security Grant Program	97.067	Department of Homeland Security	630524	24.1	0.0	0.0 2, 6, 8

FY 2012 HSGP and THSGP provide grant funding to assist state and local governments in obtaining the resources required to support the National Preparedness Goal's (NPG's) associated mission areas and core capabilities. FY 2012 THSGP provides funding directly to eligible tribes to help strengthen the nation against risks associated with potential terrorist attacks. The FY 2012 HSGP is comprised of three interconnected grant programs:

- State Homeland Security Program (SHSP): SHSP supports the implementation of State Homeland Security Strategies to address the identified planning, organization, equipment, training, and exercise needs to prevent, protect against, mitigate, respond to, and recover from acts of terrorism and other catastrophic events.
- Urban Areas Security Initiative (UASI): The UASI program addresses the unique planning, organization, equipment, training, and exercise needs of high-threat, high-density Urban Areas, and assists them in building an enhanced and sustainable capacity to prevent, protect against, mitigate, respond to, and recover from acts of terrorism.
- Operation Stonegarden (OPSG): OPSG supports enhanced cooperation and coordination among local, tribal, territorial, State, and Federal law enforcement agencies in a joint mission to secure the United States' borders along routes of ingress from international borders to include travel corridors in States bordering Mexico and Canada, as well as States and territories with international water borders.

All three programs are founded on risk-driven, capabilities-based strategic plans. These strategic plans outline capability requirements and inform how available funding may be applied to manage risk. For these plans to be effective, government officials and elected leaders, working with the whole community, must consider how to sustain current capability levels and address potential shortfalls to prevent, protect, mitigate, respond to, and recover from disasters.

The FY 2013 HSGP plays an important role in the implementation of the National Preparedness System (NPS) by supporting the building, sustainment, and delivery of core capabilities essential to achieving the National Preparedness Goal (NPG) of a secure and resilient Nation. Delivering core capabilities requires the combined effort of the whole community, rather than the exclusive effort of any single organization or level of government. The FY 2013 HSGP's allowable costs support efforts to build and sustain core capabilities across the Prevention, Protection, Mitigation, Response, and Recovery mission areas by setting the following priorities and objectives:

Priority One: Implementation of the NPS and a Whole Community Approach to Homeland Security and Emergency Management

**Agency:** Department of Public Safety

				2019	2020	2021
Grant/Project and Description	CFDA	Grantor	AFIS ID	Received	Est. Rev.	Est. Rev. Footnote(s)
Homeland Security Grant Program	97.067	Department of Homeland Security	630524	24.1	0.0	0.0 2, 6, 8

- •Objective One: Completion of the THIRA process in alignment with National Preparedness System guidance to identify the resources required to deliver core capabilities.
- •Objective Two: Conduct risk driven, capabilities-based planning through whole community councils and working groups.
- •Objective Three: Organization Typing of equipment, and credentialing and training of personnel.
- •Objective Four: Sustaining Capabilities.

Priority Two: Building and Sustaining Law Enforcement Terrorism Prevention Capabilities

•Objective One: Nationwide Suspicious Activity Reporting Initiative (NSI)

Priority Three: Maturation and Enhancement of State and Major Urban Area Fusion Centers

Objective One: Baseline Capabilities.Objective Two: Analytic Capabilities.

The Department of Homeland Security Appropriations Act, 2013 (Public Law 113-6) authorized additional funding allocated at the discretion of the Secretary of the Department Homeland Security, to support appropriated programs in FY 2013. DHS has augmented the SHSP and UASI grant programs in FY 2013 by allocating an additional \$163.4 million to support the following priority areas:

Priority Four: Innovation and Sustained Support for the National Campaign for Preparedness

•Objective One: Foster individual and community preparedness and resilience by identifying needs; mobilizing partners; and creating innovative and effective solutions that can be grown, sustained, and replicated.

Priority Five: Improve Immediate Emergency Victim Care at Mass Casualty Events

- •Objective One: Improve emergency care to victims of mass casualty events, including mass shootings.
- •Objective Two: Improve community first aid training.

Grant/Project and Description	CFDA	Grantor	AFIS ID	2019 Received	2020 Est. Rev.	2021  Est. Rev. Foo	otnote(s)
Homeland Security Grant Program	97.067	Department of Homeland Security	630524	24.1	0.0	0.0 2,6	5, 8
Performance Measures		<u>2019</u>	<u>2020</u>	<u>2021</u>			
Stonegarden work details equipment			\$24,100				
Funding will pay for equipment to enhance resources needed to apsimuggling organizations in Pima County and bring them to prosecutions		ects involved in drug and	d				

**Agency:** Department of Public Safety

				2019	2020	2021
Grant/Project and Description	CFDA	Grantor	AFIS ID	Received	Est. Rev.	Est. Rev. Footnote(s)
Homeland Security Grant Program	97.067	Department of Homeland Security	630525	250.3	0.0	0.0 2, 6, 8

FY 2012 HSGP and THSGP provide grant funding to assist state and local governments in obtaining the resources required to support the National Preparedness Goal's (NPG's) associated mission areas and core capabilities. FY 2012 THSGP provides funding directly to eligible tribes to help strengthen the nation against risks associated with potential terrorist attacks. The FY 2012 HSGP is comprised of three interconnected grant programs:

- State Homeland Security Program (SHSP): SHSP supports the implementation of State Homeland Security Strategies to address the identified planning, organization, equipment, training, and exercise needs to prevent, protect against, mitigate, respond to, and recover from acts of terrorism and other catastrophic events.
- Urban Areas Security Initiative (UASI): The UASI program addresses the unique planning, organization, equipment, training, and exercise needs of high-threat, high-density Urban Areas, and assists them in building an enhanced and sustainable capacity to prevent, protect against, mitigate, respond to, and recover from acts of terrorism.
- Operation Stonegarden (OPSG): OPSG supports enhanced cooperation and coordination among local, tribal, territorial, State, and Federal law enforcement agencies in a joint mission to secure the United States' borders along routes of ingress from international borders to include travel corridors in States bordering Mexico and Canada, as well as States and territories with international water borders.

All three programs are founded on risk-driven, capabilities-based strategic plans. These strategic plans outline capability requirements and inform how available funding may be applied to manage risk. For these plans to be effective, government officials and elected leaders, working with the whole community, must consider how to sustain current capability levels and address potential shortfalls to prevent, protect, mitigate, respond to, and recover from disasters.

The FY 2013 HSGP plays an important role in the implementation of the National Preparedness System (NPS) by supporting the building, sustainment, and delivery of core capabilities essential to achieving the National Preparedness Goal (NPG) of a secure and resilient Nation. Delivering core capabilities requires the combined effort of the whole community, rather than the exclusive effort of any single organization or level of government. The FY 2013 HSGP's allowable costs support efforts to build and sustain core capabilities across the Prevention, Protection, Mitigation, Response, and Recovery mission areas by setting the following priorities and objectives:

Priority One: Implementation of the NPS and a Whole Community Approach to Homeland Security and Emergency Management

**Agency:** Department of Public Safety

				2019	2020	2021
Grant/Project and Description	CFDA	Grantor	AFIS ID	Received	Est. Rev.	Est. Rev. Footnote(s)
Homeland Security Grant Program	97.067	Department of Homeland Security	630525	250.3	0.0	0.0 2, 6, 8

- •Objective One: Completion of the THIRA process in alignment with National Preparedness System guidance to identify the resources required to deliver core capabilities.
- •Objective Two: Conduct risk driven, capabilities-based planning through whole community councils and working groups.
- •Objective Three: Organization Typing of equipment, and credentialing and training of personnel.
- •Objective Four: Sustaining Capabilities.

Priority Two: Building and Sustaining Law Enforcement Terrorism Prevention Capabilities

•Objective One: Nationwide Suspicious Activity Reporting Initiative (NSI)

Priority Three: Maturation and Enhancement of State and Major Urban Area Fusion Centers

Objective One: Baseline Capabilities.Objective Two: Analytic Capabilities.

The Department of Homeland Security Appropriations Act, 2013 (Public Law 113-6) authorized additional funding allocated at the discretion of the Secretary of the Department Homeland Security, to support appropriated programs in FY 2013. DHS has augmented the SHSP and UASI grant programs in FY 2013 by allocating an additional \$163.4 million to support the following priority areas:

Priority Four: Innovation and Sustained Support for the National Campaign for Preparedness

•Objective One: Foster individual and community preparedness and resilience by identifying needs; mobilizing partners; and creating innovative and effective solutions that can be grown, sustained, and replicated.

Priority Five: Improve Immediate Emergency Victim Care at Mass Casualty Events

- •Objective One: Improve emergency care to victims of mass casualty events, including mass shootings.
- •Objective Two: Improve community first aid training.

Grant/Project and Description	CFDA	Grantor	AFIS ID		019 ceived	2020 Est. Rev.	2021 Est. Rev.	Footnote(s)
Homeland Security Grant Program	97.067	Department of Homeland Security	630525		250.3	0.0	0.0	2, 6, 8
Performance Measures		<u>2019</u>	2020	<u>2021</u>				
Stonegarden work details		\$59,500	\$250,300					
Funding will pay for personnel services (overtime), Employee Releprovide resources to apprehend suspects involved in drug and smu County and bring them to prosecution.								

**Agency:** Department of Public Safety

				2019	2020	2021
Grant/Project and Description	CFDA	Grantor	AFIS ID	Received	Est. Rev.	Est. Rev. Footnote(s)
Homeland Security Grant Program	97.067	Department of Homeland Security	630526	286.9	0.0	0.0 2, 6, 8

FY 2012 HSGP and THSGP provide grant funding to assist state and local governments in obtaining the resources required to support the National Preparedness Goal's (NPG's) associated mission areas and core capabilities. FY 2012 THSGP provides funding directly to eligible tribes to help strengthen the nation against risks associated with potential terrorist attacks. The FY 2012 HSGP is comprised of three interconnected grant programs:

- State Homeland Security Program (SHSP): SHSP supports the implementation of State Homeland Security Strategies to address the identified planning, organization, equipment, training, and exercise needs to prevent, protect against, mitigate, respond to, and recover from acts of terrorism and other catastrophic events.
- Urban Areas Security Initiative (UASI): The UASI program addresses the unique planning, organization, equipment, training, and exercise needs of high-threat, high-density Urban Areas, and assists them in building an enhanced and sustainable capacity to prevent, protect against, mitigate, respond to, and recover from acts of terrorism.
- Operation Stonegarden (OPSG): OPSG supports enhanced cooperation and coordination among local, tribal, territorial, State, and Federal law enforcement agencies in a joint mission to secure the United States' borders along routes of ingress from international borders to include travel corridors in States bordering Mexico and Canada, as well as States and territories with international water borders.

All three programs are founded on risk-driven, capabilities-based strategic plans. These strategic plans outline capability requirements and inform how available funding may be applied to manage risk. For these plans to be effective, government officials and elected leaders, working with the whole community, must consider how to sustain current capability levels and address potential shortfalls to prevent, protect, mitigate, respond to, and recover from disasters.

The FY 2013 HSGP plays an important role in the implementation of the National Preparedness System (NPS) by supporting the building, sustainment, and delivery of core capabilities essential to achieving the National Preparedness Goal (NPG) of a secure and resilient Nation. Delivering core capabilities requires the combined effort of the whole community, rather than the exclusive effort of any single organization or level of government. The FY 2013 HSGP's allowable costs support efforts to build and sustain core capabilities across the Prevention, Protection, Mitigation, Response, and Recovery mission areas by setting the following priorities and objectives:

Priority One: Implementation of the NPS and a Whole Community Approach to Homeland Security and Emergency Management

**Agency:** Department of Public Safety

				2019	2020	2021
Grant/Project and Description	CFDA	Grantor	AFIS ID	Received	Est. Rev.	Est. Rev. Footnote(s)
Homeland Security Grant Program	97.067	Department of Homeland Security	630526	286.9	0.0	0.0 2, 6, 8

- •Objective One: Completion of the THIRA process in alignment with National Preparedness System guidance to identify the resources required to deliver core capabilities.
- •Objective Two: Conduct risk driven, capabilities-based planning through whole community councils and working groups.
- •Objective Three: Organization Typing of equipment, and credentialing and training of personnel.
- •Objective Four: Sustaining Capabilities.

Priority Two: Building and Sustaining Law Enforcement Terrorism Prevention Capabilities

•Objective One: Nationwide Suspicious Activity Reporting Initiative (NSI)

Priority Three: Maturation and Enhancement of State and Major Urban Area Fusion Centers

Objective One: Baseline Capabilities.Objective Two: Analytic Capabilities.

The Department of Homeland Security Appropriations Act, 2013 (Public Law 113-6) authorized additional funding allocated at the discretion of the Secretary of the Department Homeland Security, to support appropriated programs in FY 2013. DHS has augmented the SHSP and UASI grant programs in FY 2013 by allocating an additional \$163.4 million to support the following priority areas:

Priority Four: Innovation and Sustained Support for the National Campaign for Preparedness

•Objective One: Foster individual and community preparedness and resilience by identifying needs; mobilizing partners; and creating innovative and effective solutions that can be grown, sustained, and replicated.

Priority Five: Improve Immediate Emergency Victim Care at Mass Casualty Events

- •Objective One: Improve emergency care to victims of mass casualty events, including mass shootings.
- •Objective Two: Improve community first aid training.

Grant/Project and Description	CFDA	Grantor	AFIS ID		019 ceived	2020 Est. Rev.	2021 Est. Rev.	Footnote(s)
Homeland Security Grant Program	97.067	Department of Homeland Security	630526		286.9	0.0	0.0	2, 6, 8
Performance Measures		<u>2019</u>	<u>2020</u>	<u>2021</u>				
Stonegarden work details		:	\$337,000					
Funding will pay for personnel services (overtime), Employee Rel mileage to provide resources to apprehend suspects involved in dr County and bring them to prosecution.			ı					

**Agency:** Department of Public Safety

				2019	2020	2021
Grant/Project and Description	CFDA	Grantor	AFIS ID	Received	Est. Rev.	Est. Rev. Footnote(s)
Homeland Security Grant Program	97.067	Department of Homeland Security	630527	26.4	0.0	0.0 2, 6, 8

FY 2012 HSGP and THSGP provide grant funding to assist state and local governments in obtaining the resources required to support the National Preparedness Goal's (NPG's) associated mission areas and core capabilities. FY 2012 THSGP provides funding directly to eligible tribes to help strengthen the nation against risks associated with potential terrorist attacks. The FY 2012 HSGP is comprised of three interconnected grant programs:

- State Homeland Security Program (SHSP): SHSP supports the implementation of State Homeland Security Strategies to address the identified planning, organization, equipment, training, and exercise needs to prevent, protect against, mitigate, respond to, and recover from acts of terrorism and other catastrophic events.
- Urban Areas Security Initiative (UASI): The UASI program addresses the unique planning, organization, equipment, training, and exercise needs of high-threat, high-density Urban Areas, and assists them in building an enhanced and sustainable capacity to prevent, protect against, mitigate, respond to, and recover from acts of terrorism.
- Operation Stonegarden (OPSG): OPSG supports enhanced cooperation and coordination among local, tribal, territorial, State, and Federal law enforcement agencies in a joint mission to secure the United States' borders along routes of ingress from international borders to include travel corridors in States bordering Mexico and Canada, as well as States and territories with international water borders.

All three programs are founded on risk-driven, capabilities-based strategic plans. These strategic plans outline capability requirements and inform how available funding may be applied to manage risk. For these plans to be effective, government officials and elected leaders, working with the whole community, must consider how to sustain current capability levels and address potential shortfalls to prevent, protect, mitigate, respond to, and recover from disasters.

The FY 2013 HSGP plays an important role in the implementation of the National Preparedness System (NPS) by supporting the building, sustainment, and delivery of core capabilities essential to achieving the National Preparedness Goal (NPG) of a secure and resilient Nation. Delivering core capabilities requires the combined effort of the whole community, rather than the exclusive effort of any single organization or level of government. The FY 2013 HSGP's allowable costs support efforts to build and sustain core capabilities across the Prevention, Protection, Mitigation, Response, and Recovery mission areas by setting the following priorities and objectives:

Priority One: Implementation of the NPS and a Whole Community Approach to Homeland Security and Emergency Management

**Agency:** Department of Public Safety

				2019	2020	2021
Grant/Project and Description	CFDA	Grantor	AFIS ID	Received	Est. Rev.	Est. Rev. Footnote(s)
Homeland Security Grant Program	97.067	Department of Homeland Security	630527	26.4	0.0	0.0 2, 6, 8

- •Objective One: Completion of the THIRA process in alignment with National Preparedness System guidance to identify the resources required to deliver core capabilities.
- •Objective Two: Conduct risk driven, capabilities-based planning through whole community councils and working groups.
- •Objective Three: Organization Typing of equipment, and credentialing and training of personnel.
- •Objective Four: Sustaining Capabilities.

Priority Two: Building and Sustaining Law Enforcement Terrorism Prevention Capabilities

•Objective One: Nationwide Suspicious Activity Reporting Initiative (NSI)

Priority Three: Maturation and Enhancement of State and Major Urban Area Fusion Centers

Objective One: Baseline Capabilities.Objective Two: Analytic Capabilities.

The Department of Homeland Security Appropriations Act, 2013 (Public Law 113-6) authorized additional funding allocated at the discretion of the Secretary of the Department Homeland Security, to support appropriated programs in FY 2013. DHS has augmented the SHSP and UASI grant programs in FY 2013 by allocating an additional \$163.4 million to support the following priority areas:

Priority Four: Innovation and Sustained Support for the National Campaign for Preparedness

•Objective One: Foster individual and community preparedness and resilience by identifying needs; mobilizing partners; and creating innovative and effective solutions that can be grown, sustained, and replicated.

Priority Five: Improve Immediate Emergency Victim Care at Mass Casualty Events

- •Objective One: Improve emergency care to victims of mass casualty events, including mass shootings.
- •Objective Two: Improve community first aid training.

Grant/Project and Description	CFDA	Grantor	AFIS ID	2019 Received	2020 Est. Rev.	2021 Est. Rev.	Footnote(s)
Homeland Security Grant Program	97.067	Department of Homeland Security	630527	26.4	0.0	0.0	2, 6, 8
Performance Measures		<u>2019</u>	<u>2020</u>	<u>2021</u>			
Stonegarden work details equipment			\$26,400				
Funding will pay for equipment to enhance resources needed to ap smuggling organizations in Yuma County and bring them to prosect		ects involved in drug and	1				

**Agency:** Department of Public Safety

				2019	2020	2021
Grant/Project and Description	CFDA	Grantor	AFIS ID	Received	Est. Rev.	Est. Rev. Footnote(s)
Homeland Security Grant Program	97.067	Department of Homeland Security	630528	0.0	39.2	0.0 2, 3, 6

FY 2012 HSGP and THSGP provide grant funding to assist state and local governments in obtaining the resources required to support the National Preparedness Goal's (NPG's) associated mission areas and core capabilities. FY 2012 THSGP provides funding directly to eligible tribes to help strengthen the nation against risks associated with potential terrorist attacks. The FY 2012 HSGP is comprised of three interconnected grant programs:

- State Homeland Security Program (SHSP): SHSP supports the implementation of State Homeland Security Strategies to address the identified planning, organization, equipment, training, and exercise needs to prevent, protect against, mitigate, respond to, and recover from acts of terrorism and other catastrophic events.
- Urban Areas Security Initiative (UASI): The UASI program addresses the unique planning, organization, equipment, training, and exercise needs of high-threat, high-density Urban Areas, and assists them in building an enhanced and sustainable capacity to prevent, protect against, mitigate, respond to, and recover from acts of terrorism.
- Operation Stonegarden (OPSG): OPSG supports enhanced cooperation and coordination among local, tribal, territorial, State, and Federal law enforcement agencies in a joint mission to secure the United States' borders along routes of ingress from international borders to include travel corridors in States bordering Mexico and Canada, as well as States and territories with international water borders.

All three programs are founded on risk-driven, capabilities-based strategic plans. These strategic plans outline capability requirements and inform how available funding may be applied to manage risk. For these plans to be effective, government officials and elected leaders, working with the whole community, must consider how to sustain current capability levels and address potential shortfalls to prevent, protect, mitigate, respond to, and recover from disasters.

The FY 2013 HSGP plays an important role in the implementation of the National Preparedness System (NPS) by supporting the building, sustainment, and delivery of core capabilities essential to achieving the National Preparedness Goal (NPG) of a secure and resilient Nation. Delivering core capabilities requires the combined effort of the whole community, rather than the exclusive effort of any single organization or level of government. The FY 2013 HSGP's allowable costs support efforts to build and sustain core capabilities across the Prevention, Protection, Mitigation, Response, and Recovery mission areas by setting the following priorities and objectives:

Priority One: Implementation of the NPS and a Whole Community Approach to Homeland Security and Emergency Management

**Agency:** Department of Public Safety

				2019	2020	2021
Grant/Project and Description	CFDA	Grantor	AFIS ID	Received	Est. Rev.	Est. Rev. Footnote(s)
Homeland Security Grant Program	97.067	Department of Homeland Security	630528	0.0	39.2	0.0 2, 3, 6

- •Objective One: Completion of the THIRA process in alignment with National Preparedness System guidance to identify the resources required to deliver core capabilities.
- •Objective Two: Conduct risk driven, capabilities-based planning through whole community councils and working groups.
- •Objective Three: Organization Typing of equipment, and credentialing and training of personnel.
- •Objective Four: Sustaining Capabilities.

Priority Two: Building and Sustaining Law Enforcement Terrorism Prevention Capabilities

•Objective One: Nationwide Suspicious Activity Reporting Initiative (NSI)

Priority Three: Maturation and Enhancement of State and Major Urban Area Fusion Centers

Objective One: Baseline Capabilities.Objective Two: Analytic Capabilities.

The Department of Homeland Security Appropriations Act, 2013 (Public Law 113-6) authorized additional funding allocated at the discretion of the Secretary of the Department Homeland Security, to support appropriated programs in FY 2013. DHS has augmented the SHSP and UASI grant programs in FY 2013 by allocating an additional \$163.4 million to support the following priority areas:

Priority Four: Innovation and Sustained Support for the National Campaign for Preparedness

•Objective One: Foster individual and community preparedness and resilience by identifying needs; mobilizing partners; and creating innovative and effective solutions that can be grown, sustained, and replicated.

Priority Five: Improve Immediate Emergency Victim Care at Mass Casualty Events

- •Objective One: Improve emergency care to victims of mass casualty events, including mass shootings.
- •Objective Two: Improve community first aid training.

Grant/Project and Description	CFDA	Grantor	AFIS		19 eived	2020 Est. Rev.	2021 Est. Rev.	Footnote(s)
Homeland Security Grant Program	97.067	Department of Homeland Security	6305	28	0.0	39.2	0.0	2, 3, 6
Performance Measures Stonegarden work details equipment		<u>2019</u>	<u>2020</u>	2021 \$39,200				
Funding will pay for equipment to provide resources to apprehend smuggling operations in Yuma County and bring them to prosecut		olved in drug and						

**Agency:** Department of Public Safety

				2019	2020	2021
Grant/Project and Description	CFDA	Grantor	AFIS ID	Received	Est. Rev.	Est. Rev. Footnote(s)
Homeland Security Grant Program	97.067	Department of Homeland Security	630529	176.0	224.9	0.0 2, 6

FY 2012 HSGP and THSGP provide grant funding to assist state and local governments in obtaining the resources required to support the National Preparedness Goal's (NPG's) associated mission areas and core capabilities. FY 2012 THSGP provides funding directly to eligible tribes to help strengthen the nation against risks associated with potential terrorist attacks. The FY 2012 HSGP is comprised of three interconnected grant programs:

- State Homeland Security Program (SHSP): SHSP supports the implementation of State Homeland Security Strategies to address the identified planning, organization, equipment, training, and exercise needs to prevent, protect against, mitigate, respond to, and recover from acts of terrorism and other catastrophic events.
- Urban Areas Security Initiative (UASI): The UASI program addresses the unique planning, organization, equipment, training, and exercise needs of high-threat, high-density Urban Areas, and assists them in building an enhanced and sustainable capacity to prevent, protect against, mitigate, respond to, and recover from acts of terrorism.
- Operation Stonegarden (OPSG): OPSG supports enhanced cooperation and coordination among local, tribal, territorial, State, and Federal law enforcement agencies in a joint mission to secure the United States' borders along routes of ingress from international borders to include travel corridors in States bordering Mexico and Canada, as well as States and territories with international water borders.

All three programs are founded on risk-driven, capabilities-based strategic plans. These strategic plans outline capability requirements and inform how available funding may be applied to manage risk. For these plans to be effective, government officials and elected leaders, working with the whole community, must consider how to sustain current capability levels and address potential shortfalls to prevent, protect, mitigate, respond to, and recover from disasters.

The FY 2013 HSGP plays an important role in the implementation of the National Preparedness System (NPS) by supporting the building, sustainment, and delivery of core capabilities essential to achieving the National Preparedness Goal (NPG) of a secure and resilient Nation. Delivering core capabilities requires the combined effort of the whole community, rather than the exclusive effort of any single organization or level of government. The FY 2013 HSGP's allowable costs support efforts to build and sustain core capabilities across the Prevention, Protection, Mitigation, Response, and Recovery mission areas by setting the following priorities and objectives:

Priority One: Implementation of the NPS and a Whole Community Approach to Homeland Security and Emergency Management

**Agency:** Department of Public Safety

				2019	2020	2021
Grant/Project and Description	CFDA	Grantor	AFIS ID	Received	Est. Rev.	Est. Rev. Footnote(s)
Homeland Security Grant Program	97.067	Department of Homeland Security	630529	176.0	224.9	0.0 2,6

- •Objective One: Completion of the THIRA process in alignment with National Preparedness System guidance to identify the resources required to deliver core capabilities.
- •Objective Two: Conduct risk driven, capabilities-based planning through whole community councils and working groups.
- •Objective Three: Organization Typing of equipment, and credentialing and training of personnel.
- •Objective Four: Sustaining Capabilities.

Priority Two: Building and Sustaining Law Enforcement Terrorism Prevention Capabilities

•Objective One: Nationwide Suspicious Activity Reporting Initiative (NSI)

Priority Three: Maturation and Enhancement of State and Major Urban Area Fusion Centers

Objective One: Baseline Capabilities.Objective Two: Analytic Capabilities.

The Department of Homeland Security Appropriations Act, 2013 (Public Law 113-6) authorized additional funding allocated at the discretion of the Secretary of the Department Homeland Security, to support appropriated programs in FY 2013. DHS has augmented the SHSP and UASI grant programs in FY 2013 by allocating an additional \$163.4 million to support the following priority areas:

Priority Four: Innovation and Sustained Support for the National Campaign for Preparedness

•Objective One: Foster individual and community preparedness and resilience by identifying needs; mobilizing partners; and creating innovative and effective solutions that can be grown, sustained, and replicated.

Priority Five: Improve Immediate Emergency Victim Care at Mass Casualty Events

- •Objective One: Improve emergency care to victims of mass casualty events, including mass shootings.
- •Objective Two: Improve community first aid training.

Grant/Project and Description	CFDA	Grantor	AFIS		019 eeived	2020 Est. Rev.	2021 Est. Rev.	Footnote(s)
Homeland Security Grant Program	97.067	Department of Homeland Security	6305 y	529	176.0	224.9	0.0	2, 6
Performance Measures		<u>2019</u>	<u>2020</u>	<u>2021</u>				
Stonegarden work details			\$176,000	\$224,900				
Funding will pay for personnel services (overtime), Employee Rel mileage to provide resources to apprehend suspects involved in dr County and bring them to prosecution.			na					

**Agency:** Department of Public Safety

				2019	2020	2021
Grant/Project and Description	CFDA	Grantor	AFIS ID	Received	Est. Rev.	Est. Rev. Footnote(s)
Homeland Security Grant Program	97.067	Department of Homeland Security	630530	46.5	0.0	0.0 2, 6, 8

FY 2012 HSGP and THSGP provide grant funding to assist state and local governments in obtaining the resources required to support the National Preparedness Goal's (NPG's) associated mission areas and core capabilities. FY 2012 THSGP provides funding directly to eligible tribes to help strengthen the nation against risks associated with potential terrorist attacks. The FY 2012 HSGP is comprised of three interconnected grant programs:

- State Homeland Security Program (SHSP): SHSP supports the implementation of State Homeland Security Strategies to address the identified planning, organization, equipment, training, and exercise needs to prevent, protect against, mitigate, respond to, and recover from acts of terrorism and other catastrophic events.
- Urban Areas Security Initiative (UASI): The UASI program addresses the unique planning, organization, equipment, training, and exercise needs of high-threat, high-density Urban Areas, and assists them in building an enhanced and sustainable capacity to prevent, protect against, mitigate, respond to, and recover from acts of terrorism.
- Operation Stonegarden (OPSG): OPSG supports enhanced cooperation and coordination among local, tribal, territorial, State, and Federal law enforcement agencies in a joint mission to secure the United States' borders along routes of ingress from international borders to include travel corridors in States bordering Mexico and Canada, as well as States and territories with international water borders.

All three programs are founded on risk-driven, capabilities-based strategic plans. These strategic plans outline capability requirements and inform how available funding may be applied to manage risk. For these plans to be effective, government officials and elected leaders, working with the whole community, must consider how to sustain current capability levels and address potential shortfalls to prevent, protect, mitigate, respond to, and recover from disasters.

The FY 2013 HSGP plays an important role in the implementation of the National Preparedness System (NPS) by supporting the building, sustainment, and delivery of core capabilities essential to achieving the National Preparedness Goal (NPG) of a secure and resilient Nation. Delivering core capabilities requires the combined effort of the whole community, rather than the exclusive effort of any single organization or level of government. The FY 2013 HSGP's allowable costs support efforts to build and sustain core capabilities across the Prevention, Protection, Mitigation, Response, and Recovery mission areas by setting the following priorities and objectives:

Priority One: Implementation of the NPS and a Whole Community Approach to Homeland Security and Emergency Management

**Agency:** Department of Public Safety

				2019	2020	2021
Grant/Project and Description	CFDA	Grantor	AFIS ID	Received	Est. Rev.	Est. Rev. Footnote(s)
Homeland Security Grant Program	97.067	Department of Homeland Security	630530	46.5	0.0	0.0 2, 6, 8

- •Objective One: Completion of the THIRA process in alignment with National Preparedness System guidance to identify the resources required to deliver core capabilities.
- •Objective Two: Conduct risk driven, capabilities-based planning through whole community councils and working groups.
- •Objective Three: Organization Typing of equipment, and credentialing and training of personnel.
- •Objective Four: Sustaining Capabilities.

Priority Two: Building and Sustaining Law Enforcement Terrorism Prevention Capabilities

•Objective One: Nationwide Suspicious Activity Reporting Initiative (NSI)

Priority Three: Maturation and Enhancement of State and Major Urban Area Fusion Centers

Objective One: Baseline Capabilities.Objective Two: Analytic Capabilities.

The Department of Homeland Security Appropriations Act, 2013 (Public Law 113-6) authorized additional funding allocated at the discretion of the Secretary of the Department Homeland Security, to support appropriated programs in FY 2013. DHS has augmented the SHSP and UASI grant programs in FY 2013 by allocating an additional \$163.4 million to support the following priority areas:

Priority Four: Innovation and Sustained Support for the National Campaign for Preparedness

•Objective One: Foster individual and community preparedness and resilience by identifying needs; mobilizing partners; and creating innovative and effective solutions that can be grown, sustained, and replicated.

Priority Five: Improve Immediate Emergency Victim Care at Mass Casualty Events

- •Objective One: Improve emergency care to victims of mass casualty events, including mass shootings.
- •Objective Two: Improve community first aid training.

Grant/Project and Description	CFDA	Grantor	AFIS ID	2019 Received	2020 Est. Rev.	2021 Est. Rev.	Footnote(s)
Homeland Security Grant Program	97.067	Department of Homeland Security	630530	46.	5 0.0	0.0	2, 6, 8
Performance Measures		<u>2019</u>	<u>2020</u>	<u>2021</u>			
Stonegarden work details equipment			\$46,500				
Funding will pay for equipment to provide resources to apprehend smuggling operations in Cochise County and bring them to prosecute	-	olved in drug and					

**Agency:** Department of Public Safety

				2019	2020	2021
Grant/Project and Description	CFDA	Grantor	AFIS ID	Received	Est. Rev.	Est. Rev. Footnote(s)
Homeland Security Grant Program	97.067	Department of Homeland Security	630531	90.7	242.5	0.0 2,6

FY 2012 HSGP and THSGP provide grant funding to assist state and local governments in obtaining the resources required to support the National Preparedness Goal's (NPG's) associated mission areas and core capabilities. FY 2012 THSGP provides funding directly to eligible tribes to help strengthen the nation against risks associated with potential terrorist attacks. The FY 2012 HSGP is comprised of three interconnected grant programs:

- State Homeland Security Program (SHSP): SHSP supports the implementation of State Homeland Security Strategies to address the identified planning, organization, equipment, training, and exercise needs to prevent, protect against, mitigate, respond to, and recover from acts of terrorism and other catastrophic events.
- Urban Areas Security Initiative (UASI): The UASI program addresses the unique planning, organization, equipment, training, and exercise needs of high-threat, high-density Urban Areas, and assists them in building an enhanced and sustainable capacity to prevent, protect against, mitigate, respond to, and recover from acts of terrorism.
- Operation Stonegarden (OPSG): OPSG supports enhanced cooperation and coordination among local, tribal, territorial, State, and Federal law enforcement agencies in a joint mission to secure the United States' borders along routes of ingress from international borders to include travel corridors in States bordering Mexico and Canada, as well as States and territories with international water borders.

All three programs are founded on risk-driven, capabilities-based strategic plans. These strategic plans outline capability requirements and inform how available funding may be applied to manage risk. For these plans to be effective, government officials and elected leaders, working with the whole community, must consider how to sustain current capability levels and address potential shortfalls to prevent, protect, mitigate, respond to, and recover from disasters.

The FY 2013 HSGP plays an important role in the implementation of the National Preparedness System (NPS) by supporting the building, sustainment, and delivery of core capabilities essential to achieving the National Preparedness Goal (NPG) of a secure and resilient Nation. Delivering core capabilities requires the combined effort of the whole community, rather than the exclusive effort of any single organization or level of government. The FY 2013 HSGP's allowable costs support efforts to build and sustain core capabilities across the Prevention, Protection, Mitigation, Response, and Recovery mission areas by setting the following priorities and objectives:

Priority One: Implementation of the NPS and a Whole Community Approach to Homeland Security and Emergency Management

**Agency:** Department of Public Safety

				2019	2020	2021
Grant/Project and Description	CFDA	Grantor	AFIS ID	Received	Est. Rev.	Est. Rev. Footnote(s)
Homeland Security Grant Program	97.067	Department of Homeland Security	630531	90.7	242.5	0.0 2, 6

- •Objective One: Completion of the THIRA process in alignment with National Preparedness System guidance to identify the resources required to deliver core capabilities.
- •Objective Two: Conduct risk driven, capabilities-based planning through whole community councils and working groups.
- •Objective Three: Organization Typing of equipment, and credentialing and training of personnel.
- •Objective Four: Sustaining Capabilities.

Priority Two: Building and Sustaining Law Enforcement Terrorism Prevention Capabilities

•Objective One: Nationwide Suspicious Activity Reporting Initiative (NSI)

Priority Three: Maturation and Enhancement of State and Major Urban Area Fusion Centers

Objective One: Baseline Capabilities.Objective Two: Analytic Capabilities.

The Department of Homeland Security Appropriations Act, 2013 (Public Law 113-6) authorized additional funding allocated at the discretion of the Secretary of the Department Homeland Security, to support appropriated programs in FY 2013. DHS has augmented the SHSP and UASI grant programs in FY 2013 by allocating an additional \$163.4 million to support the following priority areas:

Priority Four: Innovation and Sustained Support for the National Campaign for Preparedness

•Objective One: Foster individual and community preparedness and resilience by identifying needs; mobilizing partners; and creating innovative and effective solutions that can be grown, sustained, and replicated.

Priority Five: Improve Immediate Emergency Victim Care at Mass Casualty Events

- •Objective One: Improve emergency care to victims of mass casualty events, including mass shootings.
- •Objective Two: Improve community first aid training.

Minimum funding amounts are not prescribed by the Department for these priorities; however grantees are expected to support state, local, and regional efforts in achieving the desired outcomes of one or more of these priorities.

**Agency:** Department of Public Safety

Grant/Project and Description	CFDA	Grantor	AFIS		019 eived	2020 Est. Rev.	2021 Est. Rev.	Footnote(s)
Homeland Security Grant Program	97.067	Department of Homeland Security	6303	531	90.7	242.5	0.0	2, 6
Performance Measures		<u>2019</u>	<u>2020</u>	<u>2021</u>				
Stonegarden work details			\$90,700	\$242,500				
Funding will pay for personnel services (overtime), Employee Rel mileage to provide resources to apprehend suspects involved in dr County and bring them to prosecution.								

**Agency:** Department of Public Safety

				2019	2020	2021
Grant/Project and Description	CFDA	Grantor	AFIS ID	Received	Est. Rev.	Est. Rev. Footnote(s)
Homeland Security Grant Program	97.067	Department of Homeland Security	630532	8.2	150.1	0.0 2,6

FY 2012 HSGP and THSGP provide grant funding to assist state and local governments in obtaining the resources required to support the National Preparedness Goal's (NPG's) associated mission areas and core capabilities. FY 2012 THSGP provides funding directly to eligible tribes to help strengthen the nation against risks associated with potential terrorist attacks. The FY 2012 HSGP is comprised of three interconnected grant programs:

- State Homeland Security Program (SHSP): SHSP supports the implementation of State Homeland Security Strategies to address the identified planning, organization, equipment, training, and exercise needs to prevent, protect against, mitigate, respond to, and recover from acts of terrorism and other catastrophic events.
- Urban Areas Security Initiative (UASI): The UASI program addresses the unique planning, organization, equipment, training, and exercise needs of high-threat, high-density Urban Areas, and assists them in building an enhanced and sustainable capacity to prevent, protect against, mitigate, respond to, and recover from acts of terrorism.
- Operation Stonegarden (OPSG): OPSG supports enhanced cooperation and coordination among local, tribal, territorial, State, and Federal law enforcement agencies in a joint mission to secure the United States' borders along routes of ingress from international borders to include travel corridors in States bordering Mexico and Canada, as well as States and territories with international water borders.

All three programs are founded on risk-driven, capabilities-based strategic plans. These strategic plans outline capability requirements and inform how available funding may be applied to manage risk. For these plans to be effective, government officials and elected leaders, working with the whole community, must consider how to sustain current capability levels and address potential shortfalls to prevent, protect, mitigate, respond to, and recover from disasters.

The FY 2013 HSGP plays an important role in the implementation of the National Preparedness System (NPS) by supporting the building, sustainment, and delivery of core capabilities essential to achieving the National Preparedness Goal (NPG) of a secure and resilient Nation. Delivering core capabilities requires the combined effort of the whole community, rather than the exclusive effort of any single organization or level of government. The FY 2013 HSGP's allowable costs support efforts to build and sustain core capabilities across the Prevention, Protection, Mitigation, Response, and Recovery mission areas by setting the following priorities and objectives:

Priority One: Implementation of the NPS and a Whole Community Approach to Homeland Security and Emergency Management

**Agency:** Department of Public Safety

				2019	2020	2021
Grant/Project and Description	CFDA	Grantor	AFIS ID	Received	Est. Rev.	Est. Rev. Footnote(s)
Homeland Security Grant Program	97.067	Department of Homeland Security	630532	8.2	150.1	0.0 2,6

- •Objective One: Completion of the THIRA process in alignment with National Preparedness System guidance to identify the resources required to deliver core capabilities.
- •Objective Two: Conduct risk driven, capabilities-based planning through whole community councils and working groups.
- •Objective Three: Organization Typing of equipment, and credentialing and training of personnel.
- •Objective Four: Sustaining Capabilities.

Priority Two: Building and Sustaining Law Enforcement Terrorism Prevention Capabilities

•Objective One: Nationwide Suspicious Activity Reporting Initiative (NSI)

Priority Three: Maturation and Enhancement of State and Major Urban Area Fusion Centers

Objective One: Baseline Capabilities.Objective Two: Analytic Capabilities.

The Department of Homeland Security Appropriations Act, 2013 (Public Law 113-6) authorized additional funding allocated at the discretion of the Secretary of the Department Homeland Security, to support appropriated programs in FY 2013. DHS has augmented the SHSP and UASI grant programs in FY 2013 by allocating an additional \$163.4 million to support the following priority areas:

Priority Four: Innovation and Sustained Support for the National Campaign for Preparedness

•Objective One: Foster individual and community preparedness and resilience by identifying needs; mobilizing partners; and creating innovative and effective solutions that can be grown, sustained, and replicated.

Priority Five: Improve Immediate Emergency Victim Care at Mass Casualty Events

- •Objective One: Improve emergency care to victims of mass casualty events, including mass shootings.
- •Objective Two: Improve community first aid training.

Minimum funding amounts are not prescribed by the Department for these priorities; however grantees are expected to support state, local, and regional efforts in achieving the desired outcomes of one or more of these priorities.

**Agency:** Department of Public Safety

Grant/Project and Description	CFDA	Grantor	AFIS	S ID Rece		2020 Est. Rev.	2021 Est. Rev.	Footnote(s)
Homeland Security Grant Program	97.067	Department of Homeland Security	630:	532	8.2	150.1	0.0	2, 6
Performance Measures		<u>2019</u>	<u>2020</u>	<u>2021</u>				
Stonegarden work details			\$8,200	\$150,100				
Funding will pay for personnel services (overtime), Employee Relamileage to provide resources to apprehend suspects involved in dru County and bring them to prosecution.								

**Agency:** Department of Public Safety

				2019	2020	2021
Grant/Project and Description	CFDA	Grantor	AFIS ID	Received	Est. Rev.	Est. Rev. Footnote(s)
Homeland Security Grant Program	97.067	Department of Homeland Security	630533	40.3	565.0	0.0 2,6

FY 2012 HSGP and THSGP provide grant funding to assist state and local governments in obtaining the resources required to support the National Preparedness Goal's (NPG's) associated mission areas and core capabilities. FY 2012 THSGP provides funding directly to eligible tribes to help strengthen the nation against risks associated with potential terrorist attacks. The FY 2012 HSGP is comprised of three interconnected grant programs:

- State Homeland Security Program (SHSP): SHSP supports the implementation of State Homeland Security Strategies to address the identified planning, organization, equipment, training, and exercise needs to prevent, protect against, mitigate, respond to, and recover from acts of terrorism and other catastrophic events.
- Urban Areas Security Initiative (UASI): The UASI program addresses the unique planning, organization, equipment, training, and exercise needs of high-threat, high-density Urban Areas, and assists them in building an enhanced and sustainable capacity to prevent, protect against, mitigate, respond to, and recover from acts of terrorism.
- Operation Stonegarden (OPSG): OPSG supports enhanced cooperation and coordination among local, tribal, territorial, State, and Federal law enforcement agencies in a joint mission to secure the United States' borders along routes of ingress from international borders to include travel corridors in States bordering Mexico and Canada, as well as States and territories with international water borders.

All three programs are founded on risk-driven, capabilities-based strategic plans. These strategic plans outline capability requirements and inform how available funding may be applied to manage risk. For these plans to be effective, government officials and elected leaders, working with the whole community, must consider how to sustain current capability levels and address potential shortfalls to prevent, protect, mitigate, respond to, and recover from disasters.

The FY 2013 HSGP plays an important role in the implementation of the National Preparedness System (NPS) by supporting the building, sustainment, and delivery of core capabilities essential to achieving the National Preparedness Goal (NPG) of a secure and resilient Nation. Delivering core capabilities requires the combined effort of the whole community, rather than the exclusive effort of any single organization or level of government. The FY 2013 HSGP's allowable costs support efforts to build and sustain core capabilities across the Prevention, Protection, Mitigation, Response, and Recovery mission areas by setting the following priorities and objectives:

Priority One: Implementation of the NPS and a Whole Community Approach to Homeland Security and Emergency Management

**Agency:** Department of Public Safety

				2019	2020	2021
Grant/Project and Description	CFDA	Grantor	AFIS ID	Received	Est. Rev.	Est. Rev. Footnote(s)
Homeland Security Grant Program	97.067	Department of Homeland Security	630533	40.3	565.0	0.0 2,6

- •Objective One: Completion of the THIRA process in alignment with National Preparedness System guidance to identify the resources required to deliver core capabilities.
- •Objective Two: Conduct risk driven, capabilities-based planning through whole community councils and working groups.
- •Objective Three: Organization Typing of equipment, and credentialing and training of personnel.
- •Objective Four: Sustaining Capabilities.

Priority Two: Building and Sustaining Law Enforcement Terrorism Prevention Capabilities

•Objective One: Nationwide Suspicious Activity Reporting Initiative (NSI)

Priority Three: Maturation and Enhancement of State and Major Urban Area Fusion Centers

Objective One: Baseline Capabilities.Objective Two: Analytic Capabilities.

The Department of Homeland Security Appropriations Act, 2013 (Public Law 113-6) authorized additional funding allocated at the discretion of the Secretary of the Department Homeland Security, to support appropriated programs in FY 2013. DHS has augmented the SHSP and UASI grant programs in FY 2013 by allocating an additional \$163.4 million to support the following priority areas:

Priority Four: Innovation and Sustained Support for the National Campaign for Preparedness

•Objective One: Foster individual and community preparedness and resilience by identifying needs; mobilizing partners; and creating innovative and effective solutions that can be grown, sustained, and replicated.

Priority Five: Improve Immediate Emergency Victim Care at Mass Casualty Events

- •Objective One: Improve emergency care to victims of mass casualty events, including mass shootings.
- •Objective Two: Improve community first aid training.

Minimum funding amounts are not prescribed by the Department for these priorities; however grantees are expected to support state, local, and regional efforts in achieving the desired outcomes of one or more of these priorities.

**Agency:** Department of Public Safety

Grant/Project and Description	CFDA	Grantor	AFIS		019 eived	2020 Est. Rev.	2021 Est. Rev.	Footnote(s)
Homeland Security Grant Program	97.067	Department of Homeland Security	6305	533	40.3	565.0	0.0	2, 6
Performance Measures		<u>2019</u>	<u>2020</u>	<u>2021</u>				
Stonegarden work details			\$40,300	\$565,000				
Funding will pay for personnel services (overtime), Employee Rel mileage to provide resources to apprehend suspects involved in dr County and bring them to prosecution.								

**Agency:** Department of Public Safety

				2019	2020	2021
Grant/Project and Description	CFDA	Grantor	AFIS ID	Received	Est. Rev.	Est. Rev. Footnote(s)
Homeland Security Grant Program	97.067	Department of Homeland Security	630534	0.0	125.7	0.0 2, 3, 6

FY 2012 HSGP and THSGP provide grant funding to assist state and local governments in obtaining the resources required to support the National Preparedness Goal's (NPG's) associated mission areas and core capabilities. FY 2012 THSGP provides funding directly to eligible tribes to help strengthen the nation against risks associated with potential terrorist attacks. The FY 2012 HSGP is comprised of three interconnected grant programs:

- State Homeland Security Program (SHSP): SHSP supports the implementation of State Homeland Security Strategies to address the identified planning, organization, equipment, training, and exercise needs to prevent, protect against, mitigate, respond to, and recover from acts of terrorism and other catastrophic events.
- Urban Areas Security Initiative (UASI): The UASI program addresses the unique planning, organization, equipment, training, and exercise needs of high-threat, high-density Urban Areas, and assists them in building an enhanced and sustainable capacity to prevent, protect against, mitigate, respond to, and recover from acts of terrorism.
- Operation Stonegarden (OPSG): OPSG supports enhanced cooperation and coordination among local, tribal, territorial, State, and Federal law enforcement agencies in a joint mission to secure the United States' borders along routes of ingress from international borders to include travel corridors in States bordering Mexico and Canada, as well as States and territories with international water borders.

All three programs are founded on risk-driven, capabilities-based strategic plans. These strategic plans outline capability requirements and inform how available funding may be applied to manage risk. For these plans to be effective, government officials and elected leaders, working with the whole community, must consider how to sustain current capability levels and address potential shortfalls to prevent, protect, mitigate, respond to, and recover from disasters.

The FY 2013 HSGP plays an important role in the implementation of the National Preparedness System (NPS) by supporting the building, sustainment, and delivery of core capabilities essential to achieving the National Preparedness Goal (NPG) of a secure and resilient Nation. Delivering core capabilities requires the combined effort of the whole community, rather than the exclusive effort of any single organization or level of government. The FY 2013 HSGP's allowable costs support efforts to build and sustain core capabilities across the Prevention, Protection, Mitigation, Response, and Recovery mission areas by setting the following priorities and objectives:

Priority One: Implementation of the NPS and a Whole Community Approach to Homeland Security and Emergency Management

**Agency:** Department of Public Safety

				2019	2020	2021
Grant/Project and Description	CFDA	Grantor	AFIS ID	Received	Est. Rev.	Est. Rev. Footnote(s)
Homeland Security Grant Program	97.067	Department of Homeland Security	630534	0.0	125.7	0.0 2, 3, 6

- •Objective One: Completion of the THIRA process in alignment with National Preparedness System guidance to identify the resources required to deliver core capabilities.
- •Objective Two: Conduct risk driven, capabilities-based planning through whole community councils and working groups.
- •Objective Three: Organization Typing of equipment, and credentialing and training of personnel.
- •Objective Four: Sustaining Capabilities.

Priority Two: Building and Sustaining Law Enforcement Terrorism Prevention Capabilities

•Objective One: Nationwide Suspicious Activity Reporting Initiative (NSI)

Priority Three: Maturation and Enhancement of State and Major Urban Area Fusion Centers

Objective One: Baseline Capabilities.Objective Two: Analytic Capabilities.

The Department of Homeland Security Appropriations Act, 2013 (Public Law 113-6) authorized additional funding allocated at the discretion of the Secretary of the Department Homeland Security, to support appropriated programs in FY 2013. DHS has augmented the SHSP and UASI grant programs in FY 2013 by allocating an additional \$163.4 million to support the following priority areas:

Priority Four: Innovation and Sustained Support for the National Campaign for Preparedness

•Objective One: Foster individual and community preparedness and resilience by identifying needs; mobilizing partners; and creating innovative and effective solutions that can be grown, sustained, and replicated.

Priority Five: Improve Immediate Emergency Victim Care at Mass Casualty Events

- •Objective One: Improve emergency care to victims of mass casualty events, including mass shootings.
- •Objective Two: Improve community first aid training.

Minimum funding amounts are not prescribed by the Department for these priorities; however grantees are expected to support state, local, and regional efforts in achieving the desired outcomes of one or more of these priorities.

**Agency:** Department of Public Safety

Grant/Project and Description	CFDA	Grantor	AFIS	ID Rece		2020 Est. Rev.	2021 Est. Rev.	Footnote(s)
Homeland Security Grant Program	97.067	Department of Homeland Security	6305	534	0.0	125.7	0.0	2, 3, 6
Performance Measures Stonegarden work details equipment		<u>2019</u>	<u>2020</u>	2021 \$125,700				
Funding will pay for equipment to provide resources to apprehend smuggling operations in Pinal County and bring them to prosecution	-	olved in drug and						

**Agency:** Department of Public Safety

				2019	2020	2021
Grant/Project and Description	CFDA	Grantor	AFIS ID	Received	Est. Rev.	Est. Rev. Footnote(s)
Homeland Security Grant Program	97.067	Department of Homeland Security	630535	46.1	481.8	0.0 2,6

FY 2012 HSGP and THSGP provide grant funding to assist state and local governments in obtaining the resources required to support the National Preparedness Goal's (NPG's) associated mission areas and core capabilities. FY 2012 THSGP provides funding directly to eligible tribes to help strengthen the nation against risks associated with potential terrorist attacks. The FY 2012 HSGP is comprised of three interconnected grant programs:

- State Homeland Security Program (SHSP): SHSP supports the implementation of State Homeland Security Strategies to address the identified planning, organization, equipment, training, and exercise needs to prevent, protect against, mitigate, respond to, and recover from acts of terrorism and other catastrophic events.
- Urban Areas Security Initiative (UASI): The UASI program addresses the unique planning, organization, equipment, training, and exercise needs of high-threat, high-density Urban Areas, and assists them in building an enhanced and sustainable capacity to prevent, protect against, mitigate, respond to, and recover from acts of terrorism.
- Operation Stonegarden (OPSG): OPSG supports enhanced cooperation and coordination among local, tribal, territorial, State, and Federal law enforcement agencies in a joint mission to secure the United States' borders along routes of ingress from international borders to include travel corridors in States bordering Mexico and Canada, as well as States and territories with international water borders.

All three programs are founded on risk-driven, capabilities-based strategic plans. These strategic plans outline capability requirements and inform how available funding may be applied to manage risk. For these plans to be effective, government officials and elected leaders, working with the whole community, must consider how to sustain current capability levels and address potential shortfalls to prevent, protect, mitigate, respond to, and recover from disasters.

The FY 2013 HSGP plays an important role in the implementation of the National Preparedness System (NPS) by supporting the building, sustainment, and delivery of core capabilities essential to achieving the National Preparedness Goal (NPG) of a secure and resilient Nation. Delivering core capabilities requires the combined effort of the whole community, rather than the exclusive effort of any single organization or level of government. The FY 2013 HSGP's allowable costs support efforts to build and sustain core capabilities across the Prevention, Protection, Mitigation, Response, and Recovery mission areas by setting the following priorities and objectives:

Priority One: Implementation of the NPS and a Whole Community Approach to Homeland Security and Emergency Management

**Agency:** Department of Public Safety

				2019	2020	2021
Grant/Project and Description	CFDA	Grantor	AFIS ID	Received	Est. Rev.	Est. Rev. Footnote(s)
Homeland Security Grant Program	97.067	Department of Homeland Security	630535	46.1	481.8	0.0 2,6

- •Objective One: Completion of the THIRA process in alignment with National Preparedness System guidance to identify the resources required to deliver core capabilities.
- •Objective Two: Conduct risk driven, capabilities-based planning through whole community councils and working groups.
- •Objective Three: Organization Typing of equipment, and credentialing and training of personnel.
- •Objective Four: Sustaining Capabilities.

Priority Two: Building and Sustaining Law Enforcement Terrorism Prevention Capabilities

•Objective One: Nationwide Suspicious Activity Reporting Initiative (NSI)

Priority Three: Maturation and Enhancement of State and Major Urban Area Fusion Centers

Objective One: Baseline Capabilities.Objective Two: Analytic Capabilities.

The Department of Homeland Security Appropriations Act, 2013 (Public Law 113-6) authorized additional funding allocated at the discretion of the Secretary of the Department Homeland Security, to support appropriated programs in FY 2013. DHS has augmented the SHSP and UASI grant programs in FY 2013 by allocating an additional \$163.4 million to support the following priority areas:

Priority Four: Innovation and Sustained Support for the National Campaign for Preparedness

•Objective One: Foster individual and community preparedness and resilience by identifying needs; mobilizing partners; and creating innovative and effective solutions that can be grown, sustained, and replicated.

Priority Five: Improve Immediate Emergency Victim Care at Mass Casualty Events

- •Objective One: Improve emergency care to victims of mass casualty events, including mass shootings.
- •Objective Two: Improve community first aid training.

Minimum funding amounts are not prescribed by the Department for these priorities; however grantees are expected to support state, local, and regional efforts in achieving the desired outcomes of one or more of these priorities.

**Agency:** Department of Public Safety

Grant/Project and Description	CFDA	Grantor	AFIS		019 eived	2020 Est. Rev.	2021 Est. Rev.	Footnote(s)
Homeland Security Grant Program	97.067	Department of Homeland Security	6303	535	46.1	481.8	0.0	2, 6
Performance Measures		<u>2019</u>	<u>2020</u>	<u>2021</u>				
Stonegarden work details			\$46,100	\$481,800				
Funding will pay for personnel services (overtime), Employee Relimileage to provide resources to apprehend suspects involved in dr. Cochise County and bring them to prosecution.								

**Agency:** Department of Public Safety

				2019	2020	2021
Grant/Project and Description	CFDA	Grantor	AFIS ID	Received	Est. Rev.	Est. Rev. Footnote(s)
Homeland Security Grant Program	97.067	Department of Homeland Security	630536	0.0	48.3	0.0 2, 3, 6

FY 2012 HSGP and THSGP provide grant funding to assist state and local governments in obtaining the resources required to support the National Preparedness Goal's (NPG's) associated mission areas and core capabilities. FY 2012 THSGP provides funding directly to eligible tribes to help strengthen the nation against risks associated with potential terrorist attacks. The FY 2012 HSGP is comprised of three interconnected grant programs:

- State Homeland Security Program (SHSP): SHSP supports the implementation of State Homeland Security Strategies to address the identified planning, organization, equipment, training, and exercise needs to prevent, protect against, mitigate, respond to, and recover from acts of terrorism and other catastrophic events.
- Urban Areas Security Initiative (UASI): The UASI program addresses the unique planning, organization, equipment, training, and exercise needs of high-threat, high-density Urban Areas, and assists them in building an enhanced and sustainable capacity to prevent, protect against, mitigate, respond to, and recover from acts of terrorism.
- Operation Stonegarden (OPSG): OPSG supports enhanced cooperation and coordination among local, tribal, territorial, State, and Federal law enforcement agencies in a joint mission to secure the United States' borders along routes of ingress from international borders to include travel corridors in States bordering Mexico and Canada, as well as States and territories with international water borders.

All three programs are founded on risk-driven, capabilities-based strategic plans. These strategic plans outline capability requirements and inform how available funding may be applied to manage risk. For these plans to be effective, government officials and elected leaders, working with the whole community, must consider how to sustain current capability levels and address potential shortfalls to prevent, protect, mitigate, respond to, and recover from disasters.

The FY 2013 HSGP plays an important role in the implementation of the National Preparedness System (NPS) by supporting the building, sustainment, and delivery of core capabilities essential to achieving the National Preparedness Goal (NPG) of a secure and resilient Nation. Delivering core capabilities requires the combined effort of the whole community, rather than the exclusive effort of any single organization or level of government. The FY 2013 HSGP's allowable costs support efforts to build and sustain core capabilities across the Prevention, Protection, Mitigation, Response, and Recovery mission areas by setting the following priorities and objectives:

Priority One: Implementation of the NPS and a Whole Community Approach to Homeland Security and Emergency Management

**Agency:** Department of Public Safety

				2019	2020	2021
Grant/Project and Description	CFDA	Grantor	AFIS ID	Received	Est. Rev.	Est. Rev. Footnote(s)
Homeland Security Grant Program	97.067	Department of Homeland Security	630536	0.0	48.3	0.0 2, 3, 6

- •Objective One: Completion of the THIRA process in alignment with National Preparedness System guidance to identify the resources required to deliver core capabilities.
- •Objective Two: Conduct risk driven, capabilities-based planning through whole community councils and working groups.
- •Objective Three: Organization Typing of equipment, and credentialing and training of personnel.
- •Objective Four: Sustaining Capabilities.

Priority Two: Building and Sustaining Law Enforcement Terrorism Prevention Capabilities

•Objective One: Nationwide Suspicious Activity Reporting Initiative (NSI)

Priority Three: Maturation and Enhancement of State and Major Urban Area Fusion Centers

Objective One: Baseline Capabilities.Objective Two: Analytic Capabilities.

The Department of Homeland Security Appropriations Act, 2013 (Public Law 113-6) authorized additional funding allocated at the discretion of the Secretary of the Department Homeland Security, to support appropriated programs in FY 2013. DHS has augmented the SHSP and UASI grant programs in FY 2013 by allocating an additional \$163.4 million to support the following priority areas:

Priority Four: Innovation and Sustained Support for the National Campaign for Preparedness

•Objective One: Foster individual and community preparedness and resilience by identifying needs; mobilizing partners; and creating innovative and effective solutions that can be grown, sustained, and replicated.

Priority Five: Improve Immediate Emergency Victim Care at Mass Casualty Events

- •Objective One: Improve emergency care to victims of mass casualty events, including mass shootings.
- •Objective Two: Improve community first aid training.

Minimum funding amounts are not prescribed by the Department for these priorities; however grantees are expected to support state, local, and regional efforts in achieving the desired outcomes of one or more of these priorities.

**Agency:** Department of Public Safety

Grant/Project and Description	CFDA	Grantor	AFIS	ID Recei		2020 Est. Rev.	2021 Est. Rev.	Footnote(s)
Homeland Security Grant Program	97.067	Department of Homeland Security	6305	36	0.0	48.3	0.0	2, 3, 6
Performance Measures Stonegarden work details equipment Funding will pay for equipment to provide resources to apprehensmuggling operations in Cochise County and bring them to prosecute to provide resources.	-	2019 olved in drug and	2020	2021 \$48,300				

**Agency:** Department of Public Safety

				2019	2020	2021
Grant/Project and Description	CFDA	Grantor	AFIS ID	Received	Est. Rev.	Est. Rev. Footnote(s)
Homeland Security Grant Program	97.067	Department of Homeland Security	630537	0.0	31.0	0.0 2, 3, 6

FY 2012 HSGP and THSGP provide grant funding to assist state and local governments in obtaining the resources required to support the National Preparedness Goal's (NPG's) associated mission areas and core capabilities. FY 2012 THSGP provides funding directly to eligible tribes to help strengthen the nation against risks associated with potential terrorist attacks. The FY 2012 HSGP is comprised of three interconnected grant programs:

- State Homeland Security Program (SHSP): SHSP supports the implementation of State Homeland Security Strategies to address the identified planning, organization, equipment, training, and exercise needs to prevent, protect against, mitigate, respond to, and recover from acts of terrorism and other catastrophic events.
- Urban Areas Security Initiative (UASI): The UASI program addresses the unique planning, organization, equipment, training, and exercise needs of high-threat, high-density Urban Areas, and assists them in building an enhanced and sustainable capacity to prevent, protect against, mitigate, respond to, and recover from acts of terrorism.
- Operation Stonegarden (OPSG): OPSG supports enhanced cooperation and coordination among local, tribal, territorial, State, and Federal law enforcement agencies in a joint mission to secure the United States' borders along routes of ingress from international borders to include travel corridors in States bordering Mexico and Canada, as well as States and territories with international water borders.

All three programs are founded on risk-driven, capabilities-based strategic plans. These strategic plans outline capability requirements and inform how available funding may be applied to manage risk. For these plans to be effective, government officials and elected leaders, working with the whole community, must consider how to sustain current capability levels and address potential shortfalls to prevent, protect, mitigate, respond to, and recover from disasters.

The FY 2013 HSGP plays an important role in the implementation of the National Preparedness System (NPS) by supporting the building, sustainment, and delivery of core capabilities essential to achieving the National Preparedness Goal (NPG) of a secure and resilient Nation. Delivering core capabilities requires the combined effort of the whole community, rather than the exclusive effort of any single organization or level of government. The FY 2013 HSGP's allowable costs support efforts to build and sustain core capabilities across the Prevention, Protection, Mitigation, Response, and Recovery mission areas by setting the following priorities and objectives:

Priority One: Implementation of the NPS and a Whole Community Approach to Homeland Security and Emergency Management

**Agency:** Department of Public Safety

				2019	2020	2021
Grant/Project and Description	CFDA	Grantor	AFIS ID	Received	Est. Rev.	Est. Rev. Footnote(s)
Homeland Security Grant Program	97.067	Department of Homeland Security	630537	0.0	31.0	0.0 2, 3, 6

- •Objective One: Completion of the THIRA process in alignment with National Preparedness System guidance to identify the resources required to deliver core capabilities.
- •Objective Two: Conduct risk driven, capabilities-based planning through whole community councils and working groups.
- •Objective Three: Organization Typing of equipment, and credentialing and training of personnel.
- •Objective Four: Sustaining Capabilities.

Priority Two: Building and Sustaining Law Enforcement Terrorism Prevention Capabilities

•Objective One: Nationwide Suspicious Activity Reporting Initiative (NSI)

Priority Three: Maturation and Enhancement of State and Major Urban Area Fusion Centers

Objective One: Baseline Capabilities.Objective Two: Analytic Capabilities.

The Department of Homeland Security Appropriations Act, 2013 (Public Law 113-6) authorized additional funding allocated at the discretion of the Secretary of the Department Homeland Security, to support appropriated programs in FY 2013. DHS has augmented the SHSP and UASI grant programs in FY 2013 by allocating an additional \$163.4 million to support the following priority areas:

Priority Four: Innovation and Sustained Support for the National Campaign for Preparedness

•Objective One: Foster individual and community preparedness and resilience by identifying needs; mobilizing partners; and creating innovative and effective solutions that can be grown, sustained, and replicated.

Priority Five: Improve Immediate Emergency Victim Care at Mass Casualty Events

- •Objective One: Improve emergency care to victims of mass casualty events, including mass shootings.
- •Objective Two: Improve community first aid training.

Minimum funding amounts are not prescribed by the Department for these priorities; however grantees are expected to support state, local, and regional efforts in achieving the desired outcomes of one or more of these priorities.

Agency: Department of Public Safety

Grant/Project and Description	CFDA	Grantor	AFIS ID	2019 Received	2020 Est. Rev.	2021 Est. Rev.	Footnote(s)
Homeland Security Grant Program	97.067	Department of Homeland Security	630537	0.0	31.0	0.0	2, 3, 6
Performance Measures		<u>2019</u>	2020	<u>2021</u>			
Stonegarden work details equipment			9	\$31,000			
Funding will pay for equipment to provide resources to approximately smuggling operations in Cochise County and bring them to		olved in drug and					
High Intensity Drug Trafficking Areas Program	95.001	Executive Office of the President	632000	329.2	0.0	0.0	6, 8

To reduce drug trafficking and drug production in the United States by-- (A) facilitating cooperation among Federal, State, local, and tribal law enforcement agencies to share information and implement coordinated enforcement activities; (B) enhancing law enforcement intelligence sharing among Federal, State, local, and tribal law enforcement agencies; (C) providing reliable law enforcement intelligence to law enforcement agencies needed to design effective enforcement strategies and operations; and (D) supporting coordinated law enforcement strategies which maximize use of available resources to reduce the supply of illegal drugs in designated areas and in the United States as a whole.

Performance Measures	2019	2020	<u>2021</u>
To support the expenses that embrace the goals of the HIDTA mission	\$336,800	\$329,200	
Enhancement of drug control efforts among local, state and federal law enforcement a reduce illegal drug-trafficking in the U.S.	agencies in orde	er to	

Agency: Department of Public Safety

				2019	2020	2021
Grant/Project and Description	CFDA	Grantor	AFIS ID	Received	Est. Rev.	Est. Rev. Footnote(s)
High Intensity Drug Trafficking Areas Program	95.001	Executive Office of the President	632040	222.3	577.3	0.0 6
TD 1 1 (CC 1: 11 1 1 : 1 TT: 1	Cr. 1 (A) C	"	F 1 1 C			

To reduce drug trafficking and drug production in the United States by-- (A) facilitating cooperation among Federal, State, local, and tribal law enforcement agencies to share information and implement coordinated enforcement activities; (B) enhancing law enforcement intelligence sharing among Federal, State, local, and tribal law enforcement agencies; (C) providing reliable law enforcement intelligence to law enforcement agencies needed to design effective enforcement strategies and operations; and (D) supporting coordinated law enforcement strategies which maximize use of available resources to reduce the supply of illegal drugs in designated areas and in the United States as a whole.

Performance Measures	<u>2019</u>	<u>2020</u>	<u>2021</u>
To support the expenses that embrace the goals of the HIDTA mission		\$222,300	\$577,300

Enhancement of drug control efforts among local, state and federal law enforcement agencies in order to reduce illegal drug-trafficking in the U.S.

**Agency:** Department of Public Safety

				2019	2020	2021
Grant/Project and Description	CFDA	Grantor	AFIS ID	Received	Est. Rev.	Est. Rev. Footnote(s)
Missing Children's Assistance	16.543	Department of Justice	636100	15.0	0.0	$0.0^{-2, 6, 8}$

To coordinate Federal missing and exploited children activities and to support research, training, technical assistance, and demonstration programs to enhance the overall response to missing children and their families. Establish and maintain a national resource center and clearinghouse dedicated to missing and exploited children issues that: (1) provides a toll-free hotline where citizens can report investigative leads and parents and other interested individuals can receive information concerning missing children; (2) provides technical assistance to parents, law enforcement, and other professionals working on missing and exploited children cases; (3) promotes information sharing and provides technical assistance by networking with regional nonprofit organizations, State missing children clearinghouses, and law enforcement agencies; (4) develops publications that contain practical, timely information; and (5) provides information regarding programs offering free or low-cost transportation services that assist in reuniting children with their families. On a periodic basis, as funding is designated by Congress for this purpose, conduct national incidence studies to determine the type and extent of missing children in America. Support law enforcement demonstration programs (e.g., the Internet Crimes Against Children Task Force Program) to enhance the investigative response to missing and exploited children cases. Support research to broaden understanding of a wide range of missing and exploited children issues (e.g., abduction homicide investigation solvability factors), to inform training and technical assistance efforts and to identify promising practices and programs for replication. Develop training programs for law enforcement, child protective services, medical personnel, and prosecutors to enhance coordination and effectiveness of missing and exploited children investigations and to enhance the overall system response. Identify service gaps and develop programs to meet specialized needs of parents or guardians of children who are reported missing.

Performance Measures	<u>2019</u>	<u>2020</u>	<u>2021</u>
Internet Crimes Against Children (ICAC) expenses		\$15,000	
Funding assisted in the investigation of internet crimes against children.			

Agency: Department of Public Safety

				2019	2020	2021
Grant/Project and Description	CFDA	Grantor	AFIS ID	Received	Est. Rev.	Est. Rev. Footnote(s)
Crime Victim Assistance	16.575	<b>Department of Justice</b>	640100	27,213.4	6,977.8	$0.0^{-6}$

Enacted in 1984, the Victims of Crime Act (VOCA) is the central source of federal financial support for direct services to victim of crime. VOCA is administered at the federal level through the U.S. Department of Justice, Office for Victims of Crime which annually awards a grant to each state, the District of Columbia and U.S. Territories to support victim assistance services for victims and survivors of domestic violence, sexual assault, child abuse, drunk driving, homicide, and other crimes. Each state has a designated VOCA assistance agency to administer VOCA grants. Those state agencies in turn, subgrant to organizations that provide direct services to victims of crime. While minimal federal requirements must be met, each state is given great discretion in awarding specific subgrants.

Performance Measures	<u>2019</u>	2020	<u>2021</u>
Crime Victim Assistance - Number of new victims served	112,518	157,607	41,716
The primary purpose of VOCA Assistance funds is to provide services to Arizona recipient agencies directly assist victims of sexual assault, survivors of homicide, DUI accidents, domestic violence, physical assaul		ub-	

Agency: Department of Public Safety

				2019	2020	2021
Grant/Project and Description	CFDA	Grantor	AFIS ID	Received	Est. Rev.	Est. Rev. Footnote(s)
Crime Victim Assistance	16.575	<b>Department of Justice</b>	640400	13,563.9	25,510.5	$0.0^{-6}$

Enacted in 1984, the Victims of Crime Act (VOCA) is the central source of federal financial support for direct services to victim of crime. VOCA is administered at the federal level through the U.S. Department of Justice, Office for Victims of Crime which annually awards a grant to each state, the District of Columbia and U.S. Territories to support victim assistance services for victims and survivors of domestic violence, sexual assault, child abuse, drunk driving, homicide, and other crimes. Each state has a designated VOCA assistance agency to administer VOCA grants. Those state agencies in turn, subgrant to organizations that provide direct services to victims of crime. While minimal federal requirements must be met, each state is given great discretion in awarding specific subgrants.

Performance Measures	<u>2019</u>	<u>2020</u>	<u>2021</u>				
Crime Victim Assistance - Number of new victims served		74,887	151,732				
The primary purpose of VOCA Assistance funds is to provide services to Arizona	The primary purpose of VOCA Assistance funds is to provide services to Arizona victims of crime. Sub-						

recipient agencies directly assist victims of sexual assault, survivors of homicide, victims of robbery, DUI accidents, domestic violence, physical assaul

**Department of Public Safety** Agency:

Grant/Project and Description	CFDA	Grantor	AFIS II	2019 Receive		2020 Est. Rev.	2021 Est. Rev.	Footnote(s)
Crime Victim Assistance	16.575	Department of Justice	640600	)	0.0	17,585.6	50,617.4	3, 6
Enacted in 1984, the Victims of Crime Act (VOCA) is the central sor victim of crime. VOCA is administered at the federal level through the Crime which annually awards a grant to each state, the District of Coassistance services for victims and survivors of domestic violence, see other crimes. Each state has a designated VOCA assistance agency to subgrant to organizations that provide direct services to victims of creach state is given great discretion in awarding specific subgrants.	ne U.S. Deplumbia and exual assaul administer	partment of Justice, Office U.S. Territories to support, child abuse, drunk driving VOCA grants. Those state	for Victims o t victim ng, homicide, e agencies in	f and turn,				
Performance Measures		<u>2019</u>	<u>2020</u>	<u>2021</u>				
Crime Victim Assistance - Number of new victims served				104,334				
The primary purpose of VOCA Assistance funds is to provide servi recipient agencies directly assist victims of sexual assault, survivors DUI accidents, domestic violence, physical assaul								
Paul Coverdell Forensic Sciences Improvement Grant Program	16.742	Department of Justice	650002	5	54.1	0.0	0.0	2, 6, 8
To improve the quality and timeliness of forensic science and medica analysis of forensic evidence, including controlled substances, firearm			_	the				

questioned documents, toxicology, and trace evidence for criminal justice purposes.

Performance Measures	<u>2019</u>	<u>2020</u>	<u>2021</u>
Number of forensic personnel attending training	7	21	
Funding was used for forensic science education and training. They were used to assist scientific staff at all four DPS regional laboratories. Funding provided training to newly scientists in order for them to become prof			

Agency: Department of Public Safety

				2019	2020	2021
Grant/Project and Description	CFDA	Grantor	AFIS ID	Received	Est. Rev.	Est. Rev. Footnote(s)
Paul Coverdell Forensic Sciences Improvement Grant Program	16.742	Department of Justice	650003	0.0	128.0	93.7 2, 3, 6

To improve the quality and timeliness of forensic science and medical examiner services and/or to eliminate backlogs in the analysis of forensic evidence, including controlled substances, firearms examination, forensic pathology, latent prints, questioned documents, toxicology, and trace evidence for criminal justice purposes.

Performance Measures	<u>2019</u>	<u>2020</u>	<u>2021</u>
Timeliness of forensic science and medical examiner services			30 days

Funding will provide resources which will reduce the number of days between submission of a sample to a forensic lab and delivery of test results to requesting office.

**Agency:** Department of Public Safety

				2019	2020	2021
Grant/Project and Description	CFDA	Grantor	AFIS ID	Received	Est. Rev.	Est. Rev. Footnote(s)
NICS Act Record Improvement Program	16.813	Department of Justice	650010	0.0	58.6	$0.0^{-2, 3, 6}$

To improve the FBI's National Instant Criminal Background Check System (NICS) by providing assistance to states to improve the completeness, automation and transmittal to state and federal systems the records utilized by the NICS. Such records include criminal history records, records of felony convictions, warrants, records of protective orders, convictions for misdemeanor involving domestic violence and stalking, records of mental health adjudications, and others, which may disqualify an individual from possessing or receiving a firearm under federal law. Helping states to automate these records will also reduce delays for law-abiding gun purchasers.

The NICS Improvement Act amends the Brady Handgun Violence Prevention Act of 1993 ("the Brady Act") (Public Law 103-159), under which the Attorney General established NICS. The Brady Act requires Federal Firearms Licensees (FFLs) to contact the NICS before transferring a firearm to an unlicensed person for information on whether the proposed transferee is prohibited from receiving or possessing a firearm under state or federal law. The NICS Improvement Act was enacted in the wake of the April 2007 shooting tragedy at Virginia Tech. The Virginia Tech shooter was able to purchase firearms from an FFL because information about his prohibiting mental health history was not available to the NICS and the system was therefore unable to deny the transfer of the firearms used in the shootings.

The Act seeks to address the gap in information available to NICS about such prohibiting mental health adjudications and commitments and other prohibiting backgrounds. Filling these information gaps will better enable the system to operate as intended to keep guns out of the hands of persons prohibited by federal or state law from receiving or possessing firearms.

The Act authorized two grant programs to assist states in providing certain information to the NICS, and prescribes grant penalties for non-compliance with the Act's record completeness goals. Pursuant to the Act, there are certain conditions, described below, that a state must satisfy in advance of receiving grants under the Act. The NICS Improvement Act has provisions that require states to meet specified goals for completeness of the records submitted to the Attorney General on individuals prohibited by federal law from possessing firearms. The records covered include automated information needed by the NICS to identify felony convictions, felony indictments, fugitives from justice, drug arrests and convictions, prohibiting mental health adjudications and commitments, domestic violence protection orders, and misdemeanor crimes of domestic violence.

The Act provides for a number of incentives for states to meet the goals it sets for greater record completeness. First, the Act allows states to obtain a waiver, beginning in 2011, of the state matching requirement under the National Criminal

**Agency:** Department of Public Safety

				2019	2020	2021
Grant/Project and Description	CFDA	Grantor	AFIS ID	Received	Est. Rev.	Est. Rev. Footnote(s)
NICS Act Record Improvement Program	16.813	<b>Department of Justice</b>	650010	0.0	58.6	$0.0^{-2, 3, 6}$

History Improvement Program (NCHIP) grant program, if a state provides at least 90 percent of its records identifying persons in specified prohibited categories. Second, the Act authorizes grant programs described herein, which, pursuant to the Act, are being administered consistent with NCHIP, for state executive and judicial agencies to establish and upgrade information automation and identification technologies for timely submission of final criminal record dispositions and other information relevant to NICS checks. Finally, the Act provides for discretionary and mandatory Byrne Justice Assistance Grant (JAG) program grant penalties, beginning 3 years after enactment, for non-compliance with specified record completeness requirements within certain timeframes: after 3 years, 3 percent may be withheld in the case of less than 50 percent completeness; after 5 years, 4 percent may be withheld in the case of less than 70 percent completeness; and after 10 years, 5 percent shall be withheld in the case of less than 90 percent completeness (although the mandatory reduction can be waived if there is substantial evidence of the state making a reasonable effort to comply).

Performance Measures	<u>2019</u>	<u>2020</u>	<u>2021</u>
Criminal history records automation and correction			\$58,600

To automate approximately 5,000 of the Arizona criminal history records currently not available electronically through the Arizona Computerized Criminal History Database (ACCH). The Central State Repository will use these funds to pay overtime to staff me

**Agency:** Department of Public Safety

				2019	2020	2021
Grant/Project and Description	CFDA	Grantor	AFIS ID	Received	Est. Rev.	Est. Rev. Footnote(s)
NICS Act Record Improvement Program	16.813	<b>Department of Justice</b>	650011	107.1	0.0	$0.0^{-2, 6}$

To improve the FBI's National Instant Criminal Background Check System (NICS) by providing assistance to states to improve the completeness, automation and transmittal to state and federal systems the records utilized by the NICS. Such records include criminal history records, records of felony convictions, warrants, records of protective orders, convictions for misdemeanor involving domestic violence and stalking, records of mental health adjudications, and others, which may disqualify an individual from possessing or receiving a firearm under federal law. Helping states to automate these records will also reduce delays for law-abiding gun purchasers.

The NICS Improvement Act amends the Brady Handgun Violence Prevention Act of 1993 ("the Brady Act") (Public Law 103-159), under which the Attorney General established NICS. The Brady Act requires Federal Firearms Licensees (FFLs) to contact the NICS before transferring a firearm to an unlicensed person for information on whether the proposed transferee is prohibited from receiving or possessing a firearm under state or federal law. The NICS Improvement Act was enacted in the wake of the April 2007 shooting tragedy at Virginia Tech. The Virginia Tech shooter was able to purchase firearms from an FFL because information about his prohibiting mental health history was not available to the NICS and the system was therefore unable to deny the transfer of the firearms used in the shootings.

The Act seeks to address the gap in information available to NICS about such prohibiting mental health adjudications and commitments and other prohibiting backgrounds. Filling these information gaps will better enable the system to operate as intended to keep guns out of the hands of persons prohibited by federal or state law from receiving or possessing firearms.

The Act authorized two grant programs to assist states in providing certain information to the NICS, and prescribes grant penalties for non-compliance with the Act's record completeness goals. Pursuant to the Act, there are certain conditions, described below, that a state must satisfy in advance of receiving grants under the Act. The NICS Improvement Act has provisions that require states to meet specified goals for completeness of the records submitted to the Attorney General on individuals prohibited by federal law from possessing firearms. The records covered include automated information needed by the NICS to identify felony convictions, felony indictments, fugitives from justice, drug arrests and convictions, prohibiting mental health adjudications and commitments, domestic violence protection orders, and misdemeanor crimes of domestic violence.

The Act provides for a number of incentives for states to meet the goals it sets for greater record completeness. First, the Act allows states to obtain a waiver, beginning in 2011, of the state matching requirement under the National Criminal

**Agency:** Department of Public Safety

				2019	2020	2021
Grant/Project and Description	CFDA	Grantor	AFIS ID	Received	Est. Rev.	Est. Rev. Footnote(s)
NICS Act Record Improvement Program	16.813	<b>Department of Justice</b>	650011	107.1	0.0	$0.0^{-2, 6}$

History Improvement Program (NCHIP) grant program, if a state provides at least 90 percent of its records identifying persons in specified prohibited categories. Second, the Act authorizes grant programs described herein, which, pursuant to the Act, are being administered consistent with NCHIP, for state executive and judicial agencies to establish and upgrade information automation and identification technologies for timely submission of final criminal record dispositions and other information relevant to NICS checks. Finally, the Act provides for discretionary and mandatory Byrne Justice Assistance Grant (JAG) program grant penalties, beginning 3 years after enactment, for non-compliance with specified record completeness requirements within certain timeframes: after 3 years, 3 percent may be withheld in the case of less than 50 percent completeness; after 5 years, 4 percent may be withheld in the case of less than 70 percent completeness; and after 10 years, 5 percent shall be withheld in the case of less than 90 percent completeness (although the mandatory reduction can be waived if there is substantial evidence of the state making a reasonable effort to comply).

Performance Measures	<u>2019</u>	<u>2020</u>	<u>2021</u>
Digital imaging of National Instant Criminal Background Check System (NICS) fingerprint cards		23,083	20,000
The objective of this grant award is to update NICS criminal history records for accur completeness by digital imaging hard copy criminal history records for more efficient records.	•		

**Agency:** Department of Public Safety

				2019	2020	2021
Grant/Project and Description	CFDA	Grantor	AFIS ID	Received	Est. Rev.	Est. Rev. Footnote(s)
National Criminal History Improvement Program (NCHIP)	16.554	<b>Department of Justice</b>	650020	42.8	0.0	$0.0^{-2, 6}$

To enhance the quality and completeness of the nation's criminal history record systems; to provide financial and technical assistance to states and tribes for the establishment or improvement of computerized criminal history record systems and in their efforts to collect data on stalking and domestic violence; to improve data accessibility and support data transmissions to national systems will permit the immediate identification of persons who are prohibited from purchasing firearms, are subject to domestic violence protective orders, or are ineligible to hold positions of responsibility involving children, the elderly, or the disabled; to develop and improve the processes for identifying, classifying, collecting, and entering data regarding stalking and domestic violence into local, state, and national crime information databases; to ensure that criminal justice systems are designed, implemented, or upgraded to be compliant where applicable, with the FBI operated National Instant Criminal Background Check System and Interstate Automated Fingerprint Identification System, meet other applicable statewide or regional criminal justice information sharing standards and plans; and, build upon ongoing efforts so as to support the wide range of technology based, criminal justice information, identification, and communications needs.

Performance Measures	<u>2019</u>	<u>2020</u>	<u>2021</u>
----------------------	-------------	-------------	-------------

Grant clean-up and closure

FY19/FY20 activity is to clean up and close out grant. No performance measures are applicable.

**Agency:** Department of Public Safety

				2019	2020	2021
Grant/Project and Description	CFDA	Grantor	AFIS ID	Received	Est. Rev.	Est. Rev. Footnote(s)
				_		
National Criminal History Improvement Program (NCHIP)	16.554	<b>Department of Justice</b>	650021	93.3	10.5	$0.0^{-2, 6}$

To enhance the quality and completeness of the nation's criminal history record systems; to provide financial and technical assistance to states and tribes for the establishment or improvement of computerized criminal history record systems and in their efforts to collect data on stalking and domestic violence; to improve data accessibility and support data transmissions to national systems will permit the immediate identification of persons who are prohibited from purchasing firearms, are subject to domestic violence protective orders, or are ineligible to hold positions of responsibility involving children, the elderly, or the disabled; to develop and improve the processes for identifying, classifying, collecting, and entering data regarding stalking and domestic violence into local, state, and national crime information databases; to ensure that criminal justice systems are designed, implemented, or upgraded to be compliant where applicable, with the FBI operated National Instant Criminal Background Check System and Interstate Automated Fingerprint Identification System, meet other applicable statewide or regional criminal justice information sharing standards and plans; and, build upon ongoing efforts so as to support the wide range of technology based, criminal justice information, identification, and communications needs.

Performance Measures	<u>2019</u>	<u>2020</u>	<u>2021</u>		
Grant clean-up and closure	20,373				
FY19/FY20 activity is to clean up and close out grant. No performance measures are applicable.					

**Agency:** Department of Public Safety

				2019	2020	2021
Grant/Project and Description	CFDA	Grantor	AFIS ID	Received	Est. Rev.	Est. Rev. Footnote(s)
National Criminal History Improvement Program (NCHIP)	16.554	<b>Department of Justice</b>	650022	26.9	0.0	$0.0^{-2, 6}$

To enhance the quality and completeness of the nation's criminal history record systems; to provide financial and technical assistance to states and tribes for the establishment or improvement of computerized criminal history record systems and in their efforts to collect data on stalking and domestic violence; to improve data accessibility and support data transmissions to national systems will permit the immediate identification of persons who are prohibited from purchasing firearms, are subject to domestic violence protective orders, or are ineligible to hold positions of responsibility involving children, the elderly, or the disabled; to develop and improve the processes for identifying, classifying, collecting, and entering data regarding stalking and domestic violence into local, state, and national crime information databases; to ensure that criminal justice systems are designed, implemented, or upgraded to be compliant where applicable, with the FBI operated National Instant Criminal Background Check System and Interstate Automated Fingerprint Identification System, meet other applicable statewide or regional criminal justice information sharing standards and plans; and, build upon ongoing efforts so as to support the wide range of technology based, criminal justice information, identification, and communications needs.

Performance Measures	<u>2019</u>	<u>2020</u>	<u>2021</u>			
Grant clean-up and closure	15					
FY20 activity is to clean up and close out grant. No performance measures are applicable.						

**Agency:** Department of Public Safety

				2019	2020	2021
Grant/Project and Description	CFDA	Grantor	AFIS ID	Received	Est. Rev.	Est. Rev. Footnote(s)
National Criminal History Improvement Program (NCHIP)	16.554	<b>Department of Justice</b>	650023	8.6	92.4	$0.0^{-2, 6}$

To enhance the quality and completeness of the nation's criminal history record systems; to provide financial and technical assistance to states and tribes for the establishment or improvement of computerized criminal history record systems and in their efforts to collect data on stalking and domestic violence; to improve data accessibility and support data transmissions to national systems will permit the immediate identification of persons who are prohibited from purchasing firearms, are subject to domestic violence protective orders, or are ineligible to hold positions of responsibility involving children, the elderly, or the disabled; to develop and improve the processes for identifying, classifying, collecting, and entering data regarding stalking and domestic violence into local, state, and national crime information databases; to ensure that criminal justice systems are designed, implemented, or upgraded to be compliant where applicable, with the FBI operated National Instant Criminal Background Check System and Interstate Automated Fingerprint Identification System, meet other applicable statewide or regional criminal justice information sharing standards and plans; and, build upon ongoing efforts so as to support the wide range of technology based, criminal justice information, identification, and communications needs.

Performance Measures	<u>2019</u>	<u>2020</u>	<u>2021</u>
Records automation			\$101,000
Funds will pay for automation of records and reduction of backlog.			

**Agency:** Department of Public Safety

				2019	2020	2021
Grant/Project and Description	CFDA	Grantor	AFIS ID	Received	Est. Rev.	Est. Rev. Footnote(s)
NICS Act Record Improvement Program	16.813	<b>Department of Justice</b>	650024	0.0	32.4	$0.0^{-2, 3, 6}$

To improve the FBI's National Instant Criminal Background Check System (NICS) by providing assistance to states to improve the completeness, automation and transmittal to state and federal systems the records utilized by the NICS. Such records include criminal history records, records of felony convictions, warrants, records of protective orders, convictions for misdemeanor involving domestic violence and stalking, records of mental health adjudications, and others, which may disqualify an individual from possessing or receiving a firearm under federal law. Helping states to automate these records will also reduce delays for law-abiding gun purchasers.

The NICS Improvement Act amends the Brady Handgun Violence Prevention Act of 1993 ("the Brady Act") (Public Law 103-159), under which the Attorney General established NICS. The Brady Act requires Federal Firearms Licensees (FFLs) to contact the NICS before transferring a firearm to an unlicensed person for information on whether the proposed transferee is prohibited from receiving or possessing a firearm under state or federal law. The NICS Improvement Act was enacted in the wake of the April 2007 shooting tragedy at Virginia Tech. The Virginia Tech shooter was able to purchase firearms from an FFL because information about his prohibiting mental health history was not available to the NICS and the system was therefore unable to deny the transfer of the firearms used in the shootings.

The Act seeks to address the gap in information available to NICS about such prohibiting mental health adjudications and commitments and other prohibiting backgrounds. Filling these information gaps will better enable the system to operate as intended to keep guns out of the hands of persons prohibited by federal or state law from receiving or possessing firearms.

The Act authorized two grant programs to assist states in providing certain information to the NICS, and prescribes grant penalties for non-compliance with the Act's record completeness goals. Pursuant to the Act, there are certain conditions, described below, that a state must satisfy in advance of receiving grants under the Act. The NICS Improvement Act has provisions that require states to meet specified goals for completeness of the records submitted to the Attorney General on individuals prohibited by federal law from possessing firearms. The records covered include automated information needed by the NICS to identify felony convictions, felony indictments, fugitives from justice, drug arrests and convictions, prohibiting mental health adjudications and commitments, domestic violence protection orders, and misdemeanor crimes of domestic violence.

The Act provides for a number of incentives for states to meet the goals it sets for greater record completeness. First, the Act allows states to obtain a waiver, beginning in 2011, of the state matching requirement under the National Criminal

**Agency:** Department of Public Safety

				2019	2020	2021
Grant/Project and Description	CFDA	Grantor	AFIS ID	Received	Est. Rev.	Est. Rev. Footnote(s)
				_		
NICS Act Record Improvement Program	16.813	Department of Justice	650024	0.0	32.4	$0.0^{-2, 3, 6}$

History Improvement Program (NCHIP) grant program, if a state provides at least 90 percent of its records identifying persons in specified prohibited categories. Second, the Act authorizes grant programs described herein, which, pursuant to the Act, are being administered consistent with NCHIP, for state executive and judicial agencies to establish and upgrade information automation and identification technologies for timely submission of final criminal record dispositions and other information relevant to NICS checks. Finally, the Act provides for discretionary and mandatory Byrne Justice Assistance Grant (JAG) program grant penalties, beginning 3 years after enactment, for non-compliance with specified record completeness requirements within certain timeframes: after 3 years, 3 percent may be withheld in the case of less than 50 percent completeness; after 5 years, 4 percent may be withheld in the case of less than 70 percent completeness; and after 10 years, 5 percent shall be withheld in the case of less than 90 percent completeness (although the mandatory reduction can be waived if there is substantial evidence of the state making a reasonable effort to comply).

Performance Measures	<u>2019</u>	2020	<u>2021</u>
Criminal History Records Unit (CHRU) computer upgrade			\$32,379
Funding will replace outdated computers to handle CHRU automation and records syste	em.		

**Agency:** Department of Public Safety

				2019	2020	2021
Grant/Project and Description	CFDA	Grantor	AFIS ID	Received	Est. Rev.	Est. Rev. Footnote(s)
National Sexual Assault Kit Initiative	16.833	<b>Department of Justice</b>	650030	19.7	0.0	$0.0^{-2,6}$

The Sexual Assault Kit Initiative, administered by BJA, provides funding through a competitive grant program to support multi-disciplinary community response teams engaged in the comprehensive reform of jurisdictions' approaches to sexual assault cases resulting from evidence found in previously un-submitted sexual assault kits (SAKs).

Un-submitted kits (those in in police custody that have never been submitted to a crime laboratory for testing) and untested kits (those that have been submitted to crime labs but are delayed for testing (e.g. as a result of a backlog of work in the laboratory) are separate and distinct issues. The focus of this effort is on those un-submitted kits that have never been submitted to a crime laboratory.

The goal of the SAKI is the creation of a coordinated community response that ensures just resolution to these cases whenever possible through a victim-centered approach, as well as to build jurisdictions' capacity to prevent the development of conditions that lead to high numbers of un-submitted SAKs in the future.

	-	<u>2021</u>
Number of outsourced sex assault kits 26	58 143	
Number of backlogged sexual assault cases submitted to outsourced labs to conduct analysis.FY2 activity is to clean up and close out grant. No performance measures are applicable.	20	

**Agency:** Department of Public Safety

				2019	2020	2021
Grant/Project and Description	<b>CFDA</b>	Grantor	AFIS ID	Received	Est. Rev.	Est. Rev. Footnote(s)
Support for Adam Walsh Act Implementation Grant Program	16.750	<b>Department of Justice</b>	650040	9.1	0.0	$0.0^{-2, 6, 8}$

To assist State, local, and tribal jurisdictions with developing and/or enhancing programs designed to implement requirements of the Sex Offender Registration and Notification Act (SORNA), Title I of the Adam Walsh Child Protection and Safety Act of 2006; to support other grant programs authorized by the AWA, and to provide for the maintenance and operation of the Dru Sjodin National Sex Offender Public Website (NSOPW). In summary, SORNA requires: (1) all States, the District of Columbia, the principal U.S. territories, and federally recognized American Indian tribes that are eligible under SORNA section 127 to carry out the functions of SORNA and have elected to do so to maintain a sex offender registry; and (2) sex offenders to register and maintain a current registration in each jurisdiction where the offender resides, is an employee, and is a student. SORNA also sets forth requirements for sex offender registries to include: specified required information, duration of registration, and in-person verification of sex offender identity as well as participation in the NSOPW. NSOPW links to state, territory and tribal public sex offender registries thus allowing nation-wide searches for registered sex offenders.

Performance Measures	<u>2019</u>	<u>2020</u>	<u>2021</u>
Offender Watch Phase II	\$65,900	\$9,100	

Federal funds were used to build a data bridge from existing Sex Offender Watch database for DPS' database. The database will allow sex offender data to be sent directly to the National Crime Information Center (NCIC). In addition, DPS will train all  $15\ c$ 

**Agency:** Department of Public Safety

Grant/Project and Description	CFDA	Grantor	AFIS ID	2019 Received	2020 Est. Rev.	2021 Est. Rev.	Footnote(s)
Support for Adam Walsh Act Implementation Grant Program	16.750	Department of Justice	650041	0.0	32.0	0.0	2, 3, 6
To assist State, local, and tribal jurisdictions with developing and/or requirements of the Sex Offender Registration and Notification Act (and Safety Act of 2006; to support other grant programs authorized be operation of the Dru Sjodin National Sex Offender Public Website (Ithe District of Columbia, the principal U.S. territories, and federally under SORNA section 127 to carry out the functions of SORNA and registry; and (2) sex offenders to register and maintain a current regist is an employee, and is a student. SORNA also sets forth requirements required information, duration of registration, and in-person verificat the NSOPW. NSOPW links to state, territory and tribal public sex of registered sex offenders.	SORNA), Toy the AWANSOPW). In recognized have elected stration in east for sex officion of sex of	Title I of the Adam Walsh A, and to provide for the men summary, SORNA required American Indian tribes that do do so to maintain a search jurisdiction where the cender registries to include offender identity as well as	Child Protection laintenance and lires: (1) all States, lat are eligible ex offender offender resides, ex specified g participation in				
Performance Measures		2019	2020 20	21			
Offender Watch Database		\$34,900	\$32,	000			
Federal funds will allow the State of Arizona and Arizona Native A directly to the National Crime Information Center (NCIC) utilizing							
Edward Byrne Memorial Justice Assistance Grant Program	16.738	Department of Justice	650042	41.9	96.4	0.0	2, 6
JAG funds support all components of the criminal justice system from prevention and domestic violence programs, courts, corrections, treat							

Performance Measures	<u>2019</u>	<u>2020</u>	<u>2021</u>
Sex offender database update		\$41,900	\$96,400
Funds will provide personnel services and Employee Related Expenses (ERE) to int in order for the Sex Offender Database to be updated.	ermittent employ	ees	

Agency: Department of Public Safety

				2019	2020	2021
Grant/Project and Description	<b>CFDA</b>	Grantor	AFIS ID	Received	Est. Rev.	Est. Rev. Footnote(s)
Special Data Collections and Statistical Studies	16.734	<b>Department of Justice</b>	650050	241.1	234.7	$0.0^{-2, 6}$

To produce official national statistics on crime and the administration of justice to be used to guide Federal, State, and local policy-making and improve the quality of and access to information used for decision making.

Performance Measures	<u>2019</u>	<u>2020</u>	<u>2021</u>
Uniform Crime Reporting Program (UCR) upgrade		\$241,100	\$234,700

Funds will overhaul the uniform crime reporting program (UCR). The objective is to procure a UCR repository software system capable of exporting statistics to the Federal Bureau of Investigations (FBI) and reform the Arizona UCR Program.

**Agency:** Department of Public Safety

				2019	2020	2021
Grant/Project and Description	CFDA	Grantor	AFIS ID	Received	Est. Rev.	Est. Rev. Footnote(s)
Homeland Security Grant Program	97.067	Department of Homeland Security	650060	0.0	37.4	0.0 2, 3, 6

FY 2012 HSGP and THSGP provide grant funding to assist state and local governments in obtaining the resources required to support the National Preparedness Goal's (NPG's) associated mission areas and core capabilities. FY 2012 THSGP provides funding directly to eligible tribes to help strengthen the nation against risks associated with potential terrorist attacks. The FY 2012 HSGP is comprised of three interconnected grant programs:

- State Homeland Security Program (SHSP): SHSP supports the implementation of State Homeland Security Strategies to address the identified planning, organization, equipment, training, and exercise needs to prevent, protect against, mitigate, respond to, and recover from acts of terrorism and other catastrophic events.
- Urban Areas Security Initiative (UASI): The UASI program addresses the unique planning, organization, equipment, training, and exercise needs of high-threat, high-density Urban Areas, and assists them in building an enhanced and sustainable capacity to prevent, protect against, mitigate, respond to, and recover from acts of terrorism.
- Operation Stonegarden (OPSG): OPSG supports enhanced cooperation and coordination among local, tribal, territorial, State, and Federal law enforcement agencies in a joint mission to secure the United States' borders along routes of ingress from international borders to include travel corridors in States bordering Mexico and Canada, as well as States and territories with international water borders.

All three programs are founded on risk-driven, capabilities-based strategic plans. These strategic plans outline capability requirements and inform how available funding may be applied to manage risk. For these plans to be effective, government officials and elected leaders, working with the whole community, must consider how to sustain current capability levels and address potential shortfalls to prevent, protect, mitigate, respond to, and recover from disasters.

The FY 2013 HSGP plays an important role in the implementation of the National Preparedness System (NPS) by supporting the building, sustainment, and delivery of core capabilities essential to achieving the National Preparedness Goal (NPG) of a secure and resilient Nation. Delivering core capabilities requires the combined effort of the whole community, rather than the exclusive effort of any single organization or level of government. The FY 2013 HSGP's allowable costs support efforts to build and sustain core capabilities across the Prevention, Protection, Mitigation, Response, and Recovery mission areas by setting the following priorities and objectives:

Priority One: Implementation of the NPS and a Whole Community Approach to Homeland Security and Emergency Management

**Agency:** Department of Public Safety

				2019	2020	2021
Grant/Project and Description	CFDA	Grantor	AFIS ID	Received	Est. Rev.	Est. Rev. Footnote(s)
Homeland Security Grant Program	97.067	Department of Homeland Security	650060	0.0	37.4	0.0 2, 3, 6

- •Objective One: Completion of the THIRA process in alignment with National Preparedness System guidance to identify the resources required to deliver core capabilities.
- •Objective Two: Conduct risk driven, capabilities-based planning through whole community councils and working groups.
- •Objective Three: Organization Typing of equipment, and credentialing and training of personnel.
- •Objective Four: Sustaining Capabilities.

Priority Two: Building and Sustaining Law Enforcement Terrorism Prevention Capabilities

•Objective One: Nationwide Suspicious Activity Reporting Initiative (NSI)

Priority Three: Maturation and Enhancement of State and Major Urban Area Fusion Centers

Objective One: Baseline Capabilities.Objective Two: Analytic Capabilities.

The Department of Homeland Security Appropriations Act, 2013 (Public Law 113-6) authorized additional funding allocated at the discretion of the Secretary of the Department Homeland Security, to support appropriated programs in FY 2013. DHS has augmented the SHSP and UASI grant programs in FY 2013 by allocating an additional \$163.4 million to support the following priority areas:

Priority Four: Innovation and Sustained Support for the National Campaign for Preparedness

•Objective One: Foster individual and community preparedness and resilience by identifying needs; mobilizing partners; and creating innovative and effective solutions that can be grown, sustained, and replicated.

Priority Five: Improve Immediate Emergency Victim Care at Mass Casualty Events

- •Objective One: Improve emergency care to victims of mass casualty events, including mass shootings.
- •Objective Two: Improve community first aid training.

Minimum funding amounts are not prescribed by the Department for these priorities; however grantees are expected to support state, local, and regional efforts in achieving the desired outcomes of one or more of these priorities.

**Agency:** Department of Public Safety

Grant/Project and Description	CFDA	Grantor	AFIS ID	201 Recei		2020 Est. Rev.	2021 Est. Rev.	Footnote(s)
Homeland Security Grant Program	97.067	Department of Homeland Security	650060		0.0	37.4	0.0	2, 3, 6
Performance Measures		<u>2019</u>	<u>2020</u>	<u>2021</u>				
Multi-Band Mobile Radios upgrade				4				
Funding will purchase four (4) updated portable radios. This will ecommunication with other state, county, tribal and local law enforcements.								

**Agency:** Department of Public Safety

				2019	2020	2021
Grant/Project and Description	CFDA	Grantor	AFIS ID	Received	Est. Rev.	Est. Rev. Footnote(s)
Homeland Security Grant Program	97.067	Department of Homeland Security	650061	0.0	11.6	0.0 2, 3, 6

FY 2012 HSGP and THSGP provide grant funding to assist state and local governments in obtaining the resources required to support the National Preparedness Goal's (NPG's) associated mission areas and core capabilities. FY 2012 THSGP provides funding directly to eligible tribes to help strengthen the nation against risks associated with potential terrorist attacks. The FY 2012 HSGP is comprised of three interconnected grant programs:

- State Homeland Security Program (SHSP): SHSP supports the implementation of State Homeland Security Strategies to address the identified planning, organization, equipment, training, and exercise needs to prevent, protect against, mitigate, respond to, and recover from acts of terrorism and other catastrophic events.
- Urban Areas Security Initiative (UASI): The UASI program addresses the unique planning, organization, equipment, training, and exercise needs of high-threat, high-density Urban Areas, and assists them in building an enhanced and sustainable capacity to prevent, protect against, mitigate, respond to, and recover from acts of terrorism.
- Operation Stonegarden (OPSG): OPSG supports enhanced cooperation and coordination among local, tribal, territorial, State, and Federal law enforcement agencies in a joint mission to secure the United States' borders along routes of ingress from international borders to include travel corridors in States bordering Mexico and Canada, as well as States and territories with international water borders.

All three programs are founded on risk-driven, capabilities-based strategic plans. These strategic plans outline capability requirements and inform how available funding may be applied to manage risk. For these plans to be effective, government officials and elected leaders, working with the whole community, must consider how to sustain current capability levels and address potential shortfalls to prevent, protect, mitigate, respond to, and recover from disasters.

The FY 2013 HSGP plays an important role in the implementation of the National Preparedness System (NPS) by supporting the building, sustainment, and delivery of core capabilities essential to achieving the National Preparedness Goal (NPG) of a secure and resilient Nation. Delivering core capabilities requires the combined effort of the whole community, rather than the exclusive effort of any single organization or level of government. The FY 2013 HSGP's allowable costs support efforts to build and sustain core capabilities across the Prevention, Protection, Mitigation, Response, and Recovery mission areas by setting the following priorities and objectives:

Priority One: Implementation of the NPS and a Whole Community Approach to Homeland Security and Emergency Management

**Agency:** Department of Public Safety

				2019	2020	2021
Grant/Project and Description	CFDA	Grantor	AFIS ID	Received	Est. Rev.	Est. Rev. Footnote(s)
Homeland Security Grant Program	97.067	Department of Homeland Security	650061	0.0	11.6	0.0 2, 3, 6

- •Objective One: Completion of the THIRA process in alignment with National Preparedness System guidance to identify the resources required to deliver core capabilities.
- •Objective Two: Conduct risk driven, capabilities-based planning through whole community councils and working groups.
- •Objective Three: Organization Typing of equipment, and credentialing and training of personnel.
- •Objective Four: Sustaining Capabilities.

Priority Two: Building and Sustaining Law Enforcement Terrorism Prevention Capabilities

•Objective One: Nationwide Suspicious Activity Reporting Initiative (NSI)

Priority Three: Maturation and Enhancement of State and Major Urban Area Fusion Centers

Objective One: Baseline Capabilities.Objective Two: Analytic Capabilities.

The Department of Homeland Security Appropriations Act, 2013 (Public Law 113-6) authorized additional funding allocated at the discretion of the Secretary of the Department Homeland Security, to support appropriated programs in FY 2013. DHS has augmented the SHSP and UASI grant programs in FY 2013 by allocating an additional \$163.4 million to support the following priority areas:

Priority Four: Innovation and Sustained Support for the National Campaign for Preparedness

•Objective One: Foster individual and community preparedness and resilience by identifying needs; mobilizing partners; and creating innovative and effective solutions that can be grown, sustained, and replicated.

Priority Five: Improve Immediate Emergency Victim Care at Mass Casualty Events

- •Objective One: Improve emergency care to victims of mass casualty events, including mass shootings.
- •Objective Two: Improve community first aid training.

Minimum funding amounts are not prescribed by the Department for these priorities; however grantees are expected to support state, local, and regional efforts in achieving the desired outcomes of one or more of these priorities.

**Agency:** Department of Public Safety

				201	19	2020	2021	
Grant/Project and Description	CFDA	Grantor	AFIS ID	Rece	ived	Est. Rev.	Est. Rev.	Footnote(s)
Homeland Security Grant Program	97.067	Department of Homeland Security	650061		0.0	11.6	0.0	2, 3, 6
Performance Measures		<u>2019</u>	<u>2020</u>	2021				
Multi-Band Mobile Radios upgrade				2				
Funding will purchase two (2) updated portable radios. This will encommunication with other state, county, tribal and local law enforcements of the communication with other state, county, tribal and local law enforcements.		-						

**Agency:** Department of Public Safety

				2019	2020	2021
Grant/Project and Description	CFDA	Grantor	AFIS ID	Received	Est. Rev.	Est. Rev. Footnote(s)
Homeland Security Grant Program	97.067	Department of Homeland Security	650062	0.0	9.9	0.0 2, 3, 6

FY 2012 HSGP and THSGP provide grant funding to assist state and local governments in obtaining the resources required to support the National Preparedness Goal's (NPG's) associated mission areas and core capabilities. FY 2012 THSGP provides funding directly to eligible tribes to help strengthen the nation against risks associated with potential terrorist attacks. The FY 2012 HSGP is comprised of three interconnected grant programs:

- State Homeland Security Program (SHSP): SHSP supports the implementation of State Homeland Security Strategies to address the identified planning, organization, equipment, training, and exercise needs to prevent, protect against, mitigate, respond to, and recover from acts of terrorism and other catastrophic events.
- Urban Areas Security Initiative (UASI): The UASI program addresses the unique planning, organization, equipment, training, and exercise needs of high-threat, high-density Urban Areas, and assists them in building an enhanced and sustainable capacity to prevent, protect against, mitigate, respond to, and recover from acts of terrorism.
- Operation Stonegarden (OPSG): OPSG supports enhanced cooperation and coordination among local, tribal, territorial, State, and Federal law enforcement agencies in a joint mission to secure the United States' borders along routes of ingress from international borders to include travel corridors in States bordering Mexico and Canada, as well as States and territories with international water borders.

All three programs are founded on risk-driven, capabilities-based strategic plans. These strategic plans outline capability requirements and inform how available funding may be applied to manage risk. For these plans to be effective, government officials and elected leaders, working with the whole community, must consider how to sustain current capability levels and address potential shortfalls to prevent, protect, mitigate, respond to, and recover from disasters.

The FY 2013 HSGP plays an important role in the implementation of the National Preparedness System (NPS) by supporting the building, sustainment, and delivery of core capabilities essential to achieving the National Preparedness Goal (NPG) of a secure and resilient Nation. Delivering core capabilities requires the combined effort of the whole community, rather than the exclusive effort of any single organization or level of government. The FY 2013 HSGP's allowable costs support efforts to build and sustain core capabilities across the Prevention, Protection, Mitigation, Response, and Recovery mission areas by setting the following priorities and objectives:

Priority One: Implementation of the NPS and a Whole Community Approach to Homeland Security and Emergency Management

**Agency:** Department of Public Safety

				2019	2020	2021
Grant/Project and Description	CFDA	Grantor	AFIS ID	Received	Est. Rev.	Est. Rev. Footnote(s)
Homeland Security Grant Program	97.067	Department of Homeland Security	650062	0.0	9.9	0.0 2, 3, 6

- •Objective One: Completion of the THIRA process in alignment with National Preparedness System guidance to identify the resources required to deliver core capabilities.
- •Objective Two: Conduct risk driven, capabilities-based planning through whole community councils and working groups.
- •Objective Three: Organization Typing of equipment, and credentialing and training of personnel.
- •Objective Four: Sustaining Capabilities.

Priority Two: Building and Sustaining Law Enforcement Terrorism Prevention Capabilities

•Objective One: Nationwide Suspicious Activity Reporting Initiative (NSI)

Priority Three: Maturation and Enhancement of State and Major Urban Area Fusion Centers

Objective One: Baseline Capabilities.Objective Two: Analytic Capabilities.

The Department of Homeland Security Appropriations Act, 2013 (Public Law 113-6) authorized additional funding allocated at the discretion of the Secretary of the Department Homeland Security, to support appropriated programs in FY 2013. DHS has augmented the SHSP and UASI grant programs in FY 2013 by allocating an additional \$163.4 million to support the following priority areas:

Priority Four: Innovation and Sustained Support for the National Campaign for Preparedness

•Objective One: Foster individual and community preparedness and resilience by identifying needs; mobilizing partners; and creating innovative and effective solutions that can be grown, sustained, and replicated.

Priority Five: Improve Immediate Emergency Victim Care at Mass Casualty Events

- •Objective One: Improve emergency care to victims of mass casualty events, including mass shootings.
- •Objective Two: Improve community first aid training.

Minimum funding amounts are not prescribed by the Department for these priorities; however grantees are expected to support state, local, and regional efforts in achieving the desired outcomes of one or more of these priorities.

**Agency:** Department of Public Safety

Grant/Project and Description	CFDA	Grantor	AFIS ID	2019 Receiv		2020 Est. Rev.	2021 Est. Rev.	Footnote(s)
Homeland Security Grant Program	97.067	Department of Homeland Security	650062		0.0	9.9	0.0	2, 3, 6
Performance Measures		<u>2019</u>	<u>2020</u>	<u>2021</u>				
Multi-Band Mobile Radios upgrade				1				
Funding will purchase one (1) updated portable radio. This will encommunication with other state, county, tribal and local law enforcements								

**Agency:** Department of Public Safety

				2019	2020	2021
Grant/Project and Description	CFDA	Grantor	AFIS ID	Received	Est. Rev.	Est. Rev. Footnote(s)
Homeland Security Grant Program	97.067	Department of Homeland Security	650063	0.0	15.0	0.0 2, 3, 6

FY 2012 HSGP and THSGP provide grant funding to assist state and local governments in obtaining the resources required to support the National Preparedness Goal's (NPG's) associated mission areas and core capabilities. FY 2012 THSGP provides funding directly to eligible tribes to help strengthen the nation against risks associated with potential terrorist attacks. The FY 2012 HSGP is comprised of three interconnected grant programs:

- State Homeland Security Program (SHSP): SHSP supports the implementation of State Homeland Security Strategies to address the identified planning, organization, equipment, training, and exercise needs to prevent, protect against, mitigate, respond to, and recover from acts of terrorism and other catastrophic events.
- Urban Areas Security Initiative (UASI): The UASI program addresses the unique planning, organization, equipment, training, and exercise needs of high-threat, high-density Urban Areas, and assists them in building an enhanced and sustainable capacity to prevent, protect against, mitigate, respond to, and recover from acts of terrorism.
- Operation Stonegarden (OPSG): OPSG supports enhanced cooperation and coordination among local, tribal, territorial, State, and Federal law enforcement agencies in a joint mission to secure the United States' borders along routes of ingress from international borders to include travel corridors in States bordering Mexico and Canada, as well as States and territories with international water borders.

All three programs are founded on risk-driven, capabilities-based strategic plans. These strategic plans outline capability requirements and inform how available funding may be applied to manage risk. For these plans to be effective, government officials and elected leaders, working with the whole community, must consider how to sustain current capability levels and address potential shortfalls to prevent, protect, mitigate, respond to, and recover from disasters.

The FY 2013 HSGP plays an important role in the implementation of the National Preparedness System (NPS) by supporting the building, sustainment, and delivery of core capabilities essential to achieving the National Preparedness Goal (NPG) of a secure and resilient Nation. Delivering core capabilities requires the combined effort of the whole community, rather than the exclusive effort of any single organization or level of government. The FY 2013 HSGP's allowable costs support efforts to build and sustain core capabilities across the Prevention, Protection, Mitigation, Response, and Recovery mission areas by setting the following priorities and objectives:

Priority One: Implementation of the NPS and a Whole Community Approach to Homeland Security and Emergency Management

**Agency:** Department of Public Safety

				2019	2020	2021
Grant/Project and Description	CFDA	Grantor	AFIS ID	Received	Est. Rev.	Est. Rev. Footnote(s)
Homeland Security Grant Program	97.067	Department of Homeland Security	650063	0.0	15.0	0.0 2, 3, 6

- •Objective One: Completion of the THIRA process in alignment with National Preparedness System guidance to identify the resources required to deliver core capabilities.
- •Objective Two: Conduct risk driven, capabilities-based planning through whole community councils and working groups.
- •Objective Three: Organization Typing of equipment, and credentialing and training of personnel.
- •Objective Four: Sustaining Capabilities.

Priority Two: Building and Sustaining Law Enforcement Terrorism Prevention Capabilities

•Objective One: Nationwide Suspicious Activity Reporting Initiative (NSI)

Priority Three: Maturation and Enhancement of State and Major Urban Area Fusion Centers

Objective One: Baseline Capabilities.Objective Two: Analytic Capabilities.

The Department of Homeland Security Appropriations Act, 2013 (Public Law 113-6) authorized additional funding allocated at the discretion of the Secretary of the Department Homeland Security, to support appropriated programs in FY 2013. DHS has augmented the SHSP and UASI grant programs in FY 2013 by allocating an additional \$163.4 million to support the following priority areas:

Priority Four: Innovation and Sustained Support for the National Campaign for Preparedness

•Objective One: Foster individual and community preparedness and resilience by identifying needs; mobilizing partners; and creating innovative and effective solutions that can be grown, sustained, and replicated.

Priority Five: Improve Immediate Emergency Victim Care at Mass Casualty Events

- •Objective One: Improve emergency care to victims of mass casualty events, including mass shootings.
- •Objective Two: Improve community first aid training.

Minimum funding amounts are not prescribed by the Department for these priorities; however grantees are expected to support state, local, and regional efforts in achieving the desired outcomes of one or more of these priorities.

Agency: Department of Public Safety

Grant/Project and Description	CFDA	Grantor	AFIS ID	2019 Received	2020 Est. Rev.	2021 Est. Rev.	Footnote(s)
Homeland Security Grant Program	97.067	Department of Homeland Security	650063	0.0	15.0	0.0	2, 3, 6
Performance Measures		<u>2019</u>	<u>2020</u>	<u>2021</u>			
Multi-Band Mobile Radios upgrade				2			
Funding will purchase two (2) updated portable radios. This will communication with other state, county, tribal and local law enforcements.		-					
Violence Against Women Formula Grants	16.588	Department of Justice	650100	234.1	0.0	0.0	2, 6, 8

To assist States, Indian tribal governments, tribal courts, State and local courts, and units of local government to develop and strengthen effective law enforcement and prosecution strategies to combat violent crimes against women, and develop and strengthen victim services in cases involving crimes against women. The Program encourages the development and implementation of effective, victim-centered law enforcement, prosecution, and court strategies to address violent crimes against women and the development and enhancement of victim services in cases involving violent crimes against women.

Performance Measures	<u>2019</u>	2020	<u>2021</u>
Purchase Statewide tracking system for sexual assault kits		1	
Funds were utilized to purchase and provide support for TrackIt software. Purchase o prevent future backlog and ensure that the sexual assault kits are being tracked.	f TrackIt will		

Agency: Department of Public Safety

				2019	2020	2021	
Grant/Project and Description	CFDA	Grantor	AFIS ID	Received	Est. Rev.	Est. Rev.	Footnote(s)
Violence Against Women Formula Grants	16.588	Department of Justice	650110	0.0	131.2	0.0	2, 3, 6
To assist States, Indian tribal governments, tribal courts, State and leand strengthen effective law enforcement and prosecution strategies and strengthen victim services in cases involving crimes against wor implementation of effective, victim-centered law enforcement, prose against women and the development and enhancement of victim services.	to combat we men. The Precution, and	violent crimes against wom rogram encourages the dev court strategies to address	en, and develop elopment and violent crimes				
Performance Measures		<u>2019</u>	2020	<u>2021</u>			
Purchase Statewide tracking system for sexual assault kits				1			
Funds will purchase and provide support for TrackIt software. Pur backlog and ensure that the sexual assault kits are being tracked.	chase of Tra	ackIt will prevent future					
Edward Byrne Memorial Justice Assistance Grant Program  JAG funds support all components of the criminal justice system from	16.738 om multijuris	Department of Justice		264.1 me	0.0	0.0	2, 6

JAG funds support all components of the criminal justice system from multijurisdictional drug and gang task forces to crime prevention and domestic violence programs, courts, corrections, treatment, and justice information sharing initiatives. JAG funded projects may address crime through the provision of services directly to individuals and/or communities and by improving the effectiveness and efficiency of criminal justice systems, processes, and procedures.

Performance Measures	<u>2019</u>	2020	<u>2021</u>				
Forensic analysis processing		7,453					
Funds enhanced analysis processing to aid in the apprehension and prosecution of drug offenders.							
FY20 activity is to clean up and close out grant. No performance measures are application	ble.						

Agency: Department of Public Safety

				2019	2020	2021
Grant/Project and Description	CFDA	Grantor	AFIS ID	Received	Est. Rev.	Est. Rev. Footnote(s)
High Intensity Drug Trafficking Areas Program	95.001	Executive Office of the President	674510	24.1	0.0	0.0 2, 6, 8

To reduce drug trafficking and drug production in the United States by-- (A) facilitating cooperation among Federal, State, local, and tribal law enforcement agencies to share information and implement coordinated enforcement activities; (B) enhancing law enforcement intelligence sharing among Federal, State, local, and tribal law enforcement agencies; (C) providing reliable law enforcement intelligence to law enforcement agencies needed to design effective enforcement strategies and operations; and (D) supporting coordinated law enforcement strategies which maximize use of available resources to reduce the supply of illegal drugs in designated areas and in the United States as a whole.

Performance Measures	<u>2019</u>	<u>2020</u>	<u>2021</u>
----------------------	-------------	-------------	-------------

Grant clean-up and closure

FY19 activity is to clean up and close out grant. No performance measures are applicable.

**Agency:** Department of Public Safety

				2019	2020	2021
Grant/Project and Description	CFDA	Grantor	AFIS ID	Received	Est. Rev.	Est. Rev. Footnote(s)
Homeland Security Grant Program	97.067	Department of Homeland Security	688200	0.0	0.0	0.0 2,6

FY 2012 HSGP and THSGP provide grant funding to assist state and local governments in obtaining the resources required to support the National Preparedness Goal's (NPG's) associated mission areas and core capabilities. FY 2012 THSGP provides funding directly to eligible tribes to help strengthen the nation against risks associated with potential terrorist attacks. The FY 2012 HSGP is comprised of three interconnected grant programs:

- State Homeland Security Program (SHSP): SHSP supports the implementation of State Homeland Security Strategies to address the identified planning, organization, equipment, training, and exercise needs to prevent, protect against, mitigate, respond to, and recover from acts of terrorism and other catastrophic events.
- Urban Areas Security Initiative (UASI): The UASI program addresses the unique planning, organization, equipment, training, and exercise needs of high-threat, high-density Urban Areas, and assists them in building an enhanced and sustainable capacity to prevent, protect against, mitigate, respond to, and recover from acts of terrorism.
- Operation Stonegarden (OPSG): OPSG supports enhanced cooperation and coordination among local, tribal, territorial, State, and Federal law enforcement agencies in a joint mission to secure the United States' borders along routes of ingress from international borders to include travel corridors in States bordering Mexico and Canada, as well as States and territories with international water borders.

All three programs are founded on risk-driven, capabilities-based strategic plans. These strategic plans outline capability requirements and inform how available funding may be applied to manage risk. For these plans to be effective, government officials and elected leaders, working with the whole community, must consider how to sustain current capability levels and address potential shortfalls to prevent, protect, mitigate, respond to, and recover from disasters.

The FY 2013 HSGP plays an important role in the implementation of the National Preparedness System (NPS) by supporting the building, sustainment, and delivery of core capabilities essential to achieving the National Preparedness Goal (NPG) of a secure and resilient Nation. Delivering core capabilities requires the combined effort of the whole community, rather than the exclusive effort of any single organization or level of government. The FY 2013 HSGP's allowable costs support efforts to build and sustain core capabilities across the Prevention, Protection, Mitigation, Response, and Recovery mission areas by setting the following priorities and objectives:

Priority One: Implementation of the NPS and a Whole Community Approach to Homeland Security and Emergency Management

**Agency:** Department of Public Safety

				2019	2020	2021
Grant/Project and Description	CFDA	Grantor	AFIS ID	Received	Est. Rev.	Est. Rev. Footnote(s)
Homeland Security Grant Program	97.067	Department of Homeland Security	688200	0.0	0.0	0.0 2,6

- •Objective One: Completion of the THIRA process in alignment with National Preparedness System guidance to identify the resources required to deliver core capabilities.
- •Objective Two: Conduct risk driven, capabilities-based planning through whole community councils and working groups.
- •Objective Three: Organization Typing of equipment, and credentialing and training of personnel.
- •Objective Four: Sustaining Capabilities.

Priority Two: Building and Sustaining Law Enforcement Terrorism Prevention Capabilities

•Objective One: Nationwide Suspicious Activity Reporting Initiative (NSI)

Priority Three: Maturation and Enhancement of State and Major Urban Area Fusion Centers

Objective One: Baseline Capabilities.Objective Two: Analytic Capabilities.

The Department of Homeland Security Appropriations Act, 2013 (Public Law 113-6) authorized additional funding allocated at the discretion of the Secretary of the Department Homeland Security, to support appropriated programs in FY 2013. DHS has augmented the SHSP and UASI grant programs in FY 2013 by allocating an additional \$163.4 million to support the following priority areas:

Priority Four: Innovation and Sustained Support for the National Campaign for Preparedness

•Objective One: Foster individual and community preparedness and resilience by identifying needs; mobilizing partners; and creating innovative and effective solutions that can be grown, sustained, and replicated.

Priority Five: Improve Immediate Emergency Victim Care at Mass Casualty Events

- •Objective One: Improve emergency care to victims of mass casualty events, including mass shootings.
- •Objective Two: Improve community first aid training.

Minimum funding amounts are not prescribed by the Department for these priorities; however grantees are expected to support state, local, and regional efforts in achieving the desired outcomes of one or more of these priorities.

Agency: Department of Public Safety

Grant/Project and Description	CFDA	Grantor	AFIS ID	2019 Received	2020 Est. Rev.	2021 Est. Rev. Footnote(s)
Homeland Security Grant Program	97.067	Department of Homeland Security	688200	0.0	0.0	0.0 2, 6
Performance Measures		<u>2019</u>	<u>2020</u>	<u>2021</u>		
Grant clean-up and closure						
FY20 activity is to clean up and close out grant. No performance n	neasures are	applicable.				
DNA Backlog Reduction Program	16.741	Department of Justice	690620	277.9	0.0	0.0 6

To assist eligible States and units of local government to process, record, screen, and analyze forensic DNA and/or DNA database samples, and to increase the capacity of public forensic DNA and DNA database laboratories to process more DNA samples, thereby helping to reduce the number of forensic DNA and DNA database samples awaiting analysis.

Performance Measures	<u>2019</u>	<u>2020</u>	<u>2021</u>
DNA backlog reduction samples processed	16	1,592	
Funding will reduce backlogs in the DNA casework section with the expectation of el day backlog of violent crime cases.FY20 activity is to clean up and close out grant. No measures are applicable.	_		

Agency: Department of Public Safety

Grant/Project and Description	CFDA	Grantor	AFIS ID	2019 Received	2020 Est. Rev.	2021 Est. Rev.	Footnote(s)
DNA Backlog Reduction Program	16.741	Department of Justice	690630	280.7	278.0	0.0	6
To assist eligible States and units of local government to process, database samples, and to increase the capacity of public forensic DNA samples, thereby helping to reduce the number of forensic I	DNA and DNA	A database laboratories to p	process more				
Performance Measures		<u>2019</u>	2020	<u>2021</u>			
DNA backlog reduction samples processed			1,592	1,422			
Funding will reduce backlogs in the DNA casework section with day backlog of violent crime cases. According to the most recent DNA cases was reduced by 170 during the time period		C					
DNA Backlog Reduction Program	16.741	Department of Justice	690640	0.0	403.7	365.3	3, 6
To assist eligible States and units of local government to process,		•					

To assist eligible States and units of local government to process, record, screen, and analyze forensic DNA and/or DNA database samples, and to increase the capacity of public forensic DNA and DNA database laboratories to process more DNA samples, thereby helping to reduce the number of forensic DNA and DNA database samples awaiting analysis.

Performance Measures	<u>2019</u>	<u>2020</u>	<u>2021</u>
DNA backlog reduction samples processed			2,892
Funding will reduce backlogs in the DNA casework section with the expectation of day backlog of violent crime cases.	eliminating the 60		

**Agency:** Department of Public Safety

				2019	2020	2021
Grant/Project and Description	CFDA	Grantor	AFIS ID	Received	Est. Rev.	Est. Rev. Footnote(s)
National Criminal History Improvement Program (NCHIP)	16.554	<b>Department of Justice</b>	692000	217.7	0.0	$0.0^{-2, 6, 8}$

To enhance the quality and completeness of the nation's criminal history record systems; to provide financial and technical assistance to states and tribes for the establishment or improvement of computerized criminal history record systems and in their efforts to collect data on stalking and domestic violence; to improve data accessibility and support data transmissions to national systems will permit the immediate identification of persons who are prohibited from purchasing firearms, are subject to domestic violence protective orders, or are ineligible to hold positions of responsibility involving children, the elderly, or the disabled; to develop and improve the processes for identifying, classifying, collecting, and entering data regarding stalking and domestic violence into local, state, and national crime information databases; to ensure that criminal justice systems are designed, implemented, or upgraded to be compliant where applicable, with the FBI operated National Instant Criminal Background Check System and Interstate Automated Fingerprint Identification System, meet other applicable statewide or regional criminal justice information sharing standards and plans; and, build upon ongoing efforts so as to support the wide range of technology based, criminal justice information, identification, and communications needs.

Performance Measures	<u>2019</u>	<u>2020</u>	<u>2021</u>			
Purchase five (5) Tenprint Identification Workstations for the DPS Fingerprint		5				
Unit						
Purchase, deliver and install five (5) Tenprint Identification Workstations for the DPS Fingerprint Unit.						

**Agency:** Department of Public Safety

				2019	2020	2021
Grant/Project and Description	CFDA	Grantor	AFIS ID	Received	Est. Rev.	Est. Rev. Footnote(s)
National Criminal History Improvement Program (NCHIP)	16.554	<b>Department of Justice</b>	692010	32.6	0.0	$0.0^{-2,6}$

To enhance the quality and completeness of the nation's criminal history record systems; to provide financial and technical assistance to states and tribes for the establishment or improvement of computerized criminal history record systems and in their efforts to collect data on stalking and domestic violence; to improve data accessibility and support data transmissions to national systems will permit the immediate identification of persons who are prohibited from purchasing firearms, are subject to domestic violence protective orders, or are ineligible to hold positions of responsibility involving children, the elderly, or the disabled; to develop and improve the processes for identifying, classifying, collecting, and entering data regarding stalking and domestic violence into local, state, and national crime information databases; to ensure that criminal justice systems are designed, implemented, or upgraded to be compliant where applicable, with the FBI operated National Instant Criminal Background Check System and Interstate Automated Fingerprint Identification System, meet other applicable statewide or regional criminal justice information sharing standards and plans; and, build upon ongoing efforts so as to support the wide range of technology based, criminal justice information, identification, and communications needs.

Performance Measures	<u>2019</u>	2020	<u>2021</u>
Clear the backlog of Criminal History Records dispositions	3,444	4,700	
Research records and make corrections into Arizona Criminal Justice Information Sy (ACJIS).FY20 activity is to clean up and close out grant. No performance measures a			

**Agency:** Department of Public Safety

				2019	2020	2021
Grant/Project and Description	CFDA	Grantor	AFIS ID	Received	Est. Rev.	Est. Rev. Footnote(s)
				- ' <u>-</u>		
NICS Act Record Improvement Program	16.813	<b>Department of Justice</b>	692100	5.1	0.0	$0.0^{-2, 6}$

To improve the FBI's National Instant Criminal Background Check System (NICS) by providing assistance to states to improve the completeness, automation and transmittal to state and federal systems the records utilized by the NICS. Such records include criminal history records, records of felony convictions, warrants, records of protective orders, convictions for misdemeanor involving domestic violence and stalking, records of mental health adjudications, and others, which may disqualify an individual from possessing or receiving a firearm under federal law. Helping states to automate these records will also reduce delays for law-abiding gun purchasers.

The NICS Improvement Act amends the Brady Handgun Violence Prevention Act of 1993 ("the Brady Act") (Public Law 103-159), under which the Attorney General established NICS. The Brady Act requires Federal Firearms Licensees (FFLs) to contact the NICS before transferring a firearm to an unlicensed person for information on whether the proposed transferee is prohibited from receiving or possessing a firearm under state or federal law. The NICS Improvement Act was enacted in the wake of the April 2007 shooting tragedy at Virginia Tech. The Virginia Tech shooter was able to purchase firearms from an FFL because information about his prohibiting mental health history was not available to the NICS and the system was therefore unable to deny the transfer of the firearms used in the shootings.

The Act seeks to address the gap in information available to NICS about such prohibiting mental health adjudications and commitments and other prohibiting backgrounds. Filling these information gaps will better enable the system to operate as intended to keep guns out of the hands of persons prohibited by federal or state law from receiving or possessing firearms.

The Act authorized two grant programs to assist states in providing certain information to the NICS, and prescribes grant penalties for non-compliance with the Act's record completeness goals. Pursuant to the Act, there are certain conditions, described below, that a state must satisfy in advance of receiving grants under the Act. The NICS Improvement Act has provisions that require states to meet specified goals for completeness of the records submitted to the Attorney General on individuals prohibited by federal law from possessing firearms. The records covered include automated information needed by the NICS to identify felony convictions, felony indictments, fugitives from justice, drug arrests and convictions, prohibiting mental health adjudications and commitments, domestic violence protection orders, and misdemeanor crimes of domestic violence.

The Act provides for a number of incentives for states to meet the goals it sets for greater record completeness. First, the Act allows states to obtain a waiver, beginning in 2011, of the state matching requirement under the National Criminal

**Agency:** Department of Public Safety

FY19 activity is to clean up and close out grant. No performance measures are applicable.

Grant/Project and Description	CFDA	Grantor	AFIS ID	2019 Received	2020 Est. Rev.	2021 Est. Rev.	Footnote(s)
NICS Act Record Improvement Program	16.813	Department of Justice	692100	5.1	0.0	0.0	2, 6
History Improvement Program (NCHIP) grant program, if a state propersons in specified prohibited categories. Second, the Act authorize the Act, are being administered consistent with NCHIP, for state exemples information automation and identification technologies for timely sum information relevant to NICS checks. Finally, the Act provides for d Grant (JAG) program grant penalties, beginning 3 years after enacting completeness requirements within certain timeframes: after 3 years, percent completeness; after 5 years, 4 percent may be withheld in the years, 5 percent shall be withheld in the case of less than 90 percent waived if there is substantial evidence of the state making a reasonal	es grant progecutive and jubmission of discretionary nent, for nor 3 percent me e case of les completene	grams described herein, which indicates to establish final criminal record disposed and mandatory Byrne Justin-compliance with specified ay be withheld in the case of the standard percent complete is sectional to the mandatory section.	ich, pursuant to h and upgrade sitions and other ce Assistance record of less than 50 ness; and after 10	)			
Performance Measures		<u>2019</u>	2020 2	2021			
Grant clean-up and closure							
FY19/FY20 activity is to clean up and close out grant. No perform	ance measu	res are applicable.					
Edward Byrne Memorial Justice Assistance Grant Program	16.738	Department of Justice	693600	(392.1)	0.0	0.0	2, 6, 8
JAG funds support all components of the criminal justice system fro prevention and domestic violence programs, courts, corrections, trea- funded projects may address crime through the provision of services improving the effectiveness and efficiency of criminal justice system	atment, and j directly to	justice information sharing individuals and/or commun	initiatives. JAG				
Performance Measures		<u>2019</u>	2020 2	2021			
Grant clean-up and closure							

**Agency:** Department of Public Safety

				2019	2020	2021
Grant/Project and Description	CFDA	Grantor	AFIS ID	Received	Est. Rev.	Est. Rev. Footnote(s)
NICS Act Record Improvement Program	16.813	<b>Department of Justice</b>	693601	392.1	0.0	$0.0^{-2, 6, 8}$

To improve the FBI's National Instant Criminal Background Check System (NICS) by providing assistance to states to improve the completeness, automation and transmittal to state and federal systems the records utilized by the NICS. Such records include criminal history records, records of felony convictions, warrants, records of protective orders, convictions for misdemeanor involving domestic violence and stalking, records of mental health adjudications, and others, which may disqualify an individual from possessing or receiving a firearm under federal law. Helping states to automate these records will also reduce delays for law-abiding gun purchasers.

The NICS Improvement Act amends the Brady Handgun Violence Prevention Act of 1993 ("the Brady Act") (Public Law 103-159), under which the Attorney General established NICS. The Brady Act requires Federal Firearms Licensees (FFLs) to contact the NICS before transferring a firearm to an unlicensed person for information on whether the proposed transferee is prohibited from receiving or possessing a firearm under state or federal law. The NICS Improvement Act was enacted in the wake of the April 2007 shooting tragedy at Virginia Tech. The Virginia Tech shooter was able to purchase firearms from an FFL because information about his prohibiting mental health history was not available to the NICS and the system was therefore unable to deny the transfer of the firearms used in the shootings.

The Act seeks to address the gap in information available to NICS about such prohibiting mental health adjudications and commitments and other prohibiting backgrounds. Filling these information gaps will better enable the system to operate as intended to keep guns out of the hands of persons prohibited by federal or state law from receiving or possessing firearms.

The Act authorized two grant programs to assist states in providing certain information to the NICS, and prescribes grant penalties for non-compliance with the Act's record completeness goals. Pursuant to the Act, there are certain conditions, described below, that a state must satisfy in advance of receiving grants under the Act. The NICS Improvement Act has provisions that require states to meet specified goals for completeness of the records submitted to the Attorney General on individuals prohibited by federal law from possessing firearms. The records covered include automated information needed by the NICS to identify felony convictions, felony indictments, fugitives from justice, drug arrests and convictions, prohibiting mental health adjudications and commitments, domestic violence protection orders, and misdemeanor crimes of domestic violence.

The Act provides for a number of incentives for states to meet the goals it sets for greater record completeness. First, the Act allows states to obtain a waiver, beginning in 2011, of the state matching requirement under the National Criminal

**Agency:** Department of Public Safety

				2019	2020	2021	
Grant/Project and Description	CFDA	Grantor	AFIS ID	Received	Est. Rev.	Est. Rev.	Footnote(s)
NICS Act Record Improvement Program	16.813	Department of Justice	693601	392.1	0.0	0.0	2, 6, 8
History Improvement Program (NCHIP) grant program, if a state program in specified prohibited categories. Second, the Act authorize the Act, are being administered consistent with NCHIP, for state ex information automation and identification technologies for timely sufficient information relevant to NICS checks. Finally, the Act provides for Grant (JAG) program grant penalties, beginning 3 years after enaction completeness requirements within certain timeframes: after 3 years, percent completeness; after 5 years, 4 percent may be withheld in the years, 5 percent shall be withheld in the case of less than 90 percent waived if there is substantial evidence of the state making a reasonal	tes grant progrecutive and jubinission of discretionary ment, for non-a percent mane case of less tompleteness	rams described herein, what dicial agencies to establish and criminal record dispondent mandatory Byrne Just-compliance with specifie by be withheld in the case at than 70 percent completes (although the mandatory)	nich, pursuant to sh and upgrade ositions and othe tice Assistance d record of less than 50 eness; and after 1	0			
Performance Measures		2019	2020	2021			
Grant clean-up and closure							
FY19 activity is to clean up and close out grant. No performance	measures are	applicable.					
National Motor Carrier Safety	20.218	Department of Transportation	694700	(2,272.0)	0.0	0.0	2, 6
The MCSAP is a Federal grant program that provides financial assi accidents and hazardous materials incidents involving commercial reduce CMV-involved accidents, fatalities, and injuries through cor Investing grant monies in appropriate safety programs will increase and unsafe motor carrier practices will be detected and corrected be	motor vehicle nsistent, unifo the likelihoo	s (CMV). The goal of the orm, and effective CMV sa d that safety defects, drive	MCSAP is to afety programs. er deficiencies,				
Performance Measures		<u>2019</u>	<u>2020</u>	<u>2021</u>			
Grant clean-up and closure							
FY19/FY20 activity is to clean up and close out grant. No perform	nance measur	es are applicable.					

Agency: Department of Public Safety

				2019	2020	2021
Grant/Project and Description	CFDA	Grantor	AFIS ID	Received	Est. Rev.	Est. Rev. Footnote(s)
High Intensity Drug Trafficking Areas Program	95.001	Executive Office of the President	TBD	0.0	0.0	417.6 5,6

To reduce drug trafficking and drug production in the United States by-- (A) facilitating cooperation among Federal, State, local, and tribal law enforcement agencies to share information and implement coordinated enforcement activities; (B) enhancing law enforcement intelligence sharing among Federal, State, local, and tribal law enforcement agencies; (C) providing reliable law enforcement intelligence to law enforcement agencies needed to design effective enforcement strategies and operations; and (D) supporting coordinated law enforcement strategies which maximize use of available resources to reduce the supply of illegal drugs in designated areas and in the United States as a whole.

Performance Measures	2019	2020	<u>2021</u>
To support the expenses that embrace the goals of the HIDTA mission			\$407,100
Enhancement of drug control efforts among local, state and federal law enforcement agen reduce illegal drug-trafficking in the U.S.	cies in order to		
Performance Measures  To support the expenses that embrace the goals of the HIDTA mission	2019	<u>2020</u>	<u>2021</u>
Enhancement of drug control efforts among local, state and federal law enforcement agen reduce illegal drug-trafficking in the U.S.	cies in order to		
Performance Measures Collect data	<u>2019</u>	<u>2020</u>	<u>2021</u>
Evaluate existing water-level network for inclusion and classify candidates into sub-network monitoring categories	orks and		
Performance Measures TBD	2019	<u>2020</u>	<u>2021</u>

**Agency:** Department of Public Safety

Grant/Project and Description	CFDA Grantor	AFIS ID	2019 Received	2020 Est. Rev.	2021 Est. Rev. Footnote(s)			
	Total (Available/Received)	_	60,136.2	71,112.3	64,659.9			
	2019 Uses of Funds							
	FTE		71.2	•				
	Personal Services		6,845.5					
	Employee-Related Expenditures		5,505.0					
	All Other Operating Expenditures		4,380.8					
	Subtotal		16,731.3					
	Land Acquisition and Capital Projects		0.0					
	Pass-Through Funds		41,723.4					
	<b>Total Uses of Funds</b>		58,454.7 16					

**Agency:** Department of State - Secretary of State

				2019	2020	2021	
Grant/Project and Description	CFDA	Grantor	AFIS ID	Received	Est. Rev.	Est. Rev.	Footnote(s)
Help America Vote Act Requirements Payments	90.401	U.S. Election Assistance Commission	280000	173.7	0.0	0.0	2, 6

HAVA Section 251 authorizes requirements payments to assist States (including the District of Columbia and U.S. Territories) in meeting the Uniform and Nondiscriminatory Election Technology and Administration Requirements in Title III of the Act (voting systems standards, provisional voting and voting information requirements, computerized statewide voter registration list requirements and requirements for voters who register by mail) and, under certain circumstances, for other activities to improve the administration of Federal elections.

Performance Measures	<u>2019</u>	2020	<u>2021</u>
EZ Voter Registration	583628	870941	900000
To increase EZ Voter registration transactions (office and internet combined) each of	calendar month		

**Agency:** Department of State - Secretary of State

				2019	2020	2021
Grant/Project and Description	CFDA	Grantor	AFIS ID	Received	Est. Rev.	Est. Rev. Footnote(s)
Grants to States	45.310	Institute of Museum and Library Services	N/A	167.3	2,751.9	0.0 2

The Grants to States Program is the largest grant program run by IMLS; it provides funds to State Library Administrative Agencies (SLAAs) using a population-based formula. SLAAs may use federal funds to support statewide initiatives and services; they also may distribute the funds through subgrant competitions or cooperative agreements to public, academic, research, school, and special libraries in their state.

**Agency:** Department of State - Secretary of State

Grant/Project and Description	CFDA	Grantor	AFIS II	2019 D Received	2020 Est. Rev.	2021 Est. Rev.	Footnote(s)
Grants to States	45.310	Institute of Museum and Library Services	N/A	167.3	2,751.9	0.0	2
Performance Measures		<u>2019</u>	<u>2020</u>	<u>2021</u>			
Outreach to New firms				6			
Actual & Projected/Planned Sales				1,312,000			
Collected Sales information from new firms that participated in ACA projected/planned sales figures	A STEP pro	ogram - actual and					
Firm Participated in Market Expansion				48			
Number of firms that ACA provided assistance working on expanding	ng export s	ales					
Sales generated by Firms participating in market expansion			1	3,942,648			
Actual and projected/planned sales generated by firms working in exparticipating in ACA STEP program.	panding th	eir export sales that are					
Performance Measures		<u>2019</u>	<u>2020</u>	<u>2021</u>			
# of Hosted multi-company workshops		23	21	6			
Workshops offered topics such as Lean Inventory, Principles of Ope etc.	ration Mar	nagement, Supply Chain,					
Client Engagements		156	108	75			
Outreach to provide support to companies that manufacture goods in	Arizona						

**Agency:** Department of State - Secretary of State

Grant/Project and Description	CFDA	Grantor	AFIS	ID Received	2020 Est. Rev.	2021 Est. Rev.	Footnote(s)
Grants to States	45.310	Institute of Museum and Library Services		A 167.3	2,751.9	0.0	2
ExporTech Session		2	2	3			
Sessions provide companies information on exporting goods to companies information of the companies of the c	ountries outsid	le of the United States					
Performance Measures		<u>2019</u>	<u>2020</u>	<u>2021</u>			
New to Export Firms		0	64	40			
Total companies new to exporting goods and services							
Sales- Actual		0	100,000	100,000			
New to export firms sales due to export market expansion.							
market expansion firms participation		0	34	20			
Films participating and reporting export sales as a result of market	et expansion.						
Market Export Sales		2	2,117,598	1,000,000			
Companies market export sales reported as a result of STEP.							
Performance Measures		<u>2019</u>	2020	<u>2021</u>			
Outreach to new firms		0	29	0			
Outreach to firms new to STEP program							
Actual Sales		0 1	1,246,500	1,312,603			
Collected sales information from new firms participating in STEI	2.						

**Agency:** Department of State - Secretary of State

Grant/Project and Description	CFDA	Grantor	AFIS		2019 eceived	2020 Est. Rev.	2021 Est. Rev.	Footnote(s)
Grants to States	45.310	Institute of Museun and Library Service		/A	167.3	2,751.9	0.0	2
Firms participating in market expansion		0	52	48				
New firms working on expanding export sales								
Sales generated by firms participating in market expansion		0 1	5,816,526	13,942,648				
Actual sales generated by firms expanding their export sales								
Performance Measures		<u>2019</u>	<u>2020</u>	<u>2021</u>				
Percentage of completion of all LSTA Projects and award distributi	ions	N/A	N/A	TBD				
National Historical Publications and Records Grants	89.003	National Archives ar Records Administrat		17001	0.0	0.0	0.0	2, 4, 8

To undertake a wide-range of activities related to the preservation, publication, and use of documentary sources relating to the history of the United States.

Performance Measures	<u>2019</u>	<u>2020</u>	<u>2021</u>		
Percentage of grant requirement met.	N/A	TBD	N/A		
Ensure that all requirements of the grant are met to ensure proper standing with funding agency.					

**Agency:** Department of State - Secretary of State

Grant/Project and Description	CFDA	Grantor	AFIS ID	2019 Received	2020 Est. Rev.	2021 Est. Rev.	Footnote(s)
Grants to States	45.310	Institute of Museum and Library Services	STA18003	577.1	0.0	0.0	8
The Grants to States Program is the largest grant program run by IMI Agencies (SLAAs) using a population-based formula. SLAAs may us services; they also may distribute the funds through subgrant competi research, school, and special libraries in their state.	e federal fu	inds to support statewide i	nitiatives and				
Performance Measures		<u>2019</u>	2020	2021			
Percentage of completion of all LSTA projects and award distribution	ons	100	N/A	N/A			
Grants to States	45.310	<b>Institute of Museum</b>	STA18006	2,465.8	230.5	0.0	2, 6

and Library Services

The Grants to States Program is the largest grant program run by IMLS; it provides funds to State Library Administrative Agencies (SLAAs) using a population-based formula. SLAAs may use federal funds to support statewide initiatives and services; they also may distribute the funds through subgrant competitions or cooperative agreements to public, academic, research, school, and special libraries in their state.

Performance Measures	2019	<u>2020</u>	<u>2021</u>
Percentage of completion of all LSTA Projects and award distributions	N/A	TBD	N/A

**Agency:** Department of State - Secretary of State

Grant/Project and Description	CFDA	Grantor	AFIS ID	2019 Received	2020 Est. Rev.	2021 Est. Rev.	Footnote(s)
Promotion of the Humanities_Division of Preservation and Access	45.149	National Endowment for the Humanities	STA18100	66.1	0.0	0.0	6
To fund projects that will promote preserving, creating, and provide museums, archives, historical organizations, and other collections programming in the humanities.							
Performance Measures		<u>2019</u>	<u>2020</u>	<u>2021</u>			
Percentage of Grant Requirement Met		100	100	N/A			
20	Total (Av	ailable/Received) unds	<u>-</u>	3,450.0	2,982.4		0.0
FI	Έ			13.0			
Pe	rsonal Service	es		644.5			
En	nployee-Relat	ed Expenditures		282.0			
Al	l Other Opera	ting Expenditures		7,584.7			
	Subtotal			8,511.2			
La	nd Acquisitio	n and Capital Projects		0.0			
Pa	ss-Through F	unds		0.0			
	Total Uses	s of Funds	_	8,511.2	i		

Agency: Department of Transportation							
Grant/Project and Description	CFDA	Grantor	AFIS ID	2019 Received	2020 Est. Rev.	2021 Est. Rev.	Footnote(s)
Regional Information Sharing Systems	16.610	Department of Justice	16610	0.0	0.0	0.0	2, 6
The RISS is a nationwide program supporting local, state, federal, an terrorism, drug trafficking, organized criminal activity, criminal gang criminal priorities. RISS provides secure, nationwide information and unclassified electronic communications capabilities, investigative and other investigative support services.  RISS operates in all 50 states, the District of Columbia, U.S. territorion of six regional centers. The goal is to promote officer safety, enhance conspiracies and activities spanning multi-jurisdictional, multi-state, RISS centers operate independently and are tailored to support the uncollective body to address national criminal justice issues. RISS is go six RISS Directors and the Chair of each regional center's board of department of Justice (DOJ), administers the RISS Program.	es, violent cond intelligerallysis supposes, Canada, ethe ability and sometinique needs overned by a	rime, human trafficking, and nee-sharing capabilities, second, specialized investigative and England. RISS is the control identify, target, and remain ternational boundaries of the region served, they are a National Policy Group control.	d other regional cure, but e equipment, and collective effort nove criminal a. While the also operate as a mprised of the				
Performance Measures		<u>2019</u>	<u>2020</u> <u>2</u>	2021			
TBD							
Airport Improvement Program	20.106	Department of Transportation	20106	1,302.2	1,302.2	1,302.	2 2,8

To assist sponsors, owners, or operators of public-use airports in the development of a nationwide system of airports adequate to meet the needs of civil aeronautics. The purpose of the law includes the investment in transportation, environmental protection, and airport infrastructure that will provide long-term economic benefits.

Performance Measures	<u>2019</u>	<u>2020</u>	<u>2021</u>
TBD			

**Agency:** Department of Transportation

				2019	2020	2021
Grant/Project and Description	CFDA	Grantor	AFIS ID	Received	Est. Rev.	Est. Rev. Footnote(s)
Highway Research and Development Program	20.200	Department of Transportation	20200	181.4	181.4	181.4 2,8

To carry out the highway research and development program as authorized by MAP-21. To conduct research needed to maintain and improve our vital transportation infrastructure. MAP-21 addresses the many challenges facing our transportation system today by providing funding for improving highway safety, improving infrastructure integrity, strengthening transportation planning and environmental decision making, reducing congestion, improving highway operations, enhancing freight movement productivity, and exploratory advanced research.

Performance Measures	<u>2019</u>	2020	2021
TBD			

**Agency:** Department of Transportation

				2019	2020	2021
Grant/Project and Description	CFDA	Grantor	AFIS ID	Received	Est. Rev.	Est. Rev. Footnote(s)
Highway Planning and Construction	20.205	Department of Transportation	20205	615,890.0	615,890.0	615,890.0 2,8

Federal-aid Highway Program: To assist State transportation agencies in the planning and development of an integrated, interconnected transportation system important to interstate commerce and travel by constructing and rehabilitating the National Highway System (NHS), including the Eisenhower Interstate System; for transportation improvements to many other public roads; to provide aid for the repair of Federal-aid highways following disasters; to foster safe highway design; to replace or rehabilitate deficient or obsolete bridges; and to provide for other special purposes. This program also provides for the improvement of roads in Puerto Rico, Guam, the U.S. Virgin Islands, American Samoa, and the Commonwealth of the Northern Mariana Islands. The Federal Lands Transportation Program (FLTP) provides assistance to the Federal Land Management Agencies (FLMAs) for Federally-owned roads and trails. It provides transportation engineering services and funding for planning, design, construction, and rehabilitation of the highways and bridges providing access to and on federally owned lands. The Federal Lands Highway organization also provides training, technology, deployment, engineering services, and products to other customers.

Performance Measures	2019	<u>2020</u>	<u>2021</u>
TBD			
TBD			

**Agency:** Department of Transportation

				2019	2020	2021	
Grant/Project and Description	CFDA	Grantor	AFIS ID	Received	Est. Rev.	Est. Rev.	Footnote(s)
Highway Training and Education	20.215	Department of Transportation	20215	151.6	151.6	151.6	2, 8

National Highway Institute (NHI) Training Program: To develop and administer, in cooperation with those in the highway community, educational, training, and technical assistance programs for the Federal Highway Administration, State and local highway agency employees, as well as the private sector and members of international organizations. Local Technical Assistance Program: To provide training and professional development services to local agencies and tribal governments with road management and safety responsibilities. Dwight David Eisenhower Transportation Fellowship Program (DDETFP): To attract qualified students to the field of transportation education and research, and advance transportation workforce development. Transportation Education Development Program: To develop and implement innovative transportation education and workforce development programs at all levels of transportation. Garrett A. Morgan Technology and Transportation Education Program (GAMTTEP): To improve the preparation of students, particularly women and minorities, in science, technology, engineering, and mathematics through curriculum development and other transportation-related activities.

Performance Measures TBD		<u>2019</u>	2020	2021		
National Motor Carrier Safety	20.218	Department of	20218	370.0	370.0	370.0 2,8

The MCSAP is a Federal grant program that provides financial assistance to States to reduce the number and severity of accidents and hazardous materials incidents involving commercial motor vehicles (CMV). The goal of the MCSAP is to reduce CMV-involved accidents, fatalities, and injuries through consistent, uniform, and effective CMV safety programs. Investing grant monies in appropriate safety programs will increase the likelihood that safety defects, driver deficiencies, and unsafe motor carrier practices will be detected and corrected before they become contributing factors to accidents.

Performance Measures	<u>2019</u>	<u>2020</u>	<u>2021</u>
TBD			

**Agency:** Department of Transportation

Grant/Project and Description	CFDA	Grantor	AFIS ID	2019 Received	2020 Est. Rev.	2021 Est. Rev. Footnote(s)
Recreational Trails Program	20.219	Department of Transportation	20219	1,693.5	1,693.5	1,693.5 2,8
To provide funds to the States to develop and maintain recreational and motorized recreational trail uses. The funds represent a portion recreational fuel use.						
Performance Measures TBD		<u>2019</u>	2020	2021		
Transportation Infrastructure Finance and Innovation Act (TIFIA) Program	20.223	Department of Transportation	20223	0.0	0.0	0.0 2

To finance projects of national or regional significance by filling market gaps and leveraging substantial non-Federal and private co-investment. TIFIA credit assistance is intended to facilitate the financing of projects that would otherwise have been significantly delayed because of funding limitations or difficulties accessing the capital markets. Through TIFIA, the DOT provides Federal credit assistance to eligible highway, transit, rail, and intermodal freight projects, including access to seaports.

Performance Measures	<u>2019</u>	<u>2020</u>	<u>2021</u>
To be determined			

**Agency:** Department of Transportation

Grant/Project and Description	CFDA	Grantor	AFIS ID	2019 Received	2020 Est. Rev.	2021 Est. Rev.	Footnote(s)
Commercial Driver's License Program Improvement Grant	20.232	Department of Transportation	20232	0.0	0.0	0.0	2, 6
The Federal Motor Carrier Safety Administration's objective is to a mission of reducing the number and severity of crashes, fatalities, a that States comply with the Federal Motor Carrier Safety Regulatio issuance, and disqualification.	and injuries inv	olving large trucks and	buses by ensuring	5			
Performance Measures TBD		<u>2019</u>	2020	2021			
Commercial Vehicle Information Systems and Networks	20.237	Department of Transportation	20237	359.9	359.9	359.9	2, 6, 8

The CVISN grant program provides financial assistance to eligible States to (1) improve the safety and productivity of commercial vehicles and drivers; and (2) reduce costs associated with commercial vehicle operation and federal and State commercial vehicle regulatory requirements. The program shall advance the technological capability and promote the deployment of intelligent transportation system applications for commercial vehicle operations, including commercial vehicle, commercial driver, and carrier-specific information systems and networks.

Performance Measures	<u>2019</u>	<u>2020</u>	<u>2021</u>
TBD			

Agency: Department of Fransportation	Agency:	Department of Transportation
--------------------------------------	---------	------------------------------

Grant/Project and Description	CFDA	Grantor	AFIS ID	2019 Received	2020 Est. Rev.	2021 Est. Rev.	Footnote(s)
Fuel Tax Evasion-Intergovernmental Enforcement Effort	20.240	Department of Transportation	20240	214.4	214.4	214.4	2, 6, 8
To increase intergovernmental activities and enforcement efforts an Funds made available shall be used only to expand or enhance intergenforcement and payments; to supplement motor fuel tax examination and training in the area of Federal fuel tax evasion.	governmental	efforts to increase moto	or fuel tax				
Performance Measures TBD		<u>2019</u>	2020	2021			
Capital Assistance to States - Intercity Passenger Rail Service	20.317	Department of Transportation	20317	0.0	0.0	0.0	2
To provide financial assistance to fund capital improvements (and reimproved or new intercity passenger rail service.	elated planning	g activities) necessary t	o support				
Performance Measures TBD		<u>2019</u>	2020	2021			
Federal Transit_Capital Investment Grants	20.500	Department of Transportation	20500	0.0	0.0	0.0	2
To assist in financing the acquisition, construction, reconstruction, a equipment for use in public transportation service (New Starts/Small systems and extensions of existing systems).				7			
Performance Measures TBD		<u>2019</u>	2020	2021			

**Agency:** Department of Transportation

Grant/Project and Description	CFDA	Grantor	AFIS ID	2019 Received	2020 Est. Rev.	2021 Est. Rev. Footnote(s)
Metropolitan Transportation Planning	20.505	Department of Transportation	20505	3,112.9	3,112.9	3,112.9 2, 6, 8
To assist in development of transportation improvement programs studies in metropolitan areas.	, long-range tra	nsportation plans, and o	other technical			
Performance Measures		<u>2019</u>	2020	2021		
TBD						
Formula Grants for Rural Areas	20.509	Department of Transportation	20509	16,089.3	16,089.3	16,089.3 <sup>2, 6, 8</sup>
To improve, initiate, or continue public transportation service in n 50,000 in population) and to provide technical assistance for rural			ll cities under			
Performance Measures		<u>2019</u>	2020	<u>2021</u>		
TBD						

**Agency:** Department of Transportation

				2019	2020	2021
Grant/Project and Description	CFDA	Grantor	AFIS ID	Received	Est. Rev.	Est. Rev. Footnote(s)
Enhanced Mobility of Seniors and Individuals with Disabilities	20.513	Department of Transportation	20513	4,755.7	4,755.7	4,755.7 2,6,8

To provide financial assistance in meeting the transportation needs of elderly persons and persons with disabilities where public transportation services are unavailable, insufficient or inappropriate. The Section 5310 program is designed to supplement FTA's other capital assistance programs by funding transportation projects for elderly persons and persons with disabilities in all areas - urbanized, small urban, and rural. The program was renamed under MAP-21 and modified to include New Freedom Program activities as eligible projects.

This program would continue the goals of these programs by funding alternative forms of transportation where traditional services are unavailable, inappropriate, or insufficient. Funds can be used for capital planning and operations.

Performance Measures TBD		<u>2019</u>	2020	2021			
Job Access And Reverse Commute Program	20.516	Department of Transportation	20516		0.0	0.0	0.0 2

To provide grants to local governments, nonprofit organizations, and designated recipients of Federal transit funding to develop transportation services to connect welfare recipients and low- income persons to employment and support services. Job Access grants will be to finance planning, capital and operating cost of projects. The Reverse Commute grants will assist in funding the costs associated with adding reverse commute bus, train, carpool or service from urban areas, urban, rural and other suburban locations to suburban work places.

Performance Measures	<u>2019</u>	2020	<u>2021</u>
TBD			

**Agency:** Department of Transportation

				2019	2020	2021
Grant/Project and Description	CFDA	Grantor	AFIS ID	Received	Est. Rev.	Est. Rev. Footnote(s)
Paul S. Sarbanes Transit in the Parks	20.520	Department of Transportation	20520	0.0	0.0	0.0 2,6

Purpose of the program is to enhance the protection of national parks and Federal lands, and increase the enjoyment of those visiting them through the use of alternative transportation. The goals of the program are to ensure access to all, including persons with disabilities; improve conservation at parks and public lands in urban areas through partnering with State and local governments; improve park and public land transportation infrastructure; enhance the environment and prevent or mitigate adverse impacts on natural resources; reduce congestion and pollution; improve visitor mobility and accessibility and the visitor experience; improve Federal land management agency resource management; and conserve natural, historical, and cultural resources.

Performance Measures	<u>2019</u>	<u>2020</u>	2021
TBD			

**Agency:** Department of Transportation

				2019	2020	2021
Grant/Project and Description	CFDA	Grantor	AFIS ID	Received	Est. Rev.	Est. Rev. Footnote(s)
New Freedom Program	20.521	Department of Transportation	20521	0.0	0.0	0.0 2

To provide grants to recipients for new public transportation services and public transportation alternatives beyond those required by the Americans with Disabilities Act of 1990 (42 U.S.C. 12101 et. Seq.) that assists individuals with disabilities with transportation, including transportation to and from jobs and employment support services.

The program was repealed under MAP-21. The New Freedom Program activities are now eligible under the Section 5310 Enhanced Mobility of Seniors and Individuals with Disabilities Program (20.513)

In FY 2012 the Consolidated Specialized Transportation Grant Progam replaces and combines three existing grant programs for targeted populations (formerly the Elderly Individuals and Individuals with Disabilities Program, the New Freedom program, and the Job Access and Reverse Commute program). This program would continue the goals of these programs by funding alternative forms of transportation where traditional services are unavailable, inappropriate, or insufficient.

Performance Measures TBD		<u>2019</u>	2020	<u>2021</u>			
Bus and Bus Facilities Formula Program	20.526	Department of	20526		4.6	4.6	4.6 <sup>2</sup>

Provides capital funding to replace, rehabilitate and purchase buses and bus related equipment and to construct bus-related facilities.

Performance Measures	<u>2019</u>	<u>2020</u>	<u>2021</u>
TBD			
To be determined			

**Agency:** Department of Transportation

Grant/Project and Description	CFDA	Grantor	AFIS ID	2019 Received	2020 Est. Rev.	2021 Est. Rev.	Footnote(s)
Rail Fixed Guideway Public Transportation System State Safety Oversight Formula Grant Program	20.528	Department of Transportation	20528	205.9	205.9	205.9	2, 6
To improve public transporation safety by assisting States with the public transportation systems in the jurisdiction of the state not regular.							
Performance Measures To be determined		<u>2019</u>	<u>2020</u>	<u>2021</u>			
State and Community Highway Safety	20.600	Department of Transportation	20600	0.0	0.0	0.0	2, 6
To provide a coordinated national highway safety program to reduc	e traffic crashe	es, deaths, injuries, and	property damage	<b>2.</b>			
Performance Measures TBD		<u>2019</u>	2020	2021			

**Agency:** Department of Transportation

				2019	2020	2021
Grant/Project and Description	CFDA	Grantor	AFIS ID	Received	Est. Rev.	Est. Rev. Footnote(s)
National Highway Traffic Safety Administration (NHTSA)	20.614	Department of	20614	48.1	48.1	48.1 2, 6, 8
Discretionary Safety Grants		Transportation			-	-

(1) Conduct research on all phases of highway safety and traffic conditions, including accident causation, highway or driver characteristics, communications, and emergency care; (2) Conduct ongoing research into driver behavior and its effect on traffic safety; (3) Conduct research on, launch initiatives to counter, and conduct demonstration projects on fatigued driving by drivers of motor vehicles and distracted driving in such vehicles, including the effect of electronic devices and other factors have on driving; (4) Conduct training or education programs in cooperation with other federal departments and agencies, States, private sector persons, highway safety personnel, and law enforcement personnel; (5) Conduct research on, and evaluate the effectiveness of, traffic safety countermeasures, including seat belts and impaired driving initiatives; (6) Conduct research on, evaluate, and develop best practices related to driver education programs (including driver education curricula, instructor training and certification, program administration and delivery mechanisms) and make recommendations for harmonizing driver education and multistage graduated licensing systems; (7) Conduct research, training, and education programs related to older drivers; (8) Conduct demonstration projects; and (9) Conduct research, training, and programs relating to motorcycle safety, including impaired operating and conduct safety research into drugs and driving behavior.

Performance Measures	<u>2019</u>	<u>2020</u>	<u>2021</u>
To be determined			

**Agency:** Department of Transportation

				2019	2020	2021
Grant/Project and Description	CFDA	Grantor	AFIS ID	Received	Est. Rev.	Est. Rev. Footnote(s)
National Infrastructure Investments	20.933	Department of Transportation	20933	12,214.2	12,214.2	12,214.2 2, 6, 8
The grants for National Infrastructure Investments in the FY 20	14 Appropriations	Act are for capital inves	stments in surface	e		

Administration

 $0.0^{-2, 6}$ 

0.0

The grants for National Infrastructure Investments in the FY 2014 Appropriations Act are for capital investments in surface transportation infrastructure grants to be awarded to a State, local, or Tribal governments, including U.S. territories, tribal governments, transit agencies, port authorities, metropolitan planning organizations (MPOs), other political subdivisions of State or local governments, and multi-State or multijurisdictional groups applying through a single lead applicant on a competitive basis for surface transportation projects (including, but not limited to: (1) Highway or bridge projects eligible under title 23, United States Code; (2) public transportation projects eligible under chapter 53 of title 49, United States Code; (3) passenger and freight rail transportation projects; and (4) port infrastructure investments) that will have a significant impact on the Nation, a metropolitan area, or a region.

TBD	Disposal of Federal Surplus Real Property	39.002	<b>General Services</b>	39002		0.0	
TRD	TDD						
<u>Performance Measures</u> 2019 2020 2021			<u>2019</u>	<u>2020</u>	<u>2021</u>		

To assist State and local governments, and certain eligible (501(c)(3) tax-exempt status) non-profit organizations with acquiring surplus Federal real property for various public uses that benefit communities.

Performance Measures	<u>2019</u>	<u>2020</u>	<u>2021</u>
TBD			

**Agency:** Department of Transportation

Grant/Project and Description	CFDA Grantor	AFIS ID	2019 Received	2020 Est. Rev.	2021 Est. Rev. Footnote(s)
	Total (Available/Received)	-	656,593.6	656,593.6	656,593.6
	2019 Uses of Funds				
	FTE		0.0	•	
	Personal Services		16,154.5		
	Employee-Related Expenditures		6,602.7		
	All Other Operating Expenditures		58,187.3		
	Subtotal		80,944.4		
	Land Acquisition and Capital Projects		370,345.4		
	Pass-Through Funds		90,584.3		
	<b>Total Uses of Funds</b>		<b>541,874.2</b> 16		

**Agency:** Department of Veterans' Services

				2019	2020	2021
Grant/Project and Description	CFDA	Grantor	AFIS ID	Received	Est. Rev.	Est. Rev. Footnote(s)
All-Volunteer Force Educational Assistance	64.124	Department of Veterans Affairs	100000	390.1	389.5	389.5 2

To help servicepersons readjust to civilian life after their separation from military service. Assist in the recruitment and retention of highly qualified personnel in the active and reserve components in the Armed Forces by providing education benefits.

Performance Measures	<u>2019</u>	2020	<u>2021</u>
Percent of program approvals accepted by the US Department of Veterans'	100%	100%	100%
Affairs			

This quality indicator is the percentage of submissions from our SAA that the VA has accepted. A submission is a packet of information regarding the proposed program (which can be from an institute of higher learning or an organization wishing to hire vet

The rating achieved on the State Approving Agency self-evaluation and from the Satisfactory Satisfactory Satisfactory Solvent Satisfactory Satisfact

This quality performance measurement serves as the VA's report card on the SAA performance. The rating is derived from reviewing the delivery of all services by each SAA in keeping with their service contracts. Satisfactory is the highest possible rating.

Agency: Department of Veterans' Services

				2019	2020	2021	
Grant/Project and Description	CFDA	Grantor	AFIS ID	Received	Est. Rev.	Est. Rev.	Footnote(s)
Grants to States for Construction of State Home Facilities	64.005	Department of Veterans Affairs	VSA14003	0.0	8,913.9	11,306.6	2, 3, 6

To assist States to acquire or construct State home facilities for furnishing domiciliary or nursing home care to veterans, and to expand, remodel, or alter existing buildings for furnishing domiciliary, nursing home, or hospital care to veterans in State homes.

Performance Measures	<u>2019</u>	<u>2020</u>	<u>2021</u>
Yuma Home Construction Percentage Completion at the End of the State Fiscal Year	N/A	N/A	50%
Percentage of construction project completion of the Yuma State Veterans Home.			

Agency: Department of Veterans' Services

				2019	2020	2021
Grant/Project and Description	CFDA	Grantor	AFIS ID	Received	Est. Rev.	Est. Rev. Footnote(s)
Substance Abuse and Mental Health Services_Projects of Regional and National Significance	93.243	Department of Health and Human Services	VSA16001	95.1	0.0	0.0 2,8

Substance Abuse and Mental Health Service Administration (SAMHSA) was reauthorized by the Children's Health Action of 2000, Public law 106-310. Under this reauthorization, SAMHSA was given the authority to address priority substance abuse treatment, prevention and mental health needs of regional and national significance through assistance (grants and cooperative agreements) to States, political subdivisions of States, Indian tribes and tribal organizations, and other public or nonprofit private entities. Under these sections, CSAT, CMHS and CSAP seek to expand the availability of effective substance abuse treatment and recovery services available to Americans to improve the lives of those affected by alcohol and drug additions, and to reduce the impact of alcohol and drug abuse on individuals, families, communities and societies and to address priority mental health needs of regional and national significance and assist children in dealing with violence and traumatic events through by funding grant and cooperative agreement projects. Grants and cooperative agreements may be for (1) knowledge and development and application projects for treatment and rehabilitation and the conduct or support of evaluations of such projects; (2) training and technical assistance; (3) targeted capacity response programs (4) systems change grants including statewide family network grants and client-oriented and consumer run self-help activities and (5) programs to foster health and development of children; (6) coordination and integration of primary care services into publicly-funded community mental health centers and other community-based behavioral health settings funded under Affordable Care Act (ACA).

Agency: Department of Veterans' Services

Grant/Project and Description	CFDA	Grantor	AFIS		019 eived	2020 Est. Rev.	2021 Est. Rev.	Footnote(s)
Substance Abuse and Mental Health Services_Projects of Regional and National Significance	93.243	Department of Health and Human Services	VSA	16001	95.1	0.0	0.0	2, 8
Performance Measures		<u>2019</u>	<u>2020</u>	<u>2021</u>				
Number of training and technical assistance sessions/summits comveterans and their families at each of the four regions in Arizona.	pleted for	35	40	Not Applicable				
Engage the four Regional Behavioral Health Authorities (RBHA) a Health Authorities (TRBHA) offering a facility for training and tec members, veterans and families are connected to behavi		0						
Number of attendees to technical assistance sessions/summits providerans and their families, employers and service providers.	rided to	2560	390	Not Applicable				
This Performance measure includes attendance of the educational members and their families that are receiving education and or conresources that are prioritized requirements w								

Agency: Department of Veterans' Services

Grant/Project and Description	CFDA	Grantor	AFIS ID	2019 Received	2020 Est. Rev.	2021 Est. Rev.	Footnote(s)
<b>Employment Service/Wagner-Peyser Funded Activities</b>	17.207	Department of Labor	VSA16002	300.0	300.0	300.0	1, 2, 6
To assist persons to secure employment and workforce information linformation services without charge to job seekers, including person individuals to fill job openings.							
Performance Measures		<u>2019</u>	2020	2021			
Number of training and technical assistance sessions/summits comemployers and service providers at each of the four regions in Ariz		113	116	127			
Provide technical assistance to employers and service providers, in education to military, government and community organizations or military background bring to the workforce; the un							
Number of attendees to technical assistance sessions/summits provveterans and their families, employers and service providers.	ided to	3001	2997	3027			
VA Homeless Providers Grant and Per Diem Program	64.024	Department of Veterans Affairs	VSA17004	80.0	0.0	0.0	2, 6, 8

To assist public and nonprofit private entities in establishing new programs and service centers to furnish supportive services and supportive housing for homeless veterans through grants that may be used to acquire, renovate or alter facilities, and to provide per diem payments, or in-kind assistance in lieu of per diem payments, to eligible entities which established programs after November 10, 1992 that provide supportive services and supportive housing for homeless veterans. (Note: The number of vans was limited to 20 for the life of this grant. This Van Restriction has not been lifted.)

Performance Measures	<u>2019</u>	<u>2020</u>	2021
More than 75% of participants at any one time will be veterans.	100%	100%	Not Applicable
Measure reflects the percentage of assistance required to sustain the federal requireme related to this grant.	ent for the terms		

Agency: Department of Veterans' Services

Grant/Project and Description	CFDA	Grantor		AFIS ID	2019 Receiv		2020 Est. Rev.	2021 Est. Rev.	Footnote(s)
Grants to States for Construction of State Home Facilities	64.005	Department of Vete Affairs	erans	VSA17005		0.0	8,914.0	11,499.0	2, 3, 6
To assist States to acquire or construct State home facilities for furnishi to expand, remodel, or alter existing buildings for furnishing domiciliar homes.	_	•							
Performance Measures		<u>2019</u>	<u>20</u>	020	<u>2021</u>				
Flagstaff Home Construction Percentage Completion at the End of the Fiscal Year	State	Not Applicable	Applic	Not cable	50%				
Percentage of construction project completion of the Flagstaff State V	eterans l	Home.							
Employment Service/Wagner-Peyser Funded Activities  To assist persons to seems amployment and workforce information by	17.207	Department of La		VSA17006		0.0	0.0	0.0	2, 6

To assist persons to secure employment and workforce information by providing a variety of job search assistance and information services without charge to job seekers, including persons with disabilities and to employers seeking qualified individuals to fill job openings.

Performance Measures	<u>2019</u>	2020	<u>2021</u>
Number of training and technical assistance sessions/summits completed for employers and service providers at each of the four regions in Arizona.	120	Not Applicable	Not Applicable
Provide technical assistance to employers and service providers, including orientation, traeducation to military, government and community organizations on topics such as: the vamilitary background bring to the workforce; the un	_	rith a	
Number of attendees to technical assistance sessions/summits provided to veterans and their families, employers and service providers.	3001	Not Applicable	Not Applicable

Agency: Department of Veterans' Services

				2019	2020	2021
Grant/Project and Description	CFDA	Grantor	AFIS ID	Received	Est. Rev.	Est. Rev. Footnote(s)
Women's Bureau	17.700	<b>Department of Labor</b>	VSA20001	0.0	150.0	$200.0^{-2, 3, 6}$

The Women's Bureau was created by law in 1920 to safeguard the interests of working women and advocate for their equality and economic security. The Bureau's vision is to empower all working women to achieve economic security. The Women's Bureau establishes and maintains linkage with national, community and faith-based organizations, business and industry, trade unions, research foundations, academic, and Federal, State, and local government agencies in an effort to develop cooperative projects that address the employment and supportive service needs of women.

Performance Measures	<u>2019</u>	<u>2020</u>	<u>2021</u>
Number of Training and outreach activities	Not	1	12
	Applicable		
Coordinate and conduct training for veteran women and their family to assist with enopportunities	nployment		
Number of women veterans' and their family members reached for employment training and outreach.	Not applicable	800	1000
The number of Arizona Veterans' and their families that attend employment outreach new job.	11	a	

Agency: Department of Veterans' Services

Grant/Project and Description	CFDA Grantor	AFIS ID	2019 Received	2020 Est. Rev.	2021 Est. Rev. Footnote(s)
	Total (Available/Received)	865.2	18,667.4	23,695.1	
	2019 Uses of Funds				
	FTE		0.0	•	
	Personal Services		239.1		
	Employee-Related Expenditures		114.2		
	All Other Operating Expenditures		412.3		
	Subtotal		765.6		
	Land Acquisition and Capital Projects		0.0		
	Pass-Through Funds		0.0		
	<b>Total Uses of Funds</b>		<b>765.6</b>		

**Agency:** Department of Water Resources

				2019	2020	2021
Grant/Project and Description	CFDA	Grantor	AFIS ID	Received	Est. Rev.	Est. Rev. Footnote(s)
National Dam Safety Program	97.041	Department of Homeland Security	TBD	0.0	600.0	0.0 2, 3, 6

To support State governments and the Commonwealth of Puerto Rico in the development and maintenance of dam safety programs. To enable States and the Commonwealth of Puerto Rico to take precautions that ensure the safety of the dams, such as the development of regulatory authority for the design, construction, operation, and maintenance of dams, the undertaking of dam inspections, and development of Emergency Action Plans (EAPs) for dams.

The National Dam Safety Program also supports the Department of Homeland Security and PPD8 objective of mitigation and include but not limited to those capabilities necessary to reduce the loss of lives and property by lessening the impact of the failure of dams, a key resource.

**Agency:** Department of Water Resources

Grant/Project and Description	CFDA	Grantor	AFIS	201 ID Recei		2020 Est. Rev.	2021 Est. Rev.	Footnote(s)
National Dam Safety Program	97.041	Department of Homeland Security	TBI	)	0.0	600.0	0.0	2, 3, 6
Performance Measures		<u>2019</u>	2020	2021	]			
To support the expenses that embrace the goals of the HIDTA mis	ssion			\$407,100				
Enhancement of drug control efforts among local, state and federa reduce illegal drug-trafficking in the U.S.	al law enforce	ment agencies in order to	•					
Performance Measures		2019	2020	2021				
To support the expenses that embrace the goals of the HIDTA mis	ssion							
Enhancement of drug control efforts among local, state and federa reduce illegal drug-trafficking in the U.S.	al law enforce	ment agencies in order to						
Performance Measures Collect data		<u>2019</u>	<u>2020</u>	<u>2021</u>				
Evaluate existing water-level network for inclusion and classify camonitoring categories	andidates into	sub-networks and						
Performance Measures TBD		<u>2019</u>	<u>2020</u>	<u>2021</u>				

**Agency:** Department of Water Resources

				2019	2020	2021
Grant/Project and Description	CFDA	Grantor	AFIS ID	Received	Est. Rev.	Est. Rev. Footnote(s)
Cooperating Technical Partners	97.045	Department of Homeland Security	WCA17004	0.0	0.0	0.0 2, 4, 6, 8

The Cooperating Technical Partners Program was developed to supplement and expand the on-going efforts of participating National Flood Insurance Program (NFIP) communities, Tribes, and States (and the agencies and organizations who support them) who perform certain functions in the flood risk analysis, flood hazard identification, flood risk communication and mitigation processes to reduce flood losses and protect life and property from the risk of future flood damage. The Cooperating Technical Partners Program seeks to: increase local involvement in, and ownership of, the development and maintenance of Flood Insurance Rate Maps (FIRMS) and risk related products produced for the NFIP; build and maintain partner capabilities; continue to increase local ownership of data and processes; and establish sound performance criteria for current Cooperating Technical Partners.

In FY 2009, FEMA transitioned from its Map Modernization (Map Mod) program to Risk MAP (Mapping, Assessment, and Planning). The vision for Risk MAP is to deliver quality data that increases public awareness of flood hazard risk and leads to action that reduces flood risk to life and property. Risk MAP builds on flood hazard data and maps produced during the Map Mod program. FEMA collaborates with a variety of stakeholders to achieve the following goals under Risk MAP:

- 1. Flood Hazard Data. Address gaps in flood hazard data to form a solid foundation for risk assessment, floodplain management, and actuarial soundness of the NFIP.
- 2. Public Awareness/Outreach. Ensure that a measurable increase of the public's awareness and understanding of risk results in a measurable reduction of current and future vulnerability.
- 3. Hazard Mitigation Planning. Lead and support States, local, and Tribal communities to effectively engage in risk-based mitigation planning resulting in sustainable actions that reduce or eliminate risks to life and property from natural hazards.
- 4. Enhanced Digital Platform. Provide an enhanced digital platform that improves management of Risk MAP, stewards information produced by Risk MAP, and improves communication and sharing of risk data and related products to all levels of government and the public.
- 5. Alignment and Synergies. Align Risk Analysis programs and develop synergies to enhance decision-making capabilities through effective risk communication and management.

Information about Risk MAP (including goals, strategies, progress and success stories), can be found on FEMA's website at http://www.fema.gov/risk-mapping-assessment-planning.

**Agency:** Department of Water Resources

Grant/Project and Description	CFDA	Grantor	AFIS ID	Rece		2020 Est. Rev.	2021 Est. Rev.	Footnote(s)
Cooperating Technical Partners	97.045	Department of Homeland Security	WCA1700	4	0.0	0.0	0.0	2, 4, 6, 8
Performance Measures		<u>2019</u>	2020	<u>2021</u>				
Training to Local and State Officials		complete						
Develop and provide technical training to local and state officials project. Training can be provided at any time during the flood ris toinclude a series of training activities over th  Outreach for Risk MAP		it may be desired						
		complete						
The outreach project or activities for a Program Management SO that enhances the understanding of the overall National Flood Insprogram including flood risks and hazard identificatio								
State Business Plan		complete						
The ADWR Business Plan must be submitted in order to receive FY1 7. Plans must document the capabilities and accomplishment CTP'svision for implementing or participating in Risk MAP, such	ts of the partne	-						



#### **FOOTNOTES**

- 1 Amount Available and/or Received includes pass-through monies from other State agencies.
- FTE information not provided at all or not consistently provided.
- 3 Program commences in FY 2020.
- 4 No new revenue reported; expenditures were funded by carry-over balances from the previous fiscal year.
- 5 Program commences in FY 2021.
- 6 Negative amount represents revertment, administrative adjustment or transfer of carry-over monies from the previous fiscal year.
- 7 Amount Available and/or Received is projected to be spent in the ensuing fiscal year(s).
- 8 Program ends in FY 2020.
- A CFDA number was not provided by the agency. The CFDA number shown was inserted by OSPB in order to identify the Federal function of the grant for use in the tables located in the Appendix.
- A valid CFDA number was not provided by the agency. The CFDA number (66.AE1, 15.PR1-8, etc.) shown was inserted in order to identify the Federal function of the grant as "Other" in the tables located in the Appendix.
- Federal Funds for FY 2020 expenditures are projected to be received in FY 2021.
- 12 Amount contains monies returned to the agency.

ABDMP	Arizona Birth Defects Monitoring Program	ASU	Arizona State University
ACA	Affordable Care Act	ATSDR	Agency for Toxic Substances and Disease Registry
ACAAP	Arizona College Access Aid Program	AWEE	Arizona Women's Education and Employment
ACJC	Arizona Criminal Justice Commission	AVS	Action Volunteer Services
ACJIS	Arizona Criminal Justice Information System	AYS	Arizona Youth Survey
ACPE	Arizona Commission for Postsecondary Education	AzCADV	Arizona Coalition Against Domestic Violence
ACPTC	Arizona State Hospital Community Protection Treatment	AZEIP	Arizona Early Intervention Program
ACI IC	Program	AZGS	Arizona Geological Survey
ACRPC	Arizona Cotton Research & Protection Council	AZNG	Arizona National Guard
ACTIC	Arizona Counter Terrorism Information Center	AZSERC	Arizona Emergency Response Commission
ADAMS	Alcohol Data Acquisition and Maintenance System	AZURITE	Arizona Unified Repository for Informational Tracking of
ADAP	AIDS Drug Assistance Program	7 LECIGIE	the Environment
ADC	Arizona Department of Corrections	BAC	Breath Alcohol Concentration
ADE	Arizona Department of Education	BCIS	Bureau of Citizenship and Immigration Services
ADEQ	Arizona Department of Environmental Quality	BEA	Bureau of Economic Analysis (U.S. Department of
ADHS	Arizona Department of Health Services	<b>DL</b> /1	Commerce)
ADOA	Arizona Department of Administration	BECC	Border Environment Cooperation Commission
ADOH	Arizona Department of Housing	BHS	Behavioral Health Services (Arizona)
ADOT	Arizona Department of Transportation	BIA	Bureau of Indian Affairs
ADRC	Aging and Disability Resource Center	BIDP	Border Interoperability Demonstration Project
ADWR	Arizona Department of Water Resources	BJA	Bureau of Judicial Assistance
AE	Adult Education	BLM	Bureau of Land Management
AEFLA	Adult Education and Family Literacy Act	BLS	Bureau of Labor Statistics (U.S. Department of Labor)
AFDC	Aid to Families with Dependent Children	BR	Bureau of Reclamation
AGC	Arizona Geospatial Clearinghouse	BRFSS	Behavioral Risk Factor Surveillance System
AGFD	Arizona Game and Fish Department	CACFP	Child and Adult Care Food Program
AHRAB	Arizona Historical Records Advisory Board	CACG	College Access Challenge Grant
AIDS	Acquired Immune Deficiency Syndrome	CAP	Community Assistance Program
AIP	Airport Improvement Program	CARNAC	Combined Agency Research Network for the
AIRS	Arizona Interagency Radio System		Analysis of Crime
AMA	Active Management Area	CASM	Communications Asset Survey and Mapping
ANG	Air National Guard	CBRNE	Chemical, Biological, Radiological, Nuclear, and
APHIS	Animal and Plant Health Inspection Service		Explosive
ARNG	Army Reserve National Guard	CCDBG	Child Care and Development Block Grant
ARRA	American Recovery and Reinvestment Act	CCFP	Cash for Commodities Program
ASDB	Arizona State Schools for the Deaf and the Blind	CDBG	Community Development Block Grant
ASIIS	Arizona State Immunization Information System	CDC	Center for Disease Control
ASLD	Arizona State Land Department	CDL	Commercial Drivers License
ASMI	Arizona State Mine Inspector	CEPS	Correctional Education Program Supervisors
ASOICC	Arizona State Occupational Information	CEPT	Correctional Education Program Teachers
	Coordinating Committee		-
	-		

CERCLA	Comprehensive Environmental Response	DOD	Department of Defense
	Compensation and Liability Act	DOE	Department of Energy
CFDA	Catalog of Federal Domestic Assistance	DOH	Department of Health (Arizona)
CHEST	Comprehensive School Health In-Service Training	DOI	Department of Interior
CICDB	Cochlear Implants for Children with Deaf-Blindness	DOJ	Department of Justice
CIKR	Critical Infrastructure and Key Resource	DOL	Department of Labor
CISS	Community Integrated Service Systems	DPN	Disability Program Navigator
CLIA	Clinical Laboratory Improvement Amendments	DPS	Department of Public Safety (Arizona)
CMH	Center for Minority Health	DRE	Drug Resistance Education or Drug Recognition Expert
CMHS	Community Mental Health Services	DSMOA	Defense and State Memorandum of Agreement
CMS	Centers for Medicare and Medicaid	DUA	Disaster Unemployment Assistance
CMV	Commercial Motor Vehicle	DUI	Driving Under the Influence
CNCS	Commission on National Community Service	DVA	Department of Veterans Affairs
CNP	Child Nutrition Program	DVOP	Disabled Veterans Outreach Program
CNS	Corporation for National Service	DWI	Driving While Intoxicated
CODIS	Combined DNA Index System	EBT	Electronic Benefit Transfer
COM-L	Communications Unit Leader	ECCS	Early Childhood Comprehensive Systems
COOP	Continuity of Operations Plan	ECDHB	Early Childhood Advisory Council
CPPW	Communities Putting Prevention to Work	EDA	Economic Development Administration
CPS	Child Protective Services	EDGAR	Education Department General Administrative
CRC	Colon Rectal Cancer	LD GI III	Regulations
CSAT	Center for Substance Abuse Treatment	EDR	Electronic Death Registry
CSBG	Community Service Block Grant	EDWAA	Education of Dislocated Workers Assistance
CSFP	Commodity Supplemental Food Program	22 ,,,,,,,	Administration
CSHCN	Children and Youth with Special Health Care Needs	EEOC	Equal Employment Opportunity Commission
CSP	Community Service Program	EHR	Electronic Health Records
CSPD	Comprehensive System of Personnel Development	ELR	Electronic Laboratory Reporting
CTP	Cooperating Technical Partner	EMA	Emergency Management Assistance
CTR	Counseling, Testing, Referral	EMCS	Emergency Medical Services for Children
CVISN	Commercial Vehicle Information Systems and Networks	EMT	Emergency Medical Technician
CWPP	Community Wildfire Protection Plan	EOC	Emergency Operations Center
DARE	Drug Abuse Resistance Education	EPA	Environmental Protection Agency
DASIS	Drug and Alcohol Services Information System	EPIC	Early-stage Partners in Care
DBA	Database Administrator	ES	Employment Statistics
DEQ	Arizona Department of Environmental Quality	ESEA	Elementary and Secondary Education Act
DES	Arizona Department of Economic Security	ESIC	Earth Science Information Center
DHE	Domestic Highway Enforcement	ESS	Exceptional Student Services
DHHS	Department of Health and Human Services	ETA	Employment and Training Administration
DHS	Arizona Department of Health Services	FAA	Federal Aviation Administration
DIAP	Drug Interdiction Assistance Program	FAC	Federal Additional Compensation
DLLC	Arizona Department of Liquor Licenses and Control	FAFSA	Free Application for Federal Student Aid
	1	ı	11

FDA	Food and Drug Administration	HIE	Health Information Exchange
FECA	Federal Employees Compensation Account	HIV	Human Immune Deficiency Virus
FEMA	Federal Emergency Management Administration	HMTUSA	Hazardous Materials Transportation Uniform
FERN	Food Emergency Response Network	THAT COLL	Safety Act
FFP	Federal Financial Participation	HOME	Home Investment Partnerships Program
FFR	Federal Financial Report	HOPWA	Housing of Persons with AIDS
FHP	Federal-aid Highway Program	HRSA	Human Resources and Services Administration
FHWA	Federal Highway Administration	HSGP	Homeland Security Grant Program
FINVEST	Financial Investigations	HUD	Housing and Urban Development
FLHP	Federal Lands Highway Program	ICE	Immigration and Customs Enforcement
FMAP	Federal Medical Assistance Percentage	ICP	Institutional Conservation Program
FNS	Food and Nutrition Services	IDEA	Individuals with Disabilities Education Improvement Act
FOA		IDS	Intrusion Detection Service
FRA	Federal Rail Administration	IECGP	Interoperable Emergency Communications Grant
FRS	Facility Registry System		Program
FSP	Food Stamp Program	IEP	Individual Education Plans
FTA	Federal Transit Authority	IES	Institute of Education Sciences
FTE	Full Time Equivalent Position	IGA	Intergovernmental Agreement
FTF	First Things First	IHE	Institute of Higher Education
FUDS	Formerly Used Defense Sites	IHS	Indian Health Services
FVPSA	Family Violence Prevention and Services Act	ILI	Influenza Like Illness
FWS	Fish and Wildlife Service	IMS	Institute of Museum Services
GAAD	Governor's Alliance Against Drugs	IRP	Individual Referral Process
GED	General Educational Development	IRP	Information Resource Plan
GEPA	General Education Provisions Act	IRS	Internal Revenue Service
GOER	Governor's Office of Economic Recovery	ISA	Intergovernmental Services Agreement
GOHIE	Arizona Governor's Office of Health Information	JAIBG	Juvenile Accountability Incentive Block Grants
	Exchange	JJDP	Juvenile Justice Delinquency Prevention
GOCHS	Governor's Office of Community and Highway Safety	JLUS	Joint Land Use Studies
GPRA	Government Performance and Reporting Act	JOBS	Job Opportunities and Basic Skills
HAI	Healthcare Associated Infection	JOM	Johnson-O'Malley
HAV	Hepatitis A	JRSA	Justice Research and Statistics Association
HAVA	Helping America Vote Act	JTPA	Job Training Partnership Act
HBA	Hepatitis B	LAN	Local Area Network
HCA	Hepatitis C	LEA	Local Education Agency
HCFA	Health Care Financing Administration	LEP	Limited English Proficient
HEART	Homeless Emergency Assistance for Recovery	LESB	Low Emissions School Bus
	through Treatment	LIHEAP	Low-Income Home Energy Assistance Program
HFR	High Fatality Rate	LRCP	Lifespan Respite Care Program
HHS	Health and Human Services (U.S. Department of)	LSCA	Library Services and Construction Act
HIDTA	High Intensity Drug Trafficking Area	LVER	Local Veterans Employment and Rehabilitation

LWCE	I and and Water Communication Front	NIDA	N-4:1 D41: f A -4:
LWCF MCH	Land and Water Conservation Fund Maternal and Child Health	NPA NPS	National Partnership for Action National Park Service or Non-Point Source
MCSAP		NRC	
	Motor Carrier Safety Assistance Program	NRCS	Nuclear Regulatory Commission
MEDIGAP	Medicare Insurance Coverage Gaps		Natural Resources Conservation Service
MIROW	Modeling of Immunization Registry Operations	NSIP	Nutrition Services Incentive Program
MAMO	Workgroup	NSLP	National School Lunch Program
MMRS	Metropolitan Medical Response System	NVAC	National Vaccine Advisory Council
MOU	Memorandum of Understanding	NVS	National Veterinary Stockpile
MPI	Meat and Poultry Inspection	O&M	Operations and Maintenance
MSA	Metropolitan Statistical Area	OCDETF	Organized Crime Drug Enforcement Task Force
MSCA	Multi-Site Cooperative Agreement	OHS	Occupational Health and Safety
MSHA	Mine Safety and Health Administration	OIG	Office of the Inspector General
NAFTA	North American Free Trade Agreement	OJJDP	Office Juvenile Justice; Justice Delinquency Prevention
NCLB	No Child Left Behind	OJP	Office of Judicial Planning
NCS	National and Community Service	OMB	Office of Management and Budget
NCES	National Center for Education Statistics	OMH	Office of Minority Health
NEA	National Endowment for the Arts	ONDCP	Office of National Drug Control Policy
NECP	National Emergency Communications Plan	OSERS	Office of Special Education and Rehabilitative Services
NCES	National Center for Education Studies	OSHA	Occupational Safety and Health Administration
NCHS	National Center for Health Statistics	OVC	Office for Victims of Crime
NEA	National Endowment for the Arts	PART	Program Assessment and Rating Tool
NECP	National Emergency Communications Plan	PASI	Preliminary Assessment and Site Investigation
NEH	National Endowment for the Humanities	PATH	Projects for Assistance in Transition from Homelessness
NEI	National Emissions Inventory	PBT	Portable Breathalyzer Testers
NEIEN	National Environmental Information Exchange Network	PCO	Primary Care Offices
NET	Nutrition Education and Training	PDAT	Programs Development and Training
NFIP	National Flood Insurance Program	PDMC	Pre-Disaster Mitigation-Competitive
NHS	National Highway System	PDPS	Problem Drivers Pointer System
NHSC	National Health Service Corp	PEPP	Pediatric Education for Pre-hospital Provider
NHTSA	National Highway Transportation Safety Association	PHIN	Public Health Information Network
NHWA	National Highway Administration	PRI	Prisoner Re-entry Initiative
NIBIN	National Integrated Ballistics Information Network	PSCO	Pima County Sheriff's Office
NICE	National Industrial Competitiveness through	PSIC	Public Safety Interoperable Communications Office
	Energy, Environment and Economics	PSN	Public Safety Net
NICS	National Instant Checks System/National Instant Crime	PUHSD	Phoenix Union High School District
	Background System	PWSS	Public Water System Supervision
NIJ	National Institute of Justice	RADEF	Radiological Defense Fund
NIMS	National Incident Management System	RBEG	Rural Business Enterprise Grant
NOAA	National Oceanic Atmospheric Administration	RBHA	Regional Behavioral Health Agency
NOMS	National Outcomes Measurement System	RCRA	Resource Conservation and Recovery Act
NPDES	Non-Pollutant Discharge Elimination System	RDA	Recommended Dietary Allowance
1.11 DED	1.011 1 offsmile Disordingo Diffirmation System	IID/I	Teconimonada Diemi j Tillo Walled

REACH	Residential Energy Assistance Challenge Option Program	SSA	Supplemental Security Assistance/Social Security
RFC	Repetitive Flood Claims		Administration
RFP	Request for Proposal	SSC	State Superfund Contract
RICP	Regional Interoperable Communications Plan	SSDI	Supplemental Security Disability Income
RISS	Regional Information Sharing System	SSI	Supplemental Security Income
RMIN	Rocky Mountain Information Network	STEP	Selective Traffic Enforcement Program
RRB	Radiation Regulatory Board	STW	School-to-Work
RSA	Rehabilitation Services Act/Administration	SWA	State Workforce Agency
SA	Substance Abuse	SWBS	Southwest Border States
SAC	State Advisory Council	SWBSADIS	Southwest Border States Anti-Drug
SADIP	Safety Data Improvement Program		Information System
SAE	State Administration Expenses	SWPP	State Wetlands Protection Program
SAFAH	Supplemental Assistance for Facilities that	TAA	Trade Adjustment Act
	Assist the Homeless	TABE	Test of Adult Basic Education
SAMHSA	Southern Arizona Mental Health Service Agency	TANF	Temporary Assistance for Needy Families
SAN	Storage Area Network	TBI	Traumatic Brain Injury
SARA	Superfund Amendments and Reauthorization Act	TEGL	Training and Employment Guidance Letter
SCAAP	State Criminal Alien Assistance Program	TEPP	Tobacco Education and Prevention Program
SCHIP	State Children's Health Insurance Program	TRA	Trade Readjustment Allowance
SCIP	Support of Interoperable Communications	TUHSD	Tucson Unified High School District
SCS	Soil Conservation Service	TWWIIA	Ticket to Work and Work Incentives Improvement Act
SCSEP	Senior Community Services Employment Program	UASI	Urban Areas Security Initiative
SEA	State Education Agency	UC	Unemployment Compensation
SECP	State Energy Conservation System	UCFE	Unemployment Compensation for Federal Employees
SED	Serious Emotional Disturbances	UCX	Unemployment Compensation for Ex-Servicemen
SELECT	Special Education Learning Experience for	UI	Unemployment Insurance
SEEECI	Competency in Teaching	UIC	Unemployment Insurance Compensation
SFSF	State Fiscal Stabilization Fund	UMTA	Urban Mass Transit Authority
SFST	Standardized Field Sobriety Testing	UNHS	Universal Newborn Hearing Screening
SHIP	State Health Insurance Assistance	USAF	United States Air Force
SHSGP	State Homeland Security Grant Program	USCIS	United States Citizenship and Immigration Services
SILC	Statewide Independent Living Councils	USDA	United States Department of Agriculture
SIEC	Statewide Interoperability Executive Committee	USDED	United States Department of Agriculture  United States Department of Education
SIRM	State Integrated Resource Model	USDHHS	United States Department of Health and Human Services
SLA	State and Local Assistance	USDOC	United States Department of Treatm and Truman Services  United States Department of Commerce
SLDS	Statewide Longitudinal Data System	USDOE	United States Department of Commerce United States Department of Energy
SLRP	State Loan Repayment Program	USDOEd	United States Department of Education
SMI	Seriously Mentally Ill	USDOT	United States Department of Education  United States Department of Transportation
SMU	Special Management Unit	USERRA	Uniformed Services Employment Reemployment Rights
SOMMS	State Outcomes Measurement and Management System	USEKKA	Act
SOMIMO	State Outcomes Measurement and Management System	USFS	United States Forest Services
		USES	Office States Forest Services

USFWS	United States Fish and Wildlife Services	WAP	Weatherization Assistance Program
USGS	United States Geological Survey	WCET	Water, Compliance, Enforcement, and Tracking
USSBA	United States Small Business Administration	WIA	Workforce Investment Act
UST	Underground Storage Tank	WIC	Women, Infants and Children
VFC	Vaccines For Children	WIFA	Water Infrastructure Financing Authority
VOCA	Victims of Crime Act	WIG	Work Incentive Grant
VPD	Vaccine Preventable Diseases	WIPP	Waste Isolation Pilot Project
VR	Vocational Rehabilitation	WNV	West Nile Virus
VRP	Voluntary Remediation Program	WOTC	Work Opportunity Tax Credit
VRS	Voice Response System	WSSPC	Western States Seismic Policy Council
WAFWA	Western Association of Fish and Wildlife Agencies		